Effectiveness of behavioral interventions to reduce the intake of sugar-sweetened beverages in children and adolescents: a systematic review and meta-analysis

Abir Abdel Rahman, Lamis Jomaa, Lara A. Kahale, Pauline Adair, and Cynthia Pine

Context: Consumption of sugar-sweetened beverages (SSBs) among children has been associated with adverse health outcomes. Numerous behavioral interventions aimed at reducing the intake of SSBs among children have been reported, yet evidence of their effectiveness is lacking. **Objective:** This systematic review explored the effectiveness of educational and behavioral interventions to reduce SSB intake and to influence health outcomes among children aged 4 to 16 years. Data Sources: Seven databases were searched for randomized controlled trials published prior to September 2016. Studies identified were screened for eligibility. Study Selection: Trials were included in the review if they met the PICOS (Population, Intervention, Comparison, Outcome, and Study design) criteria for inclusion of studies. Data Extraction: Data were extracted by 2 reviewers following Cochrane guidelines and using Review Manager software. Results: Of the 16 trials included, 12 were school based and 4 were community or home based. Only 3 trials provided data that could be pooled into a meta-analysis for evaluating change in SSB intake. Subgroup analyses showed a trend toward a significant reduction in SSB intake in participants in school-based interventions compared with control groups. Change in body mass index z scores was not statistically significant between groups. Conclusions: The quality of evidence from included trials was considered moderate, and the effectiveness of educational and behavioral interventions in reducing SSB intake was modest. *Systematic* Review **Registration:** PROSPERO registration number CRD42014004432.

INTRODUCTION

Sugar-sweetened beverages (SSBs), namely soft drinks, carbonated beverages, fruit juices, and sweetened milk,¹

are sources of high energy that have poor nutritional value and are considered the primary source of added sugar in children's diets.^{2–4} The high consumption of SSBs is a widespread phenomenon among children and

Affiliation: *A. Abdel Rahman* is with the Department of Medical Laboratory Sciences, Faculty of Health Sciences, University of Balamand, Ashrafieh, Beirut, Lebanon. *L. Jomaa* is with the Department of Nutrition and Food Sciences, Faculty of Agricultural and Food Sciences, American University of Beirut, Beirut, Lebanon. *L.A. Kahale* is with the Clinical Research Institute, Faculty of Medicine, American University of Beirut, Beirut, Lebanon. *P. Adair* is with the School of Psychology, Queens University Belfast, Belfast, United Kingdom. *C. Pine* is with the Institute of Dentistry, Barts and The London School of Medicine and Dentistry, Queen Mary University of London, London, United Kingdom

Correspondence: L. Jomaa, Department of Nutrition and Food Sciences, Faculty of Agricultural and Food Sciences, American University of Beirut, PO Box 11-0236, Riad El Solh, Beirut, Lebanon 1107 2020. Email: lj18@aub.edu.lb.

Key words: behavior, children, interventions, meta-analysis, sugar-sweetened beverages.

© The Author(s) 2017. Published by Oxford University Press on behalf of the International Life Sciences Institute. This is an Open Access article distributed under the terms of the Creative Commons Attribution-NonCommercial-NoDerivs licence (http:// creativecommons.org/licenses/by-nc-nd/4.0/), which permits non-commercial reproduction and distribution of the work, in any medium, provided the original work is not altered or transformed in any way, and that the work properly cited. For commercial re-use, please contact journals.permissions@oup.com adolescents worldwide.² Recent figures show that 80% of youth in the United States consume SSBs on a regular basis, contributing to approximately 11% of daily energy intake.³ Similar intakes are evident globally in both developed and developing countries. For example, SSBs contribute 14% of total energy intake among children in the United Kingdom (aged 4–18 years)⁵ and 10% of total energy intake among children in Mexico (aged 6-11 years).⁶ The increase in SSB intake is one of several dietary changes that have been attributed to the nutrition transition, which is characterized by rapid changes in dietary intake favoring the intake of energy-dense foods and beverages coupled with reduced physical activity. In fact, the high intake of SSBs among children and adolescents has been also associated with lower intakes of water, milk, fruits, and vegetables and a higher intake of highly processed foods and beverages. These changes in dietary behaviors are alarming because they are associated with increased risk of adverse health consequences, including lower micronutrient status and increased risk of dental caries, weight gain, diabetes, and hypertension.⁷⁻¹⁰

Compelling evidence supports the strong association and causal relationship between SSB consumption and increased risk of obesity. Results from well-powered prospective cohort studies and randomized controlled trials (RCTs) support the association between SSB consumption and weight gain in both the short term and the long term among children and adults.^{4,11,12} Furthermore, a direct dose-response relationship has been established between SSB consumption and long-term weight gain.⁴ Several plausible biological mechanisms have been proposed to explain these strong associations, such as decreased satiety and failure to reduce energy intake at meals subsequent to the consumption of liquid calories such as SSBs, which can lead to a positive energy balance and weight gain.² Other proposed mechanisms include increased blood glucose and insulin concentrations resulting from consumption of rapidly absorbed sugars in SSBs, leading to high dietary glycemic loads and a cascade of changes in appetite-regulating hormones and inflammatory biomarkers. These changes in turn can contribute to increased risk of type 2 diabetes and cardiovascular disease in children.^{2,13,14}

Public health interventions targeting SSB consumption and other unhealthy dietary behaviors in children have increased over the past 2 decades in an effort to help curb the rising rates of obesity. The majority of these interventions adopt educational and behavioral approaches that focus on changing the knowledge, the attitude, and, subsequently, the behavior of children toward SSBs. These interventions have been conducted through school-based didactic lessons and interactive classroom activities^{15–17} or through home- and community-based strategies, including the distribution of simple educational messages to parents highlighting the importance of replacing high-calorie beverages with healthier alternatives.^{18–20} Other supportive interventions include environmental changes, such as schoollevel policies to limit the availability of and the access to SSBs and other competitive foods and beverages with minimal nutritional value within the school environment,^{21,22}as well as in-school price policies,²³ governmentally mandated SSB taxes, or regulations restricting sales within retail and food service establishments.^{23–25}

Despite the use of diverse interventions to limit SSB consumption among children and adolescents, evidence of what constitutes successful and effective interventions is still minimal. Few reviews^{26,27} to date explored the effectiveness of interventions aimed at reducing SSB consumption among children and adolescents, with 1 recently published review examining the effects of interventions on both SSB and water intake among children, adolescents, and adults.²⁸ Given the serious implications of high SSB consumption for children's diet and health and the importance of identifying which educational interventions best predict behavioral change, the aims of the present systematic review are as follows: (1) to explore the impact of educational and behavioral interventions to reduce the intake of SSBs among children and adolescents across different settings (school and nonschool settings); and (2) to assess the effect of these interventions on change in body weight and other health outcomes, taking into consideration which behavioral change techniques were included in these interventions.

METHODS

Inclusion criteria

 1^{29} Table describes the PICOS (Participants, Interventions, Comparisons, Outcomes, and Study design) criteria used to define the research question for this review. In addition, the systematic review and metaanalysis were performed in accordance with the PRISMA (Preferred Reporting Items for Systematic Reviews and Meta-Analyses) guidelines (see Appendix S1 in the Supporting Information online). Given that RCTs are considered the gold standard for establishing causal conclusions and providing reliable evidence because they minimize the risk of confounding factors influencing the results,³⁰ this systematic review included only RCTs.

Search strategy

A comprehensive literature search was conducted for trials assessing the impact of behavioral and educational interventions on health behaviors and outcomes of children and adolescents. The search was limited to articles

Table 1 PICOS criteria for inclusion and exclusion of studies²⁹

Parameter	Criteria
Participants	Children and adolescents aged 4 to 16 years
Intervention	Educational or behavioral interventions targeting the reduction of SSB consumption as one of the main purposes. Acceptable settings in which the educational intervention was delivered were school, home, and community settings
Comparison	Control groups with no intervention
Outcomes	Primary outcome of interest was the reduction in SSB consumption after delivery of the intervention. Outcome was measured as a decrease in the intake of soft drinks, sweetened juices, or any sweetened drink defined in the included study and was quantified using the difference in consumption of these beverages pre- and postintervention and after follow-up. Secondary outcomes included any of the following clinical or health outcomes affecting a child's health status: reduction in obesity prevalence (status); changes in body composition measures (eg, body mass index [BMI] <i>z</i> scores based on age- and gender-specific growth charts); reduction in dental caries measured by the difference in decayed, missing, and filled teeth; reduction in cardiovascular disease risk factors; reduction in risk of any chronic disease, including type II diabetes mellitus, hypertension, dyslipidemia, and orthopedic ailments
Study design	Any setting, including school-based and out-of-school (home or community) settings, conducted in a developed or developing country

published in English. Two authors (A.A.R. and L.J.) conducted the initial search and screened the identified articles between June and September 2014. The same 2 authors conducted an updated search and screening in September 2016 by electronically searching the following databases from the start of the databases through September 30, 2016: Applied Social Sciences Index and Abstracts; Cumulative Index of Nursing and Allied Health Literature (accessed via EBSCO); Cochrane Central Register of Controlled Trials; Embase (accessed via Ovid); MEDLINE (accessed via Ovid); PubMed; PsycINFO (accessed via Ovid); Web of Science; and Google Scholar. Appendix S2 in the Supporting Information online provides a complete list of the search strategies used for the electronic databases. Two authors (A.A.R. and L.J.) also hand searched other sources, including relevant journals such as the Journal of Nutrition, Journal of the Academy of Nutrition and Dietetics, Journal of Nutrition Education and Behavior, and Public Health Nutrition. They closely scanned the reference lists of all articles included in this review and of other relevant systematic reviews to identify any additional relevant manuscripts or interventions.

Figure 1 outlines the screening process and shows the number of studies excluded at each stage. A total of 16 trials were included in the systematic review (Table $2^{15,17-20,31-45}$), whereas 58 studies were excluded from the analysis for reasons summarized in Appendix S3 in the Supporting Information online.

Data collection and analysis

Two authors (A.A.R. and L.J.) independently screened the titles and abstracts of the identified articles. Articles judged as potentially eligible by at least 1 author were retrieved for full-text review. Authors A.A.R. and L.J. independently screened the full text of the retrieved articles for eligibility, using a standardized form with explicit inclusion and exclusion criteria derived from Cochrane guidelines.⁴⁶ They resolved disagreements through discussion or by consulting a third author (P.A.). Afterward, they independently extracted data from each included study, resolving disagreements through discussion. The Cochrane guidelines and format for data extraction were used when entering data, and Review Manager software (version 5.3.5) was used for data management. The collected data were related to 5 aspects of the review: (1) methods (study design, unit of randomization, and analysis); (2) participants (population characteristics and number of participants randomized and evaluated per arm); (3) intervention (educational and behavioral components, duration of intervention and follow-up, and description of control group); (4) outcomes (primary and secondary outcomes defined for this review); and (5) other notes such as statistical methods used, sources of funding, and registration identifier for interventions and the RCTs, if available. In addition, the authors attempted to contact trial authors if reported data were incomplete.

Agreement between A.A.R. and L.J. regarding study inclusion during the title and abstract screening and the full-text screening was assessed using the Kappa statistic.⁴⁷ Kappa values were interpreted as following: 0 to 0.20 represented slight agreement; 0.21 to 0.40 fair agreement; 0.41 to 0.60 moderate agreement; 0.61 to 0.80 substantial agreement; and greater than 0.80 almost complete agreement. Agreement between authors on study eligibility was found to be substantial ($\kappa = 0.72$).

Risk of bias. The risk of bias was assessed at the study level using the Cochrane risk-of-bias tool. Two authors (A.A.R. and L.J.) independently assessed the methodological quality of each of the included studies. They resolved disagreements by discussion, and persistent

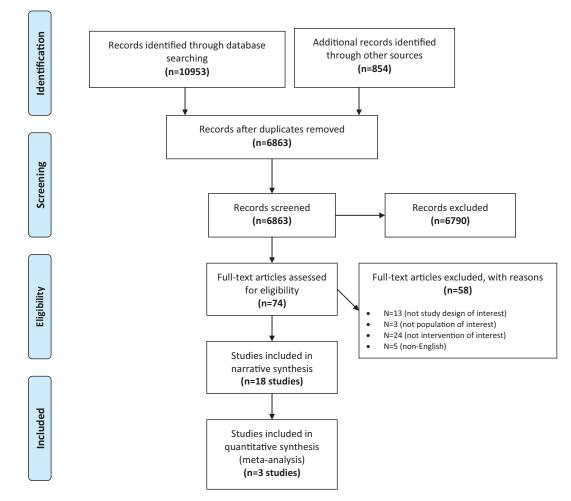


Figure 1 Flow diagram of the literature search process.

discrepancies were resolved by discussion with a third author (P.A.). Risk of bias was assessed according to the following criteria: random sequence generation (selection bias); allocation concealment (selection bias); blinding of participants and personnel (performance bias); blinding of outcome assessment (detection bias); incomplete outcome data (attrition bias); and selective reporting and whether the study was free of selective outcome reporting (reporting bias). Details about riskof-bias assessment for all included studies are presented in Appendix S4 in the Supporting Information online.

Subgroup analysis and investigation of heterogeneity. Heterogeneity between trials was assessed by visually inspecting the forest plots and by estimating the percentage of heterogeneity between trials that was not due to chance. To measure the latter, the I^2 statistic, as described in the Cochrane handbook,⁴⁶ was used. Sources of heterogeneity were explored if the I^2 statistic exceeded 25%. Subgroup analyses were conducted to

explore the reason for heterogeneity and the influence of the latter on the effect estimate. For subgroup analyses, studies included in the meta-analysis were stratified into subgroups according to the setting of the intervention (school-based settings and outside-of-school settings such as home- and community-based behavioral interventions).

Assessment of reporting and publication bias. Selective reporting was assessed by trying to identify withinstudy reporting bias. If the study protocol or trial registered in a certain trial registry was available, the lists of outcomes from those sources were compared with the outcomes reported in the published paper. If not, then outcomes listed in the Methods section of the published paper were compared with the outcome listed in the Results section. Publication bias was further assessed by creating an inverted funnel plot in the Review Manager file for the primary outcome relative to the intake of SSBs.

Reference, country	Reference, Funding source Characteristics country	Characteristics of participants	Intervention	Setting (type and duration of inter- vention, follow- up period, if	Change in SSB consump- tion (pre- and postintervention)	Other health-related outcomes	Overall conclusions
Albala et al. (2008) ²⁰ Chile	Fogarty International Center, National Institutes of Health, USA	98 children aged 8–10 y (52 boys and 46 girls) Evaluated: n = 98 Intervention: n = 50 Control: n = 48	Nutritionists delivered milk at home and provided 1 serving/d for each sibling in the household; educa- tional instructions about consuming the delivered beverages were provided to the family; parents en- couraged to remove	Home-based intervention Duration: 4 mo Measurement at end of intervention	SSB intake decreased by a mean of -711.0 ± 37.7 g/d in intervention group and increased by 71.9 \pm 33.6 g/d in control group. Milk intake increased by a mean of 450 g/d in intervention group and did not	Lean body mass was greater in intervention group (0.92 \pm 0.1 kg) than in control group (0.62 \pm 0.11 kg)	Change in beverage consumption did not significantly affect fat mass but increased ac- cretion of lean mass (shown by linear growth) for boys but not for
Bayer et al. (2009) ³¹ Bavaria, Germany	Bavarian Ministry of Erwironment, Health and Consumer Protection, and Stiftung Kindergesund- heit, Munich, Germany	Children aged 3–6 y After 6 mo, interven- tion: n = 1049 After 6 mo, control: n = 560 After 18 mo, inter- vention: n = 1040 After 18 mo, control: n = 565 Evaluated, interven- tion, after 6 mo: n = 468 (466 with BMI measures) Evaluated, interven- tion, after 18 mo: n = 872 (866 with BMI measures) Evaluated, control, after 18 mo: n = 468 (463 with BMI measures) Evaluated, control, after 18 mo: n = 468 (463 with BMI measures) Evaluated, control, after 18 mo:	Educational intervention aimed at modifying food and drinking habits, in- cluding replacement and decreased consumption of SSBs, and increasing physical activity through CD with songs. Included tip cards providing simple messages as well as inter- net platform with sup- porting information. Parental involvement com- ponent was included in this intervention	School-based intervention Duration: 18 mo Measurements taken after 6 mo and after 18 mo 18 mo	After 6 mo: 60.4% of inter- vention group and 47.7% of control group and 47.7% of control group reported low consumption drinks ($P < 0.0001$). After 18 mo, low consumption of high-calorie drinks in- creased among both in- tervention and control groups. Odds ratio of low consumption of high-cal- orie drinks in interven- tion group vs in control group was 1.66 (1.16– 2.38), $P < 0.001$	Prevalence of overweight and obesity was not sta- tistically significant be- tween intervention and control groups. Trend of less overweight in the inter- vertion group vs 18% in the control group $(P =$ 0.053). 15.6% were obese in the intervention group vs 16.7% in control group $(P = 0.58)$	Intervention af- fected FV con- sumption. Effect on intake of en- ergy-rich drinks was seen in lower parental educa- tion sample only

(continued)

	Other health-related Overall conclusions outcomes	Grydeland et al. (2013) ³³ Intervention was For BMI, 1324 (control=859 more effective in and intervention=465) girls than in boys. children aged 11 y were sea allowed for analyzed. Intervention sea allowed for effects showed a lower significant girls from intervention group girls from intervention group girls from control group BMI, 19.0 vs 19.2 kg/m ² ; among girls only P=0.024). Similarly, an in- tervention effect on BMI z scores BMI z scores was seen in girls but not in boys (mean BMI z z score for girls: con- trol group = -0.8; P=0.003	No statistical difference be- tween intervention and control groups for BMI dition to reducing intake of SSBs. Replacement of SSBs with sugar- containing juices led to decrease in SSB intake but not in BMI
		of in- Fo SSB ek- ant nter- nter- jirls 0 2 2 .04)	
	· and Change in SSB consump- nter- tion (pre- and ow- postintervention) if	 Iin- Bjelland et al. (2011)¹⁹ After 8 mo: frequency of in- take and amount of SSB intake in dl/d for week- ends and so significant difference between inter- vention and control groups for weekdays. SSB intake was lower in girls in intervention group vs control group (mean=2.1 dl/d vs 1.9 dl/d; <i>P</i>=0.04) for weekends 	Bignificant decrease in con- sumption of sodas ($P =$ 0.02) in intervention group (MD = -0.2 , 95%Cl. -0.30 to -0.11) vs control group (-0.08 ; 95%Cl, -0.18 to 0.2). No significant decrease in juice intake ($P = 0.66$).
	Setting (type and duration of inter- vention, follow- up period, if stated)	viron- School-based in- which tervention vith stu- (Health in ers, Adolescents orts study) in t sugar- d how in t com- led in	a on en- School-based intervention g hab- Duration: 9 mo con- sugar, icks. / ses- les, the- ching iows, rawing tt com- led in
	Intervention	Educational and environ- mental strategies, which included lessons with stu- dent booklet, posters, weekly FV, and sports equipment for recess hours. One lesson in booklet was about sugar- rich beverages and how to decrease their consumption. Parental involvement com- ponent was included in this intervention	Intervention focused on en- couraging students to change their eating hab- its by decreasing con- sumption of SSBs, sugar, and processed snacks. One-hour monthly ses- sion included games, the- ater sketches, watching movies, puppet shows, and writing and drawing contests. Parental involvement com- ponent was included in
	e Characteristics of participants	2165 children aged 11 y Intervention: n = 553 After 8-mo midway assessment: Intervention: n = 542 Control: $n = 970$	574 children (mean age, 11 y) or Intervention: n = 293 control: $n = 281$ Evaluated, interven- tion: $n = 277$ Evaluated, control: n = 282
ontinued	Funding source	al. Norwegian Research Council, Oslo, Norway	Research Support Foundation for the State of Rio de Janeiro (FAPERJ), Rio de Janiero, Brazil
Table 2 Continued	Reference, country	Bjelland et al. (2011), ¹⁹ (2015) ³² and Grydeland et al. (2013) ³³ Oslo, Norway	Cunha et al. (2013) ³⁴ Duque de Caxias, Rio de Janeiro, Brazil

(continued)

Overall conclusions	Effect on SSB intake was evident only for short term, whereas the ef- fect on BMI was nonsignificant at 2-y follow-up	Intervention af- fected fat-related outcomes among girls with parental support. No effect for soft drinks and water in boys or in girls. Parental support and envi- ronmental sup- port added value to personalized interventions	(continued)
Other health-related outcomes	Intervention had no signifi- cant effect on BMI, WC, or percentage of stu- dents being overweight or obese at 2-y follow up		
Change in SSB consump- tion (pre- and postintervention)	In intervention group, odds of consuming > 400 mL SSBs per day were lower (0.54) at 4 mo. At 2-y follow-up, there was no effect of intervention and no significance	No significant intervention effects on SSB consump- tion were found among boys or girls at the end of the academic year (af- ter 9 mo) ter 9 mo)	
Setting (type and duration of inter- vention, follow- up period, if stated)	School-based intervention Duration: 10 wk Self-reported behaviors, in- cluding diet, were measured at baseline, at 4-mo follow- up, and at 2-y follow-up. BMI and WC were measured at baseline and at 2 v	School-based intervention Duration: 1 y	
Intervention	Internet-based intervention consisting of 8 modules (available on the inter- net) aiming to decrease the intake of SSBs and in- crease the intake of FV. Teachers were given 15 min to explain the 8 les- sons over a 10-wk period	Intervention included a school component. School intervention focused on 3 behaviors and supported the environmental com- ponent. Three behavioral targets: increase in FV in- take, decrease in soft drink consumption, and increase water consump- tion. Environmental com- ponent comprised increasing the availability of healthy food choices and water and decreasing the availability of soft drinks within the school. Parental involvement com- ponent was included in this intervention	
Characteristics of participants	883 children aged 12–13 y Intervention: n = 485 Control: $n = 398$	2991 pupils from 15 schools: 5 schools as intervention schools with pa- rental support; 5 schools as inter- vention schools without parental support; and 5 schools as control group	
Funding source	Not stated	Flemish govern- ment and the Policy Research Centre for Sport, Physical Activity and Health Leuven, Belgium	
Reference, country	Ezendam et al. (2012) ³⁵ The Netherlands	Haerens et al. (2007) ¹⁸ West Flanders, Belgium	

Funding source Characteristics of participants Scholarship from 644 children aged the Florence 7–11 y (mean age, Nightingale 9 y) Foundation, Intervention: London, UK n = 325 Control: n = 319 Evaluated, intervention: At baseline: n = 304 At 12 mo: n = 295 Evaluated, control: At baseline: n = 304	r Intervention so Intervention focused on Sc le, 1 h of additional health education session during each school term.	ום Change וו SSB consump- אים tion (אים מול	Uther health-related	
en me $(i = 1)$ =	Intervention focused on le, 1 h of additional health education session during each school term.	đ	outcomes	Overall conclusions
L L	n = 325I eachers reiterated the PreventionControl: n = 319message. Message pro- mored drinking of water schools)Evaluated, intervention:moted drinking of water and tasting of FV. In ad- and tasting of FV. In ad- dition, each dass was given a tooth immersed follow-up at in carbonated beverages At 12 mo: n = 279At 12 mo: n = 279effects of these drinks effects of these drinks	 At 12 mo, consumption of all carbonated beverages decreased in the inter- vention vs the control group (MD = 0.7; 95%Cl, 0.1–1.3) and increased in the control group. No sig- nificant reduction in con- sumption of sugar- containing carbonated drinks At 36 mo, intake of SSBs was not measured due to time limitations 	After 1 y, there was no significant difference in BMI (MD = 0.13; SD, -0.1 to 0.3) or <i>z</i> score (MD = 0.04; SD, -0.04 to -0.12). After 3 y, age- and sex-specific BMI <i>z</i> scores increased in control group by 0.10 (SD, 0.53) from baseline and decreased in intervention group by -0.01 (SD, 0.58). MD was 0.10 (-0.00 to 0.21), $P =$ 0.06. BMI increased in control group by 2.14 and increased in intervention group by 2.15 and	A small reduction in intake of carbon- ated drinks was associated with a reduction in the number of over- weight and obese children at 12 mo, but this modest effect was no lon- ger evident after 36 mo
303 US girls aged 8–10 y	 ged Behavioral intervention focusing on increasing physical activity and conpusion anutritionally physical activity and consumptionally balanced diet, including reduced consumption of SSBs. Control group received an alternative intervention related to self-esteem and social efficacy. Intervention included 34 sessions conducted over 2 y. The first 14 wk, weekly meetings were scheduled with participants, and for the last 20 mo, monthly meetings were conducted. 	Decrease in SSB consump- tion was observed among girls in the inter- vention group, yet this decrease was marginally significant. MD = -0.19 (95%Cl, -0.39 to 0.09)	No statistically significant difference between inter- vention and control groups for BMI or waist circumference	Intervention group showed a de- crease in serv- ings/day for SSB intake. Direction of both interven- tions was encouraging

(continued)

	Overall conclusions	No difference ob- served between intervention and control groups in the amount of SSBs consumed	Intervention with educational and environmental components was effective in pre- venting over- weight and obesity among school-aged children	(continued)
	Other health-related outcomes		Reduction in prevalence of overweight children in intervention schools vs control schools vs ($OR = 0.69$; 95%Cl, 0.48– 0.98; $P = 0.04$.). Change in BMI SD scores be- tween intervention and control groups, adjusting for baseline BMI SD scores, did not differ sig- nificantly (-0.004 ; 95%Cl, 0.045–0.036)	
	Change in SSB consump- tion (pre- and postintervention)	24.6% of boys and 22.6% of girls drank SSBs at least 1 time per week. No significant difference in SSB intake at baseline between intervention and control groups. In addition, there was no significant gender differ- ence between interven- tion and control groups. SSB intake declined in in- tervention and control groups, but this decline was not significant	Intervention had no signifi- cant effect on juice con- sumption or soft drink consumption in interven- tion or control group	
	Setting (type and duration of inter- vention, follow- up period, if stated)	School-based intervention Duration: 1 aca- demic year Follow-up meas- urements taken after 1 y	School-based intervention Duration: 12 mo	
	Intervention	Parental involvement com- ponent was included in this intervention. Behavioral techniques in- cluded skill building and goal setting, self-monitor- ing, problem solving, feedback, and positive enforcement Intervention included edu- cational components that were integrated into the primary school curricu- lum; lessons focused on healthy diet, especially breakfast and soft drinks. Intervention was deliv- ered by schoolteachers after they attended a training course. Intervention was in- formed by the Social Cognitive Theory. Parental involvement com- ponent was included in	this intervention Intervention included edu- cational and environ- mental components to promote increased water consumption and aimed to decrease the risk of overweight children. Educational component: Four 45-min classroom lessons about water requirements of the body and the water cir- cuit in nature. Environmental	
	Characteristics of participants	1943 children, mean age 7.1 y (51% male) Evaluated: n = 1736	3190 children, mean age 8.27 y Evaluated, interven- tion: n = 1641 Evaluated, control: n = 1309	
tinued	Funding source	Baden- Württemberg Foundation, Stuttgart, Germany	Grant no. 05HS026 from 16 German Federal Ministry of Food, Agriculture, and Consumer Protection, Bonn, Germany	
Table 2 Continued	Reference, country	Kobel et al. (2014) ³⁸ Germany	Muckelbauer et al. (2009) ³⁹ Germany	

Overall conclusions	Children who re- ceived the inter- vention showed a reduction in in- take of low-nutri- ent, energy-dense foods and bever- ages. Intervention had no effect on SSB intake	Troops in interven- tion group ad- hered to healthy eating guidelines more than troops in control groups. Intervention was not efficient, and no evidence was shown for BMI, habitual PA, FV intake eating with TV, and SSB consumption (continued)
Other health-related outcomes		No significant effect on BMI for girls ($P = 0.54$) or parents ($P = 0.26$)
Change in SSB consump- tion (pre- and postintervention)	Intervention had no effect on SSB consumption be- fore and after the inter- vention, even after adjustment for con- founders. Note: SSB con- sumption increased in both groups (OR = 1.66, adjusted $P = 0.578$)	No significant effect on SSB intake
Setting (type and duration of inter- vention, follow- up period, if stated)	School-based intervention Duration: 6 mo	Community- based intervention Duration: 5 mo
Intervention	component: water foun- tains were installed in in- tervention schools, and students received plastic water bottles Educational intervention in 2 parts: (1) Training de- livered to teachers, and (2) educational interven- tion delivered to chil- dren. Intervention promoted healthy diet by encouraging water in- take and discouraging in- take of other beverages.	I eachers attended 12 sessions over 6 mo. Based on Health Promotion Model and Social Cognitive Theory Educational intervention with environmental com- ponent and parental in- volvement. Girls received assignments to be com- pleted at home. Intervention delivered by troop leaders. One of the targeted behaviors was to drink water instead of SSBs at mealtimes. Based on Social Cognitive Theory, including role modeling, skill building, self-efficacy enhance- ment, and reinforcement
Characteristics of participants	464 children aged 6–12 y Evaluated: n = 294 (151 in interven- tion group, 143 in control group)	Girls aged 9–13 y Intervention: n = 34 girls Control: n = 42 girls Evaluated, interven- tion: n = 33 girls n = 39 girls n = 39 girls
t inued Funding source	Fundação para a Ciência e Tecnologia (FCT), Lisbon, Portugal	Sunflower Foundation: Health Care for Kansas, Topeka, KS, USA
Table 2 Continued Reference, Func country	Rosário et al. (2013) ⁴⁰ Portugal	Rosenkranz et al. (2010) ⁴¹ Kansas, USA

Overall conclusions	SSB intake de- creased, but the need to empha- size reduced total juice intake remained. BMI re- duction was sig- nificant among overweight girls only	Small effect of inter- vention on diet	(continued)
Other health-related outcomes	Mean change in BMI from baseline to end of school year was not significant between intervention and control groups (mean BMI = 0.1; 95%Cl, -0.06, $P = 0.10$). Among girls who were over- weight at baseline, a sta- tistically significant reduction in BMI was ob- served ($P = 0.009$)		
Change in SSB consump- tion (pre- and postintervention)	Mean soda intake de- creased in both groups, with a 4-fold greater re- duction in the interven- tion group vs the control group. Intervention group: intake of carbonated drinks de- creased from 295 mL/d to 228 mL/d (23% decrease; P = 0.03), but fruit juice consumption increased slightly ($P = 0.08$). Control group: intake of carbonated drinks de- creased from 292 mL/d to 200 mJ/d /docrosof	No significant difference between intervention and control groups for mean intake of SSBs. Note: there was a trend to- ward an increase in SSB intake in both the inter- vention group and the control group between baseline and end of the study	
Setting (type and duration of inter- vention, follow- up period, if stated)	School-based intervention Duration: 7 mo	School-based in- tervention (HEALTH study) Intervention de- livered in 5 regular semes- ters: 1st semes- ters, when students were in grade 6; 2nd and 3rd semes- ters, when stu- dents were in grade 7; and 4th and 5th semesters, when students were in grade 8	1
Intervention	Educational program (10 × 1-h sessions) emphasizing simple messages that promote water consump- tion to replace and re- duce SSB intake. Education delivered through classroom activi- ties, banners, and provi- sion of water bottles. Main message: replace SSBs with water. Limited parental involve- ment was noted in this study	Educational and environ- mental components em- phasizing different themes; 1 specific theme highlighted each. Intervention consisted of a integrated compo- nents: nutrition, physical education, behavior, and communication. Nutrition intervention goals were to eliminate high-fat milk, fruit juice, and beverages with added sugar. Parental involvement component was in- cluded in this intervention	
Characteristics of participants	1140 children aged 9-12 y Intervention: n = 52.6 Control: $n = 608$ Evaluated, interven- tion: $n = 434$ Evaluated, control n = 493	4603 children aged 10–14 y Evaluated: n = 3908 (1964 in interven- tion group and 1944 in control group)	
Funding source	Brazilian National Research Council, Brasília, Brazil	Grants from the National Institute of Diabetes and Kidney Diseases, National Institutes of Health, USA, and the American Diabetes Association, USA	
Reference, Func country	Sichieri et al. (2009) ¹⁵ Brazil	Siega-Riz et al. (2011) ⁴² USA	

Reference, country	Funding source	Characteristics of participants	Intervention	Setting (type and duration of inter- vention, follow- up period, if stated)	Change in SSB consump- tion (pre- and postintervention)	Other health-related outcomes	Overall conclusions
Singh et al. (2009) ⁴³ Amsterdam, the Netherlands	Netherlands re- search pro- gramme weight gain prevention from the Netherlands Heart Foundation (NHF-NRG)	1108 children aged 12–14 y Intervention: n = 632 Control: $n = 476$ At 8 mo: 1031 had anthropometric measures and 980 completed the questionnaires At 12 mo: 920 had anthropometric measures and 937 completed the questionnaires At 20 mo: 875 had anthropometric measures and 913 completed the questionnaires	The nutrition-related edu- cational component of the DOIT intervention was included in 11 les- sons. Messages rein- forced the elimination of SSBs and high-energy snacks from the diet. DOIT intervention used an intervention used an intervention used an intervention used an intervention and evel protocol and integrated methods of behavioral change, including: self- monitoring and evalua- tion reward, goal setting, environmental changes, and social encouragement	School-based in- tervention (DOiT) Duration: 8 mo Follow-up at 12 mo and 20 mo	Changes in dietary behaviors: At 8 mo and 12 mo: SSB in- take lower in boys and girls in intervention group At 8 mo, boys: –287 mL/d (25.5% decrease); at 8 mo, girls: –249 mL/d (23.9% decrease) At 12 mo, boys: –233 mL/d (20.7% decrease); at 12 mo, girls: –271 mL/d (26% decrease) At 20 mo: no significant dif- ference between groups	At 20 mo, girls: significant intervention effects on bi- ceps skinfold thickness (difference in change be- tween intervention and control groups: -0.7 mm [95%Cl, -1.3 to - 0.33]). Sum of skinfold thickness lower in girls in interven- tion group than in control group (-2.3 mm at 8 mo and -2.0 mm at 20 mo) At 8 mo, boys: WC was sig- nificantly lower in inter- vention group vs control group. At 20 mo, signifi- cant intervention effects	Positive effects on SSB intake in all participants, in both short and long term, and on sum of skinfold thickness in girls
van Grieken et al. (2013), ⁴⁴ (2014) ⁴⁵ Netherlands	Grant from ZonMw (major funding body), The Hague, the Netherlands	Children aged 5 y Baseline: $n = 637$ Intervention: n = 349 Control: $n = 288$ Evaluated, 2013: Intervention, BMI: n = 277 Intervention, WC: n = 262 Control, BMI: n = 220 Control, WC: n = 222 Evaluated, 2014:	Parental involvement com- ponent was included in this study Counseling sessions offered to parents at intervals of 1, 3, and 6 mo. Behavioral interventions in- cluded limiting the drink- ing of SSBs to not more than 2 glasses per day	Home-based intervention Duration: 6 mo plus 2-y follow- up	van Grieken et al. (2014) ⁴⁵ reported a higher per- centage of children drinking ≤ 2 glasses per day (increase from 32% at baseline to 55% at fol- low-up in intervention group and from 33.3% to 47.9% in control group). Difference between in- tervention and control groups was not significant	observed on triceps, bi- ceps, and subscapular thickness in boys van Grieken et al. (2013) ⁴⁴ reported no change in BMI between interven- tion and control groups [intervention (BMI=19.53 kg/m ² ; SD, 1.74)] SD, 1.74)]	Intervention had no effect on the tar- geted health behavior
		Intervention: n = 154 Control: $n = 140$					

Data synthesis. For the meta-analysis of continuous outcomes, the mean differences (MDs) in the consumption of SSBs of all trials were pooled using a random-effects model. Following recommendations in the Cochrane handbook,⁴⁶ the unit of outcome data was converted to a standardized scale before pooling measures. For the change in SSB intake, the unit of measurement used was milliliters per day (mL/d). A nutrient analysis software was used for converting equations and units in this review; for example, 1 g of sugar-sweetened fluid is equivalent to 1 mL, and 1 glass of sugar-sweetened fluid is equivalent to 240 mL (NutritionistPro software, version 7.1.0, First Data Bank, Axxya Systems, San Bruno, CA). Instead of crude body mass index (BMI) measurements, BMI z scores were used to assess change in BMI. Body mass index z scores, which are equivalent to BMIfor-age percentiles, are measures of relative weight adjusted for child's age and gender that are calculated using appropriate reference growth charts⁴⁸ such as the Centers for Disease Control and Prevention growth charts,49 the World Health Organization growth charts,⁵⁰ or other country-specific references. When units could not be converted, the trials reporting those units were not included in the meta-analysis.

RESULTS

Figure 1 shows the detailed steps of the literature search and screening process. A total of 16 trials were included in the systematic review, of which only 3 were included in the meta-analysis of the primary study outcome. Of the 16 trials included, 12 were school based, 8 of which included educational approaches alone (not combined with environmental interventions), whereby the reduction in SSB consumption of children and adolescents was one of the main targeted behaviors.^{15,17,31,34–36,40,43} The remaining 4 school-based trials included a combination of educational and environmental components.^{18,19,32,33,39,42} As for the 4 non-school-based trials, 1 included an educational intervention only,^{44,45} whereas 3 others included both educational and environmental interventions.^{20,37,41} Details about all included trials, including characteristics of study participants, type of intervention (school or community based), duration of intervention, and length of follow-up, are shown in Table 2.

Effects of interventions were explored on the basis of primary and secondary outcomes of the review.

Reduction in SSB intake (primary outcome)

Of the16 included trials evaluating change in SSB intake, only 3 provided statistical data that could be pooled into a meta-analysis. Two of these were conducted in a school-based setting^{15,39} and 1 in a home-based setting.²⁰ The first school intervention, conducted by Muckelbauer et al.,39 included educational and environmental components, whereby four 45-minute classroom lessons highlighting the water needs of the body and the water circuit in nature, among other nutrition messages, were provided to students by trained teachers. In addition, the intervention component included installing water fountains in intervention schools and providing students with plastic water bottles to be refilled during the school day. The intervention group in the school trial conducted by Sichieri et al.¹⁵ received only an educational program, which consisted of ten 1-hour sessions supported by classroom activities, banners, and the distribution of plastic water bottles to all students. In the home-based study conducted by Albala et al.,²⁰ milk was distributed to children at home, and parents were provided with educational instructions supporting the consumption of the delivered beverages and the removal of SSBs from the home environment.

The meta-analysis of these 3 trials (n = 3004 participants) showed that behavioral and educational interventions are associated with a trend toward reduction in SSB intake compared with no intervention; however, this trend did not reach statistical significance [MD, -283.54; 95%CI, -642.65 to 75.57; P = 0.12) (Figure 2). The I^2 value indicated that the percentage of the variability in effect estimates, which is due to heterogeneity rather than to sampling error (chance), was very high ($I^2 = 99\%$). Thus, the outside-the-school study conducted by Albala et al.²⁰ was removed from the meta-analysis. Sensitivity analysis excluding this study reduced heterogeneity ($I^2 = 6\%$) while increasing the overall strength of the results to borderline significance (MD, -26.53; 95%CI, -53.72 to 0.66; P = 0.06).

Reduction in prevalence of overweight and obesity and reduction in BMI (secondary outcomes)

Two trials assessed the change in overweight and obesity status and reported change in terms of prevalence.^{15,17,36} The Christchurch Obesity Prevention Programme in Schools (CHOPPS) trial conducted by James et al.³⁶ was focused primarily on discouraging the consumption of soft drinks among children in southwest England and replacing this behavior with a healthier one. The authors found a significant difference in the prevalence of overweight children between the control and intervention groups at 12 months after the study initiation, but that difference was smaller and nonsignificant after 3 years.³⁶ In the school trial by Sichieri et al.,¹⁵ the significant decrease in the intake of carbonated beverages was not coupled with a significant decrease in obesity prevalence. On the

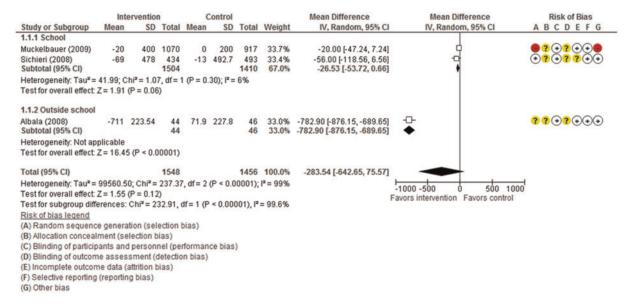


Figure 2 Forest plot showing the reduction in sugar-sweetened beverage (SSB) intake in the intervention and control group (no intervention) in children in schools (1.1.1), outside schools (1.1.2), and overall. A random-effects model method was employed to calculate standardized mean difference with 95%Cls.

contrary, prevalence of obesity increased in both arms within that study, although the difference did not reach statistical significance.

In addition to overall prevalence of overweight and obesity, change in BMI was reported in 11 trials that were included in this review. However, only 3 trials reported this change in terms of age- and genderadjusted BMI z scores, which could be pooled into 1 analysis.^{17,20,36,39} The 2 school-based trials included in the meta-analysis, ie, the educational CHOPPS intervention by James et al.^{17,36} in the United Kingdom and the combined educational and environmental intervention by Muckelbauer et al.³⁹ in Germany, focused on increasing water consumption and reducing the consumption of carbonated beverages and sweetened drinks. Similarly, the out-of-school intervention conducted by Albala et al.²⁰ in Chile focused on reducing SSB consumption by providing milk as a healthy replacement within the home setting, along with supportive educational messages. The meta-analysis of the 3 trials, which included 3474 participants, found that behavioral and educational interventions, compared with no intervention, had no significant effect on the reduction in adjusted BMI z scores (MD, -0.01; 95%CI, -0.05 to 0.03; P = 0.71) (Figure 3). The percentage of the variability in effect estimates that could be attributed to statistical heterogeneity rather than to sampling error (chance) was moderate to high $(I^2 = 60\%)$. In addition, the test for subgroup effect was not statistically significant for the subgroup analysis (in-school interventions vs out-of-school intervention), with a P value of 0.27. None of the other health-related secondary outcomes, as defined for the present review, were assessed by the trials included in this review.

Quality of the evidence

Overall, the quality of the evidence from the 16 trials included in this review, as assessed separately by 2 reviewers, was considered moderate, given that the majority of the studies scored "low risk" in the domains related to selection bias (random sequence generation), attrition bias, reporting bias, and other bias. In addition, slightly less than half of the studies scored low in the domain related to performance bias, which includes blinding of participants and personnel. The majority of the studies scored "unclear risk" in the domain of allocation concealment. However, more than a quarter of the included studies scored "high risk" in the domain related to detection bias (blinding of outcome assessment), with the remaining studies scoring between low and unclear risk. Figure 4 shows a summary of the riskof-bias assessment across all included studies. A more detailed justification supporting the judgments on each of the risks of bias is provided in the risk-of-bias figure shown in Appendix S4 in the Supporting Information online.

DISCUSSION

This systematic review aimed to assess the effectiveness of educational and behavioral interventions in reducing

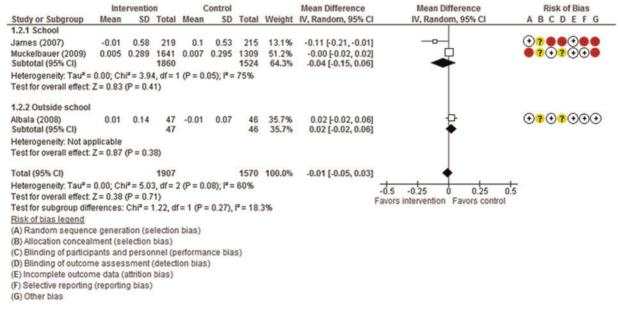


Figure 3 Forest plot showing the reduction in body mass index (BMI) *z* scores in the intervention group relative to the control group (no intervention) among children in schools (1.3.1), outside schools (1.3.2), and overall. A random-effects model method was employed to calculate standardized mean difference with 95%CIs.

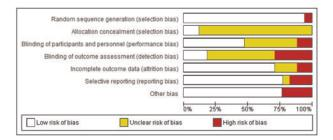


Figure 4 Risk of bias across all included studies.

SSB intake among children and adolescents aged 4 to 16 years and to determine the impact of such interventions on change in body weight and other related health outcomes. Overall, educational and behavioral interventions included in this review, when compared with no intervention, were found to be successful in reducing SSB intake as the primary outcome among children and adolescents. Meta-analyses of a subset of included studies validated results from individual trials showing that the trend toward reduction in SSB consumption approached statistical significance in those studies conducted within school-based settings (P = 0.06). However, there was insufficient evidence to support a positive effect of these interventions on secondary outcomes such as a reduction in the prevalence of overweight and obesity among children and adolescents as well as other physical measures such as change in BMI zscores adjusted for age and gender.

The present review goes beyond pooling results from various trials into 1 meta-analysis, as it examines

the characteristics of interventions and the different approaches used to change the behavior of children and adolescents toward SSB consumption. School-based trials were examined separately from home- or community based trials, and the different intervention strategies and techniques used to implement an educational vs a combination of educational and environmental interventions were elaborated in light of the existing literature.

Effect of school-based educational and environmental interventions on reduction of SSB intake

Twelve school-based trials were included in this review. Results from the meta-analysis of 2 school-based trials^{15,39} showed a trend toward reduction in SSB intake among young children in the intervention groups compared with the control groups, and this trend approached statistical significance. This finding was in line with results reported in 6 of the remaining 10 school-based trials.^{17,19,31,34,35,43}

There are several reasons for the positive impact of school-based interventions in reducing SSB consumption. First, schools are well positioned to conduct educational and behavioral interventions, since children spend prolonged periods of their day within this setting. At school, children can receive developmentally and culturally appropriate didactic lessons and be involved in interactive activities that promote healthy dietary and lifestyle behaviors.^{17,51} In addition, schools provide

children with practical opportunities to translate learned concepts from the classroom setting to daily behavioral choices reflected in the foods selected from the cafeteria, vending machines, fundraising activities, and other school-based events. In fact, the school environment can dictate what foods and beverages are offered or sold within the school and how these choices can negate or reinforce nutritional messages delivered through the curriculum and other supportive educational strategies. Furthermore, children have the opportunity to learn from their teachers, who can serve as role models,^{51,52} and from their peers, through observation of peer behaviors and direct personal interaction. In fact, peer influence is considered one of the main factors that can contribute to the change in dietary and lifestyle behaviors of adolescents and has been suggested as an integral component in prevention and intervention efforts aimed at promoting and maintaining healthy behaviors.53

Another possible reason for the success of schoolbased interventions is the use of behavioral change theories in the design and implementation phases. The Social Cognitive Theory and the Theory of Planned Behavior were the most commonly used behavioral change theories in the included trials.^{18,34,35,38-40,43} These theory-based educational interventions included a number of constructs that can be summarized as follows: increasing the confidence of children and young people (self-efficacy); developing the knowledge and skills needed to change targeted behaviors (behavioral capacity); and role modeling of healthy behaviors (observational learning). However, only 1 trial, namely the Dutch Obesity Intervention in Teenagers, conducted to 14-year-old schoolchildren in among 12-Amsterdam, 43,54 assessed the impact of the planned interventions relative to the mediators of change when addressing targeted behaviors, including SSB consumption.

The benefits of using theoretical frameworks and constructs in the design of educational and behavioral interventions targeting dietary and lifestyle behaviors have been well established in the scientific literature. These benefits include the ability of program planners to specify methods for changing behaviors, identify the timing and duration needed for interventions to be effective, and explore the combination of strategies that can best lead to the anticipated outcomes.⁵⁵ In addition, theories can assist researchers and program evaluators in identifying what components of interventions succeed in changing mediating variables, which in return can change the intended behaviors.⁵⁶ Thus, robust instruments need to be developed and used to measure which components or constructs of theories can best

explain the reasons behind the success of interventions.⁵⁵

Other factors that may explain the effectiveness of school-based interventions in reducing SSB intake include parental involvement. A commonly used strategy for involving parents in 7 of the school-based trials^{15,18,19,31,34,38,42} in this review was the dissemination of educational materials in the form of booklets, tip cards, and fact sheets that promote healthy eating, including the reduction of SSB consumption and replacing SSBs with healthier alternatives such as water and unsweetened milk. These materials are intended as reminders for parents to reinforce at home those messages that children receive at school. In fact, research has shown that involving families and parents in school-based interventions targeting the dietary behaviors of children can be effective, particularly among preschoolers and young children.^{54–57} Parents can play an important role in guiding the dietary intake and physical activity of their children by providing adequate and healthy foods at home, encouraging children to consume adequate amounts and types of foods, modeling healthy behavior, and encouraging children to be physically active while at home or at school.

Four school-based trials in this review utilized environmental strategies in addition to educational components within the classroom to change the availability and accessibility of soft drinks and to promote water as a healthier alternative.^{18,39,42} It is worth noting that these environmental strategies are in line with the school policies and programs that have gained momentum over the past decade in an attempt to prevent, if not reverse, the problem of childhood obesity through limiting the consumption of low-nutrient, energy-dense beverages, including SSBs.⁵⁸⁻⁶¹ Despite these policies, researchers disagree about whether limiting the availability of sodas is sufficient to reduce soda consumption if other nonsoda energy-dense SSBs are still available within schools and if specific nutritional guidelines for all competitive foods and venues are not implemented as part of school policies.⁶² This is addressed in the trial of Sichieri et al.,¹⁵ included in the current review, which shows that the reduction in SSB intake within a schoolbased intervention was accompanied by an increase in the intake of powdered fruit-flavored juice drinks, which have a higher sugar content than the regular sodas. Thus, evidence suggests that efforts aimed at decreasing energy intake through liquids should focus on all SSBs, and not just sodas. Furthermore, these studies highlight the need for more than policy- and environmental-level changes to achieve the desired behavioral change among children and young people. Environmental interventions alone, without educational interventions at the school level, may not be sufficient

to change the attitude and preference of children toward the various types of SSBs and might be inadequate to achieve the buy-in of students, who are the main target group of such programs.

Effect of out-of-school educational and environmental interventions on reduction of SSB intake

In this review, 4 trials were conducted in out-of-school settings: 2 were home/family based, 20,44 1 was community based,⁴¹ and 1 included a mix of community- and family-based interventions.³⁷ One trial used an educational approach only,37 while the remaining 3 trials included a combination of educational and environmental components.^{20,41,44} It was not possible to pool the results of the 4 community-/home-based interventions into 1 meta-analysis because the effects of the interventions were reported differently. Nevertheless, 2 of these trials showed independently a significant reduction in SSB intake favoring the intervention,^{20,37} whereas the other 2 showed no significant effect.^{41,45} The first trial that showed a positive effect included the delivery of milk to homes, combined with minimal supportive educational material,²⁰ whereas the second, more elaborate trial was based on the Social Cognitive Theory and included 34 educational sessions conducted over 2 years at local community centers.³⁷ As noted earlier, the use of theories of behavioral change, particularly the Social Cognitive Theory, has been shown to be effective in changing the dietary behavior of schoolaged children. However, the study by Klesges et al.³⁷ and the 2 other trials conducted in out-of-school settings,^{41,44} all of which used theoretical models, did not explore the impact of these interventions on the mediators of change. Thus, it is still not possible to evaluate what constructs best predict a change in behavior, as is the case with educational school-based interventions.

Effect of SSB reduction on BMI and the prevalence of obesity

This meta-analysis did not support a positive effect of behavioral interventions targeting SSB intake on a reduction in the prevalence of overweight and obesity. These results are not surprising, given that the only 2 trials identified to measure the change in prevalence of overweight and obesity among children in this review, those by Sichieri et al.¹⁵ and James et al.,¹⁷ focused on a single message that included reducing soda consumption, which may have been insufficient to limit excessive weight gain. Obesity is a complex and multifactorial problem,⁶³ and thus other dietary and lifestyle behaviors besides the consumption of SSBs may have contributed to excessive weight gain in children.^{64–66} Another

explanation is that compensatory behaviors may be adopted by children when sodas are replaced by other sugar-loaded, energy-dense beverages, including sports drinks and flavored juices. The consumption of sugarrich beverages and low-nutrient, energy-dense foods as a replacement for soda consumption may offset the reduced caloric intake, which in turn can lead to excessive weight gain.¹⁵

Furthermore, of the 11 trials in this review that reported changes in BMI, only 3 provided statistical data that could be included in the meta-analysis, which showed no statistical difference between intervention and control groups with regard to reduction in age- and gender-specific BMI scores.^{20,36,39} In addition, no specific pattern or significant difference in the effect of interventions on changes in BMI was observed when subgroup analysis was conducted to compare schoolbased interventions with out-of-school interventions. According to the published literature, school-based interventions have considerable impact on the health behaviors of children and adolescents, yet results regarding the effect of these interventions on children's body weight, BMI, and other anthropometric measurements are inconsistent.^{57,58} This may be attributable to variations in study design, sample size, and duration of the interventions. Other limiting factors may include high dropout rates, lack of follow-up, and potential selection bias, whereby generally only motivated families permit their children to be enrolled and followed up in these studies.57

STRENGTHS AND LIMITATIONS

This review has a number of strengths. It includes a rigorous methodology whereby explicit eligibility criteria, an exhaustive literature search, and systematic approaches to study selection, data abstraction, and data synthesis were used. In addition, this review included studies with single and multicomponent interventions conducted in various settings (school, home, and community based) and in different countries. Furthermore, the various characteristics of the studies and the behavioral change techniques adopted in these interventions were explored.

On the other hand, findings from this review need to be considered in light of several limitations. The overall completeness of the data from trials was a major challenge: 13 of the 16 eligible trials could not be included in the meta-analysis because of the variability in scales used to report the outcomes of interest. These 13 studies would have contributed 17,555 additional participants within the meta-analysis (as compared with the 3004 participants actually included). In fact, this is a common challenge in the meta-analysis of continuous outcomes, as different scales and units of measure are often used, making it difficult to meta-analyze and interpret outcomes from different interventions.^{67,68} It is also worth noting that there has been no clear consensus about the minimum number of studies that can be used in a meta-analysis.⁶⁹ Nevertheless, according to a study by Valentine et al.,⁷⁰ at least 2 studies are needed to conduct a meta-analysis, given that other synthesis techniques may be less transparent and are less likely to provide valid results. Despite this limitation, most of the trials included in the present review showed effects similar to the findings reported from the meta-analysis conducted of fewer studies within the same review.

As with other reviews, this systematic review may have been subject to potential biases that could not be accounted for, such as clinical heterogeneity. Such heterogeneity may be attributed to variability in the setting, baseline characteristics of participants, or intervention strategies of different trials. Nevertheless, the heterogeneity of trials was taken into consideration, as a random-effects meta-analysis was chosen over fixedeffects meta-analysis. The former is preferable because it allows for differences in treatment effects between studies.⁷¹ In addition, as in other meta-analyses, publication bias is a potential concern. However, inspection of the funnel plot in this systematic review produced limited evidence of publication bias. Another limitation of this review is the exclusion of non-English studies.

CONCLUSION

Findings from this systematic review indicate that behavioral interventions conducted in schools are possibly superior to no intervention in reducing SSB intake, although the evidence is still relatively modest. In view of the importance of devising sound public health interventions and policies that aim to reduce SSB consumption and associated adverse health outcomes, the following guidelines are suggested for researchers and reviewers: (1) develop and include well-designed prospective cohort studies in addition to RCTs to increase the pool of studies that might report on continuous outcomes; (2) explore which theories and mediators of change can increase the effectiveness of interventions aimed at reducing SSB consumption and associated adverse health outcomes, including obesity; (3) determine whether single-strategy interventions (educational strategies alone) are more effective than combined-strategy interventions (with educational and environmental components) in reducing SSB consumption; (4) examine whether interventions that target multiple behaviors (eg, reduced SSB intake and increased water, fruit, and vegetable consumption) are more advantageous than single-component interventions in addressing the

specific behavior of interest; and (5) utilize standardized evaluation schemes to assist researchers in improving their study protocols and minimizing risks of bias while supporting the task of reviewers and public health professionals in synthesizing the evidence to develop sound, scientifically valid recommendations.

Acknowledgments

The authors would like to acknowledge the assistance of the librarians, Ms Rita Kharrat from the University of Balamand and Ms Aida Farha from the American University of Beirut, in conducting the literature search for this review. Gratitude is also extended to Ms. Marwa Diab El Harake for her assistance in editing and reviewing references and the final revisions of the manuscript.

Author contributions. A.A.R., L.J., and P.A. had significant roles in the development of the review questions and the search strategy. A.A.R. and L.J. had the lead roles in designing and conducting the search strategy, screening for articles, extracting and entering data, and interpreting the analyses. A.A.R. and L.J. drafted the manuscript. L.A.K. assisted in the assessment of risk-ofbias of studies, conducted meta-analyses, and contributed to the writing of the manuscript. P.A. and C.P. analyzed the content of the interventions and contributed to the writing and review of the manuscript.

Funding/support. The review was funded by the Faculty of Health Sciences at the University of Balamand, Beirut, Lebanon, and the World Health Organization Collaborating Centre for Research on Oral Health in Deprived Communities, University of Liverpool, Liverpool, United Kingdom.

Declaration of interest. The authors have no relevant interests to declare.

Supporting Information

The following Supporting Information is available through the online version of this article at the publisher's website:

Appendix S1 Completed PRISMA checklist Appendix S2 Detailed search strategy Appendix S3 Data extracted from excluded studies Appendix S4 Risk of bias of included studies

REFERENCES

^{1.} Pereira MA. The possible role of sugar-sweetened beverages in obesity etiology: a review of the evidence. Int J Obes. 2006;30:S28–S36.

Malik VS, Popkin BM, Bray GA, et al. Sugar-sweetened beverages, obesity, type 2 diabetes mellitus, and cardiovascular disease risk. Circulation. 2010; 121:1356–1364.

- Wang YC, Bleich SN, Gortmaker SL. Increasing caloric contribution from sugarsweetened beverages and 100% fruit juices among US children and adolescents, 1988–2004. Pediatrics. 2008;121:e1604–e1614.
- Hu FB. Resolved: there is sufficient scientific evidence that decreasing sugarsweetened beverage consumption will reduce the prevalence of obesity and obesity-related diseases. Obes Rev. 2013;14:606–619.
- Ng SW, Mhurchu CN, Jebb SA, et al. Patterns and trends of beverage consumption among children and adults in Great Britain, 1986–2009. Br J Nutr. 2012;108:536–551.
- Barquera S, Campirano F, Bonvecchio A, et al. Caloric beverage consumption patterns in Mexican children. Nutr J. 2010;9:47–57.
- Brownell KD. Fast food and obesity in children. Pediatrics. 2004;113:132. doi:10.1542/peds.113.1.132
- Rodríguez-Artalejo F, García EL, Gorgojo L, et al. Consumption of bakery products, sweetened soft drinks and yogurt among children aged 6–7 years: association with nutrient intake and overall diet quality. Br J Nutr. 2003;89:419–428.
- Libuda L, Kersting M. Soft drinks and body weight development in childhood: is there a relationship? Curr Opin Clin Nutr Metab Care. 2009;12:596–600.
- 10. Forshee RA, Storey ML. Total beverage consumption and beverage choices among children and adolescents. Int J Food Sci Nutr. 2003;54:297–307.
- Mattes RD, Shikany JM, Kaiser KA, et al. Nutritively sweetened beverage consumption and body weight: a systematic review and meta-analysis of randomized experiments. Obes Rev. 2011;12:346–365.
- Malik VS, Pan A, Willett WC, et al. Sugar-sweetened beverages and weight gain in children and adults: a systematic review and meta-analysis. Am J Clin Nutr. 2013;98:1084–1102.
- 13. Fung TT, Malik V, Rexrode KM, et al. Sweetened beverage consumption and risk of coronary heart disease in women. Am J Clin Nutr. 2009;89:1037–1042.
- Schulze MB, Liu S, Rimm EB, et al. Glycemic index, glycemic load, and dietary fiber intake and incidence of type 2 diabetes in younger and middle-aged women. Am J Clin Nutr. 2004;80:348–356.
- Sichieri R, Paula Trotte A, de Souza RA, et al. School randomised trial on prevention of excessive weight gain by discouraging students from drinking sodas. Public Health Nutr. 2009;12:197–202.
- Cunha D, Souza B, Pereira R, et al. Preventing excessive weight gain by encouraging healthy eating habits among adolescents in Brazil: a randomised community trial. FASEB J. 2012;26(suppl 257.7). http://www.fasebj.org/content/26/ 1_Supplement/257.7. Accessed November 14, 2017.
- James J, Thomas P, Cavan D, et al. Preventing childhood obesity by reducing consumption of carbonated drinks: cluster randomised controlled trial [published correction appears in BMJ. 2004;328:1237. doi:10.1136/bmj.38077.458438.EE
- Haerens L, Bourdeaudhuij I, Maes L, et al. The effects of a middle-school healthy eating intervention on adolescents' fat and fruit intake and soft drinks consumption. Public Health Nutr. 2007;10:443–449.
- Bjelland M, Bergh IH, Grydeland MM, et al. Changes in adolescents' intake of sugar-sweetened beverages and sedentary behaviour: results at 8 month midway assessment of the HEIA study—a comprehensive, multi-component schoolbased randomized trial. Int J Behav Nutr Phys Act. 2011;8:63. doi:10.1186/1479-5868-8-63
- Albala C, Ebbeling CB, Cifuentes M, et al. Effects of replacing the habitual consumption of sugar-sweetened beverages with milk in Chilean children. Am J Clin Nutr. 2008;88:605–611.
- Chriqui JF, Pickel M, Story M. Influence of school competitive food and beverage policies on obesity, consumption, and availability: a systematic review. JAMA Pediatr. 2014;168:279–286.
- Levy TS, Del Carmen Morales-Ruan M, Castellanos CA, et al. School environment and its relationship with obesity in the state of Mexico. FASEB J. 2012;26(suppl 629.9). http://www.fasebj.org/content/26/1_Supplement/629.9.short. Accessed November 14, 2017.
- Levy DT, Friend KB, Wang YC. A review of the literature on policies directed at the youth consumption of sugar sweetened beverages. Adv Nutr. 2011;2:182S–2005.
- Brownell KD, Frieden TR. Ounces of prevention—the public policy case for taxes on sugared beverages. N Engl J Med. 2009;360:1805–1808.
- Pomeranz J. Advanced policy options to regulate sugar-sweetened beverages to support public health. J Public Health Policy. 2012;33:75–88.
- Avery A, Bostock L, McCullough F. A systematic review investigating interventions that can help reduce consumption of sugar-sweetened beverages in children leading to changes in body fatness. J Hum Nutr Diet. 2015;28:52–64.
- Vézina-Im L-A, Beaulieu D, Bélanger-Gravel A, et al. Efficacy of school-based interventions aimed at decreasing sugar-sweetened beverage consumption among adolescents: a systematic review. Public Health Nutr. 2017;20:2416–2431.
- Vargas-Garcia EJ, Evans CE, Cade JE. Impact of interventions to reduce sugarsweetened beverage intake in children and adults: a protocol for a systematic review and meta-analysis. Syst Rev. 2015;4:17. doi:10.1186%2Fs13643-015-0008-4
- Petticrew M, Roberts H. Systematic Reviews in the Social Sciences: A Practical Guide. Malden, MA: Blackwell Publishing; 2006.
- Akobeng A. Understanding randomised controlled trials. Arch Dis Child. 2005;90:840–844.

- Bayer O, Kries R, Strauss A, et al. Short- and mid-term effects of a setting based prevention program to reduce obesity risk factors in children: a clusterrandomized trial. Clin Nutr. 2009;28:122–128.
- 32. Bjelland M, Hausken SE, Bergh IH, et al. Changes in adolescents' and parents' intakes of sugar-sweetened beverages, fruit and vegetables after 20 months: results from the HEIA study—a comprehensive, multi-component school-based randomized trial. Food Nutr Res. 2015;59. doi:10.3402/fnr.v59.25932
- Grydeland M, Bergh IH, Bjelland M, et al. Intervention effects on physical activity: the HEIA study— a cluster randomized controlled trial. Int J Behav Nutr Phys Act. 2013;10:17. doi:10.1186/1479-5868-10-17
- Cunha DB, de Souza BdS, Pereira RA, et al. Effectiveness of a randomized schoolbased intervention involving families and teachers to prevent excessive weight gain among adolescents in Brazil. PLoS One. 2013;8:e57498. doi:10.1371/journal. pone.0057498
- Ezendam NP, Brug J, Oenema A. Evaluation of the Web-based computer-tailored FATaintPHAT intervention to promote energy balance among adolescents: results from a school cluster randomized trial. Arch Pediatr Adolesc Med. 2012;166:248–255.
- James J, Thomas P, Kerr D. Preventing childhood obesity: two year follow-up results from the Christchurch obesity prevention programme in schools (CHOPPS). BMJ. 2007;335:762. doi:10.1136/bmj.39342.571806.55
- Klesges RC, Obarzanek E, Kumanyika S, et al. The Memphis Girls' health Enrichment Multi-site Studies (GEMS): an evaluation of the efficacy of a 2-year obesity prevention program in African American girls. Arch Pediatr Adolesc Med. 2010;164:1007–1114.
- Kobel S, Wirt T, Schreiber A, et al. Intervention effects of a school-based health promotion programme on obesity related behavioural outcomes. J Obes. 2014;2014. doi:10.1155/2014/476230
- Muckelbauer R, Libuda L, Clausen K, et al. Promotion and provision of drinking water in schools for overweight prevention: randomized, controlled cluster trial. Pediatrics. 2009;123:e661–e667.
- Rosário R, Araújo A, Oliveira B, et al. Impact of an intervention through teachers to prevent consumption of low nutrition, energy-dense foods and beverages: a randomized trial. Prev Med. 2013;57:20–25.
- Rosenkranz RR, Behrens TK, Dzewaltowski DA. A group-randomized controlled trial for health promotion in Girl Scouts: healthier troops in a SNAP (Scouting Nutrition & Activity Program). BMC Public Health. 2010;10:81. doi:10.1186/1471-2458-10-81
- Siega-Riz AM, El Ghormli L, Mobley C, et al. The effects of the HEALTHY study intervention on middle school student dietary intakes. Int J Behav Nutr Phys Act. 2011;8:7. doi:10.1186/1479-5868-8-7
- Singh AS, Chin A Paw MJ, Brug J, et al. Dutch Obesity Intervention in Teenagers:, effectiveness of a school-based program on body composition and behavior. Arch Pediatr Adolesc Med. 2009;163:309–317.
- van Grieken A, Veldhuis L, Renders CM, et al. Population-based childhood overweight prevention: outcomes of the 'Be active, eat right' study. PLoS One. 2013;8:e65376. doi:10.1371/journal.pone.0065376
- van Grieken A, Renders CM, Veldhuis L, et al. Promotion of a healthy lifestyle among 5-year-old overweight children: health behavior outcomes of the 'Be active, eat right' study. BMC Public Health. 2014;14:59. doi:10.1186/1471-2458-14-59
- Higgins JP, Green S, eds. Cochrane Handbook for Systematic Reviews of Interventions. Vol 4. Chicester, UK: John Wiley & Sons; 2011.
- Landis JR, Koch GG. The measurement of observer agreement for categorical data. Biometrics. 1977; 33:159–174.
- Must A, Anderson S. Body mass index in children and adolescents: considerations for population-based applications. Int J Obes. 2006;30:590–594.
- Centers for Disease Control and Prevention, National Center for Health Statistics. Clinical growth charts. Centers for Disease Control and Prevention website. https://www.cdc.gov/growthcharts/clinical_charts.htm. Published 2007. Accessed January 30, 2017.
- World Health Organization. Growth reference data for 5-19 years. World Health Organization website. http://www.who.int/growthref/en/. Published 2007. Accessed January 30, 2017.
- Perez-Rodrigo C, Aranceta J. Nutrition education in schools: experiences and challenges. Eur J Clin Nutr. 2003;57(suppl 1):S82–S85
- Story M, Neumark-Sztainer D, French S. Individual and environmental influences on adolescent eating behaviors. J Am Diet Assoc. 2002;102(3 suppl):S40–S51.
- Salvy SJ, de la Haye K, Bowker JC, et al. Influence of peers and friends on children's and adolescents' eating and activity behaviors. Physiol Behav. 2012;106:369–378.
- Paw M, Singh AS, Brug J, et al. Why did soft drink consumption decrease but screen time not? Mediating mechanisms in a school-based obesity prevention program. Int J Behav Nutr Phys Act. 2008;5:41. doi:10.1186/1479-5868-5-41
- Sharma M. Dietary education in school-based childhood obesity prevention programs. Adv Nutr. 2011;2:2075–2165.
- Bachman CM, Baranowski T, Nicklas TA. Is there an association between sweetened beverages and adiposity? Nutr Rev. 2006;64:153–174.
- 57. Kelishadi R, Soleiman FA. Controlling childhood obesity: a systematic review on strategies and challenges. J Res Med Sci. 2014;19:993–1008.

- Nathan N, Wolfenden L, Williams C, et al. Adoption of obesity prevention policies and practices by Australian primary schools: 2006 to 2013. Health Educ Res. 2015;30:262–271.
- Story M, Kaphingst KM, Robinson-O'Brien R, et al. Creating healthy food and eating environments: policy and environmental approaches. Annu Rev Public Health. 2008;29:253–272.
- Taber DR, Chriqui JF, Powell LM, et al. Banning all sugar-sweetened beverages in middle schools: reduction of in-school access and purchasing but not overall consumption. Arch Pediatr Adolesc Med. 2012;166:256–262.
- Van den Berg SW, Mikolajczak J, Bemelmans WJ. Changes in school environment, awareness and actions regarding overweight prevention among Dutch secondary schools between 2006–2007 and 2010–2011. BMC Public Health. 2013;13:672. doi:10.1186/1471-2458-13-672
- Terry-McElrath YM, O'Malley PM, Johnston LD. Factors affecting sugar-sweetened beverage availability in competitive venues of US secondary schools. J Sch Health. 2012;82:44–55.
- Malik VS, Willett WC, Hu FB. Global obesity: trends, risk factors and policy implications. Nat Rev Endocrinol. 2013;9:13–27.

- Malik VS, Popkin BM, Bray GA, et al. Sugar-sweetened beverages, obesity, type 2 diabetes mellitus, and cardiovascular disease risk. Circulation. 2010;121:1356–1364.
- Hu FB. Resolved: there is sufficient scientific evidence that decreasing sugarsweetened beverage consumption will reduce the prevalence of obesity and obesity-related diseases. Obes Rev. 2013;14:606–619.
- Dehghan M, Akhtar-Danesh N, Merchant AT. Childhood obesity, prevalence and prevention. Nutr J. 2005;4:24. doi:10.1186/1475-2891-4-24
- Lin JS, Whitlock EP, Eckstrom E, et al. Challenges in synthesizing and interpreting the evidence from a systematic review of multifactorial interventions to prevent functional decline in older adults. J Am Geriatr Soc. 2012;60:2157–2166.
- McKenzie JE, Herbison GP, Deeks JJ. Impact of analysing continuous outcomes using final values, change scores and analysis of covariance on the performance of meta-analytic methods: a simulation study. Res Synth Methods. 2016;7:371–386.
- Bown M, Sutton A. Quality control in systematic reviews and meta-analyses. Eur J Vasc Endovasc Surg. 2010;40:669–677.
- Valentine JC, Pigott TD, Rothstein HR. How many studies do you need? A primer on statistical power for meta-analysis. J Educ Behav Stats. 2010;35:215–247.
- Riley RD, Higgins JP, Deeks JJ. Interpretation of random effects meta-analyses. BMJ. 2011;342:d549. doi:10.1136/bmj.d549