BMJ Open Gastroenterology

Life in lockdown: experiences of patients with IBD during COVID-19

Richard James Harris , ¹ Louise Downey, ¹ Trevor R Smith, ¹ J R Fraser Cummings , ^{1,2} Richard Felwick, ¹ Markus Gwiggner

To cite: Harris RJ, Downey L, Smith TR, *et al.* Life in lockdown: experiences of patients with IBD during COVID-19. *BMJ Open Gastro* 2020;**7**:e000541. doi:10.1136/ bmjgast-2020-000541

► Additional material is published online only. To view please visit the journal online (http://dx.doi.org/10.1136/ bmjgast-2020-000541).

Received 14 September 2020 Revised 25 October 2020 Accepted 26 October 2020

Check for updates

© Author(s) (or their employer(s)) 2020. Re-use permitted under CC BY-NC. No commercial re-use. See rights and permissions. Published by BMJ.

¹Department of Gastroenterology, University Hospital Southampton NHS Foundation Trust, Southampton,

²Faculty of Medicine, University Hospital Southampton, Southampton, UK

Correspondence to

Dr Richard James Harris; richard.harris@cantab.net

ABSTRACT

Objective COVID-19 has disrupted the normal way of life in the UK, but for some patients with inflammatory bowel disease (IBD), the impact of this unprecedented global emergency was far greater. We aimed to assess the experience of patients with IBD during the COVID-19 lockdown.

Design We designed a survey focused on the impact of COVID-19 on IBD healthcare, social and psychological well-being and quality of life. To capture those most likely to be affected we targeted survey invitations at our British Society of Gastroenterology (BSG) defined high and moderate-risk IBD population. Access to the survey was also available via our trust's social media pages.

Results 685 responses were received. 76% of respondents categorised themselves in BSG defined moderate or high-risk groups, requiring stringent social distancing or shielding. 87% did not change their IBD medication, with most reported changes initiated by the IBD team. 39% were worried about their IBD care, but most services were largely uninterrupted. 90% received 'at-risk' notification often from multiple sources, but 17% not until May. The majority reported a negative impact of COVID-19 on their quality of life and significantly increased perceived stress. Patients expressed a strong wish of having future care delivered remotely.

Conclusion COVID-19 has had a significant negative impact on psychological well-being of patients with IBD. Local IBD services must have a robust data set of vulnerable patients and be designated future responsibility for prompt communication of advice to avoid delayed and sometimes conflicting information. Remote patient management systems should be further developed and embedded in clinical practice.

INTRODUCTION

SARS-CoV-2 has been identified as the causative pathogen in the ongoing global coronavirus (COVID-19) pandemic which started in Wuhan, China in December 2019. Due to rising infection numbers the British government introduced the concept of shielding on 22 March 2020 and announced measures to protect clinically vulnerable patients, including those on immunosuppressants. More specific guidance for the inflammatory bowel disease (IBD) population was published the same day by a British Society of Gastroenterology (BSG) working group

Summary box

What is already known about this subject?

► COVID-19 had a significant impact on inflammatory bowel disease (IBD) services, but effects on care and well-being as perceived by patients with IBD are unknown.

What are the new findings?

- ▶ While many patients were concerned about the effect of COVID-19 on their IBD care, few reported services being affected; the effect of COVID-19 on psychological well-being, however, was profound.
- Information regarding social distancing and shielding was often delayed, received from multiple sources and sometimes conflicting.
- ► There is a preference for future care to be delivered remotely, even during IBD flares.

How might it impact on clinical practice in the foreseeable future?

- It is essential for IBD services to hold accurate and accessible databases of their patient population and have timely methods of contacting them when required.
- Systems for remote patient management should be further developed and embedded in clinical services to facilitate remote patient care and monitoring.

and publicised through the national Crohn's and Colitis UK (CCUK) charity.⁴ Patients were asked to follow strict social distancing or shielding if in moderate or high-risk groups, respectively. This risk stratification relied on extrapolated data and expert opinion due to a lack of available clinical evidence of the risks of COVID-19 infection in patients with IBD at that time. IBD-specific factors including active disease, combined immunosuppression and corticosteroid therapy together with other comorbidities such as age, high BMI, diabetes, hypertension, cardiac and respiratory disease have been identified as potential risk factors for a poor outcome in COVID-19 infection.⁴ There, however, remains a lack of robust data on the impact of COVID-19 infection on patients with IBD and in particular those who are immunosuppressed. Ongoing

studies, including the Surveillance Epidemiology of Coronavirus Under Research Exclusion (SECURE-IBD) and Physician Responses to Disease Flares and Patient Adaptation in Relation to Events in Inflammatory Bowel Disease During COVID-19 Pandemic (PREPARE-IBD).

PHYSICIAN RESPONSES TO DISEASE FLARES AND PATIENT ADAPTATION IN RELATION TO EVENTS IN INFLAMMATORY BOWEL DISEASE DURING COVID-19 PANDEMIC (PREPARE IBD)

Patients with IBD were left in an uncertain position and had to quickly adapt to a rapidly changing environment in relation to their illness and medication. The economic and social disruption of the COVID-19 pandemic severely impacted lives of many patients with IBD with added uncertainty regarding healthcare delivery, employment, education and housing with an unknown effect on their psychological well-being and quality of life. The aim of this study was to understand the experience of lockdown, social distancing and shielding of patients with IBD at University Hospital Southampton (UHS) to help the IBD team deliver better care in the event of a second wave.

METHODS

We conducted an online single point in time survey collecting anonymised data including demographic details, IBD medication, COVID-19 risk factors and symptoms as well as the psychological and socioeconomic impact of the COVID-19 lockdown period. The survey was distributed electronically to all patients with IBD registered on our online patient portal My Medical Record, by post to all patients with IBD who received 'at-risk' letters from UHS and also via the UHS social media pages. Patients who were non-IT users were able to complete paper copies of the survey. In-patients under the IBD team or patients attending for biological infusions or outpatient appointments were also asked to complete the survey. Approximately 2700 patients with IBD were contacted. It was not mandatory to complete all survey questions and percentages were calculated from the number of responses to each individual question. Self-rated, subjective level of stress was assessed using a visual 10 point analogue score, adapted from the subjective units of distress scale.⁵ Statistical analysis was performed using R V.4.0.

RESULTS

Demographics

A total of 685 patients responded to the survey with 98% of responses received online through our in-house survey tool 'gather' and only 2% via a paper survey. A total of 443 had a diagnosis of Crohn's disease, 211 ulcerative colitis and 31 IBD-undifferentiated. 57.5% of respondents were female. Age distribution, disease duration and ethnicity were representative for our local IBD population with predominantly white British patients with IBD with only

3.0% from ethnic minorities. The most common comorbidity was anxiety or depression, self-reported by 14.9% of patients. Other commonly reported comorbidities included hypertension (12.8%), diabetes (3.6%), cardiac disease (3.1%) and morbid obesity with body mass index >40 (2.2%). See table 1 for demographics and online supplemental table 1 for full demographic breakdown and comorbidity list.

IBD medication prior to March 2020 and the start of lockdown was recorded. 71.5% (490/685) were either on immunomodulators or biological medication. 26.3% (180/685) were on immunomodulator monotherapy, 28.5% (195/685) biological/small molecule monotherapy and 16.8% (115/685) on dual immunosuppression. Steroid use was limited in our population with 6.0% (41/685) receiving either oral prednisolone or budesonide.

IBD management during COVID-19

During the lockdown period, 87.0% (596/685) of patients reported their medication had remained unchanged. For those stopping medication, the majority of these decisions were taken on the advice of the IBD team (77/104 medication changes). Oral steroids were the most commonly discontinued medications with 41% (12/29) stopping prednisolone and 50% (6/12) stopping budesonide. Immunomodulators were stopped in 11.2% (33/294) with 12/33 patients choosing to stop themselves. Biological treatments were continued in 90% (279/310) of patients; 15/31 switched agents, 13 were stopped by the IBD team and 3 patients chose to discontinue their biological medication themselves.

New medication was started in 6.2% (43/685) of patients during the lockdown period. With the exception of oral prednisolone and mesalazine, the majority of these decisions were via the IBD team. Oral prednisolone was started in 9/48 patients with 4 of these prescriptions originating in primary care and with 1/9 patients self-medicating. Three patients started oral budesonide all initiated by the IBD team. Mesalazine was started in 6/48 patients and immunomodulators in 4/48. Including the 15 patients who switched agents, there were 22 new biological prescriptions. Ustekinumab was the most common biologic started accounting for 50% (11/22) of the new biologics.

A total of 323/685 patients reported contacting the IBD team during the COVID-19 period for one or more reasons. A total of 110/323 reported requiring information about COVID-19. A total of 132/323 had medication queries, 110 contacted to discuss symptoms of a flare, 57 investigations and 48 results. 45.4% of contacts were made via the IBD telephone helpline, 34.9% via our online My Medical Record patient portal, 16.0% via secretaries and 3.7% either via their general practitioner (GP) or in writing. 43.9% (301/685) of patients reported actively trying to avoid coming to hospital.

Thirty-seven per cent (251/685) reported having a flare of IBD symptoms between March and August

Table 1 Demographics of surve	ey respondents			
	N (%)			
n	685			
Gender				
Female	394 (57.5)			
Gender neutral	2 (0.3)			
Male	288 (42.0)			
Age				
16-24 years	52 (7.6)			
25-34 years	104 (15.2)			
35-44 years	154 (22.5)			
45-54 years	139 (20.3)			
55–64 years	118 (17.2)			
65-74 years	76 (11.1)			
75+ years	42 (6.1)			
Ethnicity				
White	656 (95.8)			
Asian or Asian British	123 (1.9)			
Black or Black British	1 (0.1)			
Mixed	5 (0.7)			
Other	2 (0.3)			
Prefer not to say	8 (1.2)			
Diagnosis				
Crohn's disease	443 (64.7)			
Ulcerative colitis	211 (30.8)			
IBDU	31 (4.5)			
Time since IBD diagnosis				
0–2 years	61 (8.9)			
3–5 years	137 (20.0)			
6-10 years	156 (22.8)			
11–20 years	195 (28.5)			
21+ years	134 (19.6)			
Pre-COVID-19 medication				
Topical mesalazine	21 (3.1)			
Topical steroids	6 (0.9)			
Oral mesalazine	146 (21.3)			
Oral budesonide	12 (1.8)			
Oral prednisolone	29 (4.2)			
Sulfasalazine	8 (1.2)			
Immunomodulator	294 (43.1)			
Anti-TNF	192 (28.0)			
Ustekinumab				
Vedolizumab 50 (7.3)				
Tofacitinib	5 (0.7)			
Significant comorbidity	245 (35.8)			

IBD, inflammatory bowel disease; IBDU, inflammatory bowel disease undifferentiated; TNF, tumour necrosis factor.

2020. In addition to the 110 contacting the IBD helpline, 121 reported self-managing their symptoms without contacting either their GP or the IBD helpline. Twelve contacted their GP only, 15 contacted both the IBD team and their GP and 8 patients presented to the emergency department.

Patients were asked which aspects of their care had been affected by the pandemic. As expected, there was less clinical activity but overall this affected only small numbers of patients. Most affected were outpatient clinics, which were cancelled for 19% (n=127) and delayed for 16% (n=107). This mainly affected IBD registrar and IBD nurse clinics due to the redeployment of staff. Blood tests were the second most frequently affected hospital service with 22.4% (143) reporting delay or cancellation. Few patients reported disruption with other secondary care services including endoscopy. Home delivery of biologics and the biologics infusion service continued almost uninterrupted. The picture in primary care was similar with appointments, followed by blood monitoring most affected (table 2). Patients made the decision to delay blood test monitoring in over half of cases, while other appointments were delayed by the service provider.

Comorbidity and shielding

From the data entered on comorbidities, age and medication we identified 115/685 low-risk, 473/685 mediumrisk and 97/685 high-risk patients. When asked whether they considered themselves in an at-risk category, 655 responded with 76.3% (500/655) placing themselves in an at-risk category. This included 51 patients who on the data provided were not assigned to be at risk, however, there may have been additional factors not captured to explain this. 23.7% (155/655) considered themselves not to be at risk, including 88/155 who we calculated to be at moderate risk and 9/155 who we calculated to be at high risk as per the BSG risk grid.

Following the introduction of measures to protect vulnerable patients 89.9% (616/685) indicated that they received notification they were in an at-risk group. All 97 patients we calculated to be in the highest risk group received notification and 93.0% (440/473) calculated to be in the moderate risk group. The majority of patients received these notifications by letter (601/616) with a smaller proportion (242/616) receiving a text message and a few by phone (97/616) or email (52/616). There was, however, a delay in patients receiving notification with only 36.3% (224/616) being notified in March. 45.7% (282/616) received their notification in April, but 17.3% (107/616) did not receive theirs until May or June, some 2–3 months after shielding started.

Most patients received more than one at risk notification with 88.9% (548/616) receiving at least 2% and 43.3% (267/616) at least four but in some cases up to eight notifications. Notifications were received from a variety of sources including the government (61.5%, 379/616) or local IBD team (73.4%, 452/616) or GP surgery (28.2%, 174/616). The majority (81.1%, 500/616) reported the

Table 2 Patients reporting affected services							
N (%)	Cancelled	Delayed	Not affected	Not applicable			
Endoscopy	33 (5.2)	33 (5.2)	142 (22.5)	422 (67.0)			
GP appointments	27 (6.7)	41 (10.2)	160 (39.9)	173 (43.1)			
GP blood tests	16 (3.9)	75 (18.3)	179 (43.7)	140 (34.1)			
GP prescriptions	5 (1.2)	37 (9.1)	275 (67.7)	89 (21.9)			
Homecare delivery	3 (0.5)	6 (1.0)	240 (38.4)	376 (60.2)			
Hospital appointments	125 (18.7)	106 (15.8)	279 (41.6)	160 (23.9)			
Hospital blood tests	28 (4.4)	114 (18.0)	330 (52.1)	161 (25.4)			
Hospital investigations	18 (2.9)	30 (4.8)	165 (26.2)	417 (66.2)			
Infusion	4 (0.6)	18 (2.9)	252 (40.1)	355 (56.4)			

GP, general practitioner.

information they received on shielding was clear and easy to follow, but 6.7% (41/616) report they found the information unclear. If further information was needed this was obtained from a variety of sources with government websites, CCUK and mainstream media being the most commonly accessed sources. The most helpful additional information was found via the local IBD team, or the CCUK or government websites with 75.1% and 79.2% and 69.0%, respectively, reporting they found the information from these sources useful. Mainstream media, social media and internet chat forums were reported as less helpful with only 34.4%, 24.2% and 30.7% respectfully reporting these as useful (see online supplemental figure 1).

A total of 629 respondents answered a question about barriers to enhanced social distancing or shielding. 17.2% (108/629) reported they were not required to shield and 61.7% (388/629) reported no barriers to shielding or enhanced social distancing and 3.5% (22/629) reported that they chose not to follow the advice given. The remaining 17.6% (111/629) patients reported one or more barriers. Forty-one listed their housing situation, 66 listed dependents and 24 listed financial reasons.

Patient-reported COVID-19 symptoms

9.6% (66) reported symptoms commonly associated with COVID-19 infection such as fever, persistent cough and loss of sense of smell. A further 5.4% (37) reported symptoms in members of their household. Of those with symptoms; 3 tested positive for COVID-19, 17 tested negative, 41 were unable to get a test and 4 reported not wanting to be tested. Three patients were admitted to hospital with symptoms relating to COVID-19. Most patients with COVID-19 symptoms continued their IBD medication, with only five patients stopping temporarily and one permanently.

Psychosocial impact

Our patient population with IBD reported a very negative or negative impact of the pandemic on their quality of life in 10.2% (70/685) and 42.8% (293/685), respectively. This is in stark contrast with only 4.0% (28/685)

and 12.3% (84/685) citing a very positive or positive influence on their quality of life with the rest of the population describing a neutral impact. Patients aged over 55 years were more likely to report a positive impact on their life (OR 2.3, 95% CI 1.5 to 3.5, p 0.0002) (see table 3 for reported impact on specific areas).

Mean stress score prelockdown was 4.0 (median 3), increasing significantly to 5.5 (median 6) during lockdown (p=2.2e-16, paired Wilcoxon). There was no significant change post easing of lockdown (mean 5.5, p=0.33, median 5), but a significant increase was seen when asking about concern for a rising infections or 'second wave' (mean 7.1, p=2.2e-16, median 8) (see figure 1). A self-reported history of anxiety or depression was correlated with a greater stress score prelockdown (p=0.0005, Fisher's exact test), during lockdown (p=0.0005), at the time of survey (p=0.002) and concern for second wave (p=0.008).

Socioeconomic impact

Pre-COVID-19 employment rates were 57.2% (392/685) with a further 8.9% (61/685) self-employed, 18.4% (126/685) retired, 7.4% (51/685) unable to work due to disability and 2.7% (20/685) unemployed. 14 (2.9%) patients were in full time education. During lockdown 68.0% (466/685) reported their income was unaffected and 16.5% (113/685) were part of the furlough (85) or self employment support (28) schemes. 8.2% (56/685) reported reduced or no income following lockdown and 2.2% (15/685) reported having to rely on friends and family. Of those in employment who were not furloughed 15.1% (59/392) continued to work as usual, 6.4% (25) worked with workplace alterations, 40.6% (159) worked from home and 12.5% (49) reported being unable to work.

At the time of the survey postlockdown, 13 reported new unemployment, 2 had retired and 5 newly reported being unable to work due to illness or disability.

Future care

The COVID-19 pandemic has accelerated changes to how healthcare is delivered; with rapid introduction of

Table 3 Patient-reported impact of COVID-19 and subsequent restrictions								
Impact on N (%)	Negative	Neither positive nor negative impact	Not answered					
Anxiety	370 (53.6)	244 (35.4)	60 (8.7)	11 (1.6)				
Mood	353 (51.2)	255 (37.0)	68 (9.9)	9 (1.3)				
Relationships	210 (30.4)	348 (50.4)	110 (15.9)	17 (2.5)				
Sleep	320 (46.4)	294 (42.6)	61 (8.8)	10 (1.4)				

telephone, video and online consultations. Patients were asked to select acceptable methods of follow-up during times of remission or during a flare. During a flare, acceptable follow-up methods were selected as follows; 65.8% (451/685) face-to-face consultation with an IBD physician or specialist nurse, 43.9% (301) telephone, 41.6% (285) video consultation and 29.1% (199) remote web or app-based follow-up. Preferences were reversed during remission with telephone follow-up being the most acceptable (67.3%, 461) and face to face being the least acceptable (36.6%, 251) (see figure 2). Excluding faceto-face appointments, patients over the age of 55 years showed a preference for telephone follow-up. Compared with younger patients those aged over 55 were less likely to report acceptability of app or video follow-up while either in remission (OR 0.28, 95% CI 0.20 to 0.39, p=2.2e-13) or flare (OR 0.38, 95% CI 0.27 to 0.53, p=1.0e-8).

Patient comments

We invited all participants of the IBD COVID-19 lockdown survey to leave comments at the end of the survey with 200/685 patients taking this opportunity. Manual and computational natural language processing both categorised 58 comments to have a positive theme, all thanking the IBD team for their care during the pandemic. 64 comments were classified as having a negative theme, with the remainder neutral. The most common negative themes were; delays in receiving 'at-risk' notification (28/62); concern regarding communication between patient, GP, IBD team and other specialists, particularly in assigning risk (24/62) and concerns that the pandemic had negatively affected their IBD care (12/62) (see figure 3 for word clouds showing the most commonly used terms).

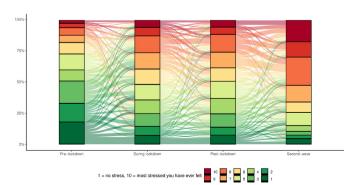


Figure 1 Stress score change over time.

DISCUSSION

In our IBD survey cohort, 72% were receiving biological/small molecule and/or immunomodulatory medications. This corresponds to our patients with IBD who were identified as vulnerable to COVID-19 infection via our electronic health record. This population was advised to follow stringent social distancing or shielding and therefore was targeted with our survey.

In line with BSG guidance, there were few changes in IBD medication. This is despite significant patient anxiety caused by the COVID-19 pandemic and caution from physicians due to a lack of data. Most mediation changes were initiated by our IBD team with only a few medications stopped or started by patients or their GP. Most commonly stopped medication were systemic steroids, followed by immunomodulators, which is supported by the emerging evidence from the SECURE-IBD database pointing towards poorer COVID-19 outcomes with these medications.⁶ Primary care involvement in IBD flare management was low at 5% but resulted in 44% (4/9) of all oral prednisolone prescriptions. GPs have a limited range of treatment options compared with IBD teams and it is unclear why these patients were not directed to the IBD team for investigation and management.

Of the three surveyed patients with IBD testing positive for COVID-19, only one was following stringent social distancing, with none in a high-risk group. With less than 0.5% of patients contracting PCR-proven COVID-19 infection, stringent social distancing and shielding clearly was beneficial in this IBD population surveyed, with lower infection rates

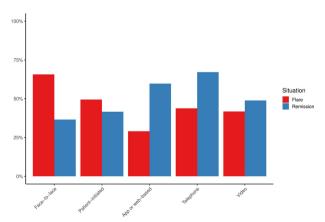


Figure 2 Acceptability of different modalities of future appointments depending on patient condition. IBD, inflammatory bowel disease.

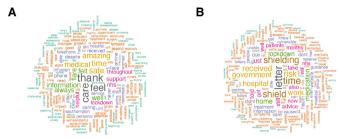


Figure 3 Word clouds of positive (A) and negative (B) comments.

compared with the national average in England of about 6%.

In our survey population, we saw increasing levels of stress during the lockdown period, persisting despite easing of restrictions and even increasing when faced with the possibility of a second wave of COVID-19. However, the effects of a lockdown and guarantine on mental health should not be underestimated. In the H1N1 pandemic 30% of isolated adults experienced post traumatic stress disorder.⁸ Key factors contributing to this include fear of infection for themselves or others, lack of basic supplies, misinformation and the length of quarantine. 9 10 The lockdown period in the UK lasted for 105 days, with adverse psychological effects of quarantine being reported after just 10 days. I Our data are supported by a recent UK cross-sectional study of mental health during the pandemic which has reported significant levels of anxiety and depression in 24% of participants. When patients in the government defined vulnerable groups were evaluated, higher health anxiety levels and general anxiety levels were reported compared with the general population. 12 This highlights the need for psychological support for vulnerable and shielding patients.

Ten per cent did not get their vulnerable notification from any source, while approximately one in five patients received notification late in May or June. A total of 135/180 patients on immunomodulator monotherapy received government letters informing them they must shield. For 102/135 with no additional risk factors, this information was incorrect as the BSG advised stringent social distancing only. The problem of delayed and mixed messaging was echoed by patients leaving negative free text comments who described heightened medical and work related uncertainty and anxiety. One of the lessons learnt from the COVID-19 pandemic is that it is paramount to have an up to date database of IBD patients to rapidly and completely distribute relevant information to patients in a timely fashion.

Overall, a quarter of our respondents reported that they could not or did not shield. Nationally the adherence to shielding is unreported. An insight may be drawn from a study of lockdown adherence, with recent open access data from a national survey suggesting that 25% of the general UK population broke lockdown restrictions at least once. ¹³ The reasons for non-adherence are complex and multifactorial. The likelihood of adherence is related to an individual's personal circumstances and their perception of risk. ¹⁴ Despite government initiatives, 17.5% of our patients were

unable to shield due to their housing, dependents or financial situation. In case of future similar events, efforts should be made to support this minority.

In the current climate, accelerated by the COVID-19 pandemic, there is a drive to move services to remote contact. ¹⁵ This is in line with our patients wishes, with our survey population expressing a strong preference for remote outpatient contact or monitoring. Only 18.5% and 9.9% listed face-to-face appointments as their only acceptable follow-up option at times of flare or remission, respectively. The remainder of the population were willing to have follow-up via one or more remote methods, including patient-initiated contact. Whether these preferences will persist once the risk from COVID-19 has abated is unknown.

This study has limitations. The cohort demographics are not representative of the whole UK IBD population are so patients' views may differ in other areas. There is also a gender bias in the cohort with more female respondents which may indicate a non-responder bias. We deliberately targeted written invitations to participate at patients who we assessed to be at-risk either by medication exposure, age or comorbidities; the views expressed may be different in a population with less severe disease or fewer comorbidities. Finally, this survey was a conducted at a single point in time, there is, therefore, likely to be recall bias when asking about events and perceived stress at prior time points.

The COVID-19 pandemic has disrupted the normal way of life in the UK, but for some of our patients with IBD the impact of this unprecedented global emergency was far greater. This survey shows that the shielding strategy was widely accepted and effective in reducing COVID-19-related infections in vulnerable populations. However, in the event of a second wave and further lockdown measures, there are clear areas for improvement. First, availability of a robust data set of vulnerable patients with IBD is key, but according to the recent IBD-benchmarking exercise comprehensive use of electronic clinical management systems by IBD centres is yet to be achieved in the UK. ¹⁶ The responsibility for prompt communication of shielding advice to this vulnerable group should be designated to the local IBD team to avoid delayed and conflicting information from multiple sources. Second, remote patient management systems should be further developed and embedded in clinical care to facilitate remote patient care and monitoring. Finally, there is a clear need for psychological and social support for patients with IBD with high levels of anxiety or difficulties in being able to shield as both these needs are currently unmet.

Twitter Richard James Harris @rich_j_h

Acknowledgements We would like to thank our IBD patient panel for their critique of our questionnaire particularly Melissa Fletcher and Lee Robinson. We also would like to thank Laura White from the experience of care team at UHS for her help with the gather tool.

Contributors LD, RF and MG created the survey. RJH provided the statistical analysis. RJH, LD, RF and MG wrote the manuscript which JRFC and TS critically appraised

Funding The authors have not declared a specific grant for this research from any funding agency in the public, commercial or not-for-profit sectors.

Competing interests None declared.



Patient consent for publication Not required.

Ethics approval Southampton research and development department deemed this survey a service evaluation project and not research. It was approved by University Hospital Southampton gastroenterology clinical governance lead and clinical effectiveness panel.

Provenance and peer review Not commissioned; externally peer reviewed.

Data availability statement All data relevant to the study are included in the article or uploaded as online supplemental information. All data relevant to the study are included in the article.

Supplemental material This content has been supplied by the author(s). It has not been vetted by BMJ Publishing Group Limited (BMJ) and may not have been peer-reviewed. Any opinions or recommendations discussed are solely those of the author(s) and are not endorsed by BMJ. BMJ disclaims all liability and responsibility arising from any reliance placed on the content. Where the content includes any translated material, BMJ does not warrant the accuracy and reliability of the translations (including but not limited to local regulations, clinical guidelines, terminology, drug names and drug dosages), and is not responsible for any error and/or omissions arising from translation and adaptation or otherwise.

Open access This is an open access article distributed in accordance with the Creative Commons Attribution Non Commercial (CC BY-NC 4.0) license, which permits others to distribute, remix, adapt, build upon this work non-commercially, and license their derivative works on different terms, provided the original work is properly cited, appropriate credit is given, any changes made indicated, and the use is non-commercial. See: http://creativecommons.org/licenses/by-nc/4.0/.

ORCID IDS

Richard James Harris http://orcid.org/0000-0002-1658-2979 J R Fraser Cummings http://orcid.org/0000-0002-9659-3247

REFERENCES

- 1 World Health Organisation. Novel Coronavirus (2019-nCoV) Situation Report - 1.
- 2 Guan W-jie, Ni Z-yi, Hu Y, et al. Clinical characteristics of coronavirus disease 2019 in China. N Engl J Med Overseas Ed 2020;382:1708–20.

- 3 GOV.UK. Major new measures to protect people at highest risk from coronavirus. Available: https://www.gov.uk/government/news/majornew-measures-to-protect-people-at-highest-risk-from-coronavirus
- 4 Kennedy NA, Jones G-R, Lamb CA, et al. British Society of gastroenterology guidance for management of inflammatory bowel disease during the COVID-19 pandemic. Gut 2020;69:984–90.
- 5 Wolpe J. Practice behavior therapy. Pergamon Press, 1969.
- 6 Brenner EJ, Ungaro RC, Gearry RB, et al. Corticosteroids, but not TNF antagonists, are associated with adverse COVID-19 outcomes in patients with inflammatory bowel diseases: results from an international registry. Gastroenterology 2020;159:481–91.
- 7 Pouwels KB, House T, Robotham JV, et al. Community prevalence of SARS-CoV-2 in England: results from the ONS coronavirus infection survey pilot. medRxiv2020.
- 8 Sprang G, Silman M. Posttraumatic stress disorder in parents and youth after health-related disasters. *Disaster Med Public Health Prep* 2013;7:105–10.
- 9 Brooks SK, Webster RK, Smith LE, et al. The psychological impact of quarantine and how to reduce it: rapid review of the evidence. *Lancet* 2020;395:912–20.
- 10 Guo Y, Cheng C, Zeng Y, et al. Mental health disorders and associated risk factors in Quarantined adults during the COVID-19 outbreak in China: cross-sectional study. J Med Internet Res 2020;22:e20328.
- 11 Hawryluck L, Gold WL, Robinson S, et al. Sars control and psychological effects of quarantine, Toronto, Canada. Emerg Infect Dis 2004;10:1206–12.
- Rettie H, Daniels J. Coping and tolerance of uncertainty: predictors and mediators of mental health during the COVID-19 pandemic. *Am Psychol* 2020. doi:10.1037/amp0000710. [Epub ahead of print: 03 Aug 2020].
- 13 Smith LE, Amlôt R, Lambert H, et al. Factors associated with adherence to self-isolation and lockdown measures in the UK: a cross-sectional survey. Public Health 2020;187:41–52.
- 14 Hsu C-C, Chen T, Chang M, et al. Confidence in controlling a SARS outbreak: experiences of public health nurses in managing home quarantine measures in Taiwan. Am J Infect Control 2006;34:176–81.
- 15 Lees CW, Regueiro M, Mahadevan U, et al. Innovation in inflammatory bowel disease care during the COVID-19 pandemic: results of a global telemedicine survey by the International organization for the study of inflammatory bowel disease. Gastroenterology 2020;159:805–8.
- 16 IBD UK. Ibd benchmarking tool. Available: https://ibduk.org/ibd-benchmarking-tool