# ORIGINAL ARTICLE

# WILEY

# Clinical effectiveness and safety of amlodipine/losartan-based single-pill combination therapy in patients with hypertension: Findings from real-world, multicenter observational databases

Jieun Lee  $MD^1 \mid Jaeyun Choi BS^2$   $Vunjin Yum MS^2 \mid Hyung Joon Joo MD, PhD^3 \mid Yong-Hyun Kim MD, PhD^4 \mid Hyonggin An PhD^2 \mid Eung Ju Kim MD, PhD^1$ 

<sup>1</sup> Division of Cardiology, Department of Internal Medicine, Korea University Guro Hospital, Seoul, Republic of Korea

<sup>2</sup> Department of Biostatistics, Korea University College of Medicine, Seoul, Republic of Korea

<sup>3</sup> Division of Cardiology, Department of Internal Medicine, Korea University Anam Hospital, Seoul, Republic of Korea

<sup>4</sup> Division of Cardiology, Department of Internal Medicine, Korea University Ansan Hospital, Ansan, Republic of Korea

#### Correspondence

Hyung Joon Joo, Cardiovascular Center, Division of Cardiology, Department of Internal Medicine, Korea University Anam Hospital, 73, Inchon-ro, Seongbuk-gu, Seoul, 02841, Republic of Korea.

#### Email: drjoohj@gmail.com

Eung Ju Kim, Division of Cardiology, Department of Medicine, Korea University Guro Hospital, Korea University College of Medicine, 148, Gurodong-Ro, Guro-Gu, Seoul, 08308, Republic of Korea. Email: withnoel@empas.com

Jieun Lee and Jaeyun Choi contributed equally to the manuscript.

Funding information Hanmi Pharm. Co. Ltd

# Abstract

Various single-pill combinations (SPCs) have been introduced to improve drug compliance and clinical efficacy. However, there is a lack of real-world evidence regarding the effectiveness of these SPCs for hypertension. This study evaluated the real-world clinical efficacy and safety of amlodipine/losartan-based SPC therapies in patients with hypertension in a real-world setting. A total of 15 538 patients treated with amlodipine/losartan-based SPCs [amlodipine + losartan (AL), amlodipine + losartan + rosuvastatin (ALR), and amlodipine + losartan + chlorthalidone (ALC)] were selected from the database of three tertiary hospitals in Korea. The efficacy endpoints were target blood pressure (BP) and low-density lipoprotein cholesterol (LDL-C) achievement rates. Safety was evaluated based on laboratory parameters. Drug adherence was defined as the proportion of medication days covered (PDC). The target BP attainment rate was above 90% and was similar among the three groups. Although many patients in the AL and ALC groups took statins, the target LDL-C attainment rate was significantly higher in the ALR group than in the AL and ALC groups. Safety endpoints were not significantly different among the groups, except serum uric acid level and incidence rate of new-onset hyperuricemia, which were significantly lower in the AL and ALR groups than in the ALC group. The PDC was > 90% in all groups. In the realworld hypertensive patients, amlodipine/losartan-based SPC therapy demonstrated good target BP achievement rates. Especially, rosuvastatin-combination SPC showed better target LDL-C goal achievement rate compared to the other SPCs. All three amlodipine/losartan-based SPC had excellent drug adherence.

#### KEYWORDS

amlodipine, chlorthalidone, losartan, rosuvastatin, single-pill combination

This is an open access article under the terms of the Creative Commons Attribution License, which permits use, distribution and reproduction in any medium, provided the original work is properly cited.

 $\ensuremath{\mathbb{C}}$  2021 The Authors. The Journal of Clinical Hypertension published by Wiley Periodicals LLC

# 1 | INTRODUCTION

WILEY

The prevalence of hypertension is continuously increasing and is expected to reach approximately 1.56 billion worldwide by 2025.<sup>1</sup> In Korea, the number of patients with hypertension is continuously increasing and has exceeded 12 million; however, only 9 million take antihypertensive agents and only 6.5 million of them regularly visit a physician for treatment.<sup>2</sup> The maintenance of appropriate blood pressure (BP) [systolic BP (SBP) < 140 mmHg or diastolic BP (DBP) < 90 mmHg in patients with hypertension undergoing treatment is a challenging issue to date. Many patients with hypertension require at least two antihypertensive drugs to achieve their target BP.<sup>3</sup> In Korea, 43.2% of the patients undergoing treatment for hypertension take two antihypertensive drugs, and 16.1% are on three or more antihypertensive medications.<sup>2</sup> Moreover, most patients with hypertension take additional medications for the comorbidities, among which, dyslipidemia is one of the most common. Thus, 53.8% of the patients undergoing treatment for hypertension also take antilipidemic medication.

Pill burden in these patients may lead to non-adherence to drug intake, which makes it difficult to control BP as well as overall cardiovascular risk factors. A meta-analysis revealed that poor drug adherence was associated with an increased risk of stroke in patients with hypertension.<sup>4</sup> Thus, the 2018 European guidelines for hypertension emphasized that drug adherence is an important factor in BP management and recommended the preemptive use of single-pill combinations (SPCs) to simplify drug regimens.<sup>5</sup>

Among drug combination regimens, the combination of reninangiotensin system inhibitors and calcium channel blockers (CCBs) has been studied for their cardiovascular protection.<sup>6</sup> In addition to cardiovascular protection, angiotensin II receptor blockers (ARBs) have comparable BP-lowering effects and improve peripheral edema caused by CCBs.7 In Korea, 61.1% of the patients with hypertension and taking two antihypertensive medications are treated with a combination of renin-angiotensin system inhibitors (in particular, ARBs) and CCBs.<sup>2</sup> Amlodipine (68%), among CCBs, and losartan (27%), among ARBs, are the most commonly prescribed antihypertensive agents in each class, according to the Korean healthcare data system. The combination of these two drugs have has been shown to be effective and safe for hypertension management.<sup>8,9</sup> In addition, amlodipine/losartan-based FDCs have the second longest prescribed history among CCB/ARB-based SPCs in Korea, and they also have the highest prescribed rates among the CCB/ARB-based SPCs in three tertiary hospitals of our study. Moreover, amlodipine/losartanbased SPCs have strong line-up combinations by being available as amlodipine/losartan FDCs for general hypertensive patients, amlodipine/losartan/chlorthalidone for patients with resistant hypertension, and amlodipine/losartan/rosuvastatin FDCs for patients with both hypertension and dyslipidemia, which provide great options to evaluate the efficacy and safety of FDCs for hypertensive patients with broad clinical spectrums.<sup>10,11</sup>

Prior studies on amlodipine/losartan-based SPCs [amlodipine + losartan (AL), amlodipine + losartan + chlorthalidone (ALC), and amlodipine + losartan + rosuvastatin (ALR)] were limited by the small sample size (less than 200 participants) and the relatively short follow-up periods (less than 8 weeks). Further, there has been no large-scale observational study on the long-term clinical benefits of these three types of amlodipine/losartan-based SPCs. In this study, the clinical efficacy, safety, and drug adherence of the three SPCs were compared in a real-world setting.

# 2 | METHODS

# 2.1 | Study design

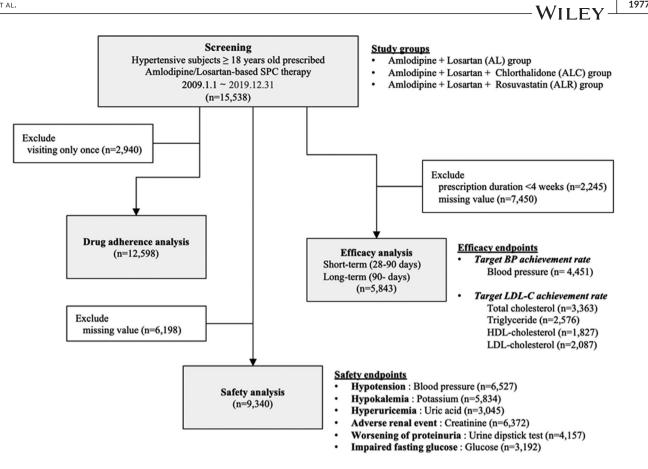
This was a multicenter, retrospective, observational, and cohort study. This study was performed using the Observational Medical Outcomes Partnership (OMOP) Common Data Model (CDM) database of three tertiary hospitals (Korea University Anam Hospital, Korea University Guro Hospital, and Korea University Ansan Hospital) in Korea. The Observational Health Data Sciences and Informatics collaboration provides the OMOP CDM schema, which is being utilized to standardize the electronic health records (EHRs) of hospitals into the OMOP CDM database (https://github.com/OHDSI/CommonDataModel/). In Korea, ICD-10 code system is used for the diagnosis, and OMOP-CDM provides unique concept ID mapped to the ICD-10 code. Thus, the data were analyzed using OMOP-CDM concept ID, which is mapped to the ICD-10 code. Detailed OMOP-CDM concept IDs were provided in the supplementary materials. The OMOP-CDM data of the present study was stored in Microsoft's structured query language (SOL) Server, and the data were extracted through direct querying using SQL.

Patients with hypertension were defined as those with SBP  $\geq$  140 mmHg, DBP  $\geq$  90 mmHg, or who had been treated with any antihypertensive agents. We screened patients  $\geq$  18 years who were treated with amlodipine/losartan-based SPCs at three tertiary hospitals between January 2009 and December 2019 (n = 15 538) (Figure 1. Study schema).

For safety analysis, we included all patients who had been prescribed amlodipine/losartan-based SPCs at least once (n = 15 538). A total of 13 239 patients were included in the efficacy analysis after excluding patients who had been prescribed amlodipine/losartanbased combination pills for less than 4 weeks (n = 2245). If a patient was re-prescribed amlodipine/losartan-based SPCs after more than one year of "pill-vacation," only the re-prescription data were included.

# 2.2 Efficacy assessment

BP and lipid profiles [total cholesterol, low-density lipoprotein cholesterol (LDL-C), high-density lipoprotein cholesterol (HDL-C), and triglycerides] were used to assess the efficacy of amlodipine/



## FIGURE 1 Study schema

The safety endpoints were defined as new-onset hypotension, hypokalemia, hyperuricemia, and impaired renal function based on serum creatinine levels, proteinuria grade, and impaired fasting glucose level. The efficacy endpoints were defined by the target blood pressure and LDL-C attainment rates. Abbreviations: AL, amlodipine/losartan single-pill combination group; ALC, amlodipine/losartan/chlorthalidone single-pill combination group; ALR, amlodipine/losartan/rosuvastatin single-pill combination group; BP, blood pressure; HDL, high-density lipoprotein; LDL-C, low-density lipoprotein cholesterol; SPC, single-pill combination

losartan-based SPCs. Blood pressure was measured with an automatic sphygmomanometer in a quiet place after resting for at least 5 minutes in a sitting position. Patients were instructed not to smoke, drink alcohol, or consume caffeine within 30 minutes of blood pressure measurement. Short-term efficacy endpoints were the earliest measurements of BP and lipid profiles between 28 and 90 days after the first prescription. Long-term efficacy was assessed using the last measurements of BP and lipid profiles at least 90 days after the first prescription. If BP was measured twice on the same day, the average of all measured BP values was used for the analysis. The target BP achievement rate was defined as the proportion of patients who achieved the target BP (SBP < 140 mmHg or DBP < 90 mmHg). Target LDL-C levels were individually determined based on the cardiovascular risk profile of each patient according to the 2018 Guidelines for the Management of Dyslipidemia in Korea.<sup>12</sup>

#### 2.3 Safety assessment

BP and laboratory findings were used to assess the safety of the amlodipine/losartan-based SPCs. Hypotension was defined as

SBP < 90 mmHg. Hypokalemia was defined as serum potassium level  $\leq$  3.0 mmol/L. Serum uric acid level > 6.5 mg/dL was defined as hyperuricemia. Fasting plasma glucose level > 100 mg/dL was defined as impaired fasting glucose level. Renal adverse event was defined as an increase in serum creatinine level (> 0.4 mg/dL) from baseline. The urine protein dipstick test was used to assess proteinuria, and an individual's urine protein level was defined as "worsening" if the result of urine dipstick test increased by more than one.

1977

#### 2.4 Assessment of drug adherence

Adherence to amlodipine/losartan-based SPCs was assessed using the proportion of days covered (PDC).<sup>13</sup> PDC was calculated as the total number of medication-covered days, the sum of the total number of prescription days for drugs during the follow-up period, divided by the number of days of drug enrollment, which was defined as the period between the first prescription day and the last day of administration of amlodipine/losartan-based SPCs. Because of the difficulty of tracking the days patients took the prescribed drugs precisely, if the patients revisited to refill their drugs, it was considered that the patients have

had taken all of the previously prescribed medications. Pill splitting or doubling of pills from previous prescriptions was not considered. In the case of an early refill, the covered days were calculated by adjusting the number of overlapping days.

# 2.5 | Other definitions

Diabetes mellitus was defined when patients had been diagnosed with International Classification of Diseases-10 (ICD-10) codes E10-E14, treated with oral hypoglycemic agents or insulin, had fasting plasma glucose level  $\geq$  126 mg/dL, or had HbA1c  $\geq$  6.5% at screening. Patients were diagnosed with dyslipidemia according to the ICD-10 codes E78.0-78.6, E78.8, E78.9, E88.8, and E88.9, or if they were treated with any lipid-lowering agents. Patients with an estimated glomerular filtration rate (eGFR) < 60 mL/min/1.73 m<sup>2</sup>, as calculated using the Modification of Diet in Renal Disease study formula, were diagnosed with chronic kidney disease. Other comorbidities were defined according to the ICD-10 codes: coronary artery disease (I20.0, I21, I22, and I25.2), atherosclerotic ischemic stroke/transient ischemic attack (TIA; I63, 164, and G45), peripheral vascular disease (170.0, 170.1, 170.2, 170.8, and 170.9), carotid artery disease (165.2), and abdominal aortic aneurysm (I71.3, I71.4, I71.5, I71.6, I71.8, and I71.9). Smoking status and alcohol consumption were defined using the concept IDs in the OBSERVATION table of OMOP-CDM database. The other OMOP-CDM concept IDs for laboratory tests or medications were also described in the supplementary materials.

# TABLE 1 Baseline demographic characteristics

# 2.6 Statistical analyses

Data are expressed as mean  $\pm$  standard deviation for continuous variables and as n (%) for categorical variables. Chi-square test and analysis of variance were used to compare categorical and continuous variables, respectively, in the three treatment groups. Post hoc analysis was performed to compare each pair of groups using Bonferroni correction. Changes in BP, lipid profile, and laboratory parameters were compared using paired *t*-tests. Statistical analyses were conducted using all available data without imputing missing values. For non-normally distributed variables, Wilcoxon sign-rank test and Kruskal-Wallis test were performed instead of paired *t*-tests and ANOVA, respectively. All tests were two-sided at a significance level of 0.05. All statistical analyses were performed using Statistical Analysis Software, version 9.4 (SAS Institute, Cary, NC, USA).

# 3 | RESULTS

The baseline characteristics of the study participants are presented in Table 1. The mean age of the study population was  $63.3 \pm 13.7$  years, and 56.7% of the study population were males. Baseline characteristics were different among the groups, suggesting that there were preferred patients in different treatment groups. The mean age of the ALR group was higher than that of the other two groups. Poor lifestyle behaviors, including smoking and drinking, were worse in the AL group. Cardiovascular comorbidities (dyslipidemia, coronary artery disease, stroke,

	Total population	AL group	ALC group	ALR group	
	(no. = 15 538)	(no. = 13 331)	(no. = 955)	(no. = 1252)	р
Men, no. (%)	8803 (56.7)	7554 (56.7)	556 (58.2)	693 (55.4)	.40
Age (year)	$63.3 \pm 13.7$	$63.2\pm13.7^{b)}$	63.2 ± 14.0 <sup>c)</sup>	$65.4 \pm 12.4^{\text{b},\text{c}}$	<.01
BMI (kg/m²)	$25.5\pm4.1$	$25.3 \pm 4.1^{a),b)}$	$27.1 \pm 4.8^{a),c)}$	$26.2 \pm 3.9^{\text{b},\text{c})}$	<.01
Smoker, no. (%)	1460 (9.4)	1358 (10.2) <sup>a),b)</sup>	47 (4.9) <sup>a)</sup>	55 (4.4) <sup>b)</sup>	<.01
Alcoholic, no. (%)	1832 (11.8)	1702 (12.8) <sup>a),b)</sup>	63 (6.6) <sup>a)</sup>	67 (5.4) <sup>b)</sup>	<.01
Dyslipidemia, no. (%)	7732 (49.8)	6274 (47.1) <sup>a),b)</sup>	657 (68.8) <sup>a)</sup>	801 (64.0) <sup>b)</sup>	<.01
Diabetes mellitus, no. (%)	5888 (37.9)	5013 (37.6)	376 (39.4)	499 (39.9)	.18
CKD, no. (%)	2224 (34.9)	2016 (35.4) <sup>b)</sup>	96 (34.8)	112 (27.9) <sup>b)</sup>	.01
Proteinuria $\geq$ 1+, no. (%)	1265 (30.4)	1173 (30.4)	38 (31.7)	54 (29.8)	.94
CAD, no. (%)	1723 (11.1)	1365 (10.2) <sup>a),b)</sup>	184 (19.3) <sup>a),c)</sup>	174 (13.9) <sup>b),c)</sup>	<.01
Stroke or TIA, no. (%)	1398 (9.0)	1075 (8.1) <sup>a),b)</sup>	138 (14.5) <sup>a)</sup>	185 (14.8) <sup>b)</sup>	<.01
Prior antihypertensive medication, no. (%)	8692 (55.9)	7374 (55.3) <sup>a)</sup>	625 (65.4) <sup>a),c)</sup>	693 (55.4) <sup>c)</sup>	<.01
Prior antilipidemic medications, no. (%)	6954 (44.8)	5865 (44.0) <sup>a),b)</sup>	615 (64.4) <sup>a),c)</sup>	474 (37.9) <sup>b),c)</sup>	<.01
Total number of pills	$4.2 \pm 3.5$	$4.4 \pm 3.7^{a),b)}$	$3.4 \pm 2.7^{a)}$	$3.2 \pm 2.4^{b}$	< 0.01

a), b), and c) represent statistically significant difference at  $\alpha = 0.05$  between AL vs ALC, AL vs ALR, and ALC vs ALR, respectively. Values are presented as the mean  $\pm$  standard deviation or no. (%).

Abbreviations: AL, amlodipine + losartan; ALC, amlodipine + losartan + chlorthalidone; ALR, amlodipine + losartan + rosuvastatin; BMI, body mass index; CKD, chronic kidney disease; CAD, coronary artery disease; TIA, transient ischemic attack.

WII FY-

or TIA) were more prevalent, in addition to higher body mass index, in the 3-drug combination pill groups (ALC and ALR groups) than in the AL group. In addition, chronic kidney disease was less frequently observed in the ALR group than in the other two groups. More than 50% of the patients in all groups were taking antihypertensive medications before the start of amlodipine/losartan-based SPCs; in particular, the proportion of such patients was the highest in the ALC group. In contrast, the proportion of patients who were previously taking antilipidemic medications before starting amlodipine/losartan-based SPCs was the lowest in the ALR group (rosuvastatin combination group). The total number of pills consumed by patients was significantly lower in the three-drug combination pill groups (ALC and ALR groups) than in the two-drug combination pill group (AL group) (p < .01).

The mean follow-up duration was 49.2 days for the short-term efficacy analysis and 330.0 days for the long-term analysis. Both SBP and DBP were significantly reduced during the short-term efficacy analysis (-9.7 mmHg for SBP and -5.9 mm g for DBP, p < .05) (Figure 2). Reduction in BP during short-term analysis was maintained in the long-term analysis (-8.5 mm Hg for SBP and -5.9 mm Hg for DBP, p < .05). Among all groups, the ALC group had the highest baseline SBP and DBP; therefore, despite the greatest decrease in BP in the ALC group, SBP was still higher in the ALC group than in the other two groups during the short-term efficacy analysis. Notably, during the long-term efficacy analysis, these differences were reduced and target BP attainment rates were similar among the three groups; this may be due to the remarkable BP-lowering effect observed in the ALC group. In Conclusion, the target BP attainment rate of amlodipine/losartan-based SPCs was 93.4% in the long-term efficacy analysis.

Baseline blood lipid profiles were found to differ among the groups. Total cholesterol, LDL-C, and triglyceride levels were significantly improved in all groups (p < .05). In the long-term efficacy analysis, total cholesterol level was 23.7 mg/dL lower than the baseline in the ALR; however, in the AL group and ALC group, total cholesterol levels were 16.2 and 17.6 mg/dL, respectively. Similarly, LDL-C level was 22.5 mg/dL lower than the baseline in the ALR group in the long-term efficacy analysis, whereas the differences in the AL and ALC groups were 15.0 and 14.3 mg/dL, respectively. The ALR group had the lowest total cholesterol and LDL-C levels among the three groups during both the short- and long-term follow-up periods. Moreover, the target LDL-C attainment rate was the highest in the ALR group during both the short-term and long-term analyses. Notably, a significant proportion of patients in the AL and ALC groups were also taking statins (38.9% and 61.2%, respectively). We performed a separate analysis for patients taking statins in the AL and ALC groups and patients in the ALR group. The target LDL-C attainment rate of the ALR group was the highest (89.1%) during the long-term efficacy analysis. The AL and ALC groups had rates of 74.8% and 83.6%, respectively (p < .01).

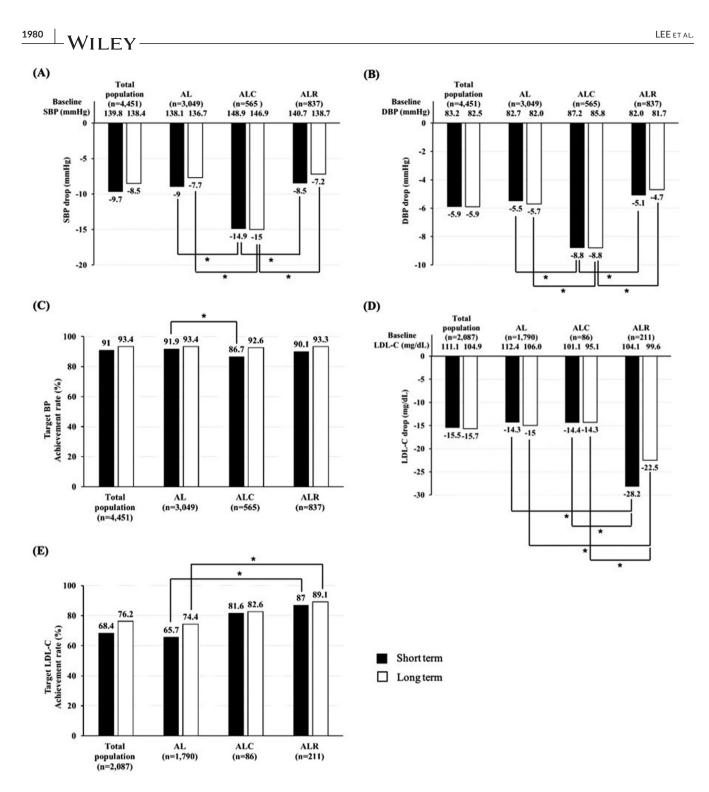
Table 2 presents the safety profiles of the three groups. The incidence rate of new-onset hypotension did not significantly differ among the groups. The baseline serum potassium level was slightly lower during follow-up in the ALC group than in the other groups. The incidence rate of new-onset, severe hypokalemia (< 3.0 mmol/L) was statistically insignificant. The follow-up serum uric acid level and the incidence rate of new-onset hyperuricemia were significantly lower in the AL and ALR groups than in the ALC group. Although follow-up plasma glucose levels were higher in the ALC group than in the other groups, the incidence rates of new-onset impaired fasting glucose were not significantly different among the groups. Baseline and follow-up serum creatinine levels were higher in the AL group than in the other groups. The incidence rate of a clinically significant increase in serum creatinine level and worsening of proteinuria grade were statistically insignificant among the groups.

The PDC for the amlodipine/losartan-based SPCs is shown in Figure 3. The PDC was  $\geq$  90% in all groups. The median duration of drug exposure was 233–422 days. Notably, PDC in the two-drug combination group (AL group) was significantly lower than that in the three-drug combination groups (ALC and ALR groups; p < .05). Furthermore, the proportion of patients with PDC > 80% was lower in the 2-drug combination group (AL group) than in the 3-drug combination groups (ALC and ALR groups; p < .05).

# 4 DISCUSSION

This study was carried out to determine the efficacy and safety profiles of amlodipine/losartan-based SPCs in patients with hypertension in a real-world clinical setting. This study is the first and the largest realworld long-term observational study of the three amlodipine/losartan based SPCs using electronic health record data. From this study, we found several clinical perspectives for hypertensive patients. First, the three-drug combination pill groups (ALC and ALR groups) had a lower total pill burden and higher drug adherence than the two-drug combination pill group (AL group). Total pill number was lowered more than 1 in the three-drug combination pill groups compared to the two-drug combination pill group. The PDC in the three-drug combination groups was higher compared to the two-drug combination group (95.0% vs 90.7%). Second, all three groups treated with amlodipine/losartanbased SPCs had similar excellent BP control despite different baseline characteristics. Target BP achievement rates were more than 90% in all three groups. Third, ALR group of statin-containing SPC displayed the greatest benefits for dyslipidemia control. Target LDL-C achievement rate was the highest as 89.1% in the ALR group. Forth, all three groups showed good safety profiles.

The target BP attainment rate of amlodipine/losartan-based SPCs during long-term assessment was approximately 90%, which is considerably higher than the average BP control rate of patients with hypertension and undergoing treatment in Korea (71%).<sup>14</sup> Surprisingly, in developed countries, such as Canada, Germany, and the United States of America, only 70% to 85% of patients undergoing treatment for hypertension have controlled BP.<sup>15</sup> These findings suggest an increase in medication compliance due to reduced pill burden in amlodipine/losartan-based SPC therapy for patients with hypertension who were already receiving multidrug therapy. Previous studies have shown that fewer pills are associated with better drug adherence and hypertension control.<sup>16,17</sup> Moreover, a recent systematic review including 44 studies concluded that SPC improves drug adherence and





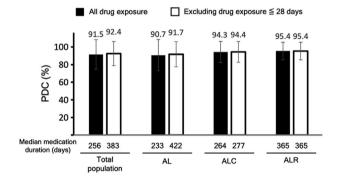
(A) changes in SBP, (B) changes in DBP, (C) target BP achievement rate, (D) changes in LDL-C, (E) target LDL-C achievement rate. \* indicates statistically significant difference at  $\alpha$  = 0.05. Abbreviations: AL, amlodipine + losartan ; ALC, amlodipine + losartan + chlorthalidone; ALR, amlodipine + losartan + rosuvastatin; BP, blood pressure; SBP, systolic blood pressure; DBP, diastolic blood pressure; LDL-C, low-density lipoprotein cholesterol

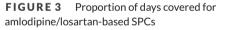
#### TABLE 2 Safety profiles of amlodipine/losartan-based SPCs

		Total population	AL group	ALC group	ALR group	р
New-onset hypotension, no. (%)		8 (0.1)	4 (0.1)	2 (0.3)	2 (0.2)	.28
Potassium	Baseline (mmol/L)	$4.3 \pm 0.5$	$4.2 \pm 0.5^{b)}$	$4.3 \pm 0.5^{c}$	$4.4 \pm 0.5^{\text{b},\text{c}}$	<.01
	Follow-up (mmol/L)	$4.2\pm0.5$	$4.2 \pm 0.5^{a),b)}$	$4.1\pm0.5^{\text{a})\text{,c})}$	$4.4 \pm 0.5^{\text{b},\text{c}}$	<.01
	New-onset hypokalemia, no. (%)	30 (0.5)	26 (0.5)	3 (1.2)	1 (0.3)	.22
Uric acid	Baseline (mg/dL)	$5.6 \pm 1.9$	5.6 ± 1.9	$5.5 \pm 1.7$	5.6 ± 1.8	.78
	Follow-up (mg/dL)	$5.3 \pm 1.8$	$5.3 \pm 1.8^{\rm a),b)}$	5.7 ± 1.9 <sup>a),c)</sup>	$4.9 \pm 1.5^{\text{b},\text{c}}$	<.01
	New-onset hyperuricemia, no. (%)	211(6.9)	186 (6.9) <sup>a)</sup>	17 (13.0) <sup>a),c)</sup>	8 (3.9) <sup>c)</sup>	<.01
Glucose	Baseline (mg/dL)	$127.1\pm50.3$	$127.1\pm50.6$	$130.3\pm45.0$	$124.6\pm50.9$	.56
	Follow-up (mg/dL)	$125.3\pm49.2$	$124.5 \pm 46.8^{a)}$	$144.3 \pm 87.9^{a),c)}$	$121.6 \pm 38.5^{c)}$	<.01
	New-onset IFG, no. (%)	408 (11.3)	371 (11.7)	20 (11.4)	17 (7.2)	.11
Creatinine	Baseline (mg/dL)	$1.26 \pm 1.4$	$1.29 \pm 1.5^{a),b)}$	$0.97 \pm 0.4^{a}$	$1.07 \pm 0.9^{b)}$	<.01
	Follow-up (mg/dL)	1.27 ± 1.5	$1.29 \pm 1.5^{a),b)}$	$1.07 \pm 0.6^{a}$	$1.10 \pm 1.0^{b)}$	<.01
	Increase $\geq$ 0.4 mg/dL, no. (%)	304 (4.8)	273 (4.8)	15 (5.4)	16 (4.0)	.67
Worsening of	proteinuria grade, no. (%)	530 (12.8)	485 (12.6)	12 (9.92)	33 (18.1)	.06

Values are presented as the mean  $\pm$  standard deviation or no. (%). a), b), and c) indicate statistically significant differences at  $\alpha = 0.05$  between AL vs ALC, AL vs ALR, and ALC vs ALR, respectively.

Abbreviations: AL, amlodipine + losartan; ALC, amlodipine + losartan + chlorthalidone; ALR, amlodipine + losartan + rosuvastatin; IFG, impaired fasting glucose; SPC, single-pill combination.





Abbreviations: AL, amlodipine + losartan; ALC, amlodipine + losartan + chlorthalidone; ALR, amlodipine + losartan + rosuvastatin; PDC, proportion of days covered; SPC, single-pill combination

contributes to superior BP control in patients with hypertension.<sup>18</sup> The PDC for amlodipine/losartan-based SPCs in this study was 91.5%, which was either comparable to or higher than that reported in previous studies on SPCs.<sup>19-21</sup>

Because dyslipidemia is a chronic disease associated with no symptoms and has a slow progression, many patients with dyslipidemia do not fully understand the need for treatment. As a result, adherence to treatment is low. In addition, as patients with hypertension are already taking several medications, there is a reluctance to take additional medications to treat dyslipidemia. Indeed, prior studies have reported that 35–75% of treated patients with hypertension and dyslipidemia were not prescribed any antilipidemic medication.<sup>22,23</sup> As lowering the pill burden motivates drug adherence, statin-containing SPCs could be an attractive treatment option to improve lipid control in patients taking multiple pills. In this study, 38.9% of the patients with hypertension treated with amlodipine/losartan SPC (AL group) were prescribed additional pills for dyslipidemia. Notably, the target LDL-C attainment rate in these patients was lower than that in patients treated with amlodipine/losartan/rosuvastatin (ALR group: 74.8% vs 89.1%). In addition, 62.1% of the patients in the ALR group started taking statins in amlodipine/losartan/rosuvastatin SPC, suggesting that statin-containing SPCs could promote treatment and improve the dyslipidemia control rate in patients with hypertension.

Inflammation plays an important role in the pathophysiology of hypertension. Like C-reactive protein (CRP), uric acid has been suggested as one of the surrogate markers for inflammation in hypertensive patients. Serum uric acid level is independently associated with CRP in the patient with hypertension.<sup>24,25</sup> Serum uric acid level is usually increased during follow-up in hypertensive patients, and hyperuricemia is known to adversely affect hypertension as well as the other cardiovascular diseases. Losartan decreases serum uric acid levels through uricosuric action via the URAT1 inhibition.<sup>26</sup> Thus, compared with the other ARB-based SPCs, losartan-based SPCs showed beneficial effects in the patients with hypertension. The present study also demonstrated the serum uric acid-lowering effect of losartanbased SPCs except the ALC group. Diuretics, including chlorthalidone, are known to increase serum uric acid levels. Although the incidence rate of new-onset hyperuricemia was higher in the ALC group than in the other groups (13% vs 6.9% vs 3.9%, hyperuricemia cut-off level: 6.5 mg/dL), the increase in serum uric acid level in the ALC group was statistically insignificant (0.2 mg/dL, p = .12). Previous studies revealed an increase in serum uric acid levels (mean change: 1.28-1.39 mg/dL)

Wiifv

and the incidence rate of hyperuricemia (12.5–31.2%, hyperuricemia cut-off level: 7.2–10.5 mg/dL) with azilsartan/chlorthalidone SPCs.<sup>27,28</sup> Based on these findings, the results of this study are crucial with respect to the uric acid-lowering effect of losartan in combination with chlorthalidone. In addition, although the present study could not analyze symptomatic adverse events, amlodipine/losartan SPCs in previous clinical trials showed only mild adverse symptoms (mainly dizziness, headache, and gastrointestinal symptoms) with relatively low (7%) incidence rates.<sup>11</sup>

Our study has several limitations. First, many patients were excluded due to the missing values. Patients analyzed in this study might have higher cardiovascular risks considering that elderly patients or patients with cardiovascular comorbidities might have little resistance to medical tests. Second, the baseline characteristics of the three groups were significantly different, which might be due to the physician's and patient's preferences or different prescription indications. Physicians prescribed ALC to the patients with higher blood pressure and ALR to the patients with higher cardiovascular risks. Therefore, a selection bias may have been present. Multivariate logistic regression analysis showed that ALR would be an independent predictor for the target LDL-C achievement after adjusting the baseline characteristics (odd ratio 2.32, 95% confidence interval 1.09-4.93, p = .03). However, it is more worthwhile to elaborate the clinical efficacy, safety, and drug adherence of the three amlodipine/losartan-based SPCs than to compare among these three agents. As there are various clinical spectrums of hypertensive patients, the real-world clinical data of the three different SPCs of the present study will be able to precisely identify the strengths and weaknesses of each SPC and further improve the guality of clinical treatment for the patients with hypertension.

# 5 | CONCLUSIONS

To the best of our knowledge, this is the first real-world longterm observational study of three amlodipine/losartan-based SPCs. Amlodipine/losartan-based SPC therapy demonstrated good target BP achievement rates. Rosuvastatin-combination SPC showed better target LDL-C goal achievement rate compared to the other SPCs. All three amlodipine/losartan-based SPCs showed good efficacy, safety, and excellent drug adherence. Altogether, the findings of the present study will provide guidance for reframing the detailed clinical applications of SPC in patients with hypertension taking multiple pills.

# ACKNOWLEDGMENTS

This study was funded by an institutional research grant from Hanmi Pharm. Co. Ltd.

## CONFLICT OF INTEREST

All authors declare no conflict of interests.

# AUTHOR CONTRIBUTIONS

Concept and design: Eung Ju Kim, Hyung Joon Joo.

Acquisition, analysis of data: Hyung Joon Joo, Jaeyun Choi, Yunjin Yum.

Drafting of the manuscript: Hyung Joon Joo, Jaeyun Choi, Jieun Lee. Critical revision of the manuscript for important intellectual content: Eung Ju Kim, Hyonggjin An, Hyung Joon Joo, Yong-Hyun Kim.

Obtained funding and administrative, technical, or material support: Eung Ju Kim, Hyung Joon Joo, Yong-Hyun Kim.

Supervision: Eung Ju Kim, Hyung Joon Joo.

All authors interpreted the data used in this study and reviewed the final version of the manuscript.

# ORCID

Jaeyun Choi BS <sup>(D)</sup> https://orcid.org/0000-0002-0092-8971

### REFERENCES

- Kearney PM, Whelton M, Reynolds K, Muntner P, Whelton PK, He J. Global burden of hypertension: analysis of worldwide data. *Lancet*. 2005; 365: 217–223.
- Kim HC, Cho SoMiJ, Lee H, et al. Korea hypertension fact sheet 2020: analysis of nationwide population-based data. *Clin Hypertens*. 2021; 27: 8.
- Mancia G, Fagard R, Narkiewicz K, et al. ESH/ESC Guidelines for the management of arterial hypertension: the Task Force for the management of arterial hypertension of the European Society of Hypertension (ESH) and of the European Society of Cardiology (ESC). J Hypertens. 2013; 31: 1281–1357.
- Xu T, Yu X, Ou S, et al. Adherence to antihypertensive medications and stroke risk: a dose-response meta-analysis. J Am Heart Assoc. 2017; 6: e006371.
- Williams B, Mancia G, Spiering W, et al. ESC/ESH Guidelines for the management of arterial hypertension: the Task Force for the management of arterial hypertension of the European Society of Cardiology and the European Society of Hypertension. J Hypertens. 2018; 36: 1953–2041.
- Chi C, Tai C, Bai B, et al. Angiotensin system blockade combined with calcium channel blockers is superior to other combinations in cardiovascular protection with similar blood pressure reduction: a metaanalysis in 20,451 hypertensive patients. *J Clin Hypertens (Greenwich)*. 2016; 18: 801–808.
- Osswald H, Muhlbauer B. The pharmacological basis for the combination of calcium channel antagonists and angiotensin converting enzyme inhibitors in the treatment of hypertension. *J Hypertens Suppl.* 1995; 13: S21–S28.
- Kim S-H, Ryu K-H, Lee N-H, et al. Efficacy of fixed-dose amlodipine and losartan combination compared with amlodipine monotherapy in stage 2 hypertension: a randomized, double blind, multicenter study. *BMC Res Notes.* 2011; 4: 461.
- Unniachan S, Wu D, Rajagopalan S, Hanson ME, Fujita KP. Evaluation of blood pressure reduction response and responder characteristics to fixed-dose combination treatment of amlodipine and losartan: a post hoc analysis of pooled clinical trials. *J Clin Hypertens (Greenwich)*. 2014; 16: 671–677.
- Lee H-Y, Kim S-Y, Choi K-J, et al. A randomized, multicenter, doubleblind, placebo-controlled study to evaluate the efficacy and the tolerability of a triple combination of amlodipine/losartan/rosuvastatin in patients with comorbid essential hypertension and hyperlipidemia. *Clin Ther.* 2017; 39: 2366–2379.
- 11. Hong SJ, Jeong HS, Han SH, et al. Comparison of fixed-dose combinations of amlodipine/losartan potassium/chlorthalidone and amlodipine/losartan potassium in patients with stage 2 hypertension inadequately controlled with amlodipine/losartan potassium: a randomized,

double-blind, multicenter, phase III study. Clin Ther. 2017; 39: 2049-2060.

- 12. Rhee E-J, Kim HC, Kim JH, et al. 2018 Guidelines for the management of dyslipidemia in Korea. *J Lipid Atheroscler*. 2019; 8: 78–131.
- Joshua SB, Robert JG, Helen M, Peter JN, Milton CW, Jerry A. Longterm persistence in use of statin therapy in elderly patients. JAMA. 2002; 288: 455–461.
- Korean Society Hypertension. Hypertension Epidemiology Research Working Group. Korea hypertension fact sheet 2018. *Clin Hypertens*. 2018;24:13.
- 15. Burnier M, Egan BM. Adherence in hypertension. *Circ Res.* 2019; 124: 1124–1140.
- Egan BM, Bandyopadhyay D, Shaftman SR, Wagner CS, Zhao Y, Yu-Isenberg KS. Initial monotherapy and combination therapy and hypertension control the first year. *Hypertension*. 2012; 59: 1124–1113.
- 17. Lauffenburger JC, Landon JE, Fischer MA. Effect of combination therapy on adherence among US patients initiating therapy for hypertension: a cohort study. *J Gen Intern Med*. 2017; 32: 619–625.
- Parati G, Kjeldsen S, Coca A, Cushman WC, Wang J. Adherence to single-pill versus free-equivalent combination therapy in hypertension: a systematic review and meta-analysis. *Hypertension*. 2021; 77: 692–705.
- Machnicki G, Ong SH, Chen W, Wei ZJ, Kahler KH. Comparison of amlodipine/valsartan/hydrochlorothiazide single pill combination and free combination: adherence, persistence, healthcare utilization and costs. *Curr Med Res Opin*. 2015; 31: 2287–2296.
- Xie L, Frech-Tamas F, Marrett E, Baser O. A medication adherence and persistence comparison of hypertensive patients treated with single-, double- and triple-pill combination therapy. *Curr Med Res Opin.* 2014; 30: 2415–2422.
- 21. Levi M, Pasqua A, Cricelli I, et al. Patient adherence to olmesartan/amlodipine combinations: fixed versus extemporaneous combinations. *J Manag Care Spec Pharm*. 2016; 22: 255–262.
- 22. Hendrix KH, Riehle JE, Egan BM. Ethnic, gender, and age-related differences in treatment and control of dyslipidemia in hypertensive patients. *Ethn Dis.* 2005; 15: 11–16.
- 23. O'meara JG, Kardia SLR, Armon JJ, Brown CA, Boerwinkle E, Turner ST. Ethnic and sex differences in the prevalence, treatment, and con-

trol of dyslipidemia among hypertensive adults in the GENOA study. *Arch Intern Med.* 2004; 164: 1313–1318.

- Tsioufis C, Kyvelou S, Dimitriadis K, et al. The diverse associations of uric acid with low-grade inflammation, adiponectin and arterial stiffness in never-treated hypertensives. *J Hum Hypertens*. 2011; 25: 554– 559.
- 25. Turak O, Özcan F, Tok D, et al. Serum uric acid, inflammation, and nondipping circadian pattern in essential hypertension. *J Clin Hypertens* (*Greenwich*). 2013; 15: 7–13.
- Hamada T, Ichida K, Hosoyamada M, et al. Uricosuric action of losartan via the inhibition of urate transporter 1 (URAT 1) in hypertensive patients. *Am J Hypertens*. 2008; 21: 1157–1162.
- Sica D, Bakris GL, White WB, et al. Blood pressure-lowering efficacy of the fixed-dose combination of azilsartan medoxomil and chlorthalidone: a factorial study. J Clin Hypertens (Greenwich). 2012; 14: 284– 292.
- Cushman WC, Bakris GL, White WB, et al. A randomized titrate-totarget study comparing fixed-dose combinations of azilsartan medoxomil and chlorthalidone with olmesartan and hydrochlorothiazide in stage-2 systolic hypertension. J Hypertens. 2018; 36: 947–956.

#### SUPPORTING INFORMATION

Additional supporting information may be found in the online version of the article at the publisher's website.

How to cite this article: Lee J, Choi J, Yum Y, et al. Clinical effectiveness and safety of amlodipine/losartan-based single-pill combination therapy in patients with hypertension: findings from real-world, multi-center observational databases. *J Clin Hypertens*. 2021;23:1975–1983. https://doi.org/10.1111/jch.14380