Rhizosphere priming: a nutrient perspective

Feike A. Dijkstra^{1*}, Yolima Carrillo¹, Elise Pendall² and Jack A. Morgan³

- Department of Environmental Sciences, Centre for Carbon, Water, and Food, The University of Sydney, Camden, NSW, Australia
- ² Department of Botany and Program in Ecology, University of Wyoming, Laramie, WY, USA
- ³ Rangeland Resources Research Unit, USDA-ARS, Fort Collins, CO, USA

Edited by:

Per Bengtson, Lund University, Sweden

Reviewed by:

Osnat Gillor, Ben Gurion University, Israel

Christopher Blackwood, Kent State University, USA

*Correspondence:

Feike A. Dijkstra, Department of Environmental Sciences, Centre for Carbon, Water, and Food, The University of Sydney, 380 Werombi Road, Camden, NSW 2015, Australia e-mail: feike.dijkstra@sydney.edu.au Rhizosphere priming is the change in decomposition of soil organic matter (SOM) caused by root activity. Rhizosphere priming plays a crucial role in soil carbon (C) dynamics and their response to global climate change. Rhizosphere priming may be affected by soil nutrient availability, but rhizosphere priming itself can also affect nutrient supply to plants. These interactive effects may be of particular relevance in understanding the sustained increase in plant growth and nutrient supply in response to a rise in atmospheric CO₂ concentration. We examined how these interactions were affected by elevated CO₂ in two similar semiarid grassland field studies. We found that an increase in rhizosphere priming enhanced the release of nitrogen (N) through decomposition of a larger fraction of SOM in one study, but not in the other. We postulate that rhizosphere priming may enhance N supply to plants in systems that are N limited, but that rhizosphere priming may not occur in systems that are phosphorus (P) limited. Under P limitation, rhizodeposition may be used for mobilization of P, rather than for decomposition of SOM. Therefore, with increasing atmospheric CO₂ concentrations, rhizosphere priming may play a larger role in affecting C sequestration in N poor than in P poor soils.

Keywords: ¹⁵N tracer, microbial mining, N:P stoichiometry, nutrient competition, preferential substrate utilization, progressive nitrogen limitation, root exudates

INTRODUCTION

Rhizosphere priming is the change in soil organic matter (SOM) decomposition caused by plant root activity that is often associated with rhizodeposition (Kuzyakov, 2002). A substantial fraction of net carbon assimilation goes into the soil as rhizodeposition. Estimates of how much C is allocated to rhizodeposition vary widely among plant species, with plant age, soil type, and nutrient availability, and are on average between 11 and 17% of net fixed C (Nguyen, 2003; Jones et al., 2009). Rhizodeposition is an important energy source for the microbial production of extra-cellular enzymes that break down SOM (Schimel and Weintraub, 2003; Blagodatskaya and Kuzyakov, 2008; Averill and Finzi, 2011). The subsequent change in SOM decomposition (i.e., the rhizosphere priming effect) is usually measured by comparing the CO₂ produced from SOM in a soil with and without plants. Often, CO₂ produced from SOM in planted soil is greater than in the unplanted or fallow soil, and is referred to as a positive priming effect (Kuzyakov, 2002). However, smaller CO₂ production in planted compared to unplanted soil, or a negative priming effect, has also been observed (Cheng, 1996; Bader and Cheng, 2007). Although rhizosphere priming effects have frequently been reported in a variety of soil-plant systems, the mechanisms behind these effects remain unclear (Kuzyakov, 2010).

EFFECTS OF SOIL NUTRIENT AVAILABILITY ON RHIZOSPHERE PRIMING

The direction and magnitude of rhizosphere priming have been related to soil nutrient availability. Plants and microbes require C and nutrients within specific boundaries and at the same

time affect the relative availability of C and nutrients in their immediate environment, the rhizosphere. Because of this close interdependence between C and nutrients, the nutrient status of the soil is an important factor for rhizosphere priming. Several hypotheses have been proposed explaining the relationship between rhizosphere priming and soil nutrient availability (**Figure 1**). First, in soils of low nutrient availability, inputs of energy-rich carbon compounds from roots may be used for the production of extra-cellular enzymes that can release nutrients locked in SOM (Asmar et al., 1994; Brzostek et al., 2012). Under these conditions, microbes may use root exudates to release nutrients thereby meeting their nutrient requirement. This has also been referred to as the microbial mining hypothesis (Craine et al., 2007; Fontaine et al., 2011). Because rhizosphere priming effects are usually measured through changes in CO₂ production, microbial mining for nutrients associated with rhizosphere priming should only relate to nutrients released through oxidation of SOM accompanied by the production CO₂. Much of the N in humified SOM is released through oxidation (biological mineralization). While some organic N compounds (proteins, amino acids, amino sugars) do not need to be oxidized for the N to be utilized, the C skeletons of these compounds are often catabolized by microbes thereby producing CO₂. On the other hand, organic P is mostly released through hydrolysis without CO₂ production (biochemical mineralization, McGill and Cole, 1981). Therefore, the microbial mining hypothesis may be more important for N than for P.

Second, in soils of high nutrient availability, a negative priming effect may occur. Under conditions of high nutrient availability, there is less need for microbes to mine nutrients, but instead,

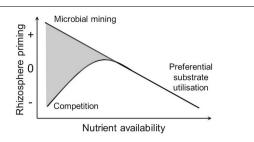


FIGURE 1 | Hypothetical relationship between soil nutrient availability and rhizosphere priming. Three nutrient-centered hypotheses are illustrated: Microbial mining: microbes utilize rhizodeposition to mine for nutrients in SOM thereby causing a positive rhizosphere priming effect when nutrient availability is low; Preferential substrate utilization: microbes switch from decomposing SOM to utilizing rhizodeposition when nutrient availability is high; Competition: microbes compete for nutrients with plants causing a negative rhizosphere priming effect because microbial growth and decomposition are nutrient limited. Both positive and negative rhizosphere priming can occur under low nutrient availability (gray area).

microbes may switch from decomposing recalcitrant SOM to utilizing labile root exudates for their carbon and energy requirements (Blagodatskaya et al., 2007; Guenet et al., 2010). As a result, decomposition of SOM could decrease with inputs of root exudates. This has been referred to as the preferential substrate utilization hypothesis (Cheng, 1999) (**Figure 1**).

A third nutrient-centered mechanism that has been proposed for explaining negative rhizosphere priming effects is when plants and microbes compete for the same nutrients. When plants remove nutrients from the soil through uptake they may reduce microbial decomposition (Dijkstra et al., 2010b; Pausch et al., 2013). The resulting negative rhizosphere priming effect may be stronger when nutrient availability is already low and limiting both plant and microbial growth (competition hypothesis, Cheng, 1999) (Figure 1). Production of rhizodeposits may also be a strategy for slow-growing plant species to lower soil N availability thereby outcompeting neighboring fast-growing plant species (Meier et al., 2009).

Low soil nutrient conditions can invoke both positive and negative rhizosphere priming (**Figure 1**). Clearly, there is a need to better understand why rhizodeposition in soils with low nutrient conditions sometimes result in enhanced microbial mining for nutrients (and a positive rhizosphere priming effect) and at other times in enhanced competition for nutrients inducing reduced microbial activity (and a negative rhizosphere priming effect). Several explanations may be involved in observations of positive and negative priming effects, including soil microbial community effects, quality and stoichiometry of the root exudates, and the relative availability of N and P, while none of these explanations are mutually exclusive.

First, dominance of one group of microbes over the other could potentially determine whether rhizodeposition results in negative or positive rhizosphere priming under low nutrient conditions. Microbes vary tremendously in their ability to decompose SOM. While rhizodeposition may primarily increase growth and activity of fast growing microbes (r-strategists), a proportion of the rhizodeposition may be utilized by slow growing microbes

decomposing recalcitrant organic matter (K-strategists), particularly when nutrient availability is low (Fontaine et al., 2003). Fungi, gram-negative and gram-positive bacteria have all been associated with enhanced SOM decomposition with increased rhizodeposition and input of other labile C (Nottingham et al., 2009; Bird et al., 2011; Fontaine et al., 2011; Garcia-Pausas and Paterson, 2011). Bacteria may be more sensitive to competition for nutrients with plants than fungi because fungal hyphae have a greater ability to explore the soil (Otten et al., 2001), and therefore fungi may escape competition for nutrients with plants. Furthermore, mycorrhizae, a special group of fungi that grow in direct association with plants, may supply nutrients directly to plants in return for plant C, thereby reducing nutrient competition between plants and mycorrhizae (Koide, 1991).

If the soil microbial community is dominated by bacteria that are activated close to the root, then the microbial competition hypothesis (or preferential substrate utilization hypothesis under high nutrient availability) may prevail resulting in negative rhizosphere priming. These bacteria would be dominated by r-strategists and utilize fresh exudates (Dorodnikov et al., 2009). On the other hand, if the soil microbial community is dominated by fungi, supply of plant C may stimulate fungi to mine for nutrients further away from the roots resulting in positive rhizosphere priming. These fungal decomposers act more like K-strategists, and may be saprotrophic or mycorrhizal (Talbot et al., 2008).

Second, the direction and magnitude of rhizosphere priming under low nutrient conditions may depend on the type of organic compounds released by plants. Plant roots release a myriad of organic compounds, not only from root exudation, but also from mucilage, as sloughed cells via mechanical abrasion, and from root death (Jones et al., 2004, 2009). Because these compounds have different stoichiometric and energetic properties, rhizodeposition may have variable effects on priming (Mary et al., 1993; Hamer and Marschner, 2005; Kuzyakov and Bol, 2006). Although many of these compounds often showed idiosyncratic priming effects, root exudates that generate more alkalinity during their decomposition or contain more N have been shown to cause greater priming (Rukshana et al., 2012; Drake et al., 2013).

Third, contrasting rhizosphere priming effects under low nutrient availability may occur because priming also depends on soil properties such as total C content and texture (Zhang et al., 2013), mineralogy (Rasmussen et al., 2007), pH (Blagodatskaya and Kuzyakov, 2008; Luo et al., 2011), and heavy metal concentration (Ohm et al., 2011). Here we propose that the contrasting effects of rhizosphere priming under low nutrient availability can also be related to the relative availability of N and P in the soil.

N AND P CYCLING AND THEIR ROLE IN RHIZOSPHERE PRIMING

As discussed above, the supply of N to plants and microbes in soils predominantly occurs through oxidation of organic matter whereby N is mineralized. Phosphorus can also be released from SOM, but in soils with low organic P, inorganic sources are an important source for P supply (Walker and Syers, 1976). For instance, in calcareous soils much of the soil P is contained in calcium phosphates and the supply of P is regulated by precipitation/dissolution equilibria with P in soil solution (Lajtha and

Bloomer, 1988; Tunesi et al., 1999). Similarly, in many acidic soils, P is bound to Al and Fe oxides, and the supply of P to plants is controlled by adsorption/desorption processes (Sanyal and Datta, 1991). Furthermore, much of the organic P is present in soil as monoesters and diesters (Doolette and Smernik, 2011). The P in these bonds can be released by hydrolysis with the help of phosphatase enzymes (without causing CO₂ production, Nannipieri et al., 2011), rather than through oxidation of organic matter (causing CO₂ production). Therefore, the supply of N and P to plants is decoupled in many soil types (McGill and Cole, 1981).

Terrestrial ecosystems are frequently limited by P (Elser et al., 2007; Harpole et al., 2011). Microbes in particular have a high P requirement relative to N, where microbial N:P ratios are often lower than the plant or SOM N:P ratios from the same system (Cleveland and Liptzin, 2007). Microbial activity and growth can be limited by P, which has mostly been observed in highly weathered tropical soils (Cleveland et al., 2002; Ehlers et al., 2010), but also in a calcareous (Raiesi and Ghollarata, 2006), peat (Amador and Jones, 1993), and boreal forest soils (Giesler et al., 2002).

Whether the input of C compounds via rhizodeposition results in altered SOM decomposition may depend on whether microbial activity is N or P limited. In soils where microbes are more limited by N than by P, root exudates could be utilized to mine for N through enhanced SOM decomposition. On the other hand, in soils where microbes are more limited by P than by N, root exudates are not needed by microbes for releasing N from SOM, but instead, could be used to mobilize P from inorganic or organic sources. Root exudates could be utilized by microbes to produce phosphatase extracellular enzymes releasing P through hydrolysis (Dakora and Phillips, 2002). Increased levels of microbial biomass and phosphatase extracellular enzymes have been observed in the rhizosphere (Chen et al., 2002), but it is unclear to what degree phosphatase extracellular enzymes are produced by plants or microbes (George et al., 2011). Root exudates can also directly increase P mobilization by increasing desorption and solubilisation from mineral surfaces through ligand exchange and dissolution (Dakora and Phillips, 2002; George et al., 2011). We hypothesise that microbial N limitation results in rhizosphere priming, while microbial P limitation does not (Figure 2). After discussing the effects of rhizosphere priming on nutrient availability, we will illustrate this hypothesis with examples of rhizosphere priming effects that were observed under elevated atmospheric CO₂ concentration.

RHIZOSPHERE PRIMING EFFECTS ON NUTRIENT AVAILABILITY

While some research has been done on how rhizosphere priming is affected by nutrient availability, particularly N availability, considerably less is known regarding the consequences of rhizosphere priming for nutrient cycling and plant nutrient uptake. From an evolutionary perspective it could be argued that the loss of expensive energy-rich carbon compounds into the soil through root exudation should result in some benefit to the plant. Does the stimulation of SOM decomposition through rhizosphere priming result in increased nutrient availability to plants or does it only result in increased microbial nutrient immobilization? There are only a limited number of studies that have tried to tackle this question.

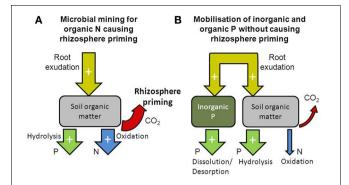


FIGURE 2 | Diagram illustrating how the availability of nitrogen and phosphorus in the soil can influence rhizosphere priming. When nitrogen availability is low, microbes utilize rhizodeposition to mine for nitrogen locked in organic matter thereby increasing rhizosphere priming and release of nitrogen (through oxidation of SOM) and phosphorus [mostly through hydrolysis of P-esters in SOM, (A)]. When phosphorus availability is low, rhizodeposition is utilized to mobilize phosphorus from inorganic and organic sources (through dissolution/desorption and hydrolysis, respectively) thereby increasing the release of phosphorus without affecting rhizosphere priming (B).

Positive priming effects should be associated with net N mineralization, but Cheng (2009) observed that the amount of net mineral N released from the accelerated SOM decomposition associated with the rhizosphere priming effect was much lower than the expected amount based on the C:N ratio of the SOM. This suggests that much of the N associated with the increase in SOM decomposition remained in the microbial biomass or was returned to the organic soil pool. On the other hand, a range of positive rhizosphere priming effects were observed among six different soil type-plant species combinations that also resulted in substantial increases in net N mineralization (Dijkstra et al., 2009). Except for one soil-plant combination, rhizosphere priming effects were positively related to gross N mineralization and plant N uptake, suggesting that rhizosphere priming not only enhanced microbial mining for N, but also enhanced the release of N for plant uptake. An increase in net N mineralization with root exudation could also occur because of microbial grazing by protozoa (Clarholm, 1985) creating a microbial loop. According to this microbial loop hypothesis, increased microbial growth in response to root exudation causes increased microbial immobilization of N, which in return is released for plant uptake after grazing by protozoa or nematodes.

However, there appears to be a fine balance between how rhizosphere priming affects microbial mineralization and immobilization. Microbial immobilization increased more than gross N mineralization with increased root exudation of three species of tree seedlings so that net N mineralization was reduced at high rates of root exudation (Bengtson et al., 2012). In modeling and field experiments Drake et al. (2013), simulated exudates and showed that adding C alone enhanced SOM decomposition, but adding C and N together stimulated SOM decomposition and N mineralization significantly more than C alone. These results suggest that both quantity and quality of root exudation have important consequences for the release of N through rhizosphere priming.

RHIZOSPHERE PRIMING UNDER ELEVATED ATMOSPHERIC $[CO_2]$

Atmospheric CO₂ concentrations have increased by more than 35% during the last 150 years and will continue to rise in the future (Forster et al., 2007), causing large impacts on C cycling in terrestrial ecosystems (Heimann and Reichstein, 2008). The immediate plant response to an increase in atmospheric CO₂ is often an increase in photosynthesis and net primary production (Amthor, 1995). Several studies have indicated that elevated CO₂ also increases rhizodeposition (Darrah, 1996; Pendall et al., 2004; Fransson and Johansson, 2010), and could potentially increase rhizosphere priming. Indeed, increased loss of soil C or mineral-associated organic matter under elevated CO₂ has been associated with greater rhizosphere priming (Carney et al., 2007; Hofmockel et al., 2011b).

An increase in SOM decomposition caused by rhizosphere priming under elevated CO2 may also affect N cycling, and this has important ramifications for long-term responses of terrestrial ecosystems to elevated CO₂. Plant growth in most terrestrial ecosystems is N limited (Vitousek and Howarth, 1991). It has been suggested that without external input of N, elevated CO₂ will reduce N availability to plants in the long-term and that therefore plant growth responses to elevated CO₂ cannot be sustained (Luo et al., 2004). A crucial component of this concept of Progressive N Limitation (PNL) is the expectation that N availability is reduced under elevated CO2 because of increased plant N uptake and immobilization in long-lived plant biomass, and because of increased microbial N immobilization associated with increased C inputs into the soil. Indeed, elevated CO₂ often reduces N availability in the soil (Díaz et al., 1993; Gill et al., 2002; Reich et al., 2006). Tree growth in a temperate forest increased during the first 6 years in response to elevated CO₂, but this effect disappeared after 11 years (Norby et al., 2010). It was suggested that a decline in soil N availability constrained the plant growth responses to elevated CO₂ in the long-term thereby providing support for the PNL concept.

However, PNL has not always been observed (Luo et al., 2006) and rhizosphere priming may be one of the mechanisms responsible for the lack of PNL. Tree growth in a temperate forest in North Carolina was still higher after 10 years of elevated CO₂ (McCarthy et al., 2010). Moreover, plant N uptake remained higher under elevated CO₂, which appears to have caused the sustained increase in tree growth in response to elevated CO₂ in this study (Drake et al., 2011). While some of this extra N may have been taken up from deeper soil layers (Finzi et al., 2006), it was also shown that elevated CO2 enhanced root exudation and N release from SOM decomposition through rhizosphere priming (Phillips et al., 2011, 2012) Increased rhizosphere priming and plant N uptake under elevated CO2 has also been observed in several other studies (Martín-Olmedo et al., 2002; de Graaff et al., 2009; Hofmockel et al., 2011a). These results suggest that enhanced rhizosphere priming could delay or at least alleviate PNL under elevated CO₂.

CONTRASTING ELEVATED ${\rm CO_2}$ EFFECTS ON N CYCLING IN SEMIARID GRASSLANDS

Sustained increases in N cycling and plant N uptake under elevated CO₂ were also observed in a semiarid grassland in

Colorado, USA (King et al., 2004; Dijkstra et al., 2008). Enhanced N cycling and microbial mining for N under elevated CO2 was illustrated with a ¹⁵N tracer study. In this field experiment ¹⁵N (as ¹⁵NH₄ ¹⁵NO₃) was added as a tracer to the soil and followed into aboveground plant biomass collected in plots exposed to ambient and elevated CO2 using open top chambers, up to 5 years after the pulse addition (OTC experiment). The ¹⁵N label in plant tissue, expressed as a fraction of total aboveground plant tissue N, decreased with time (Dijkstra et al., 2008) (Figure 3A). The decrease of the ¹⁵N label was explained by ongoing mineralization of unlabeled N in the soil that progressively diluted the ¹⁵N label in the available N pool to plants (Dijkstra, 2009). This dilution of the ¹⁵N label in the plant was faster under elevated CO₂, suggesting that mineralization of unlabeled N from SOM was enhanced under elevated CO₂. Rhizodeposition was also greater under elevated CO₂ in this system (Pendall et al., 2004). These combined results suggest that elevated CO₂ may have increased rhizosphere priming through microbial mining for N and subsequent release of N for plant uptake.

We conducted a similar experiment in the Prairie Heating And CO₂ Enrichment (PHACE) experiment in Wyoming, USA (Dijkstra et al., 2010a; Morgan et al., 2011). The northern mixed prairie vegetation of the PHACE experiment is similar to that of the shortgrass steppe of the OTC experiment in Colorado with *Bouteloua gracilis* (a warm season C4 grass), *Pascopyrum smithii* and *Hesperostipa comata* (two cool-season C3 grasses) being the dominant species comprising 80% or more of the aboveground biomass at both sites, although net primary productivity is greater at PHACE than at OTC. Free Air CO₂ Enrichment technology was used in the PHACE experiment to increase the CO₂ concentration to 600 ppm, which is lower than the elevated CO₂ treatment in the OTC experiment (720 ppm). Furthermore, a warming treatment (1.5/3°C above ambient during the day/night) using

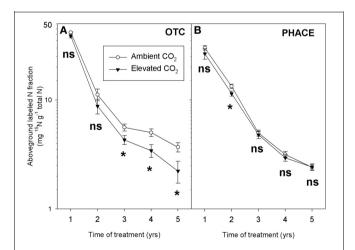


FIGURE 3 | Labeled N fractions (expressed per total amount of N) in aboveground biomass over time in the OTC (A) and PHACE (B) experiment. A 15 N label was added to the soil in the Spring of year 1 and aboveground biomass was sampled at peak biomass in July in the following 5 years. For each year, CO₂ treatment effects were tested with ANOVA (ns: not significant, *P < 0.05).

infrared heaters was included in the PHACE experiment in a full factorial design.

As in the OTC experiment, we added a ¹⁵N tracer to the plots and followed the ¹⁵N label into aboveground biomass during the following years. The ¹⁵N label was added by spraying a K¹⁵NO₃ solution (99 atom% ¹⁵N) onto the plots in 2007. As in the OTC experiment the ¹⁵N label, expressed as a fraction of the total plant N, decreased with time due to dilution of the label with non-labeled N from mineralization in the soil. However, in contrast to the OTC experiment, the decrease of the ¹⁵N label in aboveground biomass was not enhanced under elevated CO₂ (**Figure 3B**). These results suggest that elevated CO₂ did not enhance microbial mining and release of unlabeled N in the PHACE experiment.

DOES RHIZOSPHERE PRIMING UNDER ELEVATED CO₂ DEPEND ON RELATIVE AVAILABILITY OF N AND P?

Why did these similar semiarid grasslands respond differently to elevated CO2 in terms of its effect on N cycling? A possible explanation is that in the PHACE experiment elevated CO2 did not increase rhizosphere priming of SOM. However, elevated CO₂ resulted in larger labile soil C pools, although not in all years (Carrillo et al., 2011). Further, elevated CO₂ increased rates of heterotrophic respiration in the PHACE experiment (Pendall et al., 2013). These results suggest that elevated CO₂ may have enhanced rhizosphere priming of native soil organic C. However, it is also possible that elevated CO₂ enhanced input and cycling of the new and relatively labile soil C only without affecting decomposition of the native soil C pool (e.g., Hungate et al., 1997) (Figure 4). If elevated CO₂ increased the cycling of new C without affecting decomposition of native soil organic C, this would not result in enhanced dilution of the ¹⁵N in the plant (Dijkstra, 2009). Only an increase in the decomposition of native soil

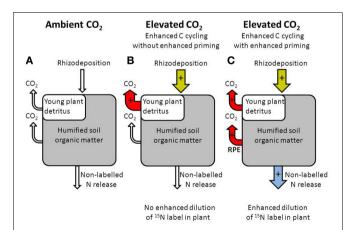


FIGURE 4 | Diagram illustrating the role of rhizodeposition for carbon cycling under ambient (A) and elevated ${\rm CO_2}$ (B,C). An increase in rhizodeposition under elevated ${\rm CO_2}$ can enhance the decomposition of young plant detritus only without affecting the decomposition of humified SOM and without affecting the release of non-labeled nitrogen (B), or can enhance the decomposition of plant detritus and humified SOM (rhizosphere priming effect or RPE) thereby increasing release of non-labeled nitrogen (C).

organic C (due to rhizosphere priming) would result in enhanced dilution of the 15 N label in the plant. Interestingly, (Allard et al., 2006) also found no enhanced plant N uptake under elevated CO_2 despite enhanced C cycling.

Why then would greater inputs of labile C under elevated CO_2 result in enhanced rhizosphere priming of native soil organic C in the OTC experiment, but only result in enhanced cycling of labile C in the PHACE experiment? We postulate that these contrasting effects of elevated CO_2 on soil C cycling may have occurred because of differences in the availability and cycling of N and P between the two sites.

As explained above, under conditions of low N availability, root exudates could be used by microbes to improve N supply by enhancing the decomposition of recalcitrant SOM that is relatively rich in N (microbial mining hypothesis), possibly with an extra supply of N-degrading enzymes (Drake et al., 2013). However, as described above, root exudates could also be used for the production of phosphatase extracellular enzymes hydrolyzing organic P (by plants and microbes) and to increase mobilization of P (Dakora and Phillips, 2002; George et al., 2011) without affecting SOM decomposition.

In the PHACE experiment we observed that the availability and plant uptake of P compared to that of N increased under elevated CO₂ (Dijkstra et al., 2012). The PHACE experiment was conducted on a calcareous soil high in insoluble calcium phosphates (41% of total soil P was in inorganic form, Dijkstra et al., 2012) that are not directly available to plants. The fixation of P as calcium phosphates may have caused low P availability possibly limiting microbial activity and plant growth. An increase in root exudation under elevated CO2 in this system may have increased P dissolution and mobilization without affecting net N release from native SOM. We have limited data on the availability of P compared to N in the soil of the OTC experiment. While soil P availability was similarly low at both sites (between 4 and 11 mg P kg⁻¹ soil in the OTC experiment and between 4 and 7 mg P kg⁻¹ soil in the PHACE experiment using 0.5 M NaHCO₃ extractions), a semiarid grassland similar to the grassland used in the OTC experiment strongly responded to N fertilization (Lauenroth et al., 1978). This suggests that plants and microbes may have been more limited by N than by P in the OTC experiment.

We propose that contrasting effects of elevated CO₂ on ¹⁵N dilution in plant biomass in the OTC and PHACE experiments were due to differences in N and P availability to microbial activity and plant growth. In the N limited semiarid grassland, where the OTC experiment was conducted (Lauenroth et al., 1978), increased root exudation under elevated CO₂ resulted in a greater rhizosphere priming thereby enhancing SOM decomposition and mineralization of N, and possibly P. The enhanced N mineralization from native SOM then resulted in enhanced dilution of the ¹⁵N label in the plant (Figure 2). On the other hand, in the PHACE experiment where P availability was low (Dijkstra et al., 2012) and that may have limited microbial activity and plant growth more than N, the increase in root exudation under elevated CO2 may have increased the dissolution/desorption and mobilization of P, more so than enhancing decomposition of native SOM. As a result, the dilution of the 15N label in

aboveground plant biomass with time was unaffected by elevated CO₂. Others have also suggested that enhanced rhizodeposition under elevated CO₂ may be utilized for mobilizing P, rather than for enhancing SOM decomposition (Cardon, 1996; Lloyd et al., 2001).

CONCLUSION

Several studies have suggested that elevated CO₂ can enhance SOM decomposition through increased rhizosphere priming effects (Cheng, 1999; Paterson et al., 2008; Phillips et al., 2011). An increase in rhizosphere priming has important implications for long-term C sequestration in soils under elevated CO₂ and how this feedbacks to the global climate. However, the magnitude and direction of the rhizosphere priming effect may strongly depend on the relative availability of N and P in the soil (Bradford et al., 2008; Milcu et al., 2011; Sullivan and

REFERENCES

- Allard, V., Robin, C., Newton, P. C. D., Lieffering, M., and Soussana, J. F. (2006). Short and long-term effects of elevated CO₂ on *Lolium perenne* rhizodeposition and its consequences on soil organic matter turnover and plant N yield. *Soil Biol. Biochem.* 38, 1178–1187. doi: 10.1016/j.soilbio.2005.10.002
- Amador, J., and Jones, R. D. (1993). Nutrient limitations on microbial respiration in peat soils with different total phosphorus content. Soil Biol. Biochem. 25, 793–801. doi: 10.1016/0038-0717 (93)90125-U
- Amthor, J. S. (1995). Terrestrial higher-plant response to increasing atmospheric [CO₂] in relation to the global carbon cycle. *Glob. Change Biol.* 1, 243–274. doi: 10.1111/j.1365-2486.1995.tb00025.x
- Asmar, F., Eiland, F., and Nielsen, N. E. (1994). Effect of extracellularenzyme activities on solubilization rate of soil organic nitrogen. *Biol. Fertil. Soils* 17, 32–38. doi: 10.1007/BF00418669
- Averill, C., and Finzi, A. (2011). Plant regulation of microbial enzyme production in situ. Soil Biol. Biochem. 43, 2457–2460. doi: 10.1016/j.soilbio.2011.09.002
- Bader, N. E., and Cheng, W. (2007).

 Rhizosphere priming effect of
 Populus fremontii obscures the
 temperature sensitivity of soil
 organic carbon respiration. Soil
 Biol. Biochem. 39, 600–606. doi:
 10.1016/j.soilbio.2006.09.009
- Bengtson, P., Barker, J., and Grayston, S. J. (2012). Evidence of a strong coupling between root exudation, C and N availability, and stimulated SOM decomposition caused by rhizosphere priming effects. *Ecol.*

- Evol. 2, 1843–1852. doi: 10.1002/ece3.311
- Bird, J. A., Herman, D. J., and Firestone, M. K. (2011). Rhizosphere priming of soil organic matter by bacterial groups in a grassland soil. Soil Biol. Biochem. 43, 718–725. doi: 10.1016/j.soilbio. 2010.08.010
- Blagodatskaya, E., and Kuzyakov, Y. (2008). Mechanisms of real and apparent priming effects and their dependence on soil microbial biomass and community structure: critical review. *Biol. Fertil. Soils* 45, 115–131. doi: 10.1007/s00374-008-0334-y
- Blagodatskaya, E. V., Blagodatsky, S. A., Anderson, T. H., and Kuzyakov, Y. (2007). Priming effects in Chernozem induced by glucose and N in relation to microbial growth strategies. Appl. Soil Ecol. 37, 95–105. doi: 10.1016/j.apsoil.2007.05.002
- Bradford, M. A., Fierer, N., and Reynolds, J. F. (2008). Soil carbon stocks in experimental mesocosms are dependent on the rate of labile carbon, nitrogen and phosphorus inputs to soils. *Funct. Ecol.* 22, 964–974. doi: 10.1111/j.1365-2435.2008.01404.x
- Brzostek, E. R., Greco, A., Drake, J. E., and Finzi, A. C. (2012). Root carbon inputs to the rhizosphere stimulate extracellular enzyme activity and increase nitrogen availability in temperate forest soils. *Biogeochemistry* doi: 10.1007/s10533-012-9818-9.
- Cardon, Z. G. (1996). Influence of rhizodeposition under elevated CO₂ on plant nutrition and soil organic matter. *Plant Soil* 187, 277–288. doi: 10.1007/BF00017093
- Carney, K. M., Hungate, B. A., Drake, B. G., and Megonigal, J. P. (2007).

Hart, 2013). Although rhizosphere priming is influenced by several factors, we argue that the relative availability of N and P has to be considered in understanding how perturbations such as climate change affect rhizosphere priming and soil C sequestration.

ACKNOWLEDGMENTS

This project was supported by the US Department of Agriculture Agricultural Research Service Climate Change, Soils and Emissions Program, USDA-CSREES Soil Processes Program (Grant no. 2008-35107-18655), US Department of Energy's Office of Science (BER), through the Terrestrial Ecosystem Science program and the Western Regional Center of the National Institute for Climatic Change Research at Northern Arizona University, by NSF (DEB# 1021559), and by the Australian Research Council (FT100100779).

- Altered soil microbial community at elevated CO₂ leads to loss of soil carbon. *Proc. Natl. Acad. Sci. U.S.A.* 104, 4990–4995. doi: 10.1073/pnas.0610045104
- Carrillo, Y., Pendall, E., Dijkstra, F. A., Morgan, J. A., and Newcomb, J. M. (2011). Response of soil organic matter pools to elevated CO₂ and warming in a semi-arid grassland. *Plant Soil* 347, 339–350. doi: 10.1007/s11104-011-0853-4
- Chen, C. R., Condron, L. M., Davis, M. R., and Sherlock, R. R. (2002). Phosphorus dynamics in the rhizosphere of perennial ryegrass (*Lolium* perenne L.) and radiata pine (*Pinus* radiata D. Don). Soil Biol. Biochem. 34, 487–499. doi: 10.1016/S0038-0717(01)00207-3
- Cheng, W. (1996). Measurement of rhizosphere respiration and organic matter decomposition using natural 13C. *Plant Soil* 183, 263–268. doi: 10.1007/BF00011441
- Cheng, W. (1999). Rhizosphere feedbacks in elevated CO₂. Tree Physiol. 19, 313–320. doi: 10.1093/treephys/19.4-5.313
- Cheng, W. (2009). Rhizosphere priming effect: Its functional relationships with microbial turnover, evapotranspiration, and C-N budgets. Soil Biol. Biochem. 41, 1795–1801. doi: 10.1016/j.soilbio.2008.04.018
- Clarholm, M. (1985). Interactions of bacteria, protozoa and plants leading to mineralization of soil nitrogen. Soil Biol. Biochem. 17, 181–187. doi: 10.1016/0038-0717(85)90113-0
- Cleveland, C. C., and Liptzin, D. (2007). C:N:P stoichiometry in soil: Is there a "Redfield ratio" for the microbial biomass? *Biogeochemistry* 85, 235–252. doi: 10.1007/s10533-007-9132-0
- Cleveland, C. C., Townsend, A. R., and Schmidt, S. K. (2002). Phosphorus

- limitation of microbial processes in moist tropical forests: evidence from short-term laboratory incubations and field studies. *Ecosystems* 5, 680–691. doi: 10.1007/s10021-002-0202-9
- Craine, J. M., Morrow, C., and Fierer, N. (2007). Microbial nitrogen limitation increases decomposition. *Ecology* 88, 2105–2113. doi: 10.1890/06-1847.1
- Dakora, F. D., and Phillips, D. A. (2002). Root exudates as mediators of mineral acquisition in low-nutrient environments. *Plant Soil* 245, 35–47. doi: 10.1023/A:1020809400075
- Darrah, P. R. (1996). Rhizodeposition under ambient and elevated CO₂ levels. *Plant Soil* 187, 265–275. doi: 10.1007/BF00017092
- de Graaff, M.-A., Van Kessel, C., and Six, J. (2009). Rhizodeposition-induced decomposition increases N availability to wild and cultivated wheat genotypes under elevated CO₂. Soil Biol. Biochem. 41, 1094–1103. doi: 10.1016/j.soilbio.2009.02.015
- Díaz, S., Grime, J. P., Harris, J., and McPherson, E. (1993). Evidence of a feedback mechanism limiting plant response to elevated carbon dioxide. *Nature* 364, 616–617. doi: 10.1038/364616a0
- Dijkstra, F. A. (2009). Modeling the flow of ¹⁵N after a ¹⁵N pulse to study long-term N dynamics in a semiarid grassland. *Ecology* 90, 2171–2182. doi: 10.1890/08-1172.1
- Dijkstra, F. A., Bader, N. E., Johnson, D. W., and Cheng, W. (2009). Does accelerated soil organic matter decomposition in the presence of plants increase plant N availability? Soil Biol. Biochem. 41, 1080–1087. doi: 10.1016/j.soilbio. 2009.02.013

- Dijkstra, F. A., Blumenthal, D., Morgan, J. A., Pendall, E., Carrillo, Y., and Follett, R. F. (2010a). Contrasting effects of elevated CO₂ and warming on nitrogen cycling in a semiarid grassland. New Phytol. 187, 426–437. doi: 10.1111/j.1469-8137.2010.03293.x
- Dijkstra, F. A., Morgan, J. A., Blumenthal, D., and Follett, R. F. (2010b). Water limitation and plant inter-specific competition reduce rhizosphere-induced C decomposition and plant N uptake. Soil Biol. Biochem. 42, 1073–1082. doi: 10.1016/j.soilbio. 2010.02.026
- Dijkstra, F. A., Pendall, E., Morgan, J. A., Blumenthal, D. M., Carrillo, Y., LeCain, D. R., et al. (2012). Climate change alters stoichiometry of phosphorus and nitrogen in a semiarid grassland. *New Phytol.* 196, 807–815. doi: 10.1111/j.1469-8137.2012.04349.x
- Dijkstra, F. A., Pendall, E., Mosier, A. R., King, J. Y., Milchunas, D. G., and Morgan, J. A. (2008). Long-term enhancement of N availability and plant growth under elevated CO₂ in a semi-arid grassland. *Funct. Ecol.* 22, 975–982. doi: 10.1111/j.1365-2435.2008.01398.x
- Doolette, A. L., and Smernik, R. J. (2011). "Soil organic phosphorus speciation using spectroscopic techniques," in *Phosphorus in Action: Biological Processes in Soil Phosphorus Cycling*, eds E. K. Bünemann, A. Oberson, and E. Frossard (Heidelberg: Springer), 3–36. doi: 10.1007/978-3-642-15271-9_1
- Dorodnikov, M., Blagodatskaya, E., Blagodatsky, S., Fangmeier, A., and Kuzyakov, Y. (2009). Stimulation of r- vs. K-selected microorganisms by elevated atmospheric CO₂ depends on soil aggregate size: research article. *FEMS Microbiol. Ecol.* 69, 43–52. doi: 10.1111/j.1574-6941.2009.00697 x
- Drake, J. E., Darby, B. A., Giasson, M. A., Kramer, M. A., Phillips, R. P., and Finzi, A. C. (2013).
 Stoichiometry constrains microbial response to root exudation- insights from a model and a field experiment in a temperate forest. *Biogeosciences* 10, 821–838. doi: 10.5194/bg-10-821-2013
- Drake, J. E., Gallet-Budynek, A., Hofmockel, K. S., Bernhardt, E. S., Billings, S. A., Jackson, R. B., et al. (2011). Increases in the flux of carbon belowground stimulate nitrogen uptake and sustain the long-term enhancement of forest productivity under elevated

- CO₂. Ecol. Lett. 14, 349–357. doi: 10.1111/j.1461-0248.2011.01593.x
- Ehlers, K., Bakken, L. R., Frostegård, Å., Frossard, E., and Bünemann, E. K. (2010). Phosphorus limitation in a ferralsol: impact on microbial activity and cell internal P pools. Soil Biol. Biochem. 42, 558–566. doi: 10.1016/j.soilbio.2009.11.025
- Elser, J. J., Bracken, M. E. S., Cleland, E. E., Gruner, D. S., Harpole, W. S., Hillebrand, H., et al. (2007). Global analysis of nitrogen and phosphorus limitation of primary producers in freshwater, marine and terrestrial ecosystems. *Ecol. Lett.* 10, 1135–1142. doi: 10.1111/j.1461-0248 2007 01113 x
- Finzi, A. C., Moore, D. J. P., DeLucia, E. H., Lichter, J., Hofmockel, K. S., Jackson, R. B., et al. (2006). Progressive nitrogen limitation of ecosystem processes under elevated CO₂ in a warm-temperate forest. *Ecology* 87, 15–25. doi: 10.1890/04-1748
- Fontaine, S., Henault, C., Aamor, A., Bdioui, N., Bloor, J. M. G., Maire, V., et al. (2011). Fungi mediate long term sequestration of carbon and nitrogen in soil through their priming effect. Soil Biol. Biochem. 43, 86–96. doi: 10.1016/j.soilbio.2010.09.017
- Fontaine, S., Mariotti, A., and Abbadie, L. (2003). The priming effect of organic matter: a question of microbial competition? *Soil Biol. Biochem*. 35, 837–843. doi: 10.1016/S0038-0717(03)00123-8
- Forster, P., Ramaswamy, V., Artaxo, P., Berntsen, T., Betts, R., Fahey, D. W., et al. (2007). "Changes in atmospheric constituents and in radiative forcing," in Climate Change 2007: The Physical Science Basis. Contribution of Working Group I to the Fourth Assessment Report of the Intergovernmental Panel on Climate Change, eds S. Solomon, D. Qin, M. Manning, Z. Chen, M. Marquis, K. B. Averyt, M. Tignor, and H. L. Miller (Cambridge: Cambridge University Press), 129–234.
- Fransson, P. M. A., and Johansson, E. M. (2010). Elevated CO₂ and nitrogen influence exudation of soluble organic compounds by ectomycorrhizal root systems. *FEMS Microbiol. Ecol.* 71, 186–196. doi: 10.1111/j.1574-6941.2009.00795.x
- Garcia-Pausas, J., and Paterson, E. (2011). Microbial community abundance and structure are determinants of soil organic matter mineralisation in the presence of labile carbon. *Soil Biol. Biochem.* 43, 1705–1713. doi: 10.1016/j.soilbio.2011.04.016

- George, T. S., Fransson, A. M., Hammond, J. P., and White, P. J. (2011). "Phosphorus nutrition: rhizosphere processes, plant response and adaptation," in *Phosphorus in Action: Biological Processes in Soil Phosphorus Cycling*, eds E. K. Bünemann, A. Oberson, and E. Frossard (Heidelberg: Springer), 245–271. doi: 10.1007/978-3-642-15271-9_10
- Giesler, R., Petersson, T., and Högberg, P. (2002). Phosphorus limitation in boreal forests: effects of aluminum and iron accumulation in the humus layer. *Ecosystems* 5, 300–314. doi: 10.1007/s10021-001-0073-5
- Gill, R. A., Polley, H. W., Johnson, H. B., Anderson, L. J., Maherali, H., and Jackson, R. B. (2002). Nonlinear grassland responses to past and future atmospheric CO₂. Nature 417, 279–282. doi: 10.1038/417279a
- Guenet, B., Neill, C., Bardoux, G., and Abbadie, L. (2010). Is there a linear relationship between priming effect intensity and the amount of organic matter input? Appl. Soil Ecol. 46, 436–442. doi: 10.1016/j.apsoil.2010.09.006
- Hamer, U., and Marschner, B. (2005).
 Priming effects in different soil types induced by fructose, alanine, oxalic acid and catechol additions.
 Soil Biol. Biochem. 37, 445–454. doi: 10.1016/j.soilbio.2004.07.037
- Harpole, W. S., Ngai, J. T., Cleland, E. E., Seabloom, E. W., Borer, E. T., Bracken, M. E. S., et al. (2011). Nutrient co-limitation of primary producer communities. *Ecol. Lett.* 14, 852–862. doi: 10.1111/j.1461-0248.2011.01651.x
- Heimann, M., and Reichstein, M. (2008). Terrestrial ecosystem carbon dynamics and climate feedbacks. *Nature* 451, 289–292. doi: 10.1038/nature06591
- Hofmockel, K. S., Gallet-Budynek, A., McCarthy, H. R., Currie, W. S., Jackson, R. B., and Finzi, A. (2011a). Sources of increased N uptake in forest trees growing under elevated CO₂: results of a large-scale ¹⁵N study. *Glob. Change Biol.* 17, 3338–3350. doi: 10.1111/j.1365-2486.2011.02465.x
- Hofmockel, K. S., Zak, D. R., Moran, K. K., and Jastrow, J. D. (2011b). Changes in forest soil organic matter pools after a decade of elevated CO₂ and O₃. *Soil Biol. Biochem.* 43, 1518–1527. doi: 10.1016/j.soilbio.2011.03.030
- Hungate, B. A., Holland, E. A., Jackson, R. B., Chapin, F. S. III, Mooney, H. A., and Field, C. B. (1997). The fate of carbon in grassland under

- carbon dioxide enrichment. *Nature* 388, 576–579. doi: 10.1038/41550
- Jones, D., Nguyen, C., and Finlay, R. (2009). Carbon flow in the rhizosphere: carbon trading at the soil– root interface. *Plant Soil* 321, 5–33. doi: 10.1007/s11104-009-9925-0
- Jones, D. L., Hodge, A., and Kuzyakov, Y. (2004). Plant and mycorrhizal regulation of rhizodeposition. *New Phytol.* 163, 459–480. doi: 10.1111/j.1469-8137.2004.01130.x
- King, J. Y., Mosier, A. R., Morgan, J. A., LeCain, D. R., Milchunas, D. G., and Parton, W. J. (2004). Plant nitrogen dynamics in shortgrass steppe under elevated atmospheric carbon dioxide. *Ecosystems* 7, 147–160. doi: 10.1007/s10021-003-0201-5
- Koide, R. T. (1991). Tansley Review No.29. Nutrient supply, nutrient demand and plant response to mycorrhizal infection. *New Phytol*. 117, 365–386. doi: 10.1111/j.1469-8137.1991.tb00001.x
- Kuzyakov, Y. (2002). Factors affecting rhizosphere priming effects (review). J. Plant Nutr. Soil Sci.165, 382–396.
- Kuzyakov, Y. (2010). Priming effects: interactions between living and dead organic matter. Soil Biol. Biochem. 42, 1363–1371. doi: 10.1016/j.soilbio.2010.04.003
- Kuzyakov, Y., and Bol, R. (2006). Sources and mechanisms of priming effect induced in two grassland soils amended with slurry and sugar. Soil Biol. Biochem. 38, 747–758. doi: 10.1016/j.soilbio. 2005.06.025
- Lajtha, K., and Bloomer, S. H. (1988).
 Factors affecting phosphate sorption and phosphate retention in a desert ecosystem. *Soil Sci.* 146, 160–167. doi: 10.1097/00010694-198809000-00003
- Lauenroth, W. K., Dodd, J. L., and Sims, P. L. (1978). The effects of waterand nitrogen-induced stresses on plant community structure in a semiarid grassland. *Oecologia* 36, 211–222. doi: 10.1007/BF00349810
- Lloyd, J., Bird, M. I., Veenendaal, E. M., and Kruijt, B. (2001). "Should phosphorus availability be constraining moist tropical forest responses to increasing CO2 concentrations?," in Global Biogeochemical Cycles in the Climate System eds E. D. Schulze, M. Heimann, S. Harrison, E. Holland, J. Lloyd, I. C. Prentice, and D. Schimel (San Diego, CA: Academic Press), 95–114.
- Luo, Y., Durenkamp, M., De Nobili, M., Lin, Q., and Brookes, P. C. (2011). Short term soil priming effects and the mineralisation of

- biochar following its incorporation to soils of different pH. *Soil Biol. Biochem.* 43, 2304–2314. doi: 10.1016/j.soilbio.2011.07.020
- Luo, Y., Field, C. B., and Jackson, R. B. (2006). Does nitrogen constrain carbon cycling, or does carbon input stimulate nitrogen cycling? *Ecology* 87, 3–4. doi: 10.1890/05-0923
- Luo, Y., Su, B., Currie, W. S., Dukes, J. S., Finzi, A., Hartwig, U., et al. (2004). Progressive nitrogen limitation of ecosystem responses to rising atmospheric carbon dioxide. *Bioscience* 54, 731–739. doi: 10.1641/0006-3568(2004)054[0731: PNLOER12.0.CO:2
- Martín-Olmedo, P., Rees, R. M., and Grace, J. (2002). The influence of plants grown under elevated CO2 and N fertilization on soil nitrogen dynamics. *Glob. Change Biol.* 8, 643–657. doi: 10.1046/j.1365-2486.2002.00499.x
- Mary, B., Fresneau, C., Morel, J. L., and Mariotti, A. (1993). C and N cycling during decomposition of root mucilage, roots and glucose in soil. Soil Biol. Biochem. 25, 1005–1014. doi: 10.1016/0038-0717(93)90147-4
- McCarthy, H. R., Oren, R., Johnsen, K. H., Gallet-Budynek, A., Pritchard, S. G., Cook, C. W., et al. (2010). Re-assessment of plant carbon dynamics at the Duke free-air CO₂ enrichment site: interactions of atmospheric [CO₂] with nitrogen and water availability over stand development. New Phytol. 185, 514–528. doi: 10.1111/j.1469-8137.2009.03078.x
- McGill, W. B., and Cole, C. V. (1981). Comparative aspects of cycling of organic C, N, S and P through soil organic matter. *Geoderma* 26, 267–286. doi: 10.1016/0016-7061(81)90024-0
- Meier, C. L., Keyserling, K., and Bowman, W. D. (2009). Fine root inputs to soil reduce growth of a neighbouring plant via distinct mechanisms dependent on root carbon chemistry. *J. Ecol.* 97, 941–949. doi: 10.1111/i.1365-2745.2009.01537.x
- Milcu, A., Heim, A., Ellis, R., Scheu, S., and Manning, P. (2011). Identification of general patterns of nutrient and labile carbon control on soil carbon dynamics across a successional gradient. *Ecosystems* 14, 710–719. doi: 10.1007/s10021-011-9440-z
- Morgan, J. A., Lecain, D. R., Pendall, E., Blumenthal, D. M., Kimball, B. A.,

- Carrillo, Y., et al. (2011). C_4 grasses prosper as carbon dioxide eliminates desiccation in warmed semiarid grassland. *Nature* 476, 202–205. doi: 10.1038/nature10274
- Nannipieri, P., Giagnoni, L., Landi, L., and Renella, G. (2011). "Role of phosphatase enzymes in soil," in *Phosphorus in Action: Biological Processes in Soil Phosphorus Cycling*, eds E. K. Bünemann, A. Oberson, and E. Frossard (Heidelberg: Springer), 215–243. doi: 10.1007/978-3-642-15271-9_9
- Nguyen, C. (2003). Rhizodeposition of organic C by plants: mechanisms and controls. Agronomie 23, 375–396. doi: 10.1051/agro:2003011
- Norby, R. J., Warren, J. M., Iversen, C. M., Medlyn, B. E., and McMurtrie, R. E. (2010). CO₂ enhancement of forest productivity constrained by limited nitrogen availability. *Proc. Natl. Acad. Sci. U.S.A.* 107, 19368–19373. doi: 10.1073/pnas.1006463107
- Nottingham, A. T., Griffiths, H., Chamberlain, P. M., Stott, A. W., and Tanner, E. V. J. (2009). Soil priming by sugar and leaf-litter substrates: a link to microbial groups. *Appl. Soil Ecol.* 42, 183–190. doi: 10.1016/j.apsoil.2009.03.003
- Ohm, H., Marschner, B., and Broos, K. (2011). Respiration and priming effects after fructose and alanine additions in two copper- and zinc-contaminated Australian soils. *Biol. Fertil. Soils* 47, 523–532. doi: 10.1007/s00374-011-0566-0
- Otten, W., Hall, D., Harris, K., Ritz, K., Young, I. M., and Gilligan, C. A. (2001). Soil physics, fungal epidemiology and the spread of *Rhizoctonia solani*. *New Phytol*. 151, 459–468. doi: 10.1046/j.0028-646x.2001.00190.x
- Paterson, E., Thornton, B., Midwood, A. J., Osborne, S. M., Sim, A., and Millard, P. (2008). Atmospheric CO₂ enrichment and nutrient additions to planted soil increase mineralisation of soil organic matter, but do not alter microbial utilisation of plant- and soil Csources. Soil Biol. Biochem. 40, 2434–2440. doi: 10.1016/j.soilbio. 2008.06.005
- Pausch, J., Zhu, B., Kuzyakov, Y., and Cheng, W. (2013). Plant interspecies effects on rhizosphere priming of soil organic matter decomposition. Soil Biol. Biochem. 57, 91–99. doi: 10.1016/j.soilbio.2012. 08.029
- Pendall, E., Heisler-White, J. L., Williams, D. G., Dijkstra, F. A.,

- Carrillo, Y., Morgan, J. A., et al. (2013). Warming reduces carbon losses from grassland exposed to elevated atmospheric carbon dioxide. *PLoS ONE* (in press).
- Pendall, E., Mosier, A. R., and Morgan, J. A. (2004). Rhizodeposition stimulated by elevated CO₂ in a semiarid grassland. *New Phytol.* 162, 447–458. doi: 10.1111/j.1469-8137.2004.01054.x
- Phillips, R. P., Finzi, A. C., and Bernhardt, E. S. (2011). Enhanced root exudation induces microbial feedbacks to N cycling in a pine forest under long-term CO₂ fumigation. *Ecol. Lett.* 14, 187–194. doi: 10.1111/j.1461-0248.2010.01570.x
- Phillips, R. P., Meier, I. C., Bernhardt, E. S., Grandy, A. S., Wickings, K., and Finzi, A. C. (2012). Roots and fungi accelerate carbon and nitrogen cycling in forests exposed to elevated CO₂. *Ecol. Lett.* 15, 1042–1049. doi: 10.1111/j.1461-0248.2012.01827.x
- Raiesi, F., and Ghollarata, M. (2006).

 Interactions between phosphorus availability and an AM fungus (Glomus intraradices) and their effects on soil microbial respiration, biomass and enzyme activities in a calcareous soil.

 Pedobiologia 50, 413–425. doi: 10.1016/j.pedobi.2006.08.001
- Rasmussen, C., Southard, R. J., and Horwath, W. R. (2007). Soil mineralogy affects conifer forest soil carbon source utilization and microbial priming. *Soil Sci. Soc. Am. J.* 71, 1141–1150. doi: 10.2136/sssaj2006.0375
- Reich, P. B., Hobbie, S. E., Lee, T., Ellsworth, D. S., West, J. B., Tilman, D., et al. (2006). Nitrogen limitation constrains sustainability of ecosystem response to CO₂. *Nature* 440, 922–925. doi: 10.1038/nature04486
- Rukshana, F., Butterly, C. R., Baldock, J. A., Xu, J. M., and Tang, C. (2012). Model organic compounds differ in priming effects on alkalinity release in soils through carbon and nitrogen mineralisation. *Soil Biol. Biochem.* 51, 35–43. doi: 10.1016/j.soilbio.2012.03.022
- Sanyal, S. K., and Datta, S. K. (1991). "Chemistry of phosphorus transformations in soil," in *Advances in Soil Science*, ed B. A. Stewart (New York, NY: Springer), 1–120.
- Schimel, J. P., and Weintraub, M. N. (2003). The implications of exoenzyme activity on microbial carbon and nitrogen limitation

- in soil: a theoretical model. *Soil Biol. Biochem.* 35, 549–563. doi: 10.1016/S0038-0717(03)00015-4
- Sullivan, B. W., and Hart, S. C. (2013). Evaluation of mechanisms controlling the priming of soil carbon along a substrate age gradient. *Soil Biol. Biochem.* 58, 293–301. doi: 10.1016/j.soilbio.2012.12.007
- Talbot, J. M., Allison, S. D., and Treseder, K. K. (2008).

 Decomposers in disguise: Mycorrhizal fungi as regulators of soil C dynamics in ecosystems under global change. Funct. Ecol. 22, 955–963. doi: 10.1111/j.1365-2435.2008.01402.x
- Tunesi, S., Poggi, V., and Gessa, C. (1999). Phosphate adsorption and precipitation in calcareous soils: the role of calcium ions in solution and carbonate minerals. *Nutr. Cycl. Agroecosys.* 53, 219–227. doi: 10.1023/A:1009709005147
- Vitousek, P. M., and Howarth, R. W. (1991). Nitrogen limitation on land and in the sea: how can it occur? Biogeochemistry 13, 87–115. doi: 10.1007/BF00002772
- Walker, T. W., and Syers, J. K. (1976). The fate of phosphorus during pedogenesis. *Geoderma* 15, 1–19. doi: 10.1016/0016-7061(76)90066-5
- Zhang, W., Wang, X., and Wang, S. (2013). Addition of external organic carbon and native soil organic carbon decomposition: a meta-analysis. PLoS ONE 8:e54779. doi: 10.1371/journal.pone.0054779
- Conflict of Interest Statement: The authors declare that the research was conducted in the absence of any commercial or financial relationships that could be construed as a potential conflict of interest.
- Received: 29 April 2013; accepted: 10 July 2013; published online: 29 July 2013.
- Citation: Dijkstra FA, Carrillo Y, Pendall E and Morgan JA (2013) Rhizosphere priming: a nutrient perspective. Front. Microbiol. 4:216. doi: 10.3389/fmicb. 2013.00216
- This article was submitted to Frontiers in Terrestrial Microbiology, a specialty of Frontiers in Microbiology.
- Copyright © 2013 Dijkstra, Carrillo, Pendall and Morgan. This is an openaccess article distributed under the terms of the Creative Commons Attribution License, which permits use, distribution and reproduction in other forums, provided the original authors and source are credited and subject to any copyright notices concerning any third-party graphics etc.