

Citation: Ssewamala FM, Dvalishvili D, Mellins CA, Geng EH, Makumbi F, Neilands TB, et al. (2020) The long-term effects of a family based economic empowerment intervention (Suubi+Adherence) on suppression of HIV viral loads among adolescents living with HIV in southern Uganda: Findings from 5-year cluster randomized trial. PLoS ONE 15(2): e0228370. https://doi.org/10.1371/journal. pone.0228370

Editor: Matthew Law, University of New South Wales, AUSTRALIA

Received: July 17, 2019

Accepted: January 8, 2020

Published: February 10, 2020

Copyright: © 2020 Ssewamala et al. This is an open access article distributed under the terms of the Creative Commons Attribution License, which permits unrestricted use, distribution, and reproduction in any medium, provided the original author and source are credited.

Data Availability Statement: Our study participants are adolescents living with HIV (ALWHIV) and highly stigmatized. Thus, we stated in the consent form that only de-identified individual-level data may be shared outside of the research team and only upon completion of the following conditions: A formal research question is specified a priori; Names, affiliations, and roles of any other individuals who will access the shared RESEARCH ARTICLE

The long-term effects of a family based economic empowerment intervention (Suubi +Adherence) on suppression of HIV viral loads among adolescents living with HIV in southern Uganda: Findings from 5-year cluster randomized trial

Fred M. Ssewamala^{1,2,3}*, Darejan Dvalishvili², Claude A. Mellins⁴, Elvin H. Geng⁵, Fredderick Makumbi⁶, Torsten B. Neilands⁷, Mary McKay^{2,3}, Christopher Damulira⁸, Proscovia Nabunya², Ozge Sensoy Bahar^{2,3}, Gertrude Nakigozi⁹, Godfrey Kigozi⁹, William Byansi², Miriam Mukasa⁸, Flavia Namuwonge⁸

1 Washington University School of Medicine, Washington University in St. Louis, St. Louis, MO, United States of America, 2 International Center for Child Health and Development (ICHAD), Brown School, Washington University in St. Louis, St. Louis, MO, United States of America, 3 SMART Africa Center, Brown School, Washington University in St. Louis, St. Louis, MO, United States of America, 4 Department of Psychiatry, New York State Psychiatric Institute, HIV Center for Clinical and Behavioral Studies at Columbia University Medical Center, The City of New York, NY, United States of America, 5 Division of Infectious Diseases, John T. Milliken Department of Internal Medicine, Washington University in St. Louis, St. Louis, MO, United States of America, 7 Division of Prevention Science, Center for AIDS Prevention Studies (CAPS), Department of Medicine, University of California, San Francisco, San Francisco, CA, United States of America, 8 International Center for Child Health and Development (ICHAD), Uganda Office, Masaka, Uganda, 9 Rakai Health Sciences Program, Kalisizo, Uganda

* fms1@wustl.edu

Abstract

Background

The rapid scale-up of HIV therapy across Africa has failed to adequately engage adolescents living with HIV (ALWHIV). Retention and viral suppression for this group (ALWHIV) is 50% lower than for adults. Indeed, on the African continent, HIV remains the single leading cause of mortality among adolescents. Strategies tailored to the unque developmental and social vulnerabilities of this group are urgently needed to enhance successful treatment.

Methods

We carried out a five-year longitudinal cluster randomized trial (ClinicalTrials.gov ID: NCT01790373) with adolescents living with HIV (ALWHIV) ages 10 to 16 years clustered at health care clinics to test the effect of a family economic empowerment (EE) intervention on viral suppression in five districuts in Uganda. In total, 39 accredited health care clinics from study districts with existing procedures tailored to adolescent adherence were eligible to participate in the trial. We used data from 288 youth with detectable HIV viral loads (VL) at

data; The deliverable(s)-e.g., manuscript, conference presentation-are specified a priori; Proper credit and attribution-e.g., authorship, coauthorship, and order-for each deliverable are specified a priori; A statement indicating an understanding that the data cannot be further shared with any additional individual(s) or parties without the PI's permission; IRB approval for use of the data (or documentation that IRB has determined the research is exempt). The requestors are expected to handle converting electronic formats (though the research team will consider converting to tab-delimited text format if possible). These conditions are in line with Washington University's Office of Research Administration's data sharing agreement. Our study was reviewed by the following Ethics Review Boards: Columbia University (Protocol AAAK3852); Makerere University School of Public Health (Protocol 210); Uganda National Council for Science and Technology (Protocol SS 2969). Data Access Requests can be sent to any of the following Associate Deans-at Washington University's Brown School. Provided the conditions outlined below are met, there should not be concern about data sharing. The team is open to data sharing provided the points outlined below, which were part of the study protocol, data sharing plan, and consenting process, are met. Siomari Collazo-Colón, JD (pronouns: she/her/hers), Associate Dean for Administration. Hillman Hall. Room 254, Brown School, Washington University in St. Louis [0] 314.935.8675 [f] 314.935.8511 [e] scollazo@wustl.edu; OR Sean Joe, PhD, MSW (pronouns: he/him/his), Associate Dean for Faculty & Research, Benjamin E. Youngdahl Professor of Social Development, George Warren Brown School of Social Work, Washington University in Saint Louis, One Brookings Drive, St. Louis, MO 63130 [0] 314-935-6145.

Funding: This research was supported by the National Institute of Child and Human Development (NICHD) under Grant number 1R01HD074949-01 (PI: FMS). The funder had no role in study design, data collection and analysis, decision to publish, or preparation of the manuscript.

Competing interests: The authors have declared that no competing interests exist.

baseline (158 –intervention group from 20 clinics, 130 –non-intervention group from 19 clinics). The primary end point was undetectable plasma HIV RNA levels, defined as < 40 copies/ml. We used Kaplan-Meier (KM) analysis and Cox proportional hazard models to estimate intervention effects.

Findings

The Kaplan-Meier (KM) analysis indicated that an incidence of undetectable VL (0.254) was significantly higher in the intervention condition compared to 0.173 (in non-intervention arm) translated into incidence rate ratio of 1.468 (CI: 1.064–2.038), p = 0.008. Cox regression results showed that along with the family-based EE intervention (adj. HR = 1.446, CI: 1.073–1.949, p = 0.015), higher number of medications per day had significant positive effects on the viral suppression (adj.HR = 1.852, CI: 1.275–2.690, p = 0.001).

Interpretation

A family economic empowerment intervention improved treatment success for ALWHIV in Uganda. Analyses of cost effectiveness and scalability are needed to advance incorporation of this intervention into routine practice in low and middle-income countries.

Introduction

The public health response to adolescents and young persons living with HIV (ALWHIV) in Africa has fallen short, and strategies to engage this group through addressing their unique developmental needs as well as social and structural barriers to care are urgently needed. Over the last ten years, over 20 million persons in resource-limited settings have newly started life-saving ART, but progress has been uneven [1]. Retention and viral suppression among ALWHIV is 50% lower than for adults and while HIV related mortality has fallen by 50% since 2005, HIV remains the single biggest cuase of mortality in adolescents in Africa [2, 3]. Suboptimal HIV treatment programs for adolescent are, in part, due to the fact that ALWHIV face unique and diverse barriers to retention. They do not control household finances, and therefore, depend on caregivers for access to care. Adolescence is a period of life when peer influence, and therefore risk-taking, stigma and social factors may be particularly powerful [4]. Navigating health systems designed for either younger children or older adults, in particular when coordination with schools is poor, poses distinct challenges to engagement in care [5].

While adolescents face diverse barriers to care, poverty represents an underlying structural factor that exacerbates, either directly or indirectly, many, if not all, of the barriers to engagement in care. In low- and middle-income countries (LMICs), consistent care demands a significant portion of their household income for medication fees, transport to medical visits, and opportunity costs of time lost from work [6]. In quantitative surveys, commonly cited reasons for poor adherence to ART include financial instability, poverty [7] and food insecurity, [8] limited access to medical resources [7], and costs of transportation [9,10]. Adolescents are particularly vulnerable to household poverty, yet adherence to treatment regimens requires a level of economic stability that many poor youths in Africa do not have/experience [15,16]. In short, impoverished children and youth have been found to experience greater challenges to ART adherence compared to children who are more economically stable [9–16]. Yet, to date, no adherence interventions have focused on the underlying economic drivers, which might help explain why results of adherence interventions with HIV positive adolescents and adults living in poverty have had small to moderate effects at best [17,18].

A study by Tuller and colleagues in western Uganda found that provision of free ART without addressing other financial barriers (including the cost of transportation to clinics to pickup monthly refills) does not sufficiently address the problem of treatment interruptions [9]. The cost of transportation relative to income can be substantial, and often competes with other essential expenses. Individuals who missed medication doses cited problems finding transportation money as a key reason for not being able to maintain their regimen, explaining that they were unable to afford to travel to the clinic before their supply of medication ran out. Even for those not yet on ART, anxiety over the cost of transportation caused them to question whether they would be able to adhere to their medication regimens once they initiated treatment [9]. As a result, HIV positive patients tend to sacrifice healthcare, including adherence to treatment, and other basic needs, including food and school fees for children due to financial constraints [15–18]. Despite the limited literature on economic empowerment (EE) and adolescent adherence, existing research suggests that EE has the potential to significantly improve adherence outcomes, particularly viral suppression [15,16, 19–23].

In order to address the gaps in research, this paper assessed the long-term impact of a family-based EE intervention on viral suppression as an indicator of adherence and HIV control for ALWHIV. We used viral suppression, dichotomized as < 40 copies/ml (Undetectable) vs > 40 copies/ml (detectable), as a proxy measurement of ART adherence.

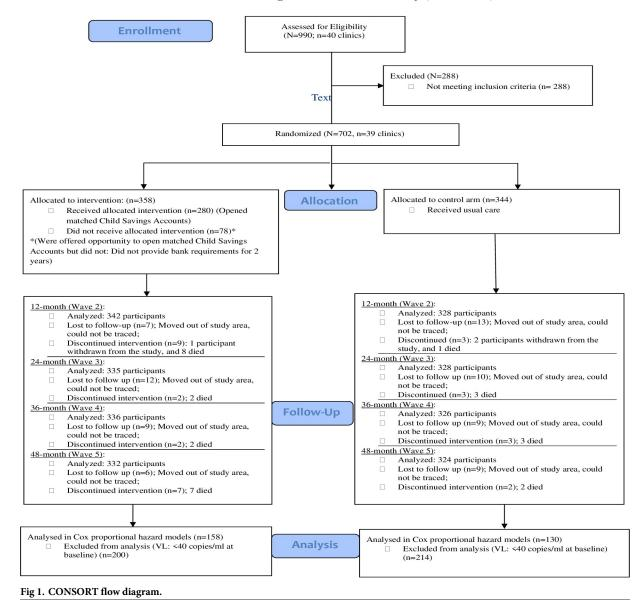
In this paper, we report outcomes of a five-year cluster randomized trial to test the effect of household EE on ALWHIV aged 10–16 years in HIV affected communities Uganda on adherence to HIV therapy as measured by viral load suppression (VS), dichotomized as < 40 copies/ml (Undetectable) vs > 40 copies/ml (detectable). The data was collected at five time-points (baseline, 12-, 24-, 36-, and 48- month post-intervention initiation). Grounded in asset theory [24], which posits that family EE and asset ownership have tremendous developmental, psychological and social benefits for individuals and households, the study aimed to evaluate the impact of an innovative family based EE intervention composed of incentivized matched financial savings accounts and microenterprise promotion (hereafter, *Suubi+Adherence Intervention*), versus medical and psychosocial Standard of Care (SOC). Both groups received enhanced information sessions on ART adherence using print cartoons that convey adherence topics in a relatable manner.

Materials and methods

Study design

We approached health care facilities in Western Uganda and sought to enroll ALWHIV receiving care at those facilities into the study. Nine-hundred ninety (990) adolescents from 40 health care clinics were identified and screened for eligibility to participate in the study (see Fig 1 for Baseline Consort Flow Diagram). The eligibility criteria for the clinics included: 1) having existing procedures tailored to adolescent adherence (including adolescent clinic days and peer counseling); and 2) being accredited by the Ugandan Ministry of Health as a provider of ART within the five study districts: Rakai, Kyotera, Masaka, Lwengo and Kalungu. Based on those inclusion criteria, one clinic was excluded, leaving a total of 39 clinics within the study sample. The inclusion criteria for adolescents were: 1) 10–16 years at enrollment; 2) HIV-positive and aware of status (previously tested for HIV and confirmed by a medical report); 3) prescribed ART; 4) registered at one of the participating clinics/health centers for follow-up care and drug refills; and 5) non-institutionalized (i.e. living within families and not institutions). Following the screening, consent and assent processes, 702 study participants from the 39 clinics were interviewed by trained staff at baseline. All the interviews were conducted in Luganda—the

CONSORT Flow Diagram: Adherence Study (2012-2018)



https://doi.org/10.1371/journal.pone.0228370.g001

local language widely spoken in the study area. The remaining 288 adolescents were excluded from study participation due to: a) lack of awareness of HIV status (i.e. not disclosed to by their caregiving families); b) being under or over the study age; and c) in few instances, the inability to comprehend study procedures as assessed during the screening process (Fig 1).

Over the course study, in total, 28 participants died from the disease and 18 participants were lost at subsequent follow-up points (could not be located at subsequent follow-ups and their VL tests could not be performed).

Ethical clearance

The study obtained IRB approval from Columbia University (Protocol AAAK3852), the Makerere University School of Public Health (Protocol 210) and the Uganda National Council for Science and Technology (Protocol SS 2969). The aims and objectives of the study were explained to both caregivers who provided written consent for their children to participate in the study and their children who provided assent. All research assistants completed certifications in Good Clinical Practices and CITI (Collaborative Institutional Training Initiative) human subjects training. Using back-translation approach/method, all measures were translated into Luganda and back to English by a local expert and certified by Makerere University Institute of Languages (https://llc.mak.ac.ug/departments/deal).

Randomization

We approached health care facilities in Western Uganda and sought to enroll ALWHIV receiving care at those facilities into the study. Following baseline interviews, 39 clinics were randomly assigned to either the intervention condition (n = 20 clinics, n = 358 participants) or the non-intervention condition (19 clinics, n = 344 participants). The randomization was based on: the number of children served at the health care facility, location—either rural, urban or semi-urban and the level of health facility in Uganda's health system. For instance, our study included health center III, IVs and hospitals. To balance our randomization, hospitals were randomized separately from other categories. We used a two-arm, cluster randomization design where all participants attending the same clinic were assigned to the same study group. This method was intended to minimize contamination or cross-overs. Randomization of clinics was done by an independent Columbia University Research Assistant.

The Suubi+Adherence intervention

All participants received medical SOC, as defined by the Uganda Ministry of Health Guidelines for pediatric and adolescent HIV care and treatment; and psychosocial SOC, consisting of information leaflets on adherence and support delivered by lay counselors, including people living with HIV, trained in ART adherence counseling, known as "expert clients". Due to inconsistency with which SOC is provided in the study region, the Suubi+Adherence study bolstered the SOC in both the control (non-intervention) and the intervention groups with eight information sessions on ART adherence using print cartoons to portray adherence topics in a relatable manner, based on a South African intervention for ALWHIV named VUKA [25]. The bolstered SOC involved eight one-hour group sessions facilitated by a trained research assistant. Adolescents in the intervention group received the bolstered SOC (described above) as well as a family-based EE intervention consisting of child development accounts (incentivized savings accounts matched at a rate of 1:1) plus microenterprise workshops [26]. The incentivized matched savings and microenterprise were for medical expenses and/or education-related expenses for those ALWHIV in school (including school lunches). The microenterprise workshops included four one-hour group sessions intended to provide financial management and microenterprise development training to children and their caregivers. In addition, participants in the treatment condition received 12 group-based educational sessions covering a variety of issues including but not limited to setting goals, business development, and avoiding risk. All components of the financial savings and microenterprise workshops have been previously proven feasible to implement and acceptable to participants [27].

Statistical analysis

Viral suppression as reflected in HIV VL was used as the primary outcome of this analysis. VL testing was done by the Rakai Health Sciences Program at each of the study's time points: baseline/pre-intervention initiation (time 0), 12-months post intervention initiation (time 1), 24-months post intervention initiation (time 2), 36-months post intervention initiation (time 3) and 48-months post intervention initiation (time 4). Plasma VL measurements were quantified in blood samples collected in EDTA tubes using Abbott Real Time HIV-1 RNA PCR, version 5.00. VL was dichotomized between undetectable /suppression (VL< 40 copies/ml) and detectable/failed viral suppression (VL \geq 40 copies/ml) levels. In accordance with Abbot Real Time system's sensivity, 40 copies/ml was the lowest detactable value, and thus the most uniform indicator of viral suppression [28]. This binary indicator of VL, therefore, has greater clinical relevance since most health care practitioners aim for patients to achieve viral suppression.

The goal of any ART adherence is to achieve viral suppression. Thus, for this particular analysis, we used the data of 288 youth who had detectable VL (> = 40 copies/ml) during the baseline testing to explore the impact of the intervention among this group of youth. The primary exposure variable was the family-based EE intervention. In addition, we controlled for demographic factors such as age, sex, schooling status, family structure (orphanhood status, primary caregiver, number of people in the household) and therapy-related factors, such as number of medications (to control the effect of increased pill burden that could lead to decreased adherence) and time since the participant knew his/her HIV status (as an earlier disclosure would be protective) [29, 30], in the models.

Kaplan-Meier analysis was used to determine the cumulative probability of the attainment of undetectable/suppressed VL over the 12, 24, 36 and 48-months. We used the Cox proportional hazard (CPH) model to determine the effect of the intervention on the first time participants had undetectable VL adjusting for participants' demographic characteristics such as age, sex, orphanhood status, primary caregiver, schooling status as well as the number of medications and the time since they knew their HIV status [29, 30]. The person-time of follow-up was calculated as inter-wave duration between any two subsequent waves. In addition, we conducted marginal models [31] with robust standard errors to adjust for clustering of observations at the clinic level. The CPH model generated the incidence rate ratio as a measure of association with corresponding 95% confidence intervals for all estimates, with < 40 copies/ml coded as the event.

Statistical Significance was determined a priori at the 5% level. All analyses were conducted using STATA version 15.

Results

Participant demographics

As presented in Table 1, the majority of study respondents were females (55.21%) with an average age of 12 years. In addition, 26.4% of respondents were double orphans (both birth parents passed) while 35% reported that both parents were still living (non-orphans). About 42% reported a parent as the primary caregiver and 16.7% were not enrolled in school at baseline. The average number of people in the household was 6 adults and 2 children under the age of 18. The average (mean) time since learning of positive HIV status was 4 (95% CI = 3.54-4.21) years.

The attrition rate for these participants across all the 5 waves was 9.7% -22 participants died from the disease, while 6 participants were lost to follow-ups (could not be found at subsequent follow-ups and their VL tests could not be performed). These were not statistically different across study arms (chi2(3) = 4.36, p = 0.23). These participants were censored in corresponding inter-time durations and made 288 at risk at time 0, 271 at risk (17—censored) at time 1; 265 at risk (6-censored) at time 2; 265 at risk (0—censored) at time 3 and 260 at risk (5 –censored) at time 4.

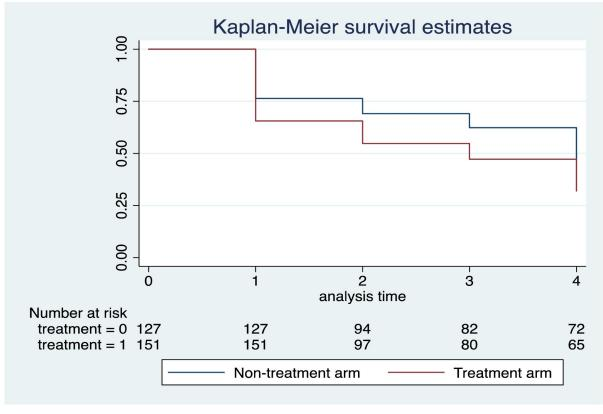
Characteristics	Non-intervention Group n(95% CI)	Intervention Group n(95% CI)	Total n(95% CI)
Overall	130 (45.14)	158(54.86)	288 (100)
Sex			
Female	78 (60.00)	81 (51.27)	159 (55.21)
Male	52 (40.00)	77 (48.73)	129 (44.79)
Age (years) (CI)			
Age-Mean (CI)	12.39 (12.04–12.74)	12.59(12.27-12.90)	12.5 (12.27-12.73)
Orpanhood status			
Double-orphan	38 (29.23)	38 (24.05)	76 (26.39)
Single-orphan	53 (40.77)	58 (36.71)	109 (38.54)
Both parents alive	39 (30.00)	62 (39.24)	103 (35.07)
Primary Caregiver			
Parent(s)	47 (36.15)	75 (47.47)	122 (42.36)
Grandparent(s)_	42 (32.30)	44 (27.85)	86 (29.86)
Others	41 (31.54)	39 (24.68)	81 (27.78)
Current Schooling			
Not in school	24 (18.46)	24 (15.19)	48 (16.67)
In school	106 (81.15)	134 (84.81)	240 (83.33)
Number of people in the household			
Total (2–18) Mean (CI)	5.79 (5.34–6.25)	5.60 (5.21-6.00)	5.69 (5.39-5.99)
Children (0–14): Mean (CI)	2.35 (2.00–2.68)	2.21 (1.89–2.54)	2.27 (2.04-2.51)
Time since knew HIV status (years) (CI)			
Mean (CI)	3.97 (3.46-4.48)	3.79(3.34-4.25)	3.87 (3.54-4.21)
Different types of ART medications			
One	34 (26.15)	30 (18.99) 64 (22.22)	
Two	73 (56.15)	90 (56.96) 163 (56.60)	
Three	23 (17.69)	38 (24.05)	61 (21.18)

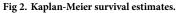
Table 1. Baseline characteristics by study arms (n = 288).

https://doi.org/10.1371/journal.pone.0228370.t001

The Kaplan-Meier results indicate that the total person-years of follow-up were 768 (393 – treatment group, 375 –non-treatment group), resulting in an overall incidence of undetectable VL of 0.21 (165/768); significantly higher in the intervention condition. In total, 165 participants achieved VS (100 participants from intervention group and 65 participants in non-intervention group) (Fig 2). The incident rate of 0.254 (in treatment group) compared to 0.173 (in non-intervention arm) translated into incidence rate ratio of 1.468 (CI: 1.063–2.038), p = 0.008.

The Cox proportional hazard models indicated significant effects of the intervention on participants' HIV VL detectability. The unadjusted model showed that participants in the intervention group had a higher hazard of 1.445 for undetectable VL (CI: 1.057–1.976, p = 0.021). The results remained significant even after controlling for youth demographics and their treatment specifics. Specifically, the analysis showed that participants in the intervention group had a larger adjusted hazard of undetectable VL (HR = 1.446, CI: 1.073–1.949, p = 0.015). Accounting for sampling variability, the increase in hazard for the intervention group could be as large as 95% or as small as 7% (CI 1.073–1.949). The analysis also points to the fact that the adolescents who were taking two or three different types of ART medications, had a higher hazard for undetectable HIV VL. For instance, in case of two different types of ART medications–the adolescents had 85.2% higher hazard (HR = 1.852, CI: 1.275–2.689, p = 0.001) and in case of three ART medications– 90% higher hazard (HR: 1.90, CI: 1.075–3.362, p = 0.027). (Table 2).





https://doi.org/10.1371/journal.pone.0228370.g002

Additionally, statistical analyses were conducted to check for proportionality of the model by including time-dependent covariates in the final model [32]. None of the time-dependent variables were significant, either collectively or individually, thus, supporting the assumption of proportional hazard. We checked the model fit using the Cox-Snell residuals and the Nelson-Aalen cumulative hazard function [33]. The hazard function was compared to the diagonal line and observed that hazard function followed the 45-degree line very closely except for very large values of time. Overall, we concluded that the final model fits the data very well. Assessing Schoenfeld residuals also supported the assumption that the model with covariates had proportional-hazards [34].

Discussion

PLWHIV who adhere to ART treatment are able to live longer and healthier lives [35, 36]. Moreover, when virally suppressed, they are considerably less likely to transmit the virus [37, 38]. Poor or total non-adherence to ART treatment is often attributed to economic reasons, specifically financial instability and poverty [7].

This study examined the impact of a family-based EE intervention on adherence to HIV treatment for ALWHIV using undetectable HIV VL (<40 copies/ml) as a proxy indicator for adherence. Analyses pointed to a significant intervention effect on VL suppression (Table 2) among ALWHIV who had detectable VL at baseline. Results showed that following the initiation of the intervention, the incidence of undetectable VL among participants in the intervention group increased significantly compared to participants in the non-intervention group.

Undetectable viral load (<40 copies/ml)	HR Ratio	(9	95% CI)	р
Intervention (ref: non-intervention group)	1.4457	1.0727	1.9486	0.0155
Different types of ART medications (ref: One)				
Two	1.8521	1.2753	2.6896	0.0012
Three	1.9015	1.0754	3.3623	0.0271
Time since knew HIV status (years)	0.9874	0.9290	1.0495	0.6832
Sex (ref: male)	1.1519	0.9260	1.4328	0.2042
Age (years)	0.9407	0.8516	1.0390	0.2278
Current Schooling	1.2889	0.9379	1.7711	0.1177
Orpanhood status (ref: both parents are alive)				
Single orphan	1.2089	0.8530	1.7132	0.2864
Double orphan	1.4857	0.2157	2.7808	0.2157
Primary Caregiver (ref: Parent(s))				
Grandparent(s)_	0.6954	0.4127	1.1718	0.1724
Others	0.8345	0.4868	1.4305	0.5106
Number of people in the household:				
Adults	0.9914	0.8989	1.0934	0.8629
Children	1.0391	0.8964	1.2046	0.6105
Wald test	chi2(13) = 53.50			
Log pseudolikelihood	-844.30401			
Prob > chi2	<0.0001			
Number of subjects	277			
Number of failures	165			
Time at risk / Number of Observations	767			

Table 2. The results of the adjusted Cox proportional hazard model.

https://doi.org/10.1371/journal.pone.0228370.t002

This finding supports work by Cluver and colleagues who point to the potential role of economic interventions (e.g. cash transfers) in assisting with HIV care and retention [39].

These findings contribute to the ongoing discussion regarding the need for effective ART to include VL monitoring (both as a health outcome and as a partial proxy measurement of adherence) to ensure that the prescribed ART is working properly to suppress replication of the virus and in case of necessity adjust the treatment accordingly [40, 41]. There is growing concern that unchecked viremia leads to increased odds of HIV transmission, including drug resistance [42]. Testing VL is considered the gold standard for HIV treatment monitoring [43, 44], however, it's cost and complexity, among other issues, have presented major barriers to its scale-up and use in LMICs [45, 46].

Overall, while our findings point to the potential of family based EE interventions in achieving VL suppression among ALWHIV, there is a need for more research to determine the mechanisms through which the observed change happens For example, the VL suppression could potentially be attributed to associated food security and the ability to access treatment in a timely manner [47–49]. Alternatively, the fact that the intervention brings financial stability to the home may result in increased medication-adherence because the ALWHIV feel more hopeful [50]. Such factors need to be further examined both qualitatively and quantitatively. Thus, research is needed to also explore mediators and moderators of the family-based EE interventions on VL suppression.

Limitations

There are two main limitations of the study. First, the analyses only included data of youth who had detectable VL at baseline and did not explore the impact of the treatment on those

who were undetectable at baseline, but may have become detectable, with possible VL blips (fluctuation of VL throughout the course of the study). Also, as this paper focused on the impact of the treatment only on the dichotomized outcome variable, dichotomized as undetectable (<40 copies/ml) vs detectable (≥40 copies/ml), further research is needed to explore the impact of the treatment on continuous VLs or other cut points.

Second, even though testing VL is considered the gold standard for HIV treatment monitoring and an undetectable VL level is consistent with good medication adherence, detectable levels are not necessarily universally diagnostic of non-adherence, given that other factors may influence viremia, including treatment resistance [42]. In addition, biological markers only provide data for one specific point and do not usually reflect variations in adherence over time [51]. Viral suppression takes time and viremia may also take time to emerge. By the time someone is not virally suppressed, they most probably have been non-adherent for some time [52]. Thus, more regular assessments/check-ups for adherence using different direct and non-direct methods are recommended.

Conclusions

The study findings indicated that family-based EE interventions can increase rates of VL suppression, and thereby, improve the health of youth, minimize HIV transmission, and superinfections [53]. However, there is a need for more research on the impact of family-based EE interventions on ART adherence in more detail. Specifically, Suubi+Adherence supported children and families to gain financial literacy and strengthen their economic security. Research should be continued to explore the effect of EE interventions on food insecurity, poverty and financial constraints associated with HIV and ART adherence in general.

Clinical significance

Our findings suggest that a family-based EE intervention has the potential to improve viral suppression, and thus, the health of vulnerable ALWHIV in low-resource environments. These findings contribute to the discussion on ending the HIV/AIDS epidemic and ART responses, and emphasize the need for further research and policy dialogue on the intersections of financial security and HIV prevention and treatment.

Supporting information

S1 Checklist. CONSORT 2010 checklist of information to include when reporting a randomised trial*. (DOC)

Author Contributions

Conceptualization: Fred M. Ssewamala. Formal analysis: Darejan Dvalishvili. Funding acquisition: Fred M. Ssewamala. Investigation: Claude A. Mellins, Mary McKay. Methodology: Torsten B. Neilands. Project administration: Fred M. Ssewamala. Resources: Fred M. Ssewamala. Supervision: Fred M. Ssewamala.

Validation: Fredderick Makumbi.

Writing - original draft: Darejan Dvalishvili.

Writing – review & editing: Fred M. Ssewamala, Darejan Dvalishvili, Claude A. Mellins, Elvin H. Geng, Fredderick Makumbi, Torsten B. Neilands, Mary McKay, Christopher Damulira, Proscovia Nabunya, Ozge Sensoy Bahar, Gertrude Nakigozi, Godfrey Kigozi, William Byansi, Miriam Mukasa, Flavia Namuwonge.

References

- 1. UNAIDS. Global HIV & AIDS statistics-2019 fact sheet. 2019 (November 30, 2019)
- Auld AF, Agolory SG, Shiraishi RW, Wabwire-Mangen F, Kwesigabo G, Mulenga M, et al. Antiretroviral therapy enrollment characteristics and out- comes among HIV-infected adolescents and young adults compared with older adults-seven African countries, 2004–2013. MMWR Morb Mortal Wkly Rep. 2014; 63(47):1097–103 PMID: 25426651
- 3. UNICEF. Annual Report 2015. 2016.
- Gardner M, Steinberg L. Peer influence on risk taking, risk preference, and risky decision making in adolescence and adulthood: an experimental study. Dev Psychol. 2005; 41:625–35. https://doi.org/10. 1037/0012-1649.41.4.625 PMID: 16060809
- Adejumo OA, Malee KM, Ryscavage P, Hunter SJ, Taiwo BO. Contemporary issues on the epidemiology and antiretroviral adherence of HIV-infected adolescents in sub-Saharan Africa: a narrative review. J Int AIDS Soc. 2015; 18:20049. https://doi.org/10.7448/IAS.18.1.20049 PMID: 26385853
- Piot P, Greener R, Russell S. Squaring the Circle: AIDS, Poverty, and Human Development. Plos Medicine 2007; 4(10), e314–1575.
- Marais BJ, Esser M, Godwin S, Rabie H, Cotton MF. Poverty and human immunodeficiency virus in children: a view from the Western Cape, South Africa. Ann N Y Acad Sci. 2008; 1136:21–7. https://doi.org/10.1196/annals.1425.012 PMID: 17954682
- Weiser SD, Tuller DM, Frongillo EA, Senkungu J, Mukiibi N, Bangsberg DR. Food insecurity as a barrier to sustained antiretroviral therapy adherence in Uganda. PLoS One. 2010; 5(4):e10340. https://doi.org/ 10.1371/journal.pone.0010340 PMID: 20442769
- Tuller DM, Bangsberg DR, Senkungu J, Ware NC, Emenyonu N, Weiser SD. Transportation costs impede sustained adherence and access to HAART in a clinic population in southwestern Uganda: a qualitative study. AIDS Behav. 2010; 14(4):778–84. https://doi.org/10.1007/s10461-009-9533-2 PMID: 19283464
- Sanjobo N, Frich JC, Fretheim A. Barriers and facilitators to patients' adherence to antiretroviral treatment in Zambia: a qualitative study. SAHARA J. 2008; 5(3):136–43. https://doi.org/10.1080/17290376. 2008.9724912 PMID: 18979047
- Au J T, Kayitenkore K, Shutes E, Karita E, Peters P J, Tichacek A, et al. Access to adequate nutrition is a major potential obstacle to antiretroviral adherence among HIV-infected individuals in Rwanda. AIDS. 2016; 20(16), 2116–2118.
- 12. Biadgilign S, Deribew A, Amberbir A, Deribe K. Barriers and facilitators to antiretroviral medication adherence among HIV-infected paediatric patients in Ethiopia: A qualitative study. SAHARA-J J Soc Asp HIVAIDS [Internet]. 2009 Jan 1; 6(4).
- Bikaako-Kajura W, Luyirika E, Purcell DW, Downing J, Kaharuza F, Mermin J, et al. Disclosure of HIV status and adherence to daily drug regimens among HIV-infected children in Uganda. AIDS and Behavior [Internet]. 2006 Jul [cited 2020 Jan 24]; 10(Suppl1):S85–93.
- Li RJ, Jaspan HB, O'Brien V, Rabie H, Cotton MF, Nattrass N. Positive futures: a qualitative study on the needs of adolescents on antiretroviral therapy in South Africa. AIDS Care. 2010 Jun; 22(6):751–8. https://doi.org/10.1080/09540120903431363 PMID: 20467942
- Hardon AP, Akurut D, Comoro C, Ekezie C, Irunde HF, Gerrits T, et al. Hunger, waiting time and transport costs: time to confront challenges to ART adherence in Africa. AIDS Care. 2007 May; 19(5):658– 65. https://doi.org/10.1080/09540120701244943 PMID: 17505927
- Weiser S, Wolfe W, Bangsberg D, Thior I, Gilbert P, Makhema J, et al. Barriers to antiretroviral adherence for patients living with HIV infection and AIDS in Botswana. J Acquir Immune Defic Syndr 1999. 2003 Nov 1; 34(3):281–8.

- Haberer J, Mellins C. Pediatric Adherence to HIV Antiretroviral Therapy. Curr HIV/AIDS Rep. 2009 Nov; 6(4):194–200. https://doi.org/10.1007/s11904-009-0026-8 PMID: 19849962
- Simoni JM, Amico KR, Pearson CR, Malow R. Strategies for promoting adherence to antiretroviral therapy: a review of the literature. Curr Infect Dis Rep. 2008 Nov; 10(6):515–21. https://doi.org/10.1007/ s11908-008-0083-y PMID: 18945394
- Gusdal AK, Obua C, Andualem T, Wahlstrom R, Tomson G, Peterson S, et al. Voices on adherence to ART in Ethiopia and Uganda: a matter of choice or simply not an option? AIDS Care. 2009 Nov; 21 (11):1381–7. https://doi.org/10.1080/09540120902883119 PMID: 20024714
- Nabukeera-Barungi N, Elyanu P, Asire B, Katureebe C, Lukabwe I, Namusoke E, et al. Adherence to antiretroviral therapy and retention in care for adolescents living with HIV from 10 districts in Uganda. BMC infectious diseases. 2015 Dec; 15(1):520.
- Bermudez L. G., Ssewamala F. M., Neilands T. B., Lu L., Jennings L., Nakigozi G., et al. (2018). Does economic strengthening improve viral suppression among adolescents living with HIV? Results from a cluster randomized trial in Uganda. *AIDS and Behavior*, 22(11), 3763–3772. https://doi.org/10.1007/ s10461-018-2173-7 PMID: 29846836
- Bermudez L. G., Jennings L., Ssewamala F. M., Nabunya P., Mellins C., & McKay M. (2016). Equity in adherence to antiretroviral therapy among economically vulnerable adolescents living with HIV in Uganda. *AIDS care*, 28(sup2), 83–91.
- Pettifor A., MacPhail C., Hughes J. P., Selin A., Wang J., Gómez-Olivé F. X., et al. (2016). The effect of a conditional cash transfer on HIV incidence in young women in rural South Africa (HPTN 068): a phase 3, randomised controlled trial. *The Lancet Global Health*, 4(12), e978–e988. https://doi.org/10.1016/ S2214-109X(16)30253-4 PMID: 27815148
- 24. Sherraden M. Assets and the poor: A new American welfare policy. 1991; New York: M.E. Sharpe.
- 25. Bhana A, Mellins CA, Petersen I, Alicea S, Myeza N, Holst H, et al. The VUKA family program: piloting a family-based psychosocial intervention to promote health and mental health among HIV infected early adolescents in South Africa. AIDS Care. 2014; 26(1):1–11. https://doi.org/10.1080/09540121.2013. 806770 PMID: 23767772
- Ssewamala FM, Byansi W, Bahar OS, Nabunya P, Neilands TB, Mellins C, et al. Suubi+Adherence study protocol: A family economic empowerment intervention addressing HIV treatment adherence for perinatally infected adolescents. Contemp Clin Trials Commun. 2019; 16:100463. <u>https://doi.org/10. 1016/j.conctc.2019.100463 PMID: 31872152</u>
- Han CK, Ssewamala FM, Wang JS. Family economic empowerment and mental health among AIDSaffected children living in AIDS-impacted communities: evidence from a randomised evaluation in southwestern Uganda. J Epidemiol Community Health. 2013; 67(3):225–30. <u>https://doi.org/10.1136/ jech-2012-201601 PMID: 23410851</u>
- Tang N., et al. 2007. A RealTime HIV-1 viral load assay for automated quantitation of HIV-1 RNA in genetically diverse group M subtypes A-H, group O and group N samples. J. Virol. Methods 146:236– 245 https://doi.org/10.1016/i.jviromet.2007.07.003 PMID: 17707519
- Jin J, Sklar GE, Oh VM, Li SC. Factors affecting therapeutic compliance: a review from the patient's perspective. Ther Clin Risk Manag. 2008; 4(1):269. https://doi.org/10.2147/tcrm.s1458 PMID: 18728716
- Williams PL, Storm D, Montepiedra G, Nichols S, Kammerer B, Sirois PA, et al. Predictors of adherence to antiretroviral medications in children and adolescents with HIV infection. Pediatrics. 2006; 118(6): e1745–57. https://doi.org/10.1542/peds.2006-0493 PMID: 17101712
- Spiekerman CF, Lin DY. Marginal Regression Models for Multivariate Failure Time Data, Journal of the American Statistical Association. 1998; 93:443, 1164–1175
- Xue X, Xie X, Gunter M, Rohan TE, Wassertheil-Smoller S, Ho GY, et al. Testing the proportional hazards assumption in case-cohort analysis. BMC Med Res Methodol. 2013; 13:88. <u>https://doi.org/10. 1186/1471-2288-13-88</u> PMID: 23834739
- 33. Collett D. Modelling survival data in medical research. London: Chapman & Hall, 1994.
- **34.** Grambsch P. M., and Therneau T. M. 1994. Proportional hazards tests and diagnostics based on weighted residuals. Biometrika 81: 515–526.
- AIDSinfo. Guidelines for the Use of Antiretroviral Agents in HIV-1-Infected Adults and Adolescents. (October 25, 2018).
- Mills EJ, Nachega JB, Buchan I, Orbinski J, Attaran A, Singh S, et al. Adherence to antiretroviral therapy in sub-Saharan Africa and North America: a meta-analysis. JAMA. 2006; 296(6):679–90. <u>https://doi.org/10.1001/jama.296.6.679</u> PMID: 16896111
- Ross-Degnan D, Pierre-Jacques M, Zhang F, Tadeg H, Gitau L, Ntaganira J, et al. Measuring adherence to antiretroviral treatment in resource-poor settings: the clinical validity of key indicators. BMC Health Serv Res. 2010; 10:42. https://doi.org/10.1186/1472-6963-10-42 PMID: 20170478

- Chalker JC, Andualem T, Gitau LN, Ntaganira J, Obua C, Tadeg H, et al. Measuring adherence to antiretroviral treatment in resource-poor settings: the feasibility of collecting routine data for key indicators. BMC Health Serv Res. 2010; 10:43. https://doi.org/10.1186/1472-6963-10-43 PMID: 20170479
- Cluver LD, Orkin FM, Campeau L, Toska E, Webb D, Carlqvist A, et al. Improving lives by accelerating progress towards the UN Sustainable Development Goals for adolescents living with HIV: a prospective cohort study. The Lancet Child & Adolescent Health. 2019; 3(4):245–54.
- 40. Vriesendorp R, Cohen A, Kristanto P, Vrijens B, Rakesh P, Anand B, et al. Adherence to HAART therapy measured by electronic monitoring in newly diagnosed HIV patients in Botswana. Eur J Clin Pharmacol. 2007; 63(12):1115–21. https://doi.org/10.1007/s00228-007-0369-2 PMID: 17882408
- de Silva TI, Peng Y, Leligdowicz A, Zaidi I, Li L, Griffin H, et al. Correlates of T-cell-mediated viral control and phenotype of CD8(+) T cells in HIV-2, a naturally contained human retroviral infection. Blood 2013; 121:4330–4339. https://doi.org/10.1182/blood-2012-12-472787 PMID: 23558015
- Hamers RL, Wallis CL, Kityo C, Siwale M, Mandaliya K, Conradie F, et al. HIV-1 drug resistance in antiretroviral-naive individuals in sub-Saharan Africa after rollout of antiretroviral therapy: a multicentre observational study. The Lancet Infectious Diseases. 2011; 11(10):750–9. https://doi.org/10.1016/ S1473-3099(11)70149-9 PMID: 21802367
- Calmy A, Ford N, Hirschel B, Reynolds SJ, Lynen L, et al. 2007. HIV viral load monitoring in resourcelimited regions: optional or necessary?Clin. Infect. Dis. 44:128–20. <u>https://doi.org/10.1086/510073</u> PMID: 17143828
- 44. Panel on Antiretroviral Guidelines for Adults and Adolescents. Guidelines for the Use of Antiretroviral Agents in Adults and Adolescents Living with HIV. Department of Health and Human Services. Available at http://www.aidsinfo.nih.gov/ContentFiles/AdultandAdolescentGL.pdf.
- Lecher S, Ellenberger D, Kim et al. Scale-up of HIV viral load monitoring—seven sub-Saharan African countries. MMWR Morb Mortal Wkly Rep 2015; 64:1287–90. <u>https://doi.org/10.15585/mmwr.</u> mm6446a3 PMID: 26605986
- Roberts T, Cohn J, Bonner K, Hargreaves S. Scale-up of Routine Viral Load Testing in Resource-Poor Settings: Current and Future Implementation Challenges. Clin Infect Dis. 2016; 62(8):1043–8. <u>https:// doi.org/10.1093/cid/ciw001 PMID: 26743094</u>
- **47.** Kalichman SC, Washington C, Grebler T et al. Medication adherence and health outcomes of people living with HIV who are food insecure and prescribed antiretrovirals that should be taken with food. Infect Dis Ther 2015; 4: 79–91.
- Kalichman SC, Washington C, Grebler T et al. Treatment outcomes among people living with HIV who are food insecure and prescribed antiretrovirals taken with food. J Prim Care Community Health 2015; 6: 35–40. https://doi.org/10.1177/2150131914549055 PMID: 25201921
- 49. Weiser SD, Palar K, Frongillo EA et al. Longitudinal assessment of associations between food insecurity, antiretroviral adherence and HIV treatment outcomes in rural Uganda. AIDS 2014; 28: 115–120. https://doi.org/10.1097/01.aids.0000433238.93986.35 PMID: 23939234
- 50. Kivumbi A, Byansi W, Ssewamala FM., Nabunya P, Damulira C, Namatovu P. Utilizing a family-based economic strengthening intervention to improve mental health wellbeing among female adolescent orphans in Uganda. Child and Adolescent Psychiatry and Mental Health, 2019; 13(1), 14.
- Bova CA, Fennie KP, Knafl GJ, Dieckhaus KD, Watrous E, Williams AB. Use of electronic monitoring devices to measure antiretroviral adherence: practical considerations. AIDS Behav. 2005; 9(1):103–10. https://doi.org/10.1007/s10461-005-1685-0 PMID: 15812617
- Li JZ, Etemad B, Ahmed H, Aga E, Bosch RJ, Mellors JW, et al. The size of the expressed HIV reservoir predicts timing of viral rebound after treatment interruption. AIDS. 2016; 30(3):343–53. https://doi.org/ 10.1097/QAD.00000000000953 PMID: 26588174
- Cohen MS, Chen YQ, McCauley M, et al. Antiretroviral therapy for the prevention of HIV-1 transmission. N Engl J Med. 2016; 375:830–9 https://doi.org/10.1056/NEJMoa1600693 PMID: 27424812