



Article The Importance of Physical Activity to Augment Mood during COVID-19 Lockdown

Curtis Fennell^{1,*}, Thomas Eremus¹, Moisés Grimaldi Puyana² and Borja Sañudo²

- Exercise and Nutrition Science Program, University of Montevallo, Montevallo, AL 35115, USA; teremus@forum.montevallo.edu
- ² Department of Physical Education and Sport, Universidad de Sevilla, 41013 Seville, Spain; mgrimaldi@us.es (M.G.P.); bsancor@us.es (B.S.)
- * Correspondence: Cfennell@montevallo.edu

Abstract: The purpose of this study was to assess the effect of COVID-19 lockdown on mood and objective physical activity. A sample of 78 college students in Spain completed an assessment of mood using the valid Profile of Mood State (POMS) questionnaire and had their physical activity tracked objectively using a validated wrist-worn accelerometer (Xiaomi Mi Band 2) for one week before being under COVID-19 lockdown (T1) and for one week during COVID-19 lockdown (T2). Paired samples t-tests revealed significantly greater (p = 0.027) POMS Total Mood Disturbance (TMD) Score T2 (mean \pm SD) (22.6 \pm 28.0) compared to T1 (17.7 \pm 22.6) (lower score represents better mood) and significantly lower ($p \le 0.001$) POMS Vigor Score T2 (14.1 \pm 5.0) compared to T1 (18.2 ± 4.5) (lower vigor score represents lower mental and physical energy levels). Additionally, Total Objective Steps was significantly less ($p \le 0.001$) IT2 (15,841.9 \pm 17,253.2 steps) compared to T1 ($64,607.0 \pm 50,525.2$ steps). Regression analyses demonstrated significant negative relationships of Total Objective Steps and POMS Depression (p = 0.014, Beta = -0.277, t = -2.511), POMS Anger (p = 0.040, Beta = -0.233, t = -2.091), and POMS TMD (p = 0.007, Beta = -0.302, t = -2.754) T2. The regressions also revealed a significant positive relationship (p = 0.012, Beta = 0.283, t = 2.57) of Total Objective Steps and POMS Vigor T2. These data suggest that being in a lockdown due to a pandemic may have negative physical and mental health-related consequences and that engaging in physical activity may reduce these deleterious mental health-related consequences during lockdowns and quarantines.

Keywords: COVID-19; mental health; physical health; POMS

1. Introduction

During the recent global pandemic, the World Health Organization (WHO) advised a worldwide lockdown to minimize the spread of the coronavirus (COVID-19). Spain imposed a lockdown on 14 March 2020; thus, its citizens were forced to stay lockdown at home except for "essential tasks" (e.g., grocery shopping, buying medication, assisting the sick or disabled, etc.). Consequently, indoor and outdoor commercial and municipal activities were suspended, including access to fitness facilities, parks, sidewalks, etc. [1–7].

Being in a lockdown environment (e.g., mandate to reduce time outside of home to slow down the spread of the infection) due to a lockdown may alter the activities in which individuals participate each day due to rapid changes in work and social environments, which may have a large impact on behavior and mood [8,9]. Research on the impact of COVID-19 lockdown and quarantine on mood found this resulted in negative psychological effects [10–13]. Activities that may have changed due to decreased time away from home include decreased time engaging in physical activity and increased sedentary activity time [1]. These activities have been independently shown to affect mood state, as sedentary behavior is negatively associated with mood and physical activity is positively associated with mood [14–22]. During the COVID-19 lockdown, previous studies have shown that



Citation: Fennell, C.; Eremus, T.; Puyana, M.G.; Sañudo, B. The Importance of Physical Activity to Augment Mood during COVID-19 Lockdown. *Int. J. Environ. Res. Public Health* **2022**, *19*, 1270. https:// doi.org/10.3390/ijerph19031270

Academic Editor: Paul B. Tchounwou

Received: 28 December 2021 Accepted: 21 January 2022 Published: 24 January 2022

Publisher's Note: MDPI stays neutral with regard to jurisdictional claims in published maps and institutional affiliations.



Copyright: © 2022 by the authors. Licensee MDPI, Basel, Switzerland. This article is an open access article distributed under the terms and conditions of the Creative Commons Attribution (CC BY) license (https:// creativecommons.org/licenses/by/ 4.0/). sedentary activity has increased [1,2] whilst physical activity decreased [1,2,4–7,23]. Therefore, mood could also be decreased due to the lockdown because of decreased physical activity; but this has yet to be fully explored.

Prior to the COVID-19 pandemic, there was already a global concern regarding the high rates of anger, depression, suicide, etc. [24]. During the pandemic, studies have confirmed significant mood disturbances such as elevated tension, depression, anger, confusion, fatigue, and reduced vigor [25–28], especially those aged \leq 25 years [26]. A large percentage of the population have experienced difficult emotional adjustments due to extended periods of confinement, deaths, and increased social adversity that may lead to depression, low mood, irritability, stress, etc., during lockdowns [28]. Since physical activity enhances mood and sedentary behavior decreases mood, having less access to physical activity options (e.g., parks, fitness facilities, exercise equipment, etc.) during lockdown, could lead to decreased mood [6]. The lockdown is put in place to keep individuals healthy. However, if the lockdown is contributing to individuals engaging in less mood- and healthenhancing activities, including physical activity, then the detriments to health elicited by the lockdown may be more deleterious to health than the benefits of the lockdown. Additionally, cessation of physical activity may incur metabolic/cardiovascular disturbances that promote obesity, impaired insulin sensitivity, and lipid metabolism [29]. Sedentary behavior and lack of physical activity associated deaths are increasing in adults [30,31]. Because there was a change in lifestyle due to the COVID-19 pandemic, and healthy activities are crucial to preventing disease, it is useful to study how the COVID-19 lockdown affected individual's health-related lifestyle choices (e.g., physical activity) and mental health parameters (e.g., mood) [32].

Therefore, the purpose of this research was to assess the effect of the COVID-19 pandemic lockdown on objectively measured physical activity and subjectively measured mood and to assess the relationship of mood and physical activity during COVID-19 lockdown in college-aged students in Spain. Due to the population having to spend greater time at home and having less access to fitness facilities, sidewalks, parks, etc. during the lockdown, our hypotheses were as follows: Hypothesis 1 (H1): the COVID-19 pandemic lockdown would result in decreased objective physical activity; Hypothesis 2 (H2): the lockdown would result in decreased mood; Hypothesis 3 (H3): objective physical activity would predict increased mood (i.e., positive association with mood); Hypothesis 4 (H4): objective physical activity would negatively predict depression (i.e., inversely associated with depression).

2. Materials and Methods

2.1. Participants

This study was conducted at the University of Sevilla in Spain. For data collection, participants were recruited prior to the COVID-19 lockdown. Recruitment was done by distributing an invitation through administrative channels and snowball sampling through social media to about 5000 students from five universities in Spain. Participants were college students in Seville, Spain who were 18–36 years old. The study was conducted according to the Declaration of Helsinki, was approved by the University of Sevilla ethical committee, and all participants signed the informed consent. The protocol code for the study was 319-N-19 and the date of approval was 7 February 2019.

2.2. Protocol

There were two phases of this study. Phase 1 was conducted throughout a single week prior to the COVID-19 lockdown (T1) in February 2020. On day 1 of phase 1, participants were given a validated physical activity monitor to wear on their wrist for one week. The participants were instructed to wear the wristband as much as possible throughout the day except when he or she was submerged in water or taking a shower. Participants who did not wear the accelerometer for at least 10 h during waking time each day were removed from the study. Data from the wristband accelerometer were automatically uploaded to a computer database for collection that only the researchers could view. At the end of the week, participants completed a virtual survey of their mood from the previous week.

Phase 2 was conducted throughout a single week during the COVID-19 lockdown (T2), in March and April 2020. Here, participants repeated the protocol in phase 1. Researchers contacted participants to ensure that their wristband accelerometers were working correctly and assisted the participants in completing the questionnaire remotely after the last day of the week. Data were collected once again after completion.

2.3. Measurements

The data collected included, sex, age, education, occupation, steps (physical activity), and mood. To assess objective physical activity, a wristband accelerometer that has been reported as valid and reliable for the purposes of measuring heart rate, number of steps, and distance [33,34] was utilized. Participants wore the Xiaomi Mi Band 2 wrist-worn accelerometer (Beijing, China) which objectively measures the number of steps moved each day. Steps recorded from the Xiaomi Mi Band 2 was used to assess objective physical activity. To assess mood, the Profile of Mood States (POMS) [35] questionnaire was used. The POMS is a self-report questionnaire that assesses how the individual has been feeling the past week, including the current day. It consists of 58 items on a 5-point Likert scale from 0 (not at all) to 4 (extremely). The items are grouped into six subscales: Depression (15 items, range 0–60), Fatigue (7 items, range 0–28), Tension (9 items, range 0–36), Confusion (7 items, range 0–28), Anger (12 items, range 0–48), and Vigor (8 items, range 0–32). The test also provides a Total Mood Disturbance (TMD) score, which is a summary of positive mood from adding subscales, and subtracting vigor (range 0–200). Higher scores for the TMD indicate a greater mood disturbance. The Cronbach-alpha reliability for the POMS was reported at 0.63 to 0.96. The total score for each scale was used as an outcome measure.

2.4. Statistical Analysis

Data were reported as means (±standard deviations) for continuous variables or percentages for categorical variables. To examine physical activity and mood differences induced by the lockdown, comparisons among T1 and T2 time-points were assessed using paired samples *t*-tests. To investigate the associations between physical activity and mood states, multiple linear regressions were conducted accounting for other covariates (e.g., sex, weight, and age). A *p*-value of ≤ 0.05 was deemed statistically significant. Statistical analyses were performed using IBM SPSS Statistics for Windows (Version 24.0, IBM Corp., Armonk, NY, USA).

3. Results

Of the 5000 students contacted for participation in the study, a total of 754 were willing to participate. Participants were excluded if they did not complete the baseline questionnaire, refused to participate in the study, refused to wear the accelerometer for at least 10 h per day, had a health problem that negatively impacted participation in physical activity (e.g., orthopedic injury), or used any medication that could affect mood (e.g., antidepressants, opioids, etc.) Due to this criteria, 119 students were assessed at baseline (65% males) and 78 valid surveys and accelerometer data were collected due to participant drop-out and incomplete data (e.g., did not wear the accelerometer for at least 10 h during waking time each day). Therefore, the sample size amounted to 78 participants, ages 18–36 years old. Participant characteristics are presented in Table 1. Results are reported as (mean \pm SD).

Characteristic	Ν	%
Male	52 (22.2 \pm 3.4 years old)	66.7
Female	26 (22.9 \pm 2.5 years old)	33.3
Class	1 sophomore	1.2
	69 juniors	88.5
	8 seniors	10.2
Professional Status	30 employed	38.5
	48 unemployed	61.5

Table 1. Participant Characteristics (*n* = 78).

3.1. Pre-Lockdown to During-Lockdown Differences

Table 2 includes the results of the paired samples *t*-tests. Participants exhibited significantly greater (p = 0.027) POMS TMD lockdownT2 (22.6 ± 28.0) compared to T1 (17.7 ± 22.6) (Figure 1). Additionally, participants demonstrated significantly less ($p \le 0.001$) POMS Vigor T2 (14.1 ± 5.0) compared to T1 (18.2 ± 4.5) (Figure 2). The total objectively measured steps per week was significantly less ($p \le 0.001$) T2 (15,841.9 ± 17,253.2 steps) compared to T1 (64,607.0 ± 50,525.2 steps) (Figure 3). There were no significant differences (p > 0.05) for any other of the POMS variables from T1 to T2.

Table 2. T1 (pre) to T2 (during) measurements of the POMS questionnaire and objectively measured steps per week.

Variables	t-Value	<i>p</i> -Value
Tension	0.197	0.845
Depression	1.376	0.173
Anger	0.621	0.536
Vigour	-7.455	≤ 0.001
Fatigue	-0.874	0.385
Confusion	-0.197	0.844
Total Mood Disturbance	2.255	0.027
Steps/wk	-8.259	≤ 0.001

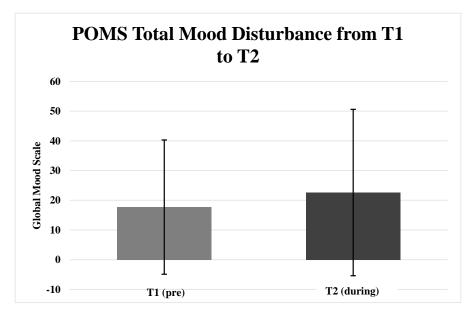


Figure 1. This figure illustrates the complete measure of mood measured by the POMS of participants one week before (T1) and one week during (T2).

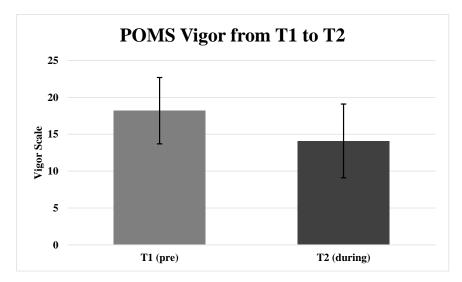


Figure 2. This figure depicts the energy levels (vigor) measured by the POMS in participants for one week before (T1) and one week during (T2).

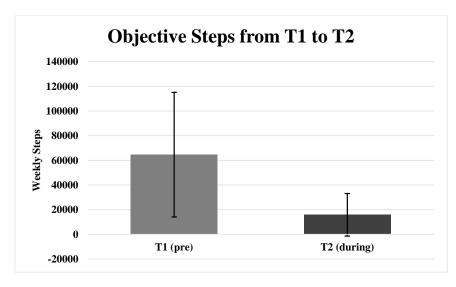


Figure 3. This illustration depicts the total objectively-measured steps for one week before (T1) and one week during (T2).

3.2. Associations of Variables

Table 3 includes the results of the regression analyses. There was a significant negative relationship (p = 0.014, Beta = -0.277, t = -2.511) of Total Steps and POMS Depression T2. In other words, as physical activity increased, depression decreased during lockdown. There was a significant negative relationship (p = 0.040, Beta = -0.233, t = -2.091) of Total Steps and POMS Anger T2. In other words, as physical activity increased, anger decreased during lockdown. Furthermore, there was a significant positive relationship (p = 0.012, Beta = 0.283, t = 2.57) of Total Objective Steps and POMS Vigor T2. In other words, as physical activity increased, energy levels also increased during lockdown. Last, the data revealed a significant negative relationship (p = 0.007, Beta = -0.302, t = -2.754) of Total Steps and POMS TMD T2. A low score on the TMD measure for the POMS displays a good overall mood and a high score represents a poor overall mood. Therefore, these results reveal that, as physical activity increased, mood increased during lockdown. There were no relationships (p > 0.05) of Total Steps with any other of the POMS variables at both T1 and T2.

Variables	Adjusted R ²	Beta	<i>t</i> -Value	<i>p</i> -Value
T1 Tension	-0.010	0.055	0.481	0.632
T2 Tension	0.024	-0.0192	-1.707	0.092
T1 Depression	-0.013	0.001	0.007	0.994
T2 Depression	0.064	-0.277	-2.511	0.014
T1 Anger	-0.001	-0.111	-0.971	0.334
T2 Anger	0.042	-0.233	-2.091	0.040
T1 Vigor	-0.010	0.053	0.463	0.644
T2 Vigor	0.068	0.283	2.570	0.012
T1 Fatigue	-0.012	-0.032	-0.277	0.782
T2 Fatigue	0.033	-0.213	-1.901	0.061
T1 Confusion	-0.013	-0.021	-0.179	0.858
T2 Confusion	0.021	-1.84	-1.629	0.108
T1 TMD	0.044	-0.035	-0.302	0.764
T2 TMD	0.079	-0.302	-2.754	0.007

Table 3. Associations between Profile of Mood State and Objective Physical Activity pre- and during Lockdown.

4. Discussion

The results indicate that, during lockdown due to the COVID-19 pandemic, participants' mood and physical and mental energy decreased compared with pre-lockdown. Additionally, participants decreased their objectively assessed physical activity (i.e., number of steps) by an average of 75% during lockdown compared with pre-lockdown. Moreover, this investigation demonstrated negative associations of physical activity with depression and anger during lockdown and positive associations of physical activity with energy and mood during lockdown. This study emphasizes the importance of engaging in physical activity during pandemic lockdowns.

The decrease in physical activity during the COVID-19 pandemic demonstrated in the current study was in line with our first hypothesis (H1) and agreed with previous investigations [1,4,9,32,36–42]. The systematic review by Stockwell, et al., (2021), utilized 45 articles that assessed physical activity during COVID-19 in healthy adults, to conclude that all the studies reported total physical activity to decrease during COVID-19 [37]. Upon further research, two additional studies were identified that resulted in some subjects who increased their physical activity during COVID-19 [41,42]. However, Anyan, et al., (2020) separated the sample into reduced, unchanged, and increased physical activity groups; therefore, due to individual variation, there were a few subjects who increased their physical activity [41]. Furthermore, Peterson (2021) found no significant changes in physical activity over 8 weeks of COVID-19; however, of the four time points measured, time point three had the lowest proportion of the population classified as participating in sufficient physical activity [42]. Two studies found a decrease in participants physical activity only in the most active groups, whereas the moderate- and low-active groups increased their overall physical activity [2,6]. Overall, the current investigation agrees with most previous studies that, in healthy adults, during the COVID-19 lockdown, there was a reduction in overall physical activity [1,4,9,32,36-42]. The present investigation is important to add to the body of literature on this topic because, of the 66 total studies cited in the systematic review by Stockwell, et al., (2021), only four utilized objective measures of physical activity [1,38–40]. Therefore, objective measures of physical activity are warranted to reduce errors of subjective assessments such as user bias and difficulty with recall [43-45].

The present and previous investigations demonstrating that physical activity is reduced during COVID-19 lockdown does not come without potential detriments to health. There is extensive evidence that regularly engaging in physical activity elicits many benefits to physical health [17–20,29,30,46,47], mood, mental and physical energy and reduces negative mental health [48-50]. Additionally, physical inactivity is associated with an increase of developing cardiometabolic diseases, cancer, and premature mortality [51–53], while there is also a 32% increased risk of hospitalization from COVID-19 [54]. Moderate-intensity physical activity has acute benefits on immune function and inflammation that can help reduce the severity of COVID-19 outcomes and be protective to those with comorbidities [55,56]. Recently, Sallis, et al., 2021 assessed 48,440 COVID-19 patients' subjective physical activity prior to being diagnosed with the virus to find those who met the physical activity guidelines were 70% less likely to be hospitalized and about 80% less likely to die [53]. Because the sample in the current investigation displayed a large decrease in objectively measured steps during lockdown, this could lead to a reduction in individual's physical and mental health, and place someone at higher risk to suffer consequences from the COVID-19 virus.

In agreement with our second hypothesis (H2), this study revealed that the sample decreased mood during the lockdown in place due to the COVID-19 pandemic. In addition, the results demonstrated that participants had decreased energy during lockdown. We also hypothesized physical activity would predict increased mood (H3) and be inversely associated with depression (H4), which were both supported by the data. The regression analyses results indicated that during lockdown, physical activity predicted increased energy, decreased depression, decreased anger, and increased overall mood. Again, this highlights the importance of engaging in physical activity to prevent a decrease and mood and enhance individual's mood when it is decreased during lockdown. Previous studies that assessed the effect of COVID-19 lockdown on mood parameters showed the lockdown led to negative psychological effects, such as decreased energy [42], increased depression [6,32,37,38,52] and decreased overall mood [6,10-12,36,41,42], which are in agreement with the present investigation. Furthermore, research has shown that the COVID-19 pandemic has elicited a cascade of negative psychological and behavioral effects that have been further exacerbated by personality traits, alexithymia, and resilience [25,57]. For example, Clemente-Suárez, (2020) demonstrated that, during the pandemic, a wide array of negative thoughts and emotions may be experienced, such as depression, anxiety, delirium, psychosis, sadness, fear, uncertainty, and even suicidality due the psychological and psychosocial stressors/triggers of the pandemic and being in isolation, which may be pronounced in individuals who present mental pathologies prior to the pandemic [25]. In addition to these negative wellbeing symptoms, research has also shown that decreased mood during the lockdown was associated with a poorer diet, suggesting emotional eating to occur [4,58,59].

An interesting point of the current research is we demonstrated physical activity predicted improving mental health. This was shown by the regressions, which showed a positive relationship between physical activity and energy and physical activity and mood during lockdown, while a negative relationship was found with physical activity and depression and physical activity and anger during lockdown. These findings are not surprising as they are consistent with recent research that shows that, during the COVID-19 lockdown, physical activity was associated with lower mental health problems [5,6,41,42,59,60] and reductions in levels of anxiety and depression [42]. Likewise, Anyan, et al., (2020) demonstrated that subjects who reduced physical activity during the COVID-19 lockdown had the highest levels of depression and those who increased physical activity reported the lowest levels of depression [41]. Additionally, Meyer, et al., (2020) showed associations between reduction in physical activity with higher negative mental health, lower positive mental health, and more severe anxiety and depressive symptoms during COVID-19 lockdown [6]. Moreover, López-Bueno, et al., (2020), demonstrated that those who adhered to physical activity guidelines during COVID-19 were associated

with lower perceived anxiety and lower perceived worse mood [5]. Furthermore, Brand, et al., (2020), measured subjective well-being and exercise frequency to find those who exercised during the pandemic experienced better mood and those who reduced their exercise frequency during the pandemic reported the worst mood [60]. Overall, there is overwhelming evidence suggesting that engaging in physical activity during times of lockdown is drastically important to prevent decreases in mood and to enhance mood.

5. Limitations and Future Research

Although this is a novel study that assessed objective physical activity and subjective mood before and during the COVID-19 lockdown in college students in Spain, it is not without limitations. This study is limited to a small sample size of 78 college students at the University of Sevilla in Spain. Additionally, this was a non-experimental study, and therefore causal inference cannot be made. In other words, we cannot assume that the COVID-19 lockdown caused the reduced physical activity and mood during the lockdown. Therefore, future studies should incorporate large sample sizes that include all ages of individuals in differing communities and cultures to encompass the effect of lockdown and quarantine on objective physical activity and mood. Additionally, experimental studies should be conducted to assess the effect of lockdown on individuals' physical activity and mood.

6. Conclusions

In summary, this investigation compared objective physical activity (i.e., steps) and subjective mood parameters for one week pre-lockdown and one week during lockdown from the COVID-19 pandemic. The lockdown resulted in lower mood and energy, while objectively measured steps were less. Regression analyses revealed physical activity predicted lower depression, lower anger, increased energy, and increased mood during lockdown. This study suggests the importance of participating in physical activity during lockdown because of the physical and mental benefits associated with engaging in regular physical activity. In conclusion, this study can be used to advise the development of policies and guidelines that aim at promoting physical activity through public health awareness messages about the importance to engage in regular physical activity to improve healthrelated variables and prevent decreases in mood and energy while individuals are under a lockdown or quarantine mandate.

Author Contributions: All authors contributed to this manuscript. The individual contributions are presented below: Data curation, C.F.; Formal analysis, C.F.; Investigation, C.F., M.G.P. and B.S.; Methodology, M.G.P. and B.S.; Resources, T.E. and B.S.; Validation, C.F.; Writing—original draft, C.F.; Writing—review and editing, C.F., T.E., M.G.P. and B.S. All authors have read and agreed to the published version of the manuscript.

Funding: This research was not funded.

Institutional Review Board Statement: The study was conducted in accordance with the Declaration of Helsinki and approved by the Institutional Review Board of The Universidad de Sevilla (protocol code 319-N-19) and was approved on 7 February 2019.

Informed Consent Statement: Informed consent was obtained from all subjects involved in the study.

Data Availability Statement: The data is located on the primary investigators computers that are protected by password entry.

Conflicts of Interest: The authors declare no conflict of interest.

References

- 1. Sañudo, B.; Fennell, C.; Sánchez-Oliver, A.J. Objectively-Assessed Physical Activity, Sedentary Behavior, Smartphone Use, and Sleep Patterns Pre- and during-COVID-19 Quarantine in Young Adults from Spain. *Sustainability* **2020**, *12*, 5890. [CrossRef]
- 2. Barkley, J.E.; Lepp, A.; Glickman, E.; Farnell, G.B.; Wiet, R.; Dowdell, B. The Acute Effects of the COVID-19 Pandemic on Physical Activity and Sedentary Behavior in University Students and Employees. *Int. J. Exerc. Sci.* **2020**, *13*, 1326–1339. [PubMed]
- 3. Lee, S.A.; Ju, Y.J.; Lee, J.E.; Hyun, I.S.; Nam, J.Y.; Han, K.-T.; Park, E.-C. The Relationship between Sports Facility Accessibility and Physical Activity among Korean Adults. *BMC Pub. Health* **2016**, *16*, 893. [CrossRef]
- Ammar, A.; Brach, M.; Trabelsi, K.; Chtourou, H.; Boukhris, O.; Masmoudi, L.; Bouaziz, B.; Bentlage, E.; How, D.; Ahmed, M.; et al. Effects of COVID-19 Home Confinement on Eating Behaviour and Physical Activity: Results of the ECLB-COVID19 International Online Survey. *Nutrients* 2020, *12*, 1583. [CrossRef]
- López-Bueno, R.; Calatayud, J.; Ezzatvar, Y.; Casajús, J.A.; Smith, L.; Andersen, L.L.; López-Sánchez, G.F. Association between Current Physical Activity and Current Perceived Anxiety and Mood in the Initial Phase of COVID-19 Confinement. *Front. Psychol.* 2020, 11, 729. [CrossRef]
- Meyer, J.; McDowell, C.; Lansing, J.; Brower, C.; Smith, L.; Tully, M.; Herring, M. Changes in Physical Activity and Sedentary Behavior in Response to COVID-19 and Their Associations with Mental Health in 3052 US Adults. *Int. J. Environ. Res. Public Health* 2020, 17, 6469. [CrossRef]
- Stanton, R.; To, Q.G.; Khalesi, S.; Williams, S.L.; Alley, S.J.; Thwaite, T.L.; Fenning, A.S.; Vandelanotte, C. Depression, Anxiety and Stress during COVID-19: Associations with Changes in Physical Activity, Sleep, Tobacco and Alcohol Use in Australian Adults. *Int. J. Environ. Res. Public Health* 2020, 17, 4065. [CrossRef]
- 8. Murray, G.; Gottlieb, J.; Swartz, H.A. Maintaining Daily Routines to Stabilize Mood: Theory, Data, and Potential Intervention for Circadian Consequences of COVID-19. *Can. J. Psychiatry* **2020**, *66*, 9–13. [CrossRef]
- Sonza, A.; Sá-Caputo, D.; Sartorio, A.; Tamini, S.; Seixas, A.; Sañudo, B.; Süßenbach, J.; Provenza, M.; Xavier, V.; Taiar, R.; et al. COVID-19 Lockdown and the Behavior Change on Physical Exercise, Pain and Psychological Well-Being: An International Multicentric Study. *Int. J. Environ. Res. Public Health* 2021, 18, 3810. [CrossRef]
- 10. Brooks, S.K.; Webster, R.; Smith, L.; Woodland, L.; Wessely, S.; Greenberg, N. The Psychological Impact of Quarantine and How to Reduce It: Rapid Review of the Evidence. *Lancet* 2020, 395, 912–920. [CrossRef]
- Lai, J.; Ma, S.; Wang, Y.; Cai, Z.; Hu, J.; Wei, N.; Wu, J.; Du, H.; Chen, T.; Li, R.; et al. Factors Associated with Mental Health Outcomes among Health Care Workers Exposed to Coronavirus Disease 2019. *JAMA Netw. Open* 2020, *3*, e203976. [CrossRef] [PubMed]
- Wang, C.; Pan, R.; Wan, X.; Tan, Y.; Xu, L.; Ho, C.; Ho, R. Immediate Psychological Responses and Associated Factors during the Initial Stage of the 2019 Coronavirus Disease (COVID-19) Epidemic among the General Population in China. *Int. J. Environ. Res. Public Health* 2020, 17, 1729. [CrossRef] [PubMed]
- 13. Zhang, S.; Wang, Y.; Rauch, A.; Wei, F. Unprecedented Disruption of Lives and Work: Health, Distress and Life Satisfaction of Working Adults in China One Month into the COVID-19 Outbreak. *Psychiatry Res.* **2020**, *288*, 112958. [CrossRef] [PubMed]
- 14. DeMello, M.M.; Pinto, B.; Dunsiger, S.; Shook, R.; Burgess, S.; Hand, G.; Blair, S. Reciprocal Relationship between Sedentary Behavior and Mood in Young Adults over One-Year Duration. *Ment. Health Phys. Act.* **2017**, *14*, 157–162. [CrossRef]
- 15. Jiménez-Pavón, D.; Carbonell-Baeza, A.; Lavie, C.J. Physical Exercise as Therapy to Fight against the Mental and Physical Consequences of COVID-19 Quarantine: Special Focus in Older People. *Prog. Cardiovasc. Dis.* **2020**, *63*, 386–388. [CrossRef]
- 16. Lavie, C.J.; Ozemek, C.; Carbone, S.; Katzmarzyk, P.; Blair, S.N. Sedentary Behavior, Exercise, and Cardiovascular Health. *Circ. Res.* **2019**, *124*, 799–815. [CrossRef]
- Ozemek, C.; Laddu, D.R.; Lavie, C.J.; Claeys, H.; Kaminsky, L.A.; Ross, R.; Wisloff, U.; Arena, R.; Blair, S.N. An Update on the Role of Cardiorespiratory Fitness, Structured Exercise and Lifestyle Physical Activity in Preventing Cardiovascular Disease and Health Risk. *Prog. Cardiovasc. Dis.* 2018, 61, 484–490. [CrossRef]
- 18. Fletcher, G.F.; Landolfo, C.; Niebauer, J.; Ozemek, C.; Arena, R.; Lavie, C.J. Promoting Physical Activity and Exercise: JACC Health Promotion Series. *J. Am. Coll. Cardiol.* **2018**, *72*, 1622–1639. [CrossRef]
- 19. Kaminsky, L.A.; Arena, R.; Ellingsen, Ø.; Harber, M.P.; Myers, J.; Ozemek, C.; Ross, R. Cardiorespiratory Fitness and Cardiovascular Disease—The Past, Present, and Future. *Prog. Cardiovasc. Dis.* **2019**, *62*, 86–93. [CrossRef]
- Imboden, M.T.; Harber, M.P.; Whaley, M.H.; Finch, W.H.; Bishop, D.L.; Fleenor, B.S.; Kaminsky, L.A. The Association between the Change in Directly Measured Cardiorespiratory Fitness across Time and Mortality Risk. *Prog. Cardiovasc. Dis.* 2019, 62, 157–162. [CrossRef]
- Wang, Y.; Lee, D.C.; Brellenthin, A.G.; Sui, X.; Church, T.S.; Lavie, C.J.; Blair, S.N. Association of Muscular Strength and Incidence of Type 2 Diabetes. *Mayo Clin. Proc.* 2019, 94, 643–651. [CrossRef] [PubMed]
- Liu, Y.; Lee, D.C.; Li, Y.; Zhu, W.; Zhang, R.; Sui, X.; Lavie, C.J.; Blair, S.N. Associations of Resistance Exercise with Cardiovascular Disease Morbidity and Mortality. *Med. Sci. Sport Exerc.* 2019, *51*, 499–508. [CrossRef] [PubMed]
- 23. Tison, G.H.; Avram, R.; Kuhar, P.; Abreau, S.; Marcus, G.M.; Pletcher, M.J.; Olgin, J.E. Worldwide Effect of COVID-19 on Physical Activity: A Descriptive Study. *Ann. Intern. Med.* **2020**, *173*, 767–770. [CrossRef] [PubMed]
- 24. Get the Facts—National Network of Depression Centers. Available online: https://nndc.org/facts/?gclid=CjwKCAjw9 5yJBhAgEiwAmRrutJh5ChYPaHQliIaJ2rITui3FNnb9UssEwe5pzjF2pLh_PLNELUMjchoCtF8QAvD_BwE (accessed on 27 December 2021).

- 25. Clemente-Suárez, V.J.; Dalamitros, A.A.; Beltran-Velasco, A.I.; Mieglo-Ayuso, J.; Tornero-Aguilera, J.F. Social and psychophysiological consequences of the COVID-19 pandemic: An extensive literature review. J. Front. Psychol. 2020, 11, 3077. [CrossRef]
- 26. Terry, P.C.; Parsons-Smith, R.L.; Terry, V. Mood responses associated with COVID-19 Restrictions. J. Front. Psychol. 2020, 11, 3090. [CrossRef]
- Li, S.; Wan, Y.; Xue, J.; Zhao, N.; Zhu, T. The impact of COVID-19 epidemic declaration on psychological consequences: A study on active Weibo users. *Int. J. Environ. Res. Public Health* 2020, 17, 2032. [CrossRef]
- Ammar, A.; Trabelsi, K.; Brach, M.; Chtourou, H.; Boukhris, O.; Masmoudi, L.; Bouaziz, B.; Bentlage, E.; How, D.; Ahmed, M.; et al. Effects of home confinement on mental health and lifestyle behaviours during the COVID-19 outbreak: Insight from the "ECLB-COVID19" multi countries survey. *Biol. Sport* 2021, 38, 9–21. [CrossRef]
- 29. Booth, F.W.; Roberts, C.K.; Laye, M.J. Lack of Exercise Is a Major Cause of Chronic Diseases. Comp. Phys. 2012, 2, 1143–1211.
- Park, J.H.; Moon, J.H.; Kim, H.J.; Kong, M.H.; Oh, Y.H. Sedentary Lifestyle: Overview of Updated Evidence of Potential Health Risks. Korean J. Fam. Med. 2020, 41, 365–373. [CrossRef]
- Warren, T.Y.; Barry, V.; Hooker, S.P.; Sui, X.; Church, T.S.; Blair, S.N. Sedentary Behaviors Increase Risk of Cardiovascular Disease Mortality in Men. *Med. Sci. Sport Exerc.* 2010, 42, 879. [CrossRef]
- 32. Al-Musharaf, S.; Aljuraiban, G.; Bogis, R.; Alnafisah, R.; Aldhwayan, M.; Tahrani, A. Lifestyle Changes Associated with COVID-19 Quarantine among Young Saudi Women: A Prospective Study. *PLoS ONE* **2021**, *16*, e0250625. [CrossRef] [PubMed]
- Xie, J.; Wen, D.; Liang, L.; Jia, Y.; Gao, L.; Lei, J. Evaluating the Validity of Current Mainstream Wearable Devices in Fitness Tracking under Various Physical Activities: Comparative Study. *JMIR MHealth UHealth* 2018, 6, e9754. [CrossRef] [PubMed]
- Degroote, L.; Hamerlinck, G.; Poels, K.; Maher, C.; Crombez, G.; De Bourdeaudhuij, I.; Vandendriessche, A.; Curtis, R.G.; DeSmet, A. Low-Cost Consumer-Based Trackers to Measure Physical Activity and Sleep Duration among Adults in Free-Living Conditions: Validation Study. JMIR MHealth UHealth 2020, 8, e16674. [CrossRef] [PubMed]
- 35. McNair, D.M.; Lorr, M.; Droppleman, L.F. *Profile of Mood States Questionnaire*; EDITS Educational and Industrial Testing Service: San Diego, CA, USA, 1981; pp. 4–13.
- Puccinelli, P.J.; Taline, C.S.; Seffrin, A.; Lira, C.; Vancini, R.L.; Knechtle, B.; Nikolaidis, P.T.; Andrade, M.S. Physical Activity Levels and Mental Health during the COVID-19 Pandemic: Preliminary Results of a Comparative Study between Convenience Samples from Brazil and Switzerland. *Medicina* 2021, 57, 48. [CrossRef] [PubMed]
- Stockwell, S.; Trott, M.; Tully, M.; Shin, J.; Barnett, Y.; Butler, L.; McDermott, D.; Schuch, F.; Smith, L. Changes in Physical Activity and Sedentary Behaviours from before to during the COVID-19 Pandemic Lockdown: A Systematic Review. *BMJ Open Sport Exerc. Med.* 2021, 7, e000960. [CrossRef] [PubMed]
- Stella, A.; Ajčević, M.; Furlanis, G.; Cillotta, T.; Menichelli, A. Smart Technology for Physical Activity and Health Assessment during COVID-19 Lockdown. J. Sports Med. Phys. Fitness 2020, 61, 452–460.
- Muriel, X.; Courel-Ibáñez, J.; Cerezuela-Espejo, V.; Pallarés, J.G. Training Load and Performance Impairments in Professional Cyclists during COVID-19 Lockdown. *Int. J. Sports Physiol. Perform.* 2020, 16, 735–738. [CrossRef]
- Vetrovsky, T.; Frybova, T.; Gant, I.; Semerad, M.; Cimler, R.; Bunc, V.; Siranec, M.; Miklikova, M.; Vesely, J.; Griva, M.; et al. The Detrimental Effect of COVID-19 Nationwide Quarantine on Accelerometer-Assessed Physical Activity of Heart Failure Patients. ESC Heart Fail. 2020, 7, 2093–2097. [CrossRef]
- 41. Anyan, F.; Tahrani, O.; Tahrani, L.; Havnen, A. Change in Physical Activity during the Coronavirus Disease 2019 Lockdown in Norway: The Buffering Effect of Resilience on Mental Health. *Front. Psychol.* **2020**, *11*, 3514. [CrossRef]
- 42. Peterson, J.A.; Chesbro, G.; Larson, R.; Larson, D.; Black, C.D. Short-Term Analysis (8 Weeks) of Social Distancing and Isolation on Mental Health and Physical Activity Behavior during COVID-19. *Frontiers* **2021**, *12*, 738. [CrossRef]
- Vrijheid, M.; Armstrong, B.K.; Bédard, D.; Brown, J.; Deltour, I.; Iavarone, I.; Krewski, D.; Lagorio, S.; Moore, S.; Richardson, L.; et al. Recall Bias in the Assessment of Exposure to Mobile Phones. *J. Expos. Sci. Environ. Epidemiol.* 2009, 19, 369–381. [CrossRef] [PubMed]
- 44. Fennell, C.; Barkley, J.E.; Lepp, A. The Relationship between Cell Phone Use, Physical Activity, and Sedentary Behavior in Adults Aged 18–80. *Comp. Hum. Behav.* **2019**, *90*, 53–59. [CrossRef]
- Katapally, T.R.; Chu, L.M. Methodology to Derive Objective Screen-State from Smartphones: A Smart Platform Study. Int. J. Environ. Res. Public Health 2019, 16, 2275. [CrossRef] [PubMed]
- Ozemek, C.; Lavie, C.J.; Rognmo, Ø. Global Physical Activity Levels—Need for Intervention. Prog. Cardiovasc. Dis. 2019, 62, 102–107. [CrossRef] [PubMed]
- 47. Sallis, J.F.; Adlakha, D.; Oyeyemi, A.; Salvo, D. An International Physical Activity and Public Health Research Agenda to Inform Coronavirus Disease-2019 Policies and Practices. *J. Sport Health Sci.* **2020**, *9*, 328–334. [CrossRef]
- 48. Sharma, A.; Madaan, V.; Petty, F.D. Exercise for Mental Health. Prim. Care Companion CNS Disord. 2006, 8, 24919. [CrossRef]
- Sarris, J.; Thomson, R.; Hargraves, F.; Eaton, M.; de Manincor, M.; Veronese, N.; Solmi, M.; Stubbs, B.; Yung, A.R.; Firth, J. Multiple Lifestyle Factors and Depressed Mood: A Cross-Sectional and Longitudinal Analysis of the UK Biobank (N = 84,860). *BMC Med.* 2020, 18, 354. [CrossRef]
- 50. Weinstein, A.A.; Koehmstedt, C.; Kop, W.J. Mental Health Consequences of Exercise Withdrawal: A Systematic Review. *Gen. Hosp. Psychiatry* **2017**, *49*, 11–18. [CrossRef]
- Lee, I.; Shiroma, E.J.; Lobelo, F.; Puska, P.; Blair, S.N.; Katzmarzyk, P.T. Effect of Physical Inactivity on Major Non-Communicable Diseases Worldwide: An Analysis of Burden of Disease and Life Expectancy. *Lancet* 2012, 380, 219–229. [CrossRef]

- 52. Lippi, G.; Henry, B.M.; Sanchis-Gomar, F. Physical Inactivity and Cardiovascular Disease at the Time of Coronavirus Disease 2019 (COVID-19). *Eur. J. Prev. Cardiol.* **2020**, *27*, 906–908. [CrossRef]
- 53. Sallis, R.; Young, D.R.; Tartof, S.Y.; Sallis, J.F.; Sall, J.; Li, Q.; Smith, G.N.; Cohen, D.A. Physical Inactivity Is Associated with a Higher Risk for Severe COVID-19 Outcomes: A Study in 48 440 Adult Patients. *Br. J. Sports Med.* 2021, 55, 1099–1105. [CrossRef] [PubMed]
- 54. Hamar, M.; Kivimäki, M.; Gale, C.G.; Batty, D. Lifestyle Risk Factors, Inflammatory Mechanisms, and COVID-19 Hospitalization: A Community-Based Cohort Study of 387,109 Adults in UK. *Brain Behav. Immun.* **2020**, *87*, 184–187. [CrossRef] [PubMed]
- 55. Hojman, P. Exercise Protects from Cancer through Regulation of Immune Function and Inflammation. *Biochem. Soc. Trans.* 2017, 45, 905–911. [CrossRef] [PubMed]
- 56. Nieman, D.C.; Wentz, L.M. The Compelling Link between Physical Activity and the Body's Defense System. *J. Sport Health Sci.* **2019**, *8*, 201–217. [CrossRef] [PubMed]
- 57. Osimo, S.A.; Aiello, M.; Gentili, C.; Ionta, S.; Cecchetto, C. The Influence of Personality, Resilience, and Alexithymia on Mental Health During COVID-19 Pandemic. *J. Front. Psychol.* **2021**, *12*, 341.
- 58. Cecchetto, C.; Aiello, M.; Gentili, C.; Ionta, S.; Osimo, S.A. Increased emotional eating during COVID-19 associated with lockdown, psychological and distress. *Appetite* **2021**, *160*, 105122. [CrossRef]
- Ingram, J.; Maciejewski, G.; Hand, C.F. Changes in Diet, Sleep, and Physical Activity Are Associated With Differences in Negative Mood During COVID-19 Lockdown. J. Front. Psychol. 2020, 11, 2328.
- 60. Brand, R.; Timme, S.; Nosrat, S. When pandemic hits; exercise frequency and subjective well-being during COVID-19 pandemic. *J. Front. Psychol.* **2020**, *11*, 2391. [CrossRef]