SYSTEMATIC REVIEW

Open Access

Vaccine equity in low and middle income countries: a systematic review and meta-analysis



Huda Ahmed Ali^{1†}, Anna-Maria Hartner^{1†}, Susy Echeverria-Londono¹, Jeremy Roth¹, Xiang Li¹, Kaja Abbas², Allison Portnoy³, Emilia Vynnycky⁴, Kim Woodruff¹, Neil M Ferguson¹, Jaspreet Toor¹ and Katy AM Gaythorpe^{1*}

Abstract

Background: Evidence to date has shown that inequality in health, and vaccination coverage in particular, can have ramifications to wider society. However, whilst individual studies have sought to characterise these heterogeneities in immunisation coverage at national level, few have taken a broad and quantitative view of the contributing factors to heterogeneity in immunisation coverage and impact, i.e. the number of cases, deaths, and disability-adjusted life years averted. This systematic review aims to highlight these geographic, demographic, and sociodemographic characteristics through a qualitative and quantitative approach, vital to prioritise and optimise vaccination policies.

Methods: A systematic review of two databases (PubMed and Web of Science) was undertaken using search terms and keywords to identify studies examining factors on immunisation inequality and heterogeneity in vaccination coverage. Inclusion criteria were applied independently by two researchers. Studies including data on key characteristics of interest were further analysed through a meta-analysis to produce a pooled estimate of the risk ratio using a random effects model for that characteristic.

Results: One hundred and eight studies were included in this review. We found that inequalities in wealth, education, and geographic access can affect vaccine impact and vaccination dropout. We estimated those living in rural areas were not significantly different in terms of full vaccination status compared to urban areas but noted considerable heterogeneity between countries. We found that females were 3% (95%CI[1%, 5%]) less likely to be fully vaccinated than males. Additionally, we estimated that children whose mothers had no formal education were 28% (95%CI[18%,47%]) less likely to be fully vaccinated than those whose mother had primary level, or above, education. Finally, we found that individuals in the poorest wealth quintile were 27% (95%CI [16%,37%]) less likely to be fully vaccinated than those in the richest.

Conclusions: We found a nuanced picture of inequality in vaccination coverage and access with wealth disparity dominating, and likely driving, other disparities. This review highlights the complex landscape of inequity and further (Continued on next page)

¹Imperial College London, Praed Street, London, UK
Full list of author information is available at the end of the article



[†]Huda Ahmed Ali and Anna-Maria Hartner contributed equally to this work.

^{*}Correspondence: k.gaythorpe@imperial.ac.uk

(Continued from previous page) need to design vaccination strategies targeting missed subgroups to improve and recover vaccination coverage following the COVID-19 pandemic.

Trial registration: Prospero, CRD42021261927

Keywords: Vaccine, Equity, LMIC, Systematic review

Background

Vaccination is a vital and effective intervention against disease-related morbidity and mortality, particularly in low- and middle-income countries¹ (LMICs), preventing an estimated 5.1 million deaths from vaccine-preventable diseases annually [1]. The last two decades have seen substantial progress in vaccination coverage alongside a series of global initiatives to decrease vaccine inequity, including the United Nations's Sustainable Development Goals (SDGs), the creation of Gavi, the Vaccine Alliance, and the development of the Global Vaccine Action Plan 2011-2020 (GVAP). Despite this, progress in global coverage of the three doses of diphtheria-tetanus-pertussis vaccination (DTP3), a commonly-used proxy indicator for immunisation performance, has stagnated at 85% since 2010; only 64% of countries achieved the target of 90% coverage or higher [2–4]. In 2019, an estimated 14 million infants did not receive an initial dose of DTP, highlighting lack of immunisation access and the need to reach individuals and communities missed by routine vaccination activities [3, 4]. Though the Immunisation Agenda 2030 (IA2030) aims to further global immunisation progress and reduce global inequities, the global COVID-19 pandemic has resulted in the further disruption of routine immunisation (RI) and campaign activities, with projections estimating at least 5% fewer fully vaccinated persons (FVPs) and 5.22% more deaths globally, even if IA2030 goals are met [5, 6]. Thus, as the global value of vaccination comes into sharp focus, it highlights a need for a sustained and comprehensive response to maintain equitable, robust, and resilient immunisation services.

Globally, immunisation coverage remains variable both between and within countries, with some populations disproportionately under-immunised. Of the 19.9 million children who had not received the recommended three doses of DTP, 62% resided in just 10 countries² [2]. Whilst some heterogeneity and inequality in access is well described at a country level, few examinations have explored the broader mix of factors that contribute to vaccine coverage inequality and access issues. Current studies have highlighted the influence of different demographic, socioeconomic, and access factors contributing to inequalities in vaccine coverage, including maternal

and paternal education, wealth, gender, and geography (area of residence) [7, 8]. Notably, however, the directionality of these factors is not always the same, resulting from differences in a country's approach to immunisation service provision, vaccine introductions, and immunisation maturity, based on the WHO immunisation maturity grid³ [9, 10].

Populations who are unvaccinated or only partially vaccinated are at higher risk of morbidity and mortality; however, there are further, societal implications of uneven coverage. Subnational coverage disparities resulting from the geographical clustering of disadvantaged subgroups can result in sustained disease transmission and increase the risk of outbreaks [11, 12]. Furthermore, vaccination has been found to increase productivity and cognitive outcomes in children, this in turn can improve social mobility and economic prospects [13, 14]. As such, factors that may contribute to vaccine access inequality may themselves be propagated by low coverage.

Monitoring differences in the inequities of global vaccination coverage is an important step toward tailoring relevant programmes and policies, and allows for direct resource allocation to target missed individuals and communities [12]. We present a systematic literature review on the factors that are associated with vaccine coverage inequality and heterogeneity in vaccine coverage, with a focus on demographic, socioeconomic, and geographic factors, highlighting whether these inequities impact vaccination and subsequent barriers to access. We present and synthesise this work to provide both quantitative and narrative qualitative findings concerning existing immunisation inequities across LMICs. This manuscript uses the term inequality 'in its neutral sense to denote a measured difference in health between population subgroups, while inequity is used to describe a situation where the distribution of health is unjust, unfair or avoidable, as defined by the World Health Organization (WHO) [15].

Methods

Our methods adhere to the guidelines established by Preferred Reporting Items for Systematic Reviews and Meta-Analyses (PRISMA). Our study protocol was

¹Low and middle income countries are defined by the World Bank as having a gross national income per capita of \$12,695 or less in 2020; as of the fiscal year 2022.

 $^{^2}$ Afghanistan, Angola, Democratic Republic of the Congo (DRC), Ethiopia, India, Indonesia, Iraq, Nigeria, Pakistan, and South Africa [2]

³"WHO identified six major components on which the development of the immunization maturity grid was based. These components are: programme management and financing, immunization service delivery and new vaccine introduction, disease surveillance and VPD outbreak management, data management and analytics, vaccine quality, safety and regulation, and community engagement [9]".

registered with PROSPERO (International Prospective Register of Systematic Reviews) under the identifier CRD42021261927.

Searches

The systematic review was conducted using the PubMed and Web of Science databases using the terms (vaccine or vaccination or immunisation or immunization or vaccines) AND (equality or equity or fairness or inequality or disparity) AND ("developing countries" or "low- and middle-income countries" or "middle-income regions" or "low-income regions" or "poorer countries" or LMIC).

Study exclusion and inclusion criteria

Alongside meeting the above search criteria, studies also needed to mention heterogeneity in vaccine access or coverage and be in the English language. No differentiation was made based on whether studies focused on routine immunisation coverage or supplementary immunisation activities. No exclusions were made based on the age ranges of study participants. We included studies published between 1974 and the 15th of June, 2021.

Studies with a sole focus on COVID-19 vaccines were excluded, given that we aimed to examine the long-standing inequities in vaccine coverage. We also excluded non-peer-reviewed studies, those that did not include LMICs, duplicates, and studies where vaccination was not mentioned or was not the outcome variable. Similarly, studies with no mention of demographic, geographic, or socio-economic variation in vaccine access or coverage, or no mention of vaccines, were excluded. Finally, we removed editorials, opinion pieces, news articles, or reviews with no empirical data.

Potential effect modifiers and reasons for heterogeneity

We examined heterogeneity in achieved vaccine coverage driven by geography, societal structure (such as differences in country demographics), political stability (such as vaccine access in conflict zones), differences in immunisation financing, and the timing of vaccine introduction.

Study quality assessment

Each paper included or excluded was reviewed by two reviewers and reasons for inclusion or exclusion were stated. The Critical Appraisal Skills Programme (CASP) guidelines for qualitative work were used to ensure that each paper chosen, whether qualitative or quantitative, was valid and of high quality [16]. Although the main results are quantitative, CASP was utilised across studies as an alternative to GRADE, given GRADE does not include metrics for qualitative studies, and in order to maintain consistency across all studies considered. Following data extraction, each study was marked as good, adequate, or poor for each criterion in the CASP guide-

lines, which was then used to give each study an overall grade. A further quality assessment was performed on quantitative studies included in the meta-analysis to ensure consistency between results and definitions.

Data extraction strategy

Data extraction of quantitative data was performed by one reviewer and verified by another. The aim was to extract the number of fully and incompletely vaccinated individuals in subpopulations disaggregated by geographic, socio-economic, or demographic characteristics. We also collated the countries included in each study, the age range of participants, the vaccines included, the definition of fully vaccinated used in the study, the year of publication, and the year of data collection. Finally, we extracted information on any available contributing factors to examine heterogeneity in access between and within countries. All information was compiled in a spreadsheet accessible by all reviewers.

Data synthesis and presentation

Quantitative data analysis was only conducted on studies that included details on a subpopulation of interest, i.e. the total number of males and females who were fully vaccinated. Prior to analysis, the filtered studies were checked for comparability based on study type and data included. Random effects modelling was performed using the R package metafor to produce estimates of the risk ratio of full immunisation for each subpopulation; p-values were calculated using a chi-squared test [17]. We used an empirical Bayes estimator for the level of heterogeneity and weighted by the size of the population. We performed five hypothesis tests ⁴, each evaluating the null hypothesis that the risk of full immunisation is the same across two levels of a socio-demographic characteristic of interest. We declared significance if a p-value was below 0.01, which was chosen after applying the Bonferroni correction to our starting significance level of 0.05 and taking into the account the five tests. Additional information is provided in the supplementary index. Adjusted risk ratios were not calculated as it was not possible to link covariates for the majority of the available data. Analyses were conducted using R version 4.0.3. Data and code are available from https://github.com/mrc-ide/vaccinequity litreview.

Results

Overview

A total of 1573 potential studies were identified through a literature search, and 210 duplicates were removed before screening. Titles and abstracts for 1363 studies were screened. Of these, 286 met the inclusion criteria for full-text evaluation. Finally, 108 studies remained after

 $^{^4\}mathrm{Test}$ were performed for the following factors: geography (urban vs rural), gender, wealth, education, and martial status.

excluding 178 studies due to the following criteria: (1) Vaccination was not an outcome variable; (2) There was no mention of heterogeneity or vaccine coverage inequality; (3) The study was an editorial/comment/opinion or news article with no empirical data. The PRISMA flow diagram is shown in Fig. 1.

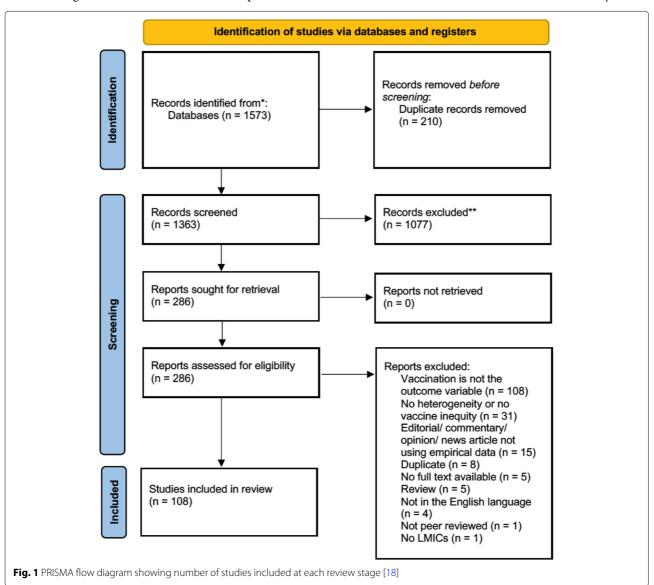
Study characteristics

Where studies examined only one country, India (24 studies) was most frequently considered, followed by China (9) and Bangladesh (8). While generally more individual studies focused on the Asian continent, the African continent was highly represented in studies covering multiple countries. All studies, covering 132 countries in total, are included in Fig. 2a including those covering multiple countries [3, 7, 8, 11, 12, 19–34].

The studies were not evenly distributed over time, with an increasing number of included articles published in recent years, see Fig. 2b. The earliest included study by publication date was released in 1997 [35], though the earliest year of data collected was from 1986 [22]. The most recent data was from 2019 [3, 11]. Most studies examined vaccination in children under 5 years old, only 2 included vaccination coverage in adults [36, 37] and three omitted a clear description of age, see Fig. 7 in Appendix A for all age ranges and details. A summary table of all included definitions of fully vaccinated can be found in the Appendix A: Table 3.

Study quality

The included studies varied against the CASP guidelines; however, the majority achieved the highest grade (good), with only three achieving the lowest (poor). These three lacked some details on methodology and ethical considerations, but contained clear statements on their findings. All studies were included in the thematic analysis, or,



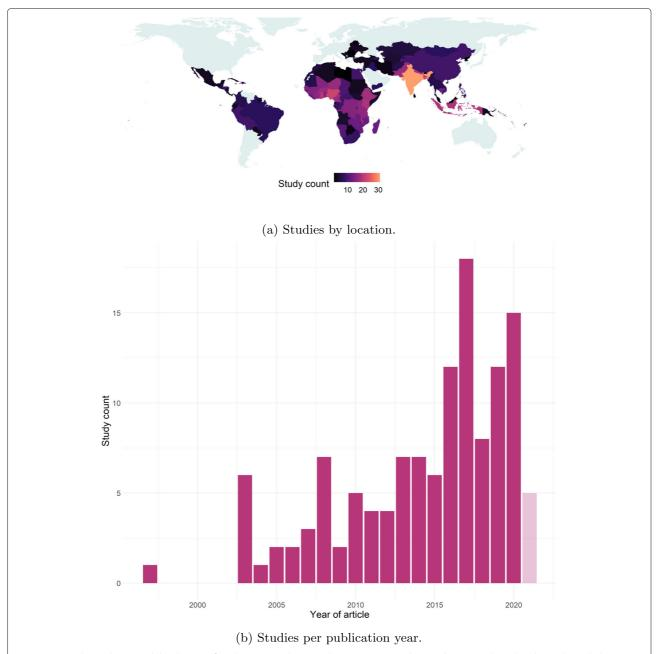


Fig. 2 Geographic and temporal distribution of studies. 2021 is shown with transparency as the search was conducted mid-way through the year and thus the number of potential studies is likely to be incomplete

where they contained relevant quantitative information, the meta-analysis. All study grades are included in the supplementary information and code.

For studies including quantitative information, we further reviewed their definition of vaccinated to ensure consistency; this resulted in the removal of one study, Uthman et al., as it was not feasible to compare fully vaccinated individuals against incompletely vaccinated individuals [38]. This removal did not change the significance of the risk ratio estimates, and results of the meta-analysis with this study included are shown in Appendix A: Table 2.

The effect of inequality in vaccination coverage on the impact of vaccination

We found just eight studies that examined how inequality in vaccination coverage among population subgroups affected the overall benefits of vaccination in that population. This may be due to the framing of our search queries i.e. excluding studies where vaccination was not the outcome variable. However, some points held across the countries studied, particularly concerning the prevalence of full vs partial immunisation and targeting interventions. Wealth, education, and geographic access inequities have

been linked to increased risk of dropout in vaccine courses and higher risk of infection from pathogens such as Hepatitis B [37, 39–42]. Similarly, less advantaged populations may see a delay in full immunisation leading to increased potential risk of infection [43]. This disruption of full immunisation can lead to the vaccination itself appearing less effective as individuals are missed or not effectively immunised. Conversely, vaccination occurring in areas of low or zero coverage can appear more impactful as the baseline level of protection is lower; studies including Helleringer et al. and Portnoy et al. note this especially in disadvantaged populations who have been targeted for measles supplementary immunisation activities (SIAs) [27, 29, 33].

Geographic variation in vaccination coverage

Information on geographic heterogeneity in vaccination coverage mainly focused on discrepancies between urban and rural areas and the reasons behind these differences. The overview is a mixed picture — in some countries, such as China, coverage and probability of full immunisation are higher in rural areas. However, in Ethiopia, the opposite relationship is seen. This variation is highlighted in Fig. 3.

Vaccination coverage was higher in rural areas than urban areas in China, the Gambia, Mauritania, Nigeria, Eswatini, and Uzbekistan. In China, overall coverage was generally high and most provinces have reached Gavi targets [44]; Studies by Cui et al., Hu et al., Xie et al., and Lv et al. have suggested that rural residents have better access and relationships with their healthcare providers, leading to higher vaccination coverage [45–49]. In the Gambia, coverage is higher in rural areas but varies substantially in completion of vaccination [50, 51]. Finally, Restrepo-Mendez et al. noted that three countries — Mauritania, Eswatini and Uzbekistan — had significant pro-rural vaccination coverage rates(i.e. full immunisation was more prevalent among children living in rural areas), but this effect was in the minority of countries examined. [7].

Coverage, or the prevalence of full immunisation, was higher in urban areas of Brazil, Cameroon, Ethiopia, India, Madagascar, Malawi, Myanmar, Tanzania, Pakistan, and Vietnam. Brazil achieved high vaccination coverage with no large differences between regions; despite this, living in rural areas was found to be associated with incomplete vaccination [52, 53]. In Ethiopia, there were significant urban-rural differences in coverage, although coverage levels in rural areas were increasing more quickly than urban; these differences contribute to Ethiopia having one of the lowest overall vaccination coverage rates in sub-Saharan Africa [54–56]. India has seen huge improvements in reducing the number of zero-dose children and heterogeneity in coverage; however, there are still significant urban-rural differences in coverage and the change

in number of fully immunised children has stagnated [40, 57–63]. Other factors may be influenced by, and influence, the urban-rural differences. Sissoko and Prusty especially noted that rural living may have a protective effect for vaccination when controlling for other factors, and that the pro-male gender divide in coverage in rural areas is greater than that in urban areas of India [64, 65]. In Madagascar and Malawi, coverage was higher near the capital and full vaccination was associated with urban areas; yet both urban and rural areas were heavily affected by access to health services [66–69]. In studies that examined multiple countries, the consensus was that rural areas generally have lower overall vaccination coverage and higher prevalence of incomplete vaccination than urban areas [3, 7, 19, 24, 28, 31].

While vaccination coverage is generally higher in urban areas, this can mask further heterogeneity. Low coverage in urban informal settlements and among the urban poor was highlighted in Bangladesh, Burkina Faso, Kenya, and Ghana. In Bangladesh, urban children were more likely to be fully immunised than rural; however, coverage in urban informal settlements was lower than the urban average, leading to a statistically insignificant difference between urban and rural coverage overall [70–73]. In Burkina Faso, Kenya, and Ghana, the protective effect of urban living led to a higher probability of full immunisation coverage but pockets of urban poverty saw low coverage and diluted the urban-rural difference [35, 42, 43, 74, 75]; similarly, targeted vaccination in Kenya led to protected subpopulations in rural areas, balancing the urban-rural difference for measles [76].

Negligible or contrasting differences between urban and rural settings were noted in Cambodia, Indonesia, and South Africa with general geographic heterogeneity suggested in Afghanistan, Mozambique, Nepal, and Togo [38, 41, 77–89]. Dropout of vaccination driven by transport costs and access was highlighted in South Africa and Uganda, despite mitigation through outreach activities [90, 91].

Quantitative synthesis of rural-urban differences in vaccination coverage

No significant pooled effect was found for the likelihood of being fully vaccinated given residing in rural compared to urban areas (Fig. 3). This is due to the substantial variation between countries. In China, the Gambia, Nigeria, and Zambia, for all years of data and included studies, there is a significant relative benefit to being vaccinated given living in a rural area compared to urban settings [46, 48–50, 80, 92, 97], whereas in Ethiopia, India, Kenya, Myanmar, Pakistan, and Vietnam, the opposite relationship is seen [55, 56, 62, 75, 76, 82, 93, 94, 96]. Similarly, Ameyaw et al. and Muche Fenta et al., who examined multiple countries in Africa, found significant risk ratios to being vaccinated given residing in rural settings compared to urban areas [19, 24]. Other included studies found

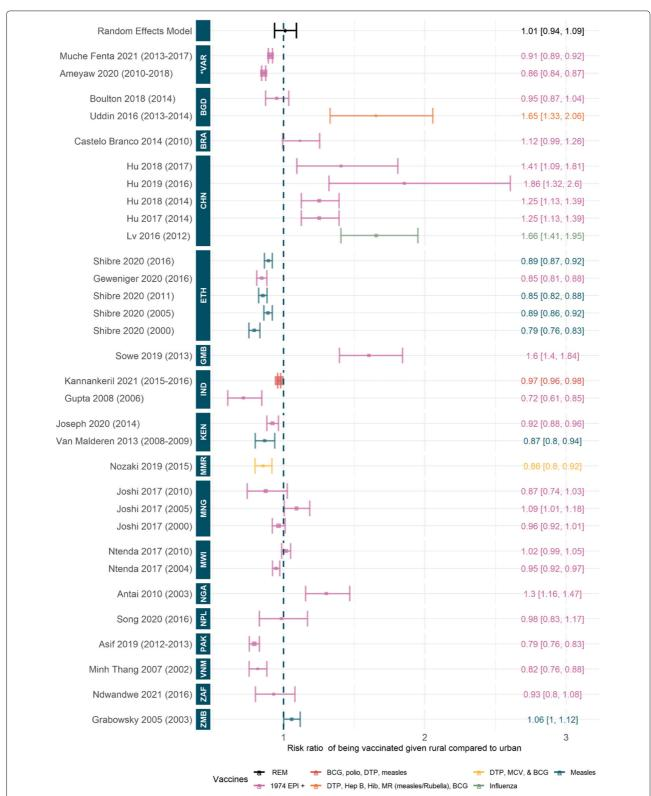


Fig. 3 Risk ratio to being fully vaccinated given rural compared to urban dwelling. Random effect model estimate is shown in black and *p*-value of the fit is not significant (0.78). Colours denote type of vaccines considered, see Appendix A: Table 3 for full details. Studies are ordered by the year of data, shown in brackets, and country of data. ISO codes are: ZMB=Zambia, ZAF=South Africa, VNM=Vietnam, PAK=Pakistan, NPL=Nepal, NGA=Nigeria, MWI=Malawi, MNG=Mongolia, MMR=Myanmar, KEN=Kenya, IND=India, GMB=Gambia, ETH=Ethiopia, CHN=China, BRA=Brazil, BGD=Bangladesh and *VAR=Various. Studies included: [19, 24, 46, 48–50, 53, 55, 62, 69, 70, 73, 75, 76, 80, 82, 86, 88, 92–97]

no significant effect or found contrasting effects to other studies in the same country.

Demographic variation in vaccination coverage

We explored demographic heterogeneity in vaccination coverage through a variety of factors, including gender, age, birth order, religion, and ethnicity, and/or caste. Our overall findings were mixed, with these factors varying significantly by country, region, and year.

Immunisation coverage differences by gender varied broadly globally, but pro-male gender disparities were identified in Bangladesh, Brazil, Cameroon, India, and Nepal. In Bangladesh and Nepal these differences were minimal, though this disparity was found to increase with poverty or lower maternal education in Bangladesh [72, 87]. In Brazil, the overall compliance with the recommended hepatitis B vaccination schedule was found to be associated with gender [37], while in Cameroon, gender disparities were found to favour males, though this trend reversed with time [98]. The greatest differences in immunisation coverage as a result of gender were seen in India — here, females were more likely to be completely unvaccinated or have incomplete vaccination statuses. [25, 57, 58, 62]. Interestingly, this trend did not hold when considering complete immunisation system failure, defined by Gaudin as when "the infrastructure to provide immunization [was] not in place, affecting all groups" [59], and in some instances, varied when other demographic factors, including religion and caste, were taken into account [64]. The reverse trend, in which full immunisation coverage was greater in girls than boys, was seen in just two studies in which either the overall coverage disparities were low or in which other inequities were taken into account, suggesting gender disparities in India may be influenced by other demographic and socioeconomic outcomes [64, 99].

No significant immunisation coverage disparities by gender were observed in Cambodia, Ethiopia, Indonesia, Madagascar, Malawi, Mongolia, Mozambique, Myanmar, or Pakistan [41, 55, 56, 66, 68, 78, 83, 84, 95]. In Madagascar, though no overall gender differences were observed, results did suggest that the influence of paternal educational attainment on immunisation coverage was greater among males [66]. In Myanmar, though gender was not found to be significant, slightly higher coverage rates were observed in boys compared to girls [84].

Insights on cultural or policy-level differences contributing to this relationship were provided by studies in Afghanistan and China. In Afghanistan, though the direct relationship of gender on immunisation coverage was not provided, the overall lack of female autonomy and its limitations on healthcare access were described, with implications towards the accessibility of immunisation services for women and girls [77]. In China, while one study found females to be less likely to be vaccinated, a

study on free influenza vaccination in the elderly found no correlation with gender, suggesting the disparity may be age dependent [36, 48].

In studies that examined multiple countries, the picture was mixed, with some finding no significance between genders [3, 19] and others finding vaccine- or country-specific differences that favoured males over females [7, 8, 21]. Of the papers that found differences favoring males over females, Arsenault et al. found only six countries, Lesotho, India, Burkina Faso, Gambia, Côte d'Ivoire, and Pakistan, had statistically significant differences in DTP3 coverage between genders [8]; Bonu et al. found gender differentials for Bangladesh, Côte d'Ivoire, India, Malawi, Nepal, and Rwanda [21]. Similarly, Restrepo-Méndez et al. found small gender-related differences, with the gender disparity reaching statistical significance in Azerbaijan, Belize, India, Mali, and Somalia [7].

Ethnicity or caste were found to be significant factors contributing to immunisation coverage in Bangladesh, Cambodia, China, Ethiopia, Gambia, India, Namibia, Nepal, Pakistan, and Vietnam with lower immunisation rates among ethnic minorities [41, 51, 56, 71, 82, 85, 86, 93, 97, 99, 100]. In India and Nepal, caste was found to be a highly significant contributor to immunisation coverage, with children from lower castes less likely to be immunised [85, 86, 99, 100]. Though India's oral polio vaccine (OPV) coverage gap between children of different castes declined over time, it remained significant at the bivariate level, when results were unadjusted for other potential confounding factors [100]. Notably, the degree of immunisation inequality was found to be less associated with ethnicity in just one country, Kenya — and was suggested to be the result of confounding inequalities as a result of wealth and parental education [74].

Religion remained an important demographic factor in Burkina Faso, Cameroon, Ethiopia, Kenya, India, and Nigeria [42, 56, 57, 98, 100, 101], though in Nigeria this factor was only identified when results were stratified by wealth [101]. In India, children who were part of the Muslim minority were less likely to be vaccinated, and notably this demographic factor further increased the gender disparity in immunisation coverage; i.e. Muslim females were significantly more disadvantaged than their Hindu male counterparts [57, 100].

Birth order or greater family size contributed to changes in immunisation coverage in China, India, Indonesia, Kenya, Mozambique, Nigeria, Pakistan, Eswatini, and Tanzania, though the direction of impact varied. In India, Indonesia, Kenya, Mozambique, Nigeria, and Pakistan, children of a higher birth order or within families of three of more children had a greater risk of incomplete vaccination [75, 79, 80, 83, 84, 102]. For China, Eswatini, and Tanzania, the trend was reversed, with children from larger families having higher full vaccination coverage [46,

97, 103, 104]. Some of these trends are likely to be linked to the age of the mother; in Cameroon, China, Kenya, and Nigeria the increasing age of the mother was tied to increased vaccination coverage [46, 75, 80, 98]. Myanmar was the only country to find no association between the number of children in the household and vaccination coverage [94]. Among studies that examined multiple countries, immunisation coverage was higher among children of lower birth orders, and in a study examining sub-Saharan Africa, lower among children with older mothers compared to younger mothers [19, 24]. Finally, only one study examining the effect of marital status on immunisation found an association [24].

In summary, demographic heterogeneity in vaccination coverage as a result of gender, age, birth order, religion, and ethnicity and/or caste generally found broad variances attributed to country or region-specific cultural or policy differences, though data for several countries was often limited and suggested other confounding factors.

Quantitative synthesis of gender differences in vaccination coverage

We found a significant risk ratio to being fully vaccinated given female compared to male of 0.97 (95%CI [0.95, 0.99]) suggesting females are 3% (95%CI [1%,5%]) less likely to be vaccinated than their male counterparts, see Fig. 4. However, there is some heterogeneity when we examine individual countries and studies. In the majority of included studies, the risk ratios are not significant and the confidence intervals span one; a small number of studies or datasets suggest a significant risk ratio [48, 50, 53, 57, 71, 72, 95] whereas there are no studies that suggest a significant relative benefit to being vaccinated given female. We also note some changes over time for Bangladesh, China and Ethiopia where studies based on later data have a risk ratio closer to one than earlier studies. In Ethiopia, the latest data suggests a central risk ratio over one although in all cases, the ranges span one.

Socioeconomic variation in vaccination coverage

Information on socioeconomic heterogeneity in vaccination coverage focused predominantly on household wealth, maternal and paternal education, and occupation. These findings describe increasing coverage among families in higher wealth quintiles and in families with increased levels of maternal or paternal education, though a handful of countries described a mixed picture. Outcomes that favored pro-poor inequalities and low educational attainment were likely the result of confounding by urban and rural differences between country settings; negligible outcomes may be the result of differences in the measures of economic status, or, in some settings, well-established public immunisation programmes. Socioeconomic factors often retained their significance in adjusted

analyses, suggesting it is a significant driver of immunisation differences in LMICs.

Effect of wealth, occupation, and martial status on immunisation coverage

Immunisation coverage was lower among the poorest wealth quintiles in Bangladesh, Brazil, Burkina Faso, Cambodia, Gambia, Ghana, India, Indonesia, Kenya, the Kyrgyz Republic, Madagascar, Malawi, Mongolia, Mozambique, Myanmar, Nigeria, South Africa, and Eswatini [38, 42, 51, 66-69, 80, 81, 94, 101, 103, 107]. With DTP3 dropout as a measure of incomplete vaccination status, Cambodia saw a decrease in pro-rich inequality over time, but coverage differences between wealth indices were still significant [39, 41]. In Ghana, socioeconomic predictors were thought to account for regional variation in coverage rates; wealth quintile was additionally found to be associated with a delay in vaccination among children [35, 43]. This was similarly observed in India, where increasing wealth was found to be a significant predictor of full immunisation coverage and lower zero-dose prevalence, even before and after campaign implementation, and was also found to influence timely, age-appropriate immunisations [40, 57, 60, 62, 64, 99, 100, 102, 108–110]. Increasing gaps in immunisation coverage related to socioeconomic status in India may indicate a further widening in the rich-poor gap in child care services [111]; however, in Bangladesh these gaps were narrowing by relatively faster improvement in poorer wealth quintiles [112]. While Sissiko et al. found poorer household wealth was a stronger predictor of completely unvaccinated in rural settings but not urban, Prakash et al. continued to find inequities among the urban poor when compared to the non-poor, especially for DTP and measles [65, 113]. Differences in immunisation inequalities associated with wealth in urban versus rural settings were also observed in South Africa, where the difference has been suggested to be the result of healthcare access; urban township sites have been thought to increase the use of public health services among the urban poor when compared to the rural poor [88, 90]. In Indonesia and Kenya, the socioeconomic inequality in immunisation was found to be especially correlated to measles vaccination uptake alongside the association with increased odds of full vaccination, though Kenya observed changes to this correlation over time [74-76, 78, 79]. In Mongolia, economic status was found to only be significant in pockets of low overall coverage, ultimately losing significance as coverage improved [95].

Outside predictors of socioeconomic status were found to have an impact in observed pro-rich inequalities in some countries. In Bangladesh, full immunisation coverage was higher for households above the poverty line; a proxy indicator, "self-rated food security status," was similarly associated with higher immunisation coverage in that

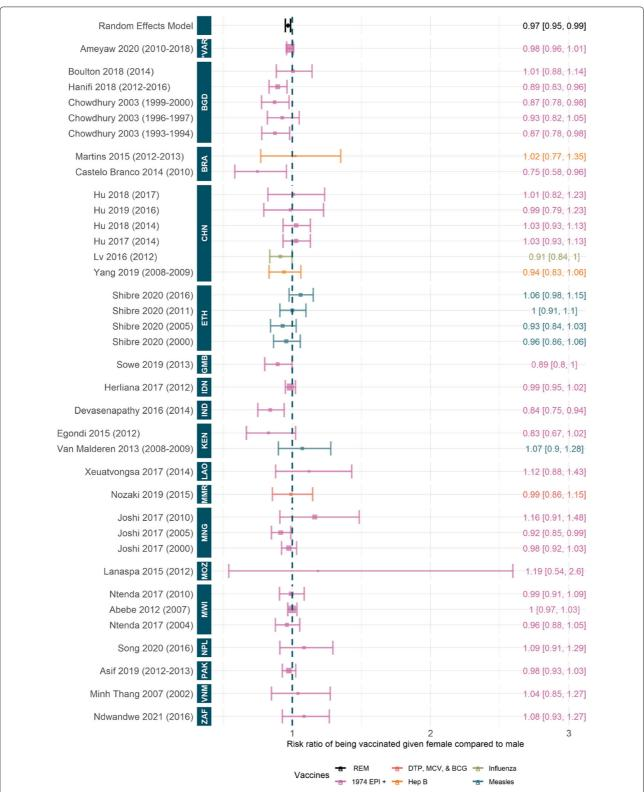


Fig. 4 Risk ratio to being fully vaccinated given female compared to male. Random effect model estimate is shown in black and *p*-value of the fit is significant (1.0×10^{-3}) . Colours denote type of vaccines considered, see Appendix A: Table 3 for full details. Studies are ordered by the year of data, shown in brackets, and country of data. ISO codes are: ZAF=South Africa, VNM=Vietnam, PAK=Pakistan, NPL=Nepal, MWI=Malawi, MOZ=Mozambique, MNG=Mongolia, MMR=Myanmar, LAO=Laos, KEN=Kenya, IND=India, IDN=Indonesia, GMB=Gambia, ETH=Ethiopia, CHN=China, BRA=Brazil, BGD=Bangladesh and *VAR=Various. Studies included: [19, 37, 46, 48, 50, 53, 55, 57, 68-72, 74, 76, 79, 82, 84, 86, 88, 93-95, 97, 105, 106]

chronically "food deficit" households had a nearly 50% lower coverage rate than those in "surplus" households [70–72]. In Brazil and South Africa, inadequate housing was found to be a strong predictor of incomplete vaccination associated with increasing income disparity, and wealth inequality was found to further impact the outcome of hepatitis B vaccination in Brazil [37, 53, 114], while in Mozambique and Malawi, families with safe water had an increased likelihood of vaccination coverage [68, 84].

In studies that examined multiple countries, children from families in the richest wealth quintiles had a greater likelihood of full immunisation coverage, with notable inequalities in DTP3, OPV, and MCV1 coverage and in MCV, DTP1, and DTP3 dropout rates [3, 7, 8, 12, 19–22, 24–28, 30, 31, 115]. Children from poorer households were additionally more likely to have an increased zero-dose prevalence, and in some countries, lower participation rates in SIA [3, 27], though this varied [33].

The magnitude of pro-rich inequality in immunisation coverage has been shown to vary by the specific measure of economic status used [32]. Studies in China, Ethiopia, Namibia, Nepal, Pakistan, Tanzania, Thailand, and Vietnam described a mixed picture of the association between wealth and immunisation coverage. In China, while some studies described lower coverage among lower wealth quintiles, changes in immunisation uptake between quintiles were small [45, 47], and in Yang et al., unobserved [106]. In the case of influenza vaccination among the elderly, the reverse was observed, in which coverage showed a pro-poor distribution [36]. In Ethiopia, two studies described wealth-based inequities displaying a pro-rich distribution [55, 56], with one describing a decrease in this inequality over time [54]. Wunch et al., however, found no differences by wealth in rural Ethiopia [116]. In Nepal, Pakistan, and Tanzania, associations in the disparity of vaccination coverage among wealth quintiles was found to change over time, with Nepal and Pakistan displaying a decreasing disparity and Tanzania showing increases [82, 83, 85–87, 104, 117, 118]. In Vietnam and Thailand, studies found conflicting associations with immunisation and wealth [25, 93, 119]. One study on Namibia described a pro-poor association in vaccination coverage, though this was described as confounded by the urban-rural divide, suggesting that no association would exist without regional differences [51].

Several studies additionally examined the association between parental occupation (often used as a proxy for household wealth) and children's immunisation status. In Nigeria and Pakistan, the children of nonworking mothers had higher rates of immunisation, while in Bangladesh, paternal occupation had a higher, positive, association with childhood immunisation [71, 80, 82]. In Laos, neither maternal nor paternal occupation showed any association with vaccination status, potentially due to the

free expanded programme on immunization (EPI) [105]. Similarly, we found no significant association between maternal marital status and full immunisation status, see Fig. 8 in the Appendix A: Supplementary Material.

Effect of education on immunisation coverage

Parental education further contributed to socioeconomic heterogeneity in immunisation coverage globally, with increasing parental education contributing to improved coverage outcomes in Burkina Faso, Cambodia, China, Ethiopia, Gambia, Ghana, India, Indonesia, Kenya, Laos, Madagascar, Malawi, Namibia, Nepal, Nigeria, Pakistan, Tanzania, and Togo. General trends for increasing vaccination coverage in children were observed with increased parental education attainment in Burkina Faso, Gambia, Kenya, Laos, Madagascar, Namibia, Pakistan, Tanzania, and Togo, [28, 42, 66, 74–76, 82, 89, 104, 105].

However, some countries observed additional differences in coverage by vaccine. In Cambodia, increased parental education resulted in increased DTP3 coverage, while in Ethiopia and Indonesia, uptake in measles immunisation similarly varied by educational status [41, 54– 56, 78, 79]. Indonesia additionally found increases BCG, OPV3, and DPT3 vaccination coverage [120]. Among the elderly in China, educational status was found to be a stronger predictor of influenza vaccine uptake than economic status [36], though education was found influential for all vaccines [47, 97]. Ghana additionally found an association between increased parental education and adherence to pentavalent diphtheria-pertussis-tetanushepatitis B-haemophilus influenzae B (DTP-HepB-Hib) and polio vaccine schedules [35, 43]. In India, increasing maternal and paternal education was found to significantly improve immunisation coverage of children [40, 60, 62, 65, 99, 108, 109]. Additionally, the odds of vaccination were lower in children born to illiterate mothers, in which illiteracy is used as a proxy measure to educational attainment [57, 102, 110]. Similar associations between education or literacy and vaccination coverage were found in Malawi and Nigeria [38, 68, 69, 81, 101]. While Nepal found associations between parental education and full immunisation coverage, the association compared to other studies was notably smaller [85, 87]. Studies examining multiple countries found that parental educational attainment, especially formal education, and literacy contributed to a greater likelihood of being fully immunised, especially for DTP3 [8, 21, 22, 24].

Negligible or negative associations between educational attainment and vaccination coverage in children were only observed in Cameroon, Eswatini, and Thailand; a mixed picture was seen in Bangladesh, Brazil, and Mongolia. While the reasons for this were not given for Cameroon or Eswatini, in Thailand, this difference has been suggested to be the result of better service coverage in rural areas,

primarily by district health systems, than in urban areas [98, 103, 119]. In Bangladesh, increasing maternal education was found to improve coverage rates, especially for MCV1 by Gao et al. and Chowdhury et al., but Boulton et al. found education to be a non-significant factor in determining vaccination outcomes [25, 70, 71]. In Brazil, studies found that education increased vaccine compliance, but also had no overall effect [52, 53], while in Mongolia, the effect of education was only influential in areas of low overall coverage [95].

Quantitative synthesis of maternal education differences in vaccination coverage

We estimate the risk ratio to a child being vaccinated given their mother has no formal education compared to having any education level ie. primary or above, as 0.73 (95%CI [0.64, 0.84]); this model fit is significant, see Fig. 5. This result implies that children are 27% (95%CI [16%,36%]) less likely to be fully vaccinated if their mother has no formal education. The results are consistent across the included studies on a country-level; only studies in Mozambique, Mongolia, and Kenya contain confidence intervals that span one, suggesting no significant differences by education status. Only two studies, in Malawi and the Gambia, implied a benefit of lack of maternal education on vaccination status [68, 74]. All other studies of datasets (n = 14) suggest a strongly negative influence of lack of maternal education on child immunisation [19, 24, 55, 69, 70, 75, 82, 86, 93, 101].

Quantitative synthesis of wealth quintile differences in vaccination coverage

We estimated a risk ratio of 0.73 (95%CI [0.63, 0.84]) to being vaccinated if in the poorest wealth quintile compared to richest; this fit is significant. Figure 6 shows the log risk ratios. This suggests that individuals in the poorest subpopulations are 27% (95%CI [16%,37%]) less likely to be fully vaccinated than those in the richest. This result is consistent across the vast majority of included studies and datasets, only Nepal, the Gambia, China, and Brazil have studies suggesting a negative influence or no significant trend [46, 48, 50, 52, 86]. We do note some variation over time in Ethiopia and China. Later studies in Ethiopia suggest a risk ratio closer to one (central estimate 0.63 compared to 0.4) whereas later studies in China suggest widening pro-rich inequality (central estimate 0.5 compared to 1.44).

Barriers to vaccine access in low and middle income countries

Access to vaccination can be limited by factors such as travel time and cost, safety concerns where there is political instability, the challenges of balancing seeking healthcare and work, and finally, vaccine hesitancy and awareness of immunisation services. In Ethiopia, India,

Kenya, Madagascar, Vietnam, and Zimbabwe, travel time to a vaccination facility was strongly related with coverage achieved; for example, in Kenya, 78% of those who lived less than one hour from a healthcare facility were fully vaccinated, compared to only 60% among those who did not. [19, 40, 55, 75, 93, 121]. In Afghanistan and across 45 Gavi-supported countries, vaccination coverage did not improve in areas of political instability even with increased vaccinators and health facilities [8, 77]. Awareness on the benefits of vaccination and autonomy in health decisions can improve coverage — for example, in Bangladesh more autonomy for women led to an improvement in coverage from 78.8% to 86.1% [70]. However, where access is infeasible, or there are competing demands such as work, awareness is insufficient on its own [50, 97]. Migratory and nomadic communities may be further affected by travel time to vaccination centres and outreach although the individual characteristics of these and informal settlement populations can vary substantially [42, 56]. Similarly, the same distance to a health facility may translate differently between wealth quintiles if travel cost and time is a barrier even when immunisation itself is free of charge [122].

Summary

A summary of the meta-analysis results and overall heterogeneity of the aforementioned sociodemographic factors can be found in Appendix A: Table 1.

Discussion

We identified 108 studies published between 1997 to 2021 that provided information on the factors contributing to vaccine coverage inequality in LMICs, with the most individually studied countries being India, China, and Nigeria. Whilst relatively few of the included studies examined the implications of inequality in vaccination coverage among different population subgroups on the overall impact of vaccination in that population, we found that improvements in wealth, education, and geographic access were linked with reduced dropout from vaccination programmes and reduced delays in reaching full immunisation. This leads to decreased risks of morbidity and mortality. However, disadvantaged populations have also been noted to contain more zero-dose children, meaning disadvantaged populations have greater disease burdens and mortality; as such, targeted interventions such as SIAs have a larger perceived impact than they would on a partially immunised population [33]. This study is the first review to assess vaccine coverage inequality amongst a wide range of LMICs, with this literature review painting a much broader and nuanced picture of vaccine coverage inequality amongst different countries, a key strength.

Geographic variation was noted in almost all regions with particular emphasis on the urban-rural divide. We

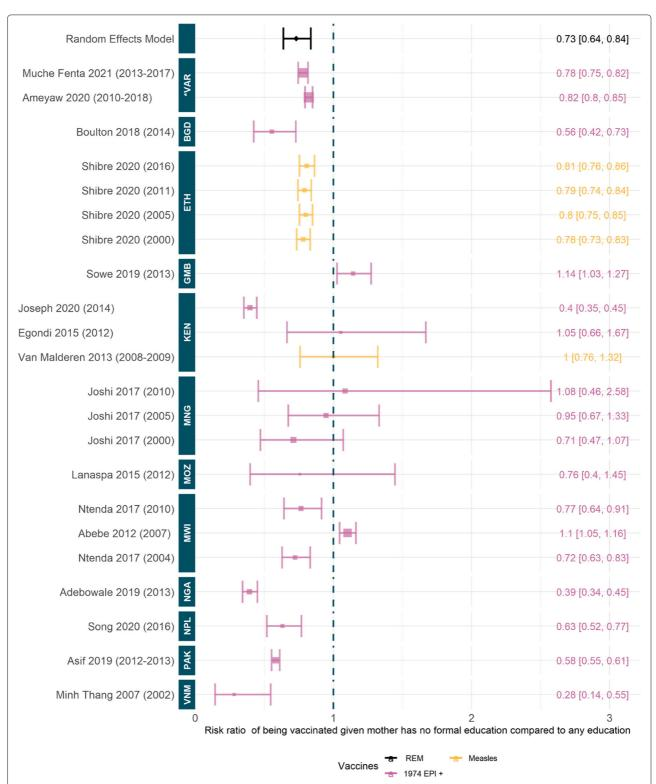


Fig. 5 Risk ratio to being vaccinated given mother has no formal education compared to mother having primary education or higher. Random effect model estimate is shown in black and *p*-value of the fit is significant (6.62×10⁻⁶). Colours denote type of vaccines considered, see Appendix A: Table 3 for full details. Studies are ordered by the year of data, shown in brackets, and country of data. ISO codes are: VNM=Vietnam, PAK=Pakistan, NPL=Nepal, NGA=Nigeria, MWI=Malawi, MOZ=Mozambique, MNG=Mongolia, KEN=Kenya, GMB=Gambia, ETH=Ethiopia, BGD=Bangladesh and *VAR=Various. Studies included: [19, 24, 50, 55, 68-70, 74-76, 82, 84, 86, 93, 95, 101]

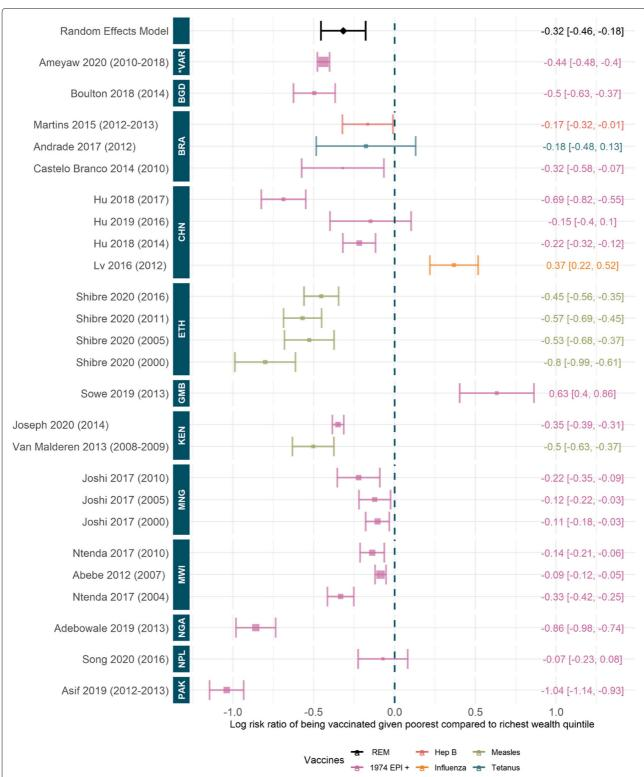


Fig. 6 Log risk ratio to being vaccinated given poorest compared to richest wealth quintile. Random effect model estimate is shown in black and p-value of the fit is significant (7.51×10^{-6}) . Colours denote type of vaccines considered, see Appendix A: Table 3 for full details. Studies are ordered by the year of data, shown in brackets, and country of data. ISO codes are: PAK=Pakistan, NPL=Nepal, NGA=Nigeria, MWI=Malawi, MNG=Mongolia, KEN=Kenya, GMB=Gambia, ETH=Ethiopia, CHN=China, BRA=Brazil, BGD=Bangladesh and *VAR=Various. Studies included: [19, 37, 46, 48, 50, 52, 53, 55, 68-70, 75, 76, 82, 86, 95, 97, 101]

found a mixed picture of how this divide translated into vaccination coverage. While the majority of countries saw a higher coverage achieved in urban settings, particularly regarding complete immunisation, this is likely driven by access to available clinics both in travel time and cost. Conversely, the urban poor or those living in informal settlements were less likely to reach full immunisation coverage than the urban average, suggesting factors such as poverty further add to the heterogeneity. However, in some countries, as a result of targeted, local interventions, the opposite influence was seen where rural dwellers had easier access to healthcare providers they trusted. In many cases, adjusting for wealth and health care access and travel costs diluted the urban-rural differential, suggesting it is not the driving factor but rather a description of other characteristics. As a result of this variation, we found no significant pooled effect in our meta-analysis.

A number of contributing demographic factors were highlighted; however, their influence on coverage varied by setting and country. We found a significant risk ratio to being fully vaccinated given female compared to male, suggesting females were 3% (95%CI [1%,5%]) less likely to be fully vaccinated than males. Gender disparities were identified in a number of countries and this was exacerbated by other factors, including poverty. In the two included studies with a pro-female vaccine heterogeneity, overall disparity was low or otherwise explained, suggesting that gender inequality could result from conditions of inequality in other areas. Other demographic factors such as ethnicity, caste, and religion were noted to influence vaccine coverage achieved. In India and Nepal, children in lower castes were less likely to be fully immunised, similarly, those in minority religious groups were less likely to be fully immunised in Burkina Faso, Cameroon, Ethiopia, Kenya, India and, to some extent, Nigeria [42, 56, 57, 98, 100, 101]. Lastly, birth order, family size and mothers' marital status were all highlighted in some studies as being influential but the overall picture was mixed. In the meta-analysis we found no significant pooled effect of mother's marital status on child immunisation. Higher birth order and larger family size had a positive effect on full immunisation coverage in China, Eswatini, and Tanzania, but a negative effect in India, Indonesia, Kenya, Mozambique, Nigeria, and Pakistan suggesting other contributory factors.

Socioeconomic factors such as household wealth, parental education, and/or occupation were some of the most significantly influential considerations for full immunisation coverage. We found a significant relative benefit of being in the highest wealth quintile for full immunisation coverage, with the wealthiest quintile 82% (95%CI [40%,137%]) more likely to be fully vaccinated than the poorest. This influence was almost unan-

imous across the studies; only four indicated a contrasting trend possibly motivated by outreach activities or other confounding factors. Parental occupations are often included in the wealth metric and have been found to contribute individually to the likelihood of child immunisation but only in select countries e.g. Nigeria, Pakistan, and Bangladesh. In contrast, parental education, particularly of the mother, was found to be a significant factor in child immunisation. We estimated that children were 27% (95%CI [16%,36%]) more likely to be fully vaccinated if their mother had primary level education or above, compared to no education. This trend was significant and consistent across the majority of studies although some found negligible or conflicting associations. Maternal education and access to education are often linked to economic status. One study showed that of the women in the lowest wealth quintile 64% had no formal education and a further 52% of women in the poorer wealth quintile had no formal education [102]. Vaccination coverage may be higher for children whose mothers are more educated, as these mothers may be in a better position to understand the importance of vaccination. [123]. Similarly, wealth, education, and media consumption could inform trust and knowledge regarding vaccines which may affect healthcare seeking behaviour. This can be seen in the link between access to media and an increase in vaccination rates [124]. A summary of all meta-analysis results can be found in Appendix A: Table 1.

We found few reviews with the scope of our research question in LMICs. A systematic review of equity in India by Mathew found similar underlying trends to those we report here [125]. The review noted a disparity in achieved coverage between urban and rural areas with 57.6% or 38.6% of infants immunised respectively and noted that boys had a higher vaccination rate than girls, by 3.8 percentage points, and that maternal literacy, often used as a proxy for education, had a positive influence on childhood immunisation. Finally, it found that the urban poor were disadvantaged in terms of vaccination achieved and that vaccination dropout was a known issue for disadvantaged populations. Similarly, a review in Nigeria by Williams, Akande, and Abbas also highlighted that living in rural areas and poorer households with no formal education or antenatal visits contributed to lower vaccination coverage achieved [126]. A review in 64 LMICs found that ethnic disparities resulting in increased zero-dose prevalence persist in the majority of countries, even when adjusting for other major sociodemographic factors; notable exclusions were Angola, Benin, Nigeria, and the Philippines [127].

When we examine similar research into equity in coverage in high income countries (HICs), we see some contrasting relationships. Arat et al. reviewed studies examining European countries and Australia and noted no sig-

nificant contribution of socioeconomic factors to vaccine coverage heterogeneity in the majority of studies [128]. This is in sharp contrast to our own results which highlight socioeconomic factors as being particularly influential. They also examined maternal education and found mixed influence on childhood immunisation, whereas we found maternal education to be significantly beneficial. These results highlight the nuanced differences in inequality internationally.

The COVID-19 pandemic has placed a great strain on existing health systems globally, increased health and vaccine inequities, and prevented many from being able to access key health care services. This is in part due to non-pharmaceutical interventions (NPIs), fear of contracting COVID-19, staff absences, and the redirection of resources towards COVID-19 response services. This has greatly impacted the delivery of care services with reductions seen in vaccination coverage; for example, Brazil saw a 20% drop in coverage, particularly in poorer socioeconomic areas, and Bangladesh saw a 50.4% reduction in children immunised in April 2020 [129–131]. Delays or disruption to immunisation can lead to outbreaks and disease resurgence. This was previously observed in the Democratic Republic of the Congo (DRC) where the 2018 Ebola outbreak led to a resurgence of measles, and is projected to occur in the situation of COVID-19 disruption with respect to other outbreak-prone pathogens [129, 132].

Whilst vaccination against COVID-19 was not included in the current study, we may expect this rollout to have complex implications for existing vaccination programmes. Vaccine nationalism and scarcity have affected the deployment of COVID-19 vaccines [133]. Some HICs are currently offering booster doses whereas some LMICs, with large at-risk populations, have yet to receive initial doses [134, 135]. Vaccine nationalism has negatively influenced the supply of doses through COVAX and intellectual property protection has created a barrier to access for the majority of countries [136, 137].

One limitation of this study is that many of the studies included used secondary data which may have been collected for another primary purpose. There may additionally be recall bias as the majority of studies utilised Demographic and Health Surveys (DHS). These surveys often used vaccine cards to collect data. However, where vaccine cards were unavailable, the data relied on parental (often mothers') recall of the vaccinations received. This introduced bias to the data sets particularly data where a larger percentage of children did not have a vaccination card. Alongside a potential publication bias, especially given the reliance on DHS surveys and lack of data from certain geographic regions, there may also be a potential English language bias that impacts the data the studies used for this systematic review. Most of the studies conducted were from Asia, and East and South Africa with

little to no country-specific studies from North African, Middle Eastern, European, or South American countries. A potential source of upwards bias is that secondary data from DHS depended on data from census maps, which may be outdated or incomplete. Across the countries and studies, the included vaccines and age ranges varied. Our meta-analyses we only compares fully vaccinated with not fully vaccinated individuals, leading to the removal of Uthman et al. from the quantitative results. However, in the thematic analyses we include all definitions, vaccines and age groups which may lead to vaccine-specific effects being missed. This also leads to the differing definitions of delayed vaccination. Further, the metric of wealth quintiles is a source of extensive classification and research; as such, there may be variations in definition used between studies. In the meta-analysis, we compare like for like per study; however, in the pooled results or thematic analysis, this factor may be more influential. Similarly, we compare across countries and time periods in order to understand possible themes across all LMICs; however, there is notable heterogeneity in some cases, as we have highlighted regarding urban-rural differences. The wide span of reviews included in this study, with publication years ranging from 1986 to 2019, means the results further span a wide range of immunisation initiatives, including the 1974 Expanded Program on Immunization, the creation of Gavi in 2000, the Global Vaccine Action Plan (2011), and the United Nations Sustainable Development Goals (2015). Changes in the nuances of how immunisation programs and specific vaccines are prioritized, funded, and implemented may explain the reduction of inequalities in some countries, or further explain the differences and mixed pictures observed. Finally, despite our exclusion of COVID-19 vaccines to examine long-standing inequities in immunisation coverage, we note that the recent imbalanced rollout of COVID-19 vaccines has led to unique inequalities worthy of their own study.

Conclusions

Our findings indicate that variation in sociodemographic characteristics contributes to vaccine inequality in LMICs. Globally, considerable progress has been made in increasing vaccine equity through global policy initiatives, including the UN's SDGs, the GVAP, and IA2030. The stagnation of progress in DTP3 coverage since 2010, and the more recent disruption of routine immunisation services and campaign activities as a result of the COVID-19 pandemic, will result in an estimated 5% fewer vaccinated persons and 5.22% more vaccine-preventable deaths for vaccination activities occurring between 2020 to 2030, even when IA2030 goals are met [6]. Further, the recent downward trends in funding for immunisation programmes, despite the issues raised by the global COVID-19 pandemic, mean the national prioritisation of

immunisation remains crucial. Reducing vaccine coverage inequalities will thus require stronger global commitment to international immunisation targets an the implementation of catch-up campaigns to address gaps in existing immunity, ensuring that not only vaccine coverage inequalities are addressed, but also that national coverage levels are improved.

Appendix A: Supplementary material Age range of study participants

In the majority of cases, studies detailed the age range of the study participants who were considered for immunisation. Where this was less clear we assumed that the age range for the standard course of vaccinations was 0 - 5 years and that "children of any age" where under 18 years old. These broad assumptions only affected a small number of studies, all age ranges are displayed in Fig. 7

where each bar indicates the range of a particular study, studies conducted in the same country overlap such that the darker regions indicate age groups that are examined in multiple studies.

Additional meta-analysis results

Quantitative synthesis of maternal marital status differences in vaccination coverage

We found no significant pooled effect of maternal marital status on full vaccination coverage (Fig. 8). Only one included study had a significant relative benefit, Muche Fenta et al. who found that a child was 8% (95%CI [6%,10%]) more likely to be vaccinated if their mother was married [24]. However, no other study confirmed this trend and Joseph et al. found the opposite effect in Kenya, with children 2% (95%CI [5%, 0%]) *less* likely to be vaccinated if their mother was married [75], see Fig. 8.

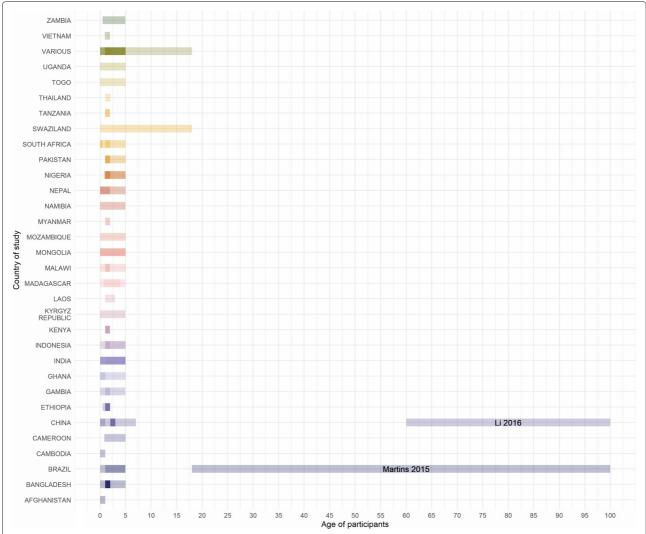


Fig. 7 Age ranges of participants in included studies. The bar extends from minimum to maximum age of participants. Where multiple studies are conducted in a country, their bars overlap so darker regions indicate age groups covered by more than one study. Two studies are highlighted as they examined adults [36, 37] all other studies examined children. Three studies did not include clear age ranges and are omitted from the figure [30, 41, 121]

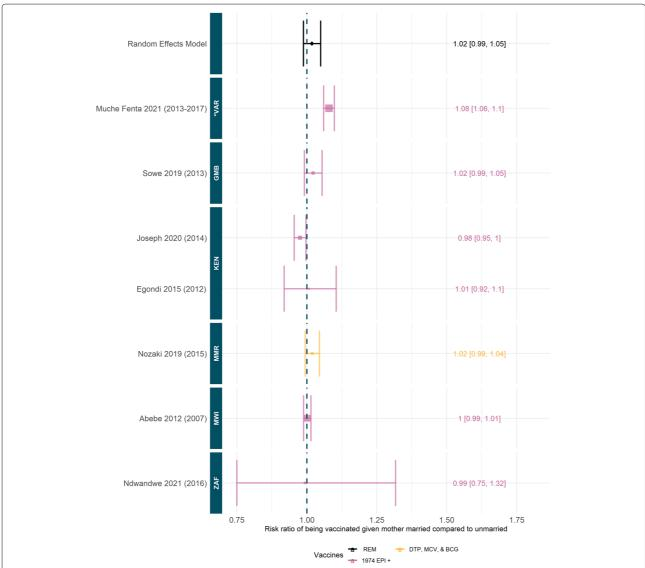


Fig. 8 Risk ratio to being fully vaccinated given mother married compared to unmarried. Random effect model estimate is shown in black and *p*-value of the fit is not significant (0.25). Colours denote type of vaccines considered, see Appendix A: Table 3 for full details. Studies are ordered by the year of data, shown in brackets, and country of data. ISO codes are: ZAF=South Africa, MWI=Malawi, MMR=Myanmar, KEN=Kenya, GMB=Gambia and *VAR=Various. Studies included: [24, 50, 68, 74, 75, 88, 94]

Summary of meta-analysis results & insights into Uthman et al. exclusion

Table 1 Summary table of all meta-analysis results

Attribute	# Studies	Meta-analysis Result	Heterogeneity
Urban/Rural	24	No significant pooled effect	Wide heterogeneity between countries with, for example, all studies in China suggesting a positive risk ratio and all studies in Ethiopia suggesting a negative risk ratio.
Gender	26	Significant risk ratio to being fully vaccinated given female com-pared to male of 0.97 (95%CI [0.95, 0.99]) suggesting females are 3% (95%CI[1%,5%]) less likely to be vaccinated than their male counterparts	General consensus between countries and time periods with almost all studies either spanning one or with significantly negative risk ratio.
Education	16	Risk ratio to a child being vaccinated given their mother has no formal education compared to having any education level ie. primary or above, as 0.73 (95%CI [0.64, 0.84]); this model fit is significant. This implies that children are 27% (95%CI [16%,36%]) less likely to be fully vaccinated if their mother has no formal education.	General consensus between countries and time periods with almost all studies either spanning one or with significantly negative risk ratio. Only two studies had a significantly positive risk ratio, in the Gambia and Malawi [50, 68].
Wealth	18	Risk ratio of 0.73 (95%CI [0.63, 0.84]) to being vaccinated ifin the poorest wealth quintile compared to richest; individuals in the poorest subpopulations are 27% (95%CI [16%,37%]) less likely to be fully vaccinated than those in the richest.	General consensus between countries and time periods with almost all studies either spanning one or with significantly negative risk ratio. Only two studies had a significantly positive risk ratio, in the Gambia and China [48, 50].
Marital Status	7	No significant pooled effect	General consensus between countries and time periods, almost all studies had risk ratios spanning one. One study had a significantly positive risk ratio [24] which covered Sub-Saharan Africa.

 Table 2 Risk ratio estimates including Uthman et al. for low immunisation coverage [38]

Characteristic	Risk ratio	<i>p</i> -value	Significant given Bonferroni correction
Gender	0.96 (95%CI[0.95, 0.98])	4×10 ⁻⁴	Yes
Wealth	1.85 (95%CI[1.44, 2.38])	1.96×10^{-6}	Yes
Urban/Rural	1.00 (95%CI[0.93, 1.08])	0.91	No
Maternal education	0.72 (95%CI[0.63, 0.82])	1.22×10^{-6}	Yes
Maternal marital status	1.02 (95%CI[0.99, 1.05])	0.25	No

Multiple testing considerations

Prior to data extraction, we specified 8 two-sided hypothesis tests, each of which had a null hypothesis of the form $p_1 = p_2$, where p_j is the probability of being fully vaccinated for subgroup j. We defined the two subgroups in each test (e.g. the highest quintile and the lowest quintile in the test for wealth) prior to analysing any of the data.

After data extraction, we found that we lacked the data needed to perform 3 of these hypothesis tests ⁵, which left us with 5 pre-specified hypothesis tests performed over the course of the analysis.

To account for multiple comparisons, our analysis uses the Bonferroni-corrected significance threshold of 0.05/5 = 0.01 instead of the usual value of 0.05. Using this threshold, we estimate that the probability of incorrectly rejecting the null hypothesis in at least one of our 5 comparisons (i.e. reporting at least one false positive) is $1 - (1 - .05/5)^5 \approx 0.05$.

Summary of definitions of fully immunised utilised across studies

Table 3 Summary table of fully vaccinated definitions across studies

Immunisations Included	N (%)	Studies
1974 EPI Vaccines (At least one each dose of DTP, MCV, BCG, & OPV/IPV)	41 (37.96%)	[3, 7, 19, 21, 22, 24, 28, 34, 35, 42, 50, 51, 54, 58, 59, 62, 64, 65, 68, 69, 71, 77, 80, 82, 86–88, 93, 98–101, 104, 105, 108–111, 113, 115, 116]
1974 EPI Vaccines & HBV	10 (9.26%)	[23, 47, 57, 60, 63, 79, 85, 107, 117, 120]
1974 EPI vaccines, HBV, & MMR	2 (1.85%)	[46, 119]
1974 EPI vaccines, HBV, & JE	2 (1.85%)	[49, 97]
1974 EPI Vaccines, HBV, & Hib	7 (6.48%)	[66, 70, 72, 74, 84, 91, 118]
1974 EPI Vaccines, HBV, Hib, & YF	2 (1.85%)	[43, 81]
1974 EPI Vaccines, HBV, Hib, & MMR	2 (1.85%)	[95, 96]
DTP, MCV, & BCG	4 (3.70%)	[20, 61, 94, 112]
DTP & MCV	4 (3.70%)	[8, 40, 41, 122]
DTP	4 (3.70%)	[12, 26, 39, 121]
MCV	11 (10.12%)	[11, 25, 29, 30, 32, 33, 55, 67, 76, 78, 92]
Polio (OPV/IPV)	3 (2.78%)	[27, 38, 83]
HBV	3 (2.78%)	[37, 45, 106]
Influenza	2 (1.85%)	[36, 48]
Other	7 (6.48%)	[31, 52, 53, 56, 73, 75, 90]
Not given	4 (3.70%)	[89, 102, 103, 114]

⁵Data insufficient for variables on family size, birth order, and skilled birth attendant

All studies

Table 4 All studies used in literature review with summary characteristics. Please see the GitHub repository for all data. Year* denotes year of publication, Author* denotes first author surname

Year*	Author*	Study type	Vaccine	Country	Min age	Max age	Grade	Year of data
2012	Abebe	cross-sectional	1974 EPI vaccines: BCG, polio, measles, DTP	MALAWI	0	5	А	2007
2019	Adebowale	cross-sectional	1974 EPI vaccines: BCG, polio, measles, DTP	NIGERIA	1	2	D	2013
2017	Ambel	cross-sectional	1974 EPI vaccines: BCG, polio, measles, DTP	ETHIOPIA	1	2	Α	2000 - 2014
2020	Ameyaw	Cross-sectional	1974 EPI vaccines: BCG, polio, measles, DTP	VARIOUS	1	2	Α	2010 - 2018
2017	Andrade	cross sectional-ecological study, household survey	Tetanus	BRAZIL	0	5.0	Α	2012
2010	Antai	cross-sectional	1974 EPI vaccines: BCG, polio, measles, DTP	NIGERIA	1	1	Α	2003
2013	Arokiasamy	secondary data analysis	1974 EPI vaccines: BCG, polio, measles, DTP	INDIA	1	1.92	Α	2005 - 2006
2017	Arsenault	random-effects meta-analyses using DHS data	DTP & MCV	VARIOUS	1	2	В	2005 - 2014
2017	Arsenault	random-effects meta-regression analyses using DHS data	DTP & MCV	VARIOUS	1	2	В	2005 - 2014
2019	Asif	Multilevel logistic regression on individual and community level data using DHS data	1974 EPI vaccines: BCG, polio, measles, DTP	PAKISTAN	1	5	В	2012 - 2013
2016	Ataguba	secondary questionnaire household data	1974 EPI vaccines + Hep B + Hib + YF	NIGERIA	1	5	В	2006
2008	Boerma	secondary DHS data	DTP, MCV, & BCG	VARIOUS	1	2	В	1990 - 2006
2003	Bonu	cross-sectional surveys based on systematic,stratified samples of households	1974 EPI vaccines: BCG, polio, measles, DTP	INDIA	1	3	В	1992 - 1999
2004	Bonu	cross-sectional DHS household survey	1974 EPI vaccines: BCG, polio, measles, DTP	VARIOUS	1	2	В	NA
2012	Bosch-Caplanch	secondary DHS and MICS data	1974 EPI vaccines: BCG, polio, measles, DTP	VARIOUS	1	5	В	1986 - 2007
2018	Boulton	secondary DHS data	1974 EPI vaccines + Hep B + Hib (aka penta for some studies)	BANGLADESH	1	2	Α	2014
2014	Castelo Branco	cross-sectional	1974 EPI vaccines + Hep B + Hib + YF + MR (mumps/Rubella)	BRAZIL	1	4.92	Α	2010
2021	Cata-Preta	secondary data from DHS and MICS	1974 EPI vaccines: BCG, polio, measles, DTP	VARIOUS	1	2.42	А	2010 - 2019
2019	Chakrabarti	secondary r supplementary immunization activities data	1974 EPI Vaccines + Hep B (HBV)	VARIOUS	1	5	С	1996 - 2013

Table 4 All studies used in literature review with summary characteristics. Please see the GitHub repository for all data. Year* denotes year of publication, Author* denotes first author surname

Year*	Author*	Study type	Vaccine	Country	Min age	Max age	Grade	Year of data
2003	Chowdhury	secondary data	1974 EPI vaccines: BCG, polio, measles, DTP	BANGLADESH	1	2	В	1993 - 1994, 1996 - 1997, 1999 - 2000
2014	Clouston	secondary DHS data	1974 EPI vaccines + Hep B + Hib (aka penta for some studies)	MADAGASCAR	0	4	В	2008 - 2009
2013	Cui	national stratified, validation, cross-sectional survey	Нер В	CHINA	0	1.0	В	2002 - 2009
2016	Devasenapathy	cross sectional, household survey	1974 EPI Vaccines + Hep B (HBV)	INDIA	1	3.5	Α	2014
2016	Devkota	Pooled cross-sectional series	1974 EPI Vaccines + Hep B (HBV)	NEPAL	0	5	В	2003 - 2011
2015	Egondi	Cross-Sectional Slum Survey of 2012	1974 EPI vaccines + Hep B + Hib (aka penta for some studies)	KENYA	1	1.92	В	2012
2011	Fernandez	Secondary census data	Measles	INDONESIA	0	5	В	2007
2007	Fotso	secondary data analysis	1974 EPI vaccines: BCG, polio, measles, DTP	VARIOUS	1	2	С	1990 - 2006
2020	Gao	secondary DHS and MICS data	Measles	VARIOUS	1	2	Α	2014 - 2017
2006	Gaudin	secondary data analysis	1974 EPI vaccines: BCG, polio, measles, DTP	INDIA	1	5.0	Α	1992 - 1999
2020	Geweniger	Secondary data analysis	1974 EPI vaccines + Hep B + Hib + PCV + Rota	ETHIOPIA	1	1.92	Α	2016
2020	Goli	secondary data analysis	1974 EPI vaccines: BCG, polio, measles, DTP	INDIA	1	2	С	2015 - 2016
2013	Goli	secondary data analysis	Missing/Not given	INDIA	1	1.92	Α	2005 - 2006
2012	Goodson	Nationwide cross-sectional survey	Measles	MADAGASCAR	0.75	4.92	В	2007
2005	Grabowsky	single population-based survey	Measles	ZAMBIA	0.5	4.92	В	2003
2014	Gram	Secondary data analysis	1974 EPI vaccines + Hep B + Hib + YF	GHANA	0	1.0	В	2011
2014	Grundy	secondary data analysis	DTP	VARIOUS	NA	NA	А	NA
2008	Gupta	sample survey of households	1974 EPI vaccines + Hep B + Hib + MR	INDIA	0	5	В	2006
2018	Hajizadeh	Secondary data analysis	BCG, polio, DTP, measles	VARIOUS	0.83	4.92	Α	2010 - 2015
2019	Hajizadeh	Secondary data analysis	1974 EPI vaccines: BCG, polio, measles, DTP	GAMBIA, KYR- GYZREPUBLIC, NAMIBIA	0	4.92	A	2012, 2013
2018	Hanifi	Secondary data analysis	1974 EPI vaccines + Hep B + Hib (aka penta for some studies)	BANGLADESH	1	1.92	A	2012 - 2016
2014	Helleringer	secondary data analysis	Polio	VARIOUS	1	2	А	NA
2017	Herliana	Cross-sectional	1974 EPI Vaccines + Hep B (HBV)	INDONESIA	1	5	В	2012

Table 4 All studies used in literature review with summary characteristics. Please see the GitHub repository for all data. Year* denotes year of publication, Author* denotes first author surname

Year*	Author*	Study type	Vaccine	Country	Min age	Max age	Grade	Year of data
2009	Hong	secondary data analysis	DTP	CAMBODIA	0	1.0	А	2000 - 2005
2016	Hosseinpoor	secondary data analysis	DTP	VARIOUS	1	1.92	С	2000 - 2013
2003	Houweling	secondary data analysis	Measles	VARIOUS	1	1.92	Α	1991 - 1998
2018	Hu	secondary data analysis	1974 EPI vaccines + Hep B + JE	CHINA	2	3	А	2014, 2017
2019	Hu	secondary data analysis	1974 EPI vaccines + Hep B + MR	CHINA	2	3	А	2016
2017	Hu	secondary data analysis	1974 EPI vaccines + Hep B + JE	CHINA	2	2.92	А	2014
2018	Imran	Secondary data analysis	Polio	PAKISTAN	1	1.92	А	1990 - 1991
2020	Joseph	secondary data analysis	1974 EPI Vaccines + PCV	KENYA	1	1.92	А	2014
2017	Joshi	multiple indicator cluster surveys	1974 EPI vaccines + Hep B + Hib + MR	MONGOLIA	0	5.0	А	2000, 2005 2010
2021	Kannankeril	Secondary data analysis	BCG, polio, DTP, measles	INDIA	1	1.92	А	2015 - 2016
2017	Kasuma	cluster randomised trial	1974 EPI Vaccines + Hep B (HBV)	INDONESIA	1	1.92	А	2007 - 2009
2016	KC	Secondary data analysis	BCG, polio, DTP, measles	NEPAL	0	1.0	А	2001 - 2014
2011	Khan	secondary data analysis	DTP, MCV, & BCG	BANGLADESH	0	5.0	А	1993 - 2007
2011	Khowaja	secondary data analysis	1974 EPI Vaccines + Hep B (HBV)	PAKISTAN	1	1.92	А	2008
2016	Kumar	secondary data analysis	1974 EPI vaccines: BCG, polio, measles, DTP	INDIA	1	1.92	А	1990 - 2006
2013	Kumar	secondary data analysis	DTP, MCV, & BCG	INDIA	1	1.92	В	NA
2015	Lanaspa	secondary data analysis	1974 EPI vaccines + Hep B + Hib (aka penta for some studies)	MOZAMBIQUE	0	5	А	2012
2020	LBDVCC	secondary data analysis and modelling	Measles	VARIOUS	0	5.0	А	2000 - 2019
2016	Li	cross-sectional survey?	Influenza	CHINA	60	100.0	А	2013
2010	Limwattananon	secondary data analysis	1974 EPI vaccines + Hep B + MR	THAILAND	1	2	А	2005 - 2006
2016	Lv	Cross-sectional surveys	Influenza	CHINA	60	NA	А	2012
2015	Martins	Cross-sectional surveys	Нер В	BRAZIL	18	100.0	А	2012 - 2013
2007	Mashal	secondary data analysis	1974 EPI vaccines: BCG, polio, measles, DTP	AFGHANISTAN	0	1	D	2000 - 2003
1997	Matthews	Secondary data analysis	1974 EPI vaccines: BCG, polio, measles, DTP	GHANA	0	5.0	С	1988
2006	Mfenyana	Cross-sectional surveys	Missing/Not given	SOUTH AFRICA	0	5	В	1999

Table 4 All studies used in literature review with summary characteristics. Please see the GitHub repository for all data. Year* denotes year of publication, Author* denotes first author surname

Year*	Author*	Study type	Vaccine	Country	Min age	Max age	Grade	Year of data
2007	Minh Thang	Secondary data analysis	1974 EPI vaccines: BCG, polio, measles, DTP	VIETNAM	0.917	1.92	D	2002
2020	Mishra	secondary data analysis	1974 EPI Vaccines + Hep B (HBV)	INDIA	1	5.0	В	NA
2009	Mohanty	secondary data analysis	1974 EPI vaccines: BCG, polio, measles, DTP	INDIA	1	1.92	В	1992 - 2006
2021	Muche Fenta	secondary data analysis	1974 EPI vaccines: BCG, polio, measles, DTP	VARIOUS	1	1.92	Α	2013 - 2017
2020	Nda'chi Deffo	secondary DHS data	1974 EPI vaccines: BCG, polio, measles, DTP	CAMEROON	0.83	5	Α	1991 - 2011
2021	Ndwandwe	Secondary data analysis	1974 EPI vaccines: BCG, polio, measles, DTP	SOUTH AFRICA	1	1.92	В	2016
2011	Nkonki	secondary data analysis	DTP, BCG, OPV	SOUTH AFRICA	0	0.461	Α	NA
2019	Nozaki	Secondary data analysis	DTP, MCV, & BCG	MYANMAR	1	1.92	Α	2015
2017	Ntenda	secondary data analysis	1974 EPI vaccines: BCG, polio, measles, DTP	MALAWI	1	1.92	Α	2004, 2010
2017	Oryema	cluster survey	1974 EPI vaccines + Hep B + Hib (aka penta for some studies)	UGANDA	0	5.0	Α	2013
2003	Pande	secondary data analysis	1974 EPI vaccines: BCG, polio, measles, DTP	INDIA	1	5.0	В	1992 - 1993
2020	Portnoy	secondary data analysis	Measles	VARIOUS	0	5.0	Α	NA
2018	Portnoy	secondary data analysis	Measles	VARIOUS	0	5.0	Α	NA
2013	Prakash	secondary data analysis	1974 EPI vaccines: BCG, polio, measles, DTP	INDIA	0	5.0	Α	2005 - 2006
2014	Prusty	DHS but broken down by gender coverage ratio	1974 EPI vaccines: BCG, polio, measles, DTP	INDIA	1	1.92	A	1992 - 2006
2015	Rammohan	secondary data analysis	DTP & MCV	INDIA	1	5	Α	2008
2018	Raza	DHS	1974 EPI vaccines + Hep B + Hib (aka penta for some studies)	PAKISTAN	NA	NA	А	2012 - 2013
2016	Restrepo-Méndez	secondary data analysis	1974 EPI vaccines: BCG, polio, measles, DTP	VARIOUS	0	18.0	Α	2001 - 2012
2016	Restrepo-Méndez	secondary data analysis	1974 EPI vaccines: BCG, polio, measles, DTP	VARIOUS	1	2.0	Α	2000 - 2013
2017	Sanoussi	secondary data analysis	Missing/Not given	TOGO	0	5	Α	1998 - 2013
2010	Semali	secondary data analysis	1974 EPI vaccines: BCG, polio, measles, DTP	TANZANIA	1	1.92	С	1990, 1996 2004
2020	Shibre	secondary data analysis	Measles	ETHIOPIA	1	1.92	Α	2000, 2005 2011, 2016
2014	Sissoko	Secondary data analysis	1974 EPI vaccines: BCG, polio, measles, DTP	INDIA	1	1.92	Α	2007 - 2008
2013	Soeung	Secondary data analysis	DTP & MCV	CAMBODIA	NA	NA	С	2000 - 2010
2020	Song	Secondary data analysis	1974 EPI vaccines: BCG, polio, measles, DTP	NEPAL	1	1.92	А	2016

Table 4 All studies used in literature review with summary characteristics. Please see the GitHub repository for all data. Year* denotes year of publication, Author* denotes first author surname

Year*	Author*	Study type	Vaccine	Country	Min age	Max age	Grade	Year of data
2015	Soura	Secondary data analysis	1974 EPI vaccines: BCG, polio, measles, DTP	VARIOUS	1	5	С	2010 - 2015
2019	Sowe	Secondary data analysis	1974 EPI vaccines: BCG, polio, measles, DTP	GAMBIA	1	1.92	Α	2013
2020	Srivastava	secondary data analysis	1974 EPI Vaccines + Hep B (HBV)	INDIA	1	5.0	Α	2015 - 2016
2015	Tsawe	secondary data analysis	Missing/Not given	Eswatini	0	18.0	Α	2006 - 2007
2016	Uddin	multiple surveys	DTP, Hep B, Hib, MR (measles/Rubella), BCG	BANGLADESH	1	1.92	Α	2013 - 2014
2017	Uthman	secondary data analysis	Polio	NIGERIA	1	1.92	Α	2013
2017	Uzochukwu	Cross-sectional with cluster sampling design	1974 EPI Vaccines + Hep B (HBV)	NIGERIA	0.75	5	В	2016
2017	van den Ent	Cross-sectional surveys	DTP	MADAGASCAR	NA	NA	C	2013 - 2015
2013	Van Malderen	Secondary data analysis	Measles	KENYA	1	1.92	В	2008 - 2009
2012	Victora	secondary data analysis	Measles	VARIOUS	NA	NA	Α	NA
2021	Wahl	secondary data analysis	1974 EPI vaccines: BCG, polio, measles, DTP	INDIA	1	2	Α	2005 - 2016
2019	Wariri	secondary data analysis	DTP & BCG	VARIOUS	1	1.92	Α	NA
2019	Wuneh	secondary data analysis	1974 EPI vaccines: BCG, polio, measles, DTP	ETHIOPIA	0.5	1.92	Α	2016 - 2017
2017	Xeuatvongsa	nationwide population-based cross-sectionalstudy that used data obtained through multistage cluster sampling	1974 EPI vaccines: BCG, polio, measles, DTP	LAOS	1	2.92	A	2014
2005	Xie	secondary data analysis	1974 EPI Vaccines + Hep B (HBV)	CHINA	0	7	Α	1991 - 1997
2019	Yang	secondary data analysis	Нер В	CHINA	16	45+	А	2008 - 2009

Abbreviations

BCG: Bacillus Calmette–Guérin; CASP: Critical Appraisal Skills Programme; DHS: Demographic and Health Survey; DTP: Diptheria, tetanus and pertussis (sometimes shown as DPT); EPI: Expanded Programme on Immunisation; GVAP: Global Vaccine Action Plan 2011-2020; HIC: High income country; IA2030: Immunisation Agenda 2030; LMIC: Low or middle income country; NPI: Non-pharmaceutical interventions; OPV: Oral polio vaccine; PRISMA: Preferred Reporting Items for Systematic Reviews and Meta-Analyses; PROSPERO: International Prospective Register of Systematic Reviews; SDG: Sustainable development goals; SIA: Supplementary immunisation activities

Acknowledgements

Not applicable.

Authors' contributions

HAA made substantial contributions to the acquisition and interpretation of data and substantially revised the work. AMH made substantial contributions to the acquisition and interpretation of data and substantially drafted and revised the work. SEL made substantial contributions to revisions of the work. JR made substantial contributions to revisions of the work. XL made substantial contributions to revisions of the work. KA made substantial contributions to revisions of the work. AP made substantial contributions to revisions of the work. EV made substantial contributions to revisions of the work. KW made substantial contributions to revisions of the work. NMF made substantial contributions to the conception of the work. JT made substantial contributions to the design of the work, acquisition and interpretation of data and has substantially revised it. KAMG made substantial contributions to the design of the work, acquisition, analysis and interpretation of data and has substantially drafted and revised it. HAA, AMH, SEL, JR, XL, KA, AP, EV, KW, NMF, JT, KAMG approved the submitted version of the manuscript and agree to be personally responsible for their author's contributions and will ensure that questions related to the accuracy or integrity of any part of the work are appropriately investigated, resolved, and the resolution documented in the literature.

Funding

This work was carried out as part of the Vaccine Impact Modelling Consortium (VIMC, www.vaccineimpact.org). VIMC is jointly funded by Gavi, the Vaccine Alliance, and by the Bill Melinda Gates Foundation. The views expressed are those of the authors and not necessarily those of the Consortium or its funders. The funders were given the opportunity to review this paper prior to publication, but the final decision on the content of the publication was taken by the authors. Consortium members received funding from Gavi and BMGF via VIMC during the course of the study. This work was supported, in whole or in part, by the Bill & Melinda Gates Foundation, via the Vaccine Impact Modelling Consortium (Grant Number OPP1157270 / INV-009125). AMH, SEL, JR, XL, KW, NMF, JT, KAMG also acknowledge funding from the MRC Centre for Global Infectious Disease Analysis (reference MR/R015600/1), jointly funded by the UK Medical Research Council (MRC) and the UK Foreign, Commonwealth Development Office (FCDO), under the MRC/FCDO Concordat agreement and is also part of the EDCTP2 programme supported by the European Union; and acknowledge funding by Community Jameel.

Availability of data and materials

The data and code analysed in this manuscript are available from the following GitHub repository https://github.com/mrc-ide/vaccinequity_litreview.

Declarations

Ethics approval and consent to participate

Not applicable

Consent for publication

Not applicable

Competing interests

The authors declare that they have no competing interests.

Author details

¹ Imperial College London, Praed Street, London, UK. ² London School of Hygiene and Tropical Medicine, Keppel Street, London, UK. ³ Center for Health

Decision Science, Harvard T H Chan School of Public Health, Cambridge, USA. ⁴Public Health England London, UK.

Received: 1 April 2022 Accepted: 17 May 2022 Published online: 11 June 2022

References

- Carter A, Msemburi W, Sim SY, A.M. Gaythorpe K, Lindstrand A, Hutubessy RCW. Modeling the impact of vaccination for the immunization agenda 2030: Deaths averted due to vaccination against 14 pathogens in 194 countries from 2021-2030. Electron J. 2021. https://doi.org/10.2139/ssrn.3830781.
- VanderEnde K, Gacic-Dobo M, Diallo MS, Conklin LM, Wallace AS. Global routine vaccination coverage - 2017. MMWR Morb Mortal Wkly Rep. 2018;67(45):1261–4. https://doi.org/10.15585/mmwr.mm6745a2.
- Cata-Preta BO, Santos TM, Mengistu T, Hogan DR, Barros AJD, Victora CG. Zero-dose children and the immunisation cascade: Understanding immunisation pathways in low and middle-income countries. Vaccine. 2021;39(32):4564–70. https://doi.org/10.1016/j.vaccine.2021.02.072.
- Global Vaccine Action Plan Monitoring, Evaluation & Accountability: Secretariat Annual Report 2020. https://www.who.int/publications/i/ item/global-vaccine-action-plan-monitoring-evaluationaccountability-secretariat-annual-report-2020. Accessed 19 Jan 2022.
- World Health Organization Immunization Agenda 2030. http://www. who.int/immunization/immunization_agenda_2030/en/. Accessed 01 Mar 2022
- Toor J, Li X, Jit M, Trotter C, Echeverria-Londono S, Hartner A-M, Roth J, Portnoy A, Abbas K, Ferguson NM, Gaythorpe KAM. COVID-19 impact on routine immunisations for vaccine-preventable diseases: Projecting the effect of different routes to recovery. medRxiv. 2022. https://doi.org/10.1101/2022.01.07.22268891.
- Restrepo-Méndez MC, Barros AJD, Wong KLM, Johnson HL, Pariyo G, Wehrmeister FC, Victora CG. Missed opportunities in full immunization coverage: findings from low- and lower-middle-income countries. Glob Health Action. 2016;9(0):30963. https://doi.org/10.3402/qha.v9.30963.
- Arsenault C, Johri M, Nandi A, Mendoza Rodríguez JM, Hansen PM, Harper S. Country-level predictors of vaccination coverage and inequalities in Gavi-supported countries. Vaccine. 2017;35(18):2479–88. https://doi.org/10.1016/j.vaccine.2017.03.029.
- WHO Regional Office for Africa. Business case for WHO immunization activities on the African continent 2018-2030. 2018. Technical report.
- Chepkurui V, Amponsah-Dacosta E, Haddison EC, Kagina BM. Characterization of national immunization programs in the context of public health emergencies: A case study of 13 countries in the WHO Africa region. Front Public Health. 2021;9:736532. https://doi.org/10. 3389/fpubh.2021.736532.
- Local Burden of Disease Vaccine Coverage Collaborators. Mapping routine measles vaccination in low- and middle-income countries. Nature. 2020;589(7842):415–9. https://doi.org/10.1038/s41586-020-03043-4
- Hosseinpoor AR, Bergen N, Schlotheuber A, Gacic-Dobo M, Hansen PM, Senouci K, Boerma T, Barros AJD. State of inequality in diphtheria-tetanus-pertussis immunisation coverage in low-income and middle-income countries: a multicountry study of household health surveys. Lancet Global Health. 2016;4(9):617–26. https://doi.org/10. 1016/S2214-109X(16)30141.
- 13. Deogaonkar R, Hutubessy R, Van Der Putten I, Evers S, Jit M. Systematic review of studies evaluating the broader economic impact of vaccination in low and middle income countries. BMC Public Health. 2012;12(1):1–9.
- Bärnighausen T, Bloom DE, Cafiero-Fonseca ET, O'Brien JC. Valuing vaccination. Proc Natl Acad Sci. 2014;111(34):12313–9.
- World Health Organization. STATE OF INEQUALITY: HIV, tuberculosis and malaria. 2021260. Technical report.
- Critical Appraisal Skills Programme. CASP checklist. 2019. https://caspuk.net/casp-tools-checklists/. Accessed 01 June 2021.
- Viechtbauer W. Conducting meta-analyses in R with the metafor package. J Stat Softw. 2010;36(3):1–48.
- Page MJ, McKenzie JE, Bossuyt PM, Boutron I, Hoffmann TC, Mulrow CD, Shamseer L, Tetzlaff JM, Akl EA, Brennan SE, et al. The PRISMA 2020 statement: an updated guideline for reporting systematic reviews. BMJ. 2021n71. https://doi.org/10.1136/bmj.n71.

- Ameyaw EK, Kareem YO, Ahinkorah BO, Seidu A-A, Yaya S. Decomposing the rural-urban gap in factors associated with childhood immunisation in sub-Saharan Africa: evidence from surveys in 23 countries. BMJ Global Health. 2021;6(1). https://doi.org/10.1136/bmjgh-2020-003773.
- Group CEA, Boerma JT, Bryce J, Kinfu Y, Axelson H, Victora CG. Mind the gap: equity and trends in coverage of maternal, newborn, and child health services in 54 countdown countries. Lancet. 2008;371(9620): 1259–67. https://doi.org/10.1016/S0140-6736(08)60560-7.
- Bonu S, Rani M, Razum O. Global public health mandates in a diverse world: the polio eradication initiative and the expanded programme on immunization in sub-Saharan Africa and South Asia,. Health Policy. 2004;70(3):327–45. https://doi.org/10.1016/j.healthpol.2004.04.005.
- Bosch-Capblanch X, Banerjee K, Burton A. Unvaccinated children in years of increasing coverage: how many and who are they? evidence from 96 low- and middle-income countries. Trop Med Int Health. 2012;17(6):697–710. https://doi.org/10.1111/j.1365-3156.2012.02989.x.
- Chakrabarti A, Grépin KA, Helleringer S. The impact of supplementary immunization activities on routine vaccination coverage: An instrumental variable analysis in five low-income countries. Plos ONE. 2019;14(2):0212049. https://doi.org/10.1371/journal.pone.0212049.
- Fenta SM, Biresaw HB, Fentaw KD, Gebremichael SG. Determinants of full childhood immunization among children aged 12-23 months in sub-Saharan Africa: a multilevel analysis using demographic and health survey data. Trop Med Health. 2021;49(1):29. https://doi.org/10.1186/ \$41182-021-00319-x.
- Gao Y, Kc A, Chen C, Huang Y, Wang Y, Zou S, Zhou H. Inequality in measles vaccination coverage in the "big six" countries of the WHO South-East Asia region. Hum Vaccines Immunotherapeutics. 2020;16(7): 1485–97. https://doi.org/10.1080/21645515.2020.1736450.
- Grundy J, Annear P, Chomat AM, Ahmed S, Biggs B-A. Improving average health and persisting health inequities—towards a justice and fairness platform for health policy making in Asia. Health Policy Plan. 2014;29(7):873–82. https://doi.org/10.1093/heapol/czt068.
- Helleringer S, Abdelwahab J, Vandenent M. Polio supplementary immunization activities and equity in access to vaccination: evidence from the demographic and health surveys. J Infect Dis. 2014;210(Suppl 1):531–9. https://doi.org/10.1093/infdis/jiu278.
- Hajizadeh M. Socioeconomic inequalities in child vaccination in low/middle-income countries: what accounts for the differences? J Epidemiol Community Health. 2018;72(8):719–25. https://doi.org/10. 1136/jech-2017-210296.
- Portnoy A, Jit M, Helleringer S, Verguet S. Comparative distributional impact of routine immunization and supplementary immunization activities in delivery of measles vaccine in low- and middle-income countries. Value Health. 2020;23(7):891–7. https://doi.org/10.1016/j.jval. 2020.03.012.
- Victora CG, Barros AJD, Axelson H, Bhutta ZA, Chopra M, França GVA, Kerber K, Kirkwood BR, Newby H, Ronsmans C, Boerma JT. How changes in coverage affect equity in maternal and child health interventions in 35 countdown to 2015 countries: an analysis of national surveys. Lancet. 2012;380(9848):1149–56. https://doi.org/10.1016/ 50140-6736(12)61427-5.
- 31. Wariri O, Edem B, Nkereuwem E, Nkereuwem OO, Umeh G, Clark E, Idoko OT, Nomhwange T, Kampmann B. Tracking coverage, dropout and multidimensional equity gaps in immunisation systems in West Africa, 2000-2017. BMJ Global Health. 2019;4(5):001713. https://doi.org/10.1136/bmjgh-2019-001713.
- Houweling TA, Kunst AE, Mackenbach JP. Measuring health inequality among children in developing countries: does the choice of the indicator of economic status matter? Int J Equity Health. 2003;2(1):8. https://doi.org/10.1186/1475-9276-2-8.
- Portnoy A, Jit M, Helleringer S, Verguet S. Impact of measles supplementary immunization activities on reaching children missed by routine programs. Vaccine. 2018;36(1):170–8. https://doi.org/10.1016/j. vaccine.2017.10.080.
- Fotso J-C, Ezeh AC, Madise NJ, Ciera J. Progress towards the child mortality millennium development goal in urban sub-Saharan Africa: the dynamics of population growth, immunization, and access to clean water. BMC Public Health. 2007;7:218. https://doi.org/10.1186/1471-2458-7-218.

- Matthews Z, Diamond I. Child immunisation in Ghana: the effects of family, location and social disparity. J Biosoc Sci. 1997;29(3):327–43. https://doi.org/10.1017/s0021932097003271.
- Li T, Lv M, Lei T, Wu J, Pang X, Deng Y, Xie Z. Who benefits most from influenza vaccination policy: a study among the elderly in Beijing, China, Int J Equity Health. 2016;15:45. https://doi.org/10.1186/s12939-016-0332-x.
- Martins S, Livramento A. d., Andrigueti M, Kretzer IF, Machado MJ, Spada C, Treitinger A. Vaccination coverage and immunity against hepatitis B among HIV-infected patients in South Brazil. Braz J Infect Dis. 2015;19(2):181–6. https://doi.org/10.1016/j.bjid.2014.12.002.
- Uthman OA, Adedokun ST, Olukade T, Watson S, Adetokunboh O, Adeniran A, Oyetoyan SA, Gidado S, Lawoko S, Wiysonge CS. Children who have received no routine polio vaccines in Nigeria: Who are they and where do they live?. Hum Vaccines Immunotherapeutics. 2017;13(9):2111–22. https://doi.org/10.1080/21645515.2017.1336590.
- Hong R, Chhea V. Trend and inequality in immunization dropout among young children in Cambodia. Matern Child Health J. 2010;14(3): 446–52. https://doi.org/10.1007/s10995-009-0466-1.
- Rammohan A, Awofeso N. District-level variations in childhood immunizations in India: The role of socio-economic factors and health infrastructure. Soc Sci Med. 2015;145:163–72. https://doi.org/10.1016/j. socscimed.2015.05.004.
- 41. Chan Soeung S, Grundy J, Duncan R, Thor R, Bilous JB. From reaching every district to reaching every community: analysis and response to the challenge of equity in immunization in Cambodia. Health Policy Plann. 2013;28(5):526–35. https://doi.org/10.1093/heapol/czs096.
- Soura AB, Mberu B, Elungata P, Lankoande B, Millogo R, Beguy D, Compaore Y. Understanding inequities in child vaccination rates among the urban poor: evidence from Nairobi and Ouagadougou health and demographic surveillance systems. J Urban Health. 2015;92(1):39–54. https://doi.org/10.1007/s11524-014-9908-1.
- Gram L, Soremekun S, ten Asbroek A, Manu A, O'Leary M, Hill Z, Danso S, Amenga-Etego S, Owusu-Agyei S, Kirkwood BR. Socio-economic determinants and inequities in coverage and timeliness of early childhood immunisation in rural Ghana. Trop Med Int Health. 2014;19(7):802–11. https://doi.org/10.1111/tmi.12324.
- 44. Gavi, the Vaccine Alliance. Gavi 2016-2020 strategic indicators baselines and targets. 2016. https://www.gavi.org/sites/default/files/document/gavi-2016-2020-strategy-indicator-baselines-and-targetspdf.pdf. Accessed 03 Mar 2022.
- Cui F, Liang X, Gong X, Chen Y, Wang F, Zheng H, Wu Z, Miao N, Hadler SC, Hutin YJ, Luo H, Yang W. Preventing hepatitis b though universal vaccination: reduction of inequalities through the Gavi China project. Vaccine. 2013;31(Suppl 9):29–35. https://doi.org/10.1016/j. vaccine.2012.07.048.
- Hu Y, Wang Y, Chen Y, Liang H. Analyzing the urban-rural vaccination coverage disparity through a fair decomposition in Zhejiang Province, China. Int J Env Res Public Health. 2019;16(22). https://doi.org/10.3390/ ijerph16224575.
- Xie J, Dow WH. Longitudinal study of child immunization determinants in China. Soc Sci Med. 2005;61(3):601–11. https://doi.org/10.1016/j. socscimed.2004.12.016.
- 48. Lv M, Fang R, Wu J, Pang X, Deng Y, Lei T, Xie Z. The free vaccination policy of influenza in Beijing, China: The vaccine coverage and its associated factors. Vaccine. 2016;34(18):2135–40. https://doi.org/10.1016/j.vaccine.2016.02.032.
- Hu Y, Wang Y, Chen Y, Li Q. Determinants of inequality in the up-to-date fully immunization coverage among children aged 24-35 months: Evidence from Zhejiang province, East China, Hum Vaccines Immunotherapeutics. 2017;13(8):1902–7. https://doi.org/10.1080/ 21645515.2017.1327108.
- Sowe A, Johansson K. Disentangling the rural-urban immunization coverage disparity in The Gambia: A Fairlie decomposition. Vaccine. 2019;37(23):3088–96. https://doi.org/10.1016/j.vaccine.2019.04.062.
- Hajizadeh M. Decomposing socioeconomic inequality in child vaccination in the Gambia, the Kyrgyz Republic and Namibia, Vaccine. 2019;37(44):6609–16. https://doi.org/10.1016/j.vaccine.2019.09.054.
- 52. Andrade MV, Noronha KVMDS, Queiroz Barbosa AC, Souza MN, Calazans JA, Carvalho LRD, Rocha TAH, Silva NC. Family health strategy and equity in prenatal care: a population based cross-sectional study in

- Minas Gerais, Brazil. Int J Equity Health. 2017;16(1):24. https://doi.org/10. 1186/s12939-016-0503-9.
- 53. Branco FLCC, Pereira TM, Delfino BM, Braña AM, Oliart-Guzmán H, Mantovani SAS, Martins AC, Oliveira C. S. d. M., Ramalho AA, Codeço CT, da Silva-Nunes M. Socioeconomic inequalities are still a barrier to full child vaccine coverage in the Brazilian Amazon: a cross-sectional study in Assis Brasil, Acre, Brazil, Int J Equity Health. 2014;13:118. https://doi.org/10.1186/s12939-014-0118-y.
- Ambel AA, Andrews C, Bakilana AM, Foster EM, Khan Q, Wang H. Examining changes in maternal and child health inequalities in Ethiopia. Int J Equity Health. 2017;16(1):152. https://doi.org/10.1186/s12939-017-0648-1
- Shibre G, Zegeye B, Idriss-Wheeler D, Yaya S. Inequalities in measles immunization coverage in Ethiopia: a cross-sectional analysis of demographic and health surveys 2000-2016. BMC Infect Dis. 2020;20(1): 481. https://doi.org/10.1186/s12879-020-05201-5.
- Geweniger A, Abbas KM. Childhood vaccination coverage and equity impact in Ethiopia by socioeconomic, geographic, maternal, and child characteristics. Vaccine. 2020;38(20):3627–38. https://doi.org/10.1016/j. vaccine.2020.03.040.
- Devasenapathy N, Ghosh Jerath S, Sharma S, Allen E, Shankar AH, Zodpey S. Determinants of childhood immunisation coverage in urban poor settlements of Delhi, India: a cross-sectional study. BMJ Open. 2016;6(8):013015. https://doi.org/10.1136/bmjopen-2016-013015.
- Pande RP, Yazbeck AS. What's in a country average? wealth, gender, and regional inequalities in immunization in India. Soc Sci Med. 2003;57(11): 2075–88. https://doi.org/10.1016/s0277-9536(03)00085-6.
- Gaudin S, Yazbeck AS. Immunization in India 1993-1999: wealth, gender, and regional inequalities revisited. Soc Sci Med. 2006;62(3):694–706. https://doi.org/10.1016/j.socscimed.2005.06.042.
- Srivastava S, Fledderjohann J, Upadhyay AK. Explaining socioeconomic inequalities in immunisation coverage in India: new insights from the fourth national family health survey (2015-16). BMC Pediatr. 2020;20(1): 295. https://doi.org/10.1186/s12887-020-02196-5.
- Kumar C, Singh PK, Rai RK. Coverage gap in maternal and child health services in India: assessing trends and regional deprivation during 1992-2006. J Public Health. 2013;35(4):598–606. https://doi.org/10.1093/ pubmed/fds108.
- Kannankeril Joseph VJ. Understanding inequalities in child immunization in India: a decomposition approach. J Biosoc Sci. 2021;1–13. https://doi.org/10.1017/S0021932021000110.
- 63. Mishra PS, Choudhary PK, Anand A. Migration and child health: Understanding the coverage of child immunization among migrants across different socio-economic groups in India. Child Youth Serv Rev. 2020;119:105684. https://doi.org/10.1016/j.childyouth.2020.105684.
- Prusty RK, Kumar A. Socioeconomic dynamics of gender disparity in childhood immunization in India, 1992-2006. Plos ONE. 2014;9(8): 104598. https://doi.org/10.1371/journal.pone.0104598.
- Sissoko D, Trottier H, Malvy D, Johri M. The influence of compositional and contextual factors on non-receipt of basic vaccines among children of 12-23-month old in India: a multilevel analysis. Plos ONE. 2014;9(9): 106528. https://doi.org/10.1371/journal.pone.0106528.
- Clouston S, Kidman R, Palermo T. Social inequalities in vaccination uptake among children aged 0-59 months living in Madagascar: an analysis of Demographic and Health Survey data from 2008 to 2009. Vaccine. 2014;32(28):3533–9. https://doi.org/10.1016/j.vaccine.2014.04. 030.
- Goodson JL, Kulkarni MA, Vanden Eng JL, Wannemuehler KA, Cotte AH, Desrochers RE, Randriamanalina B, Luman ET. Improved equity in measles vaccination from integrating insecticide-treated bednets in a vaccination campaign, Madagascar. Trop Med Int Health. 2012;17(4): 430–7. https://doi.org/10.1111/j.1365-3156.2011.02953.x.
- Abebe DS, Nielsen VO, Finnvold JE. Regional inequality and vaccine uptake: a multilevel analysis of the 2007 welfare monitoring survey in Malawi. BMC Public Health. 2012;12:1075. https://doi.org/10.1186/1471-2458-12-1075.
- Ntenda PAM, Chuang K-Y, Tiruneh FN, Chuang Y-C. Analysis of the effects of individual and community level factors on childhood immunization in Malawi. Vaccine. 2017;35(15):1907–17. https://doi.org/ 10.1016/j.vaccine.2017.02.036.

- Boulton ML, Carlson BF, Power LE, Wagner AL. Socioeconomic factors associated with full childhood vaccination in Bangladesh, 2014. Int J Infect Dis. 2018;69:35–40. https://doi.org/10.1016/j.ijid.2018.01.035.
- Chowdhury A, Bhuiya A, Mahmud S, Salam A, Karim F. Immunization divide: Who do get vaccinated in Bangladesh?. J Health Popul Nutr. 2003;21(3):193–204.
- Hanifi SMA, Ravn H, Aaby P, Bhuiya A. Where girls are less likely to be fully vaccinated than boys: Evidence from a rural area in Bangladesh. Vaccine. 2018;36(23):3323–30. https://doi.org/10.1016/j.vaccine.2018.04. 059.
- Uddin MJ, Shamsuzzaman M, Horng L, Labrique A, Vasudevan L, Zeller K, Chowdhury M, Larson CP, Bishai D, Alam N. Use of mobile phones for improving vaccination coverage among children living in rural hard-to-reach areas and urban streets of Bangladesh. Vaccine. 2016;34(2):276–83. https://doi.org/10.1016/j.vaccine.2015.11.024.
- Egondi T, Oyolola M, Mutua MK, Elung'ata P. Determinants of immunization inequality among urban poor children: evidence from Nairobi's informal settlements. Int J Equity Health. 2015;14:24. https:// doi.org/10.1186/s12939-015-0154-2.
- Joseph NK, Macharia PM, Ouma PO, Mumo J, Jalang'o R, Wagacha PW, Achieng VO, Ndung'u E, Okoth P, Muñiz M, Guigoz Y, Panciera R, Ray N, Okiro EA. Spatial access inequities and childhood immunisation uptake in Kenya. BMC Public Health. 2020;20(1):1407. https://doi.org/10. 1186/s12889-020-09486-8.
- 76. Van Malderen C, Ogali I, Khasakhala A, Muchiri SN, Sparks C, Van Oyen H, Speybroeck N. Decomposing Kenyan socio-economic inequalities in skilled birth attendance and measles immunization. Int J Equity Health. 2013;12:3. https://doi.org/10.1186/1475-9276-12-3.
- Mashal T, Nakamura K, Kizuki M, Seino K, Takano T. Impact of conflict on infant immunisation coverage in Afghanistan: a countrywide study 2000-2003. Int J Equity Health. 2007;6:23. https://doi.org/10.1186/1476-072Y-6-23
- Fernandez R, Awofeso N, Rammohan A. Determinants of apparent rural-urban differentials in measles vaccination uptake in Indonesia. Rural Remote Health. 2011;11(3):1702.
- Herliana P, Douiri A. Determinants of immunisation coverage of children aged 12-59 months in Indonesia: a cross-sectional study. BMJ Open. 2017;7(12):015790. https://doi.org/10.1136/bmjopen-2016-015790.
- Antai D. Migration and child immunization in Nigeria: individual- and community-level contexts. BMC Public Health. 2010;10:116. https://doi. org/10.1186/1471-2458-10-116.
- Ataguba JE, Ojo KO, Ichoku HE. Explaining socio-economic inequalities in immunization coverage in Nigeria. Health Policy Plan. 2016;31(9): 1212–24. https://doi.org/10.1093/heapol/czw053.
- 82. Asif AM, Akbar M, Tahir MR, Arshad IA. Role of maternal education and vaccination coverage: evidence from Pakistan demographic and health survey. Asia Pac J Public Health. 2019;31(8):679–88. https://doi.org/10.1177/1010539519889765.
- Imran W, Abbas F, Javed SA. What is causing high polio vaccine dropout among Pakistani children?. Public Health. 2018;164:16–25. https://doi.org/10.1016/j.puhe.2018.07.008.
- 84. Lanaspa M, Balcells R, Sacoor C, Nhama A, Aponte JJ, Bassat Q. The performance of the expanded programme on immunization in a rural area of Mozambique. Acta Tropica. 2015;149:262–6. https://doi.org/10.1016/j.actatropica.2015.06.007.
- Devkota S, Butler C. Caste-ethnic disparity in vaccine use among 0- to 5-year-old children in Nepal: a decomposition analysis. Int J Public Health. 2016;61(6):693–9. https://doi.org/10.1007/s00038-016-0789-9.
- Song IH, Palley E, Atteraya MS. Inequalities in complete childhood immunisation in Nepal: results from a population-based cross-sectional study. BMJ Open. 2020;10(9):037646. https://doi.org/10.1136/bmjopen-2020-037646.
- Kc A, Nelin V, Raaijmakers H, Kim HJ, Singh C, Maalqvist M. Increased immunization coverage addresses the equity gap in Nepal. Bull World Health Organ. 2017;95(4):261–9. https://doi.org/10.2471/BLT.16.1783.
- Ndwandwe D, Nnaji CA, Mashunye T, Uthman OA, Wiysonge CS. Incomplete vaccination and associated factors among children aged 12-23 months in South Africa: an analysis of the South African demographic and health survey 2016. Hum Vaccines Immunotherapeutics. 2021;17(1): 247–54. https://doi.org/10.1080/21645515.2020.1791509.

- Sanoussi Y. Measurement and analysis of inequality of opportunity in access of maternal and child health care in Togo. BMC Health Serv Res. 2017;17(Suppl 2):699. https://doi.org/10.1186/s12913-017-2647-8.
- Nkonki LL, Chopra M, Doherty TM, Jackson D, Robberstad B. Explaining household socio-economic related child health inequalities using multiple methods in three diverse settings in South Africa, Int J Equity Health. 2011;10:13. https://doi.org/10.1186/1475-9276-10-13.
- Oryema P, Babirye JN, Baguma C, Wasswa P, Guwatudde D. Utilization of outreach immunization services among children in Hoima District, Uganda: a cluster survey. BMC Res Notes. 2017;10(1):111. https://doi.org/ 10.1186/s13104-017-2431-1.
- Grabowsky M, Farrell N, Hawley W, Chimumbwa J, Hoyer S, Wolkon A, Selanikio J. Integrating insecticide-treated bednets into a measles vaccination campaign achieves high, rapid and equitable coverage with direct and voucher-based methods. Trop Med Int Health. 2005;10(11): 1151–60. https://doi.org/10.1111/j.1365-3156.2005.01502.x.
- 93. Minh Thang N, Bhushan I, Bloom E, Bonu S. Child immunization in Vietnam: situation and barriers to coverage. J Biosoc Sci. 2007;39(1): 41–58. https://doi.org/10.1017/S0021932006001234.
- Nozaki I, Hachiya M, Kitamura T. Factors influencing basic vaccination coverage in Myanmar: secondary analysis of 2015 Myanmar demographic and health survey data. BMC Public Health. 2019;19(1):242. https://doi.org/10.1186/s12889-019-6548-0.
- 95. Joshi N, Bolorhon B, Narula I, Zhu S, Manaseki-Holland S. Social and environmental determinants of child health in Mongolia across years of rapid economic growth: 2000-2010. Int J Equity Health. 2017;16(1):189. https://doi.org/10.1186/s12939-017-0684-x.
- Gupta M, Thakur JS, Kumar R. Reproductive and child health inequities in Chandigarh Union Territory of India, J Urban Health. 2008;85(2):291–9. https://doi.org/10.1007/s11524-007-9250-y.
- Hu Y, Liang H, Wang Y, Chen Y. Inequities in childhood vaccination coverage in Zhejiang, province: Evidence from a decomposition analysis on two-round surveys. Int J Environ Res Public Health. 2018;15(9). https://doi.org/10.3390/ijerph15092000.
- Nda'chi Deffo R, Fomba Kamga B. Do the dynamics of vaccine programs improve the full immunization of children under the age of five in Cameroon?. BMC Health Serv Res. 2020;20(1):953. https://doi.org/10. 1186/s12913-020-05745-x.
- Goli S, James KS, Pallikadavath S, Mishra US, Irudaya Rajan S, Prasad RD, Salve PS. Perplexing condition of child full immunisation in economically better off Gujarat in India: An assessment of associated factors. Vaccine. 2020;38(36):5831–41. https://doi.org/10.1016/j.vaccine.2020.06.041.
- Bonu S, Rani M, Baker TD. The impact of the national polio immunization campaign on levels and equity in immunization coverage: evidence from rural North India, Soc Sci Med. 2003;57(10): 1807–19. https://doi.org/10.1016/s0277-9536(03)00056-x.
- Adebowale A, Obembe T, Bamgboye E. Relationship between household wealth and childhood immunization in core-North Nigeria,. Afr Health Sci. 2019;19(1):1582–93. https://doi.org/10.4314/ahs.v19i1.33.
- Goli S, Doshi R, Perianayagam A. Pathways of economic inequalities in maternal and child health in urban India: a decomposition analysis. Plos ONE. 2013;8(3):58573. https://doi.org/10.1371/journal.pone.0058573.
- Tsawe M, Moto A, Netshivhera T, Ralesego L, Nyathi C, Susuman AS. Factors influencing the use of maternal healthcare services and childhood immunization in Swaziland. Int J Equity Health. 2015;14:32. https://doi.org/10.1186/s12939-015-0162-2.
- Semali IA. Trends in immunization completion and disparities in the context of health reforms: the case study of Tanzania. BMC Health Serv Res. 2010;10:299. https://doi.org/10.1186/1472-6963-10-299.
- Xeuatvongsa A, Hachiya M, Miyano S, Mizoue T, Kitamura T.
 Determination of factors affecting the vaccination status of children aged 12-35 months in Lao People's Democratic Republic, Heliyon. 2017;3(3):00265. https://doi.org/10.1016/j.heliyon.2017.e00265.
- Yang Y, Zhao X, Qiu P, Ma X, Chou C-P. Integrating spatial technology into studying the generational differences of migrants' health protection status in urban China. Int J Equity Health. 2015;14:27. https://doi.org/10.1186/s12939-015-0159-x.
- Uzochukwu BS, Okeke CC, Envuladu E, Mbachu C, Okwuosa C, Onwujekwe OE. Inequity in access to childhood immunization in Enugu urban, Southeast Nigeria, Niger J Clin Pract. 2017;20(8):971–7. https:// doi.org/10.4103/njcp.njcp_375_16.

- Wahl B, Gupta M, Erchick DJ, Patenaude BN, Holroyd TA, Sauer M, Blunt M, Santosham M, Limaye RJ. Change in full immunization inequalities in Indian children 12-23 months: an analysis of household survey data. BMC Public Health. 2021;21(1):841. https://doi.org/10.1186/ s12889-021-10849-y.
- 109. Kumar C, Singh PK, Singh L, Rai RK. Socioeconomic disparities in coverage of full immunisation among children of adolescent mothers in India, 1990-2006: a repeated cross-sectional analysis. BMJ Open. 2016;6(8):009768. https://doi.org/10.1136/bmjopen-2015-009768.
- Arokiasamy P, Jain K, Goli S, Pradhan J. Health inequalities among urban children in india: a comparative assessment of Empowered Action Group (EAG) and South Indian states,. J Biosoc Sci. 2013;45(2):167–85. https://doi.org/10.1017/S0021932012000211.
- 111. Mohanty SK, Pathak PK. Rich-poor gap in utilization of reproductive and child health services in India, 1992-2005. J Biosoc Sci. 2009;41(3):381–98. https://doi.org/10.1017/S002193200800309.
- 112. Khan MMH, Krämer A, Khandoker A, Prüfer-Krämer L, Islam A. Trends in sociodemographic and health-related indicators in Bangladesh, 1993-2007: will inequities persist? Bull World Health Organ. 2011;89(8): 583–93. https://doi.org/10.2471/BLT.11.0874.
- Prakash R, Kumar A. Urban poverty and utilization of maternal and child health care services in India. J Biosoc Sci. 2013;45(4):433–49. https://doi. org/10.1017/S0021932012000831.
- 114. Mfenyana K, Griffin M, Yogeswaran P, Modell B, Modell M, Chandia J, Nazareth I. Socio-economic inequalities as a predictor of health in South Africa—the Yenza cross-sectional study. S Afr Med J Suid-Afrikaanse Tydskrif Vir Geneeskunde. 2006;96(4):323–30.
- Restrepo-Méndez MC, Barros AJ, Wong KL, Johnson HL, Pariyo G, França GV, Wehrmeister FC, Victora CG. Inequalities in full immunization coverage: trends in low- and middle-income countries. Bull World Health Organ. 2016;94(11):794–805. https://doi.org/10.2471/BLT.15.1621.
- Wuneh AD, Medhanyie AA, Bezabih AM, Persson L. Å., Schellenberg J, Okwaraji YB. Wealth-based equity in maternal, neonatal, and child health services utilization: a cross-sectional study from Ethiopia. Int J Equity Health. 2019;18(1):201. https://doi.org/10.1186/s12939-019-1111-2.
- 117. Khowaja AR, Zaman U, Feroze A, Rizvi A, Zaidi AKM. Routine EPI coverage: subdistrict inequalities and reasons for immunization failure in a rural setting in Pakistan. Asia Pac J Public Health. 2015;27(2):1050–9. https://doi.org/10.1177/1010539511430850.
- 118. Raza O, Lodhi FS, Morasae EK, Majdzadeh R. Differential achievements in childhood immunization across geographical regions of Pakistan: analysis of wealth-related inequality. Int J Equity Health. 2018;17(1):122. https://doi.org/10.1186/s12939-018-0837-6.
- Limwattananon S, Tangcharoensathien V, Prakongsai P. Equity in maternal and child health in Thailand. Bull World Health Organ. 2010;88(6):420–7. https://doi.org/10.2471/BLT.09.0687.
- Kusuma D, Thabrany H, Hidayat B, McConnell M, Berman P, Cohen J. New evidence on the impact of large-scale conditional cash transfers on child vaccination rates: The case of a clustered-randomized trial in Indonesia. World Dev. 2017;98:497–505. https://doi.org/10.1016/j. worlddev.2017.05.007.
- 121. van den Ent MMVX, Yameogo A, Ribaira E, Hanson CM, Ratoto R, Rasolomanana S, Foncha C, Gasse F. Equity and immunization supply chain in Madagascar. Vaccine. 2017;35(17):2148–54. https://doi.org/10.1016/j.vaccine.2016.11.099.
- 122. Arsenault C, Harper S, Nandi A, Mendoza Rodríguez JM, Hansen PM, Johri M. Monitoring equity in vaccination coverage: A systematic analysis of demographic and health surveys from 45 gavi-supported countries. Vaccine. 2017;35(6):951–9. https://doi.org/10.1016/j.vaccine.2016.12.041.
- 123. Munthali AC. Determinants of vaccination coverage in Malawi: evidence from the demographic and health surveys. Malawi Med J. 2007;19(2): 79–82
- 124. Hu Y, Chen Y, Wang Y, Liang H, Lv H. The trends of socioeconomic inequities in full vaccination coverage among children aged 12–23 months from 2000 to 2017: evidence for mitigating disparities in vaccination service in Zhejiang province. Hum Vaccines Immunotherapeutics. 2021;17(3):810–7.
- Mathew JL. Inequity in childhood immunization in India: a systematic review. Indian Pediatr. 2012;49(3):203–23.
- 126. Williams SV, Akande T, Abbas K. Systematic review of social determinants of childhood immunisation in low- and middle-income

- countries and equity impact analysis of childhood vaccination coverage in Nigeria. 2022. https://doi.org/10.1101/2022.01.24.22269771.
- Cata-Preta BO, Santos TM, Wendt A, Hogan DR, Mengistu T, Barros AJ, Victora CG. Ethnic disparities in immunisation: analyses of zero-dose prevalence in 64 low- and middle-income countries. medRxiv. 2022. https://doi.org/10.1101/2022.02.09.22270671.
- Arat A, Burström B, Östberg V, Hjern A. Social inequities in vaccination coverage among infants and pre-school children in Europe and Australia

 –a systematic review. BMC Public Health. 2019;19(1):1

 –10.
- Singh S, Roy S, Sahu K. Immunization during COVID-19: let the ninja dance with the dragon. Journal of Health Research. 2021282–285. https://search.bvsalud.org/global-literature-on-novel-coronavirus-2019-ncov/resource/en/covidwho-1228652. Accessed 9 June 2022.
- Silveira MF, Tonial CT, Maranhão AGK, Teixeira AM, Hallal PC, Menezes AMB, Horta BL, Hartwig FP, Barros AJ, Victora CG. Missed childhood immunizations during the COVID-19 pandemic in Brazil: Analyses of routine statistics and of a national household survey. Vaccine. 2021;39(25):3404–3409. https://doi.org/10.1016/j.vaccine.2021.04.046.
- 131. Ahmed T, Rahman AE, Amole TG, Galadanci H, Matjila M, Soma-Pillay P, Gillespie BM, El Arifeen S, Anumba DO. The effect of COVID-19 on maternal newborn and child health (MNCH) services in Bangladesh, Nigeria and South Africa: call for a contextualised pandemic response in LMICs. Int J Equity Health. 2021;20(1):1–6.
- 132. Gaythorpe KAM, Abbas K, Huber J, Karachaliou A, Thakkar N, Woodruff K, Li X, Echeverria-Londono S, VIMC Working Group on COVID-19 Impact on Vaccine Preventable Disease, Ferrari M, Jackson ML, McCarthy K, Perkins TA, Trotter C, Jit M. Impact of COVID-19-related disruptions to measles, meningococcal A, and yellow fever vaccination in 10 countries. eLife. 2021;10:e67023. https://doi.org/10.7554/eLife.67023.
- Eaton L. Covid-19: WHO warns against "vaccine nationalism" or face further virus mutations. BMJ. 2021n292. https://doi.org/10.1136/bmj. n292.
- 134. Rzymski P, Camargo CA, Fal A, Flisiak R, Gwenzi W, Kelishadi R, Leemans A, Nieto JJ, Ozen A, Perc M, et al. COVID-19 vaccine boosters: The good, the bad, and the ugly. Vaccines. 2021;9(11):1299.
- Zar HJ, Dawa J, Fischer GB, Castro-Rodriguez JA. Challenges of COVID-19 in children in low-and middle-income countries. Paediatr Respir Rev. 2020;35:70–74.
- Mesa-Vieira C, Botero-Rodríguez F, Padilla-Muñoz A, Franco OH, Gómez-Restrepo C. The dark side of the moon: global challenges in the distribution of vaccines and implementation of vaccination plans against COVID-19. Maturitas. 2021;149:37-39.
- 137. Lancet T. Access to COVID-19 vaccines: looking beyond COVAX. Lancet (London, England). 2021;397(10278):941.

Publisher's Note

Springer Nature remains neutral with regard to jurisdictional claims in published maps and institutional affiliations.

Ready to submit your research? Choose BMC and benefit from:

- fast, convenient online submission
- thorough peer review by experienced researchers in your field
- rapid publication on acceptance
- support for research data, including large and complex data types
- gold Open Access which fosters wider collaboration and increased citations
- maximum visibility for your research: over 100M website views per year

At BMC, research is always in progress.

Learn more biomedcentral.com/submissions

