

#### COVID-19

# Knowledge and practice of Protective Personal Equipment (PPE) among healthcare providers in Saudi Arabia during the early stages of COVID-19 pandemic in 2020

MONA ASHOOR, SAAD ALSHAMMARI, FAHAD ALZAHRANI, NOORAH ALMULHEM, ZAID ALMUBARAK, ALI ALHAYEK, AHMED ALRAHIM, ABDULLAH ALARDHI

Department of Otolaryngology Head and Neck Surgery, King Fahad Hospital of the University, College of Medicine, Imam Abdulrahman Bin Faisal University, Dammam, Saudi Arabia

#### Keywords

COVID-19 • Pandemic • Protective personal equipment • Donning • Doffing • Healthcare providers

#### Summary

Introduction. Healthcare providers are at high risk of becoming infected when taking care of patients who have COVID-19, especially while attending aerosol generating procedures. Protective personal equipment must be used in the correct manner to prevent transmission of the disease. Published protocols on protective personal equipment (PPE) donning and doffing have been issued by disease control agencies. Methods. A questionnaire-based cross-sectional study was designed. An online anonymous questionnaire, which was validated and tested for reliability, focused on PPE related knowledge, donning and doffing practices of healthcare providers across the eastern region of Saudi Arabia. Results. A total of 312 healthcare providers across the eastern region of Saudi Arabia participated in the study, 208 physicians (66.7%) and 104 non-physicians (33.3%). Results indicate poor

practice regarding PPE donning (13.8% reported the correct sequence) and PPE doffing (3.5% reported the correct sequence) among participants. In addition, practice and confidence scores regarding other issues with PPE were analyzed. Based on questionnaire responses, being male (T=2.825; p=0.008), being a non-physician (T=-2.120; p=0.014) and being an allied medical professional (F=5.379; p=0.003) were significantly associated with higher confidence levels. Also, being a consultant was significantly associated with higher practice scores (F=4.774; p=0.008). Conclusion. The study demonstrates deficiencies among healthcare providers in following the recommended practices for correctly using PPE during the pandemic. Poor practice in PPE donning and doffing necessitates additional educational and training programs focused on infection control practices.

# Introduction

In December 2019, the world became aware of a highly contagious respiratory infectious disease that first presented itself in Wuhan, China [1]. The disease is caused by a novel coronavirus known as severe acute respiratory virus 2 (SARS-COV-2) [2]. While the original source of the virus remains unidentified, available genetic data suggest a zoonotic origin [3], and human-to-human transmission has been confirmed. Respiratory infection can be transmitted by respiratory droplet particles, which range from 5-10 micrometers in diameter. Droplet transmission occurs when an individual moves into close proximity to an infected person who is exhibiting respiratory symptoms such as sneezing and coughing. The transmission of COVID-19 can occur either directly through mucosal surfaces, such as the mouth, nose, and conjunctiva, or indirectly, by touching the patient's surroundings where the droplets have fallen [4]. Airborne particles are capable of being suspended in the air for long periods of time, ranging between 1.5 h for 3 µm diameter particles to 12 h for 1 µm diameter particles, compared to 10 µm diameter particles that will settle in 8.2 minutes [4, 5]. Airborne

particles can also travel more than one meter [5]. As one mode of transmission of COVID-19 is droplet particles [6], airborne transmission might be possible during aerosol generating procedures including the following: endotracheal intubation, open suction, bronchoscopy, nebulized treatment, manual ventilation, turning the patient to a prone position, disconnecting the patient from the ventilator, non-invasive positive pressure ventilation, tracheostomy, and cardiopulmonary resuscitation [5].

On February 11, 2020, the World Health Organization (WHO) named the disease, Corona Virus Disease 2019 (COVID-19) [7]. In March 2020, Saudi Arabia registered its first case of COVID-19 [8]. Due to the rapid spread of the disease, on March 11, 2020, WHO recognized COVID-19 as a global pandemic [9]. As of the date of this manuscript's writing, the total number of cases across the globe had reached more than 80 million, with more than one million deaths occurring worldwide [10]. Healthcare providers (HCPs) are at high risk of becoming infected themselves while caring for patients who are positive for COVID-19. The main mode of transmission is respiratory droplets; therefore, being in close proximity to an individual who has

tested positive for the virus while they sneeze and/or cough, or performing aerosol generating procedures on these patients such as intubation, tracheostomy, and endotracheal suction on, are considered to be very high sources of transmission of the disease to HCPs [6]. Healthcare providers of any age who have certain chronic medical illness have a higher chance of severe COVID-19 infection. These medical conditions include the following: moderate to severe asthma, chronic kidney disease, chronic lung disease, diabetes mellitus, hemoglobin disorders, immune compromised state, liver disease, pregnancy, serious cardiac and cerebrovascular conditions, obesity (BMI > 30), and smoking [3].

Because of the high risk of exposure to SARS-COV-2, as well as a variety of other pathogens, protective personal equipment (PPE) is an important tool for preventing disease transmission, when used in the correct manner [11]. The United States Centers for Disease Control and Prevention (CDC) has published a protocol that describes how to put on (don) and take off (doff) PPE when caring for patients with COVID-19 [12]. Lack of basic knowledge about how to properly use PPE might increase the risk of infection, even when the provider wears all the required equipment. WHO has estimated that 89 million medical masks, 76 million gloves, and 1.6 million face masks have been needed worldwide each month during the pandemic [13].

Rise in demand without a secure chain of supply, as well as misuse of equipment, increases the chance of exhausting PPE supplies. Therefore, healthcare providers need to know how and when to best use PPE to get maximum protection, while preserving resources. In our study we want to evaluate whether HCPs in this region of the world have the required knowledge to practice safe and efficient PPE usage especially during this pandemic. To the best of our knowledge, there is currently only one published study, conducted in Canada, where PPE donning and doffing sequences among HCPs during COVID-19 were evaluated. A total of 175 HCPs in Toronto, Canada completed a survey on knowledge and usage. Only 86 participants (50%) put on (donned) the PPE in the correct order and only 60 participants (35%) took off (doffed) PPE in the correct order [5]. These figures are quite shocking and carry a high risk of cross contamination due to inappropriate use of PPE which increase the chance of infections in HCPs. Our aim is to study PPE practice and knowledge among HCPs in Saudi Arabia during COVID-19 and to compare our results to the world's published figures.

### Methods

# STUDY DESIGN AND DATA COLLECTION

Our study protocol was approved by the Institutional Review Board of King Fahd University Hospital, Khobar, Saudi Arabia. It employed a descriptive, crosssectional design. Our literature review did not found any previously published validated questionnaire that

specifically assess the practice of donning and doffing PPE. We created a new questionnaire that is simple, short and written in language familiar to the healthcare providers. The items of the questionnaire were tested on a small sample (about 50) of respondents to ensure that the items can be understood and correctly interpreted by the intended respondents. A panel of experts in the field from infection control specialty and infectious disease medical specialty were tasked with evaluating the validity of the questionnaire. We prepared an online anonymous questionnaire using Google forms. In this study we included all healthcare providers across the eastern region of Saudi Arabia. The questionnaire covered demographic data including age and gender, and profession, as well as preexisting medical conditions and other risk factors. Importantly, we focused on the respondents' knowledge of PPE practice, especially how to put on (don) and take off (doff) PPE. Participants were also asked about the sources of their information about COVID-19-related safety measures, as well as whether PPE was available in their institute, and what types were available. Using convenience and snowball sampling methods, the questionnaire was distributed using electronic email lists of healthcare providers working at the three major COVID-19 centers in the eastern region of Saudi Arabia. Contact information was obtained from the Saudi Commission for Health Specialties (SCFHS) and recognized medical societies. Informed consent was obtained from all participants. The questionnaire was sent to 1710 healthcare providers. Data were collected between June 21 to August 30, 2020. A total of 350 healthcare providers voluntarily responded to the questionnaire, which correspond to a response rate of 20.4%. We included all HCPs who sent back completed forms, and excluded those who were medical volunteers or medical students who were not allowed to provide direct medical care for patients at that time. Finally, 312 participants were enrolled in the study.

#### **SCORING**

Information regarding the confidence in and actual practice of the HCPs using the recommended PPE during the COVID-19 pandemic was taken from 4 questions included on the questionnaires. 2 questions were about practices, and 2 questions were about confidence. The answer "yes" was coded as 1, and "no" was coded as 0. Total confidence and practice scores were obtained by adding the values for each question separately, with a maximum of 2 points possible for each variable. These were then interpreted as the higher the score, the higher the level of practice or confidence regarding the use of recommended PPE during the COVID-19 pandemic. We considered the levels of practice and confidence of the HCPs on each variable as low if their score was 0 points, moderate if their score was 1 point, and high if their score was 2 points.

#### STATISTICAL ANALYSIS

Data are presented using number, percentage, mean, and standard deviation, as appropriate. For between group

comparisons, the Mann-Whitney U test or the Kruskal Wallis test was applied. A P-value of < 0.05 was considered statistically significant. Normality tests were conducted using the Shapiro Wilk test. A correlation procedure was conducted to determine linear agreement between confidence and practice scores. All data analyses were performed using Statistical Packages for Social Sciences (SPSS) version 21 Armonk, NY: IBM Corporation.

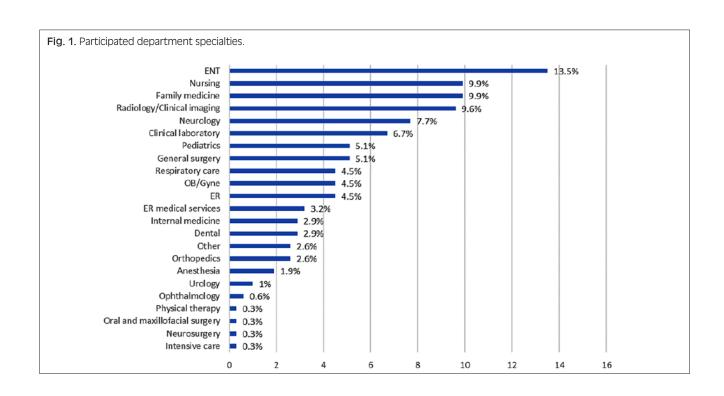
## **Results**

Responses from a total of 312 HCPs were included in the study. Table I shows the demographic characteristics of the participating healthcare providers. More than two thirds (67.9%) of respondents were in the youngest age group (24-34 years), more than half (55.1%) were female, and a majority were physicians (66.7%). The most common participating job positions were resident physician (27.9%) and consultant physician (22.1%). Of the 87 residents, more than one-third (34.5%) were first year level (R1), followed by third year (R3) (24.1%) and fourth year (R4) (19.5%). Figure 1 shows the department specialties of the participated HCPs. The most frequently participated specialty was ear, nose, and throat (ENT) (13.5%), followed by both nursing and family medicine (9.9% each). Physical therapy, oral and maxillofacial surgery, neurosurgery, and intensive care were the least participated specialties (0.3% each).

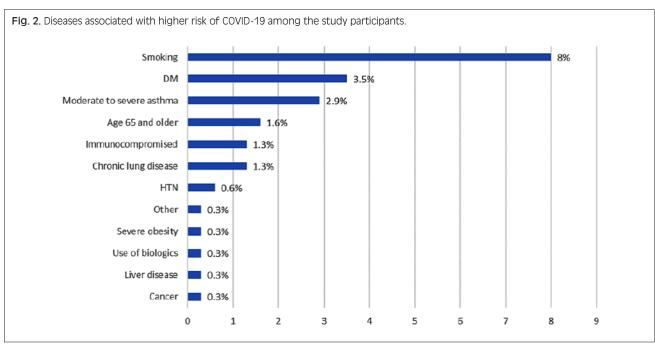
Figure 2 shows the COVID-19 related risk factors among the participants. Responses show that the most common COVID-19- related risk factor among the HCPs was

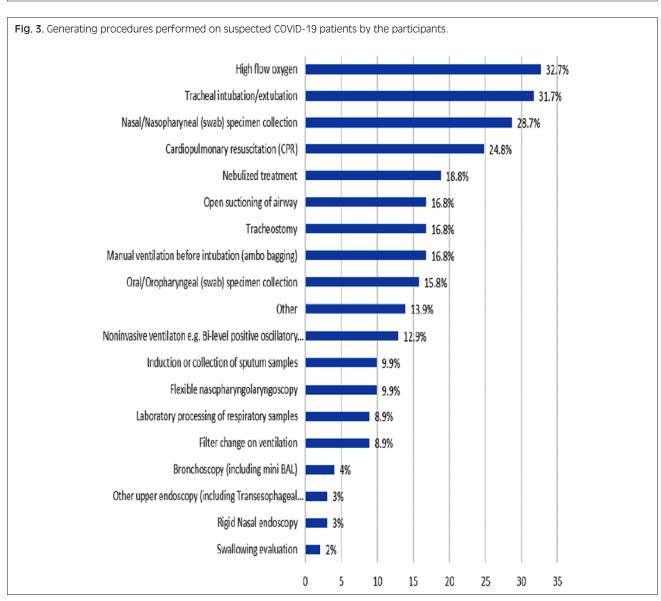
**Tab. I.** Socio demographic characteristics of the participated health-care providers (n=312) during the early stages of COVID-19 pandemic in 2020, Saudi Arabia.

Study data	N (%)		
Age group			
24-34 years	212 (67.9%)		
35-44 years	60 (19.2%)		
45-54 years	26 (08.3%)		
55-64 years	11 (03.5%)		
≥ 65 years	03 (01.0%)		
Gender			
Male	140 (44.9%)		
Female	172 (55.1%)		
Practitioner type			
Physician	208 (66.7%)		
Non-physician	104 (33.3%)		
Job description			
Resident Physician	87 (27.9%)		
Consultant Physician	69 (22.1%)		
Specialist/Fellow Physician	44 (14.1%)		
Nurse	31 (09.9%)		
Radiology technician	24 (07.7%)		
Laboratory technician/specialist	20 (06.4%)		
Respiratory therapist	14 (04.5%)		
Emergency medical technician	10 (03.2%)		
General practitioner	02 (0.60%)		
Other	11 (03.5%)		
Resident level (n = 87)			
R1	30 (34.5%)		
R2	15 (17.2%)		
R3	21 (24.1%)		
R4	17 (19.5%)		
R5	04 (04.6%)		

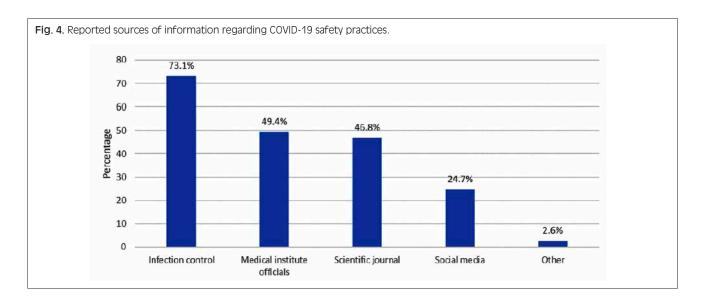


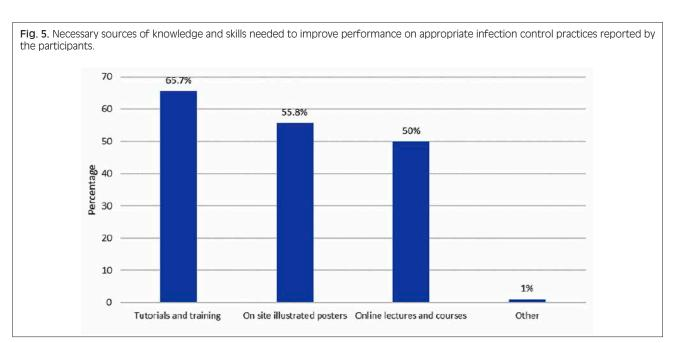
..... E832





M. ASHOOR ET AL.





smoking (8%), followed by Diabetes Mellitus (DM) (3.5%) and bronchial asthma (2.9%) (Fig. 2). Figure 3 shows the aerosol generating procedures performed and/ or attended by the participants on a suspected COVID-19 patients. The most frequently reported procedures performed on suspected COVID-19 patients were high flow oxygen (32.7%), followed by tracheal intubation/ extubation (31.7%) and nasal/nasopharyngeal (swab) specimen collection (28.7%). Swallowing evaluation

was the least reported procedure (2%) (Fig. 3). Figure 4 describes the sources of information regarding COVID-19 safety practices reported by the participants. The most reported sources of information regarding COVID-19 safety practices were infection prevention and control information leaflets (73.1%), followed by medical institute officials (49.4%) and scientific journals (46.8%). Figure 5 shows the participants favorable

sources of knowledge and skills needed to improve performance on appropriate infection control practices. The need for tutorials and training were major concerns reported by the HCPs (65.7%) in regard to how their performance on appropriate infection control practices could be improved, on-site illustrated posters was reported second (55.8%) and online lectures and courses were reported third (50%).

Table II describes the assessment of the participating HCPs' general knowledge of COVID-19 and the recommended PPE. The results indicate that the HCPs had good knowledge of the following statements: "knowledge about the sequence of donning (putting on) and doffing (taking off) of PPE" (74% yes), "had been tested for an N95 mask/respirator in the past 2 years" (70.2% yes), and "received formal training regarding the use of recommended PPE for airborne transmitted

infection at the current institution" (66.3% yes). On the other hand, HCPs indicated poor knowledge with regard to the statement "knowledge about the indications of refit testing prior to 2 years" (36.2% yes).

Each participant's answers to the sequence of PPE donning and doffing were reviewed and scored as correct or incorrect based on the CDC guidelines. Table III describes the assessment of participant's practices toward the recommended PPE during the early stages of the pandemic. HCPs responses indicated poor practices regarding the correct sequence of donning of PPE (13.8%) and the correct sequence of doffing of PPE (3.5%). Table IV shows the assessment of the level of confidence of HCPs in using the recommended PPE during the COVID-19 pandemic. Based on our investigations, HCPs showed high confidence in both statements, "confident wearing the right level of equipment to keep safe" and

"confident in practicing the right PPE donning and doffing techniques" (94.6% each).

Table V presents descriptive statistics on confidence in and practice of using recommended PPE during the COVID-19 pandemic. According to the results, the total mean confidence score was 1.89 (SD 0.42) out of 2 points, and, based on the given criteria, 92.9% were classified as having high confidence, 3.2% as having moderate confidence, and 3.8% as having low confidence levels. With regard to practice, the total mean score was 0.017 (SD 0.39) out of 2 points, with 83.3% having a low practice level, while the remaining HCPs had moderate (16%) or high (0.6%) practice levels

Figure 6 depicts the correlation (Pearson-r) between confidence and practice level scores. Based on these results, there was no significant correlation observed

Tab. II. Participant's General knowledge about COVID-19 and the recommended PPE (n = 312).

Statement	Yes (%)
Have you ever provided care to a suspected or confirmed COVID-19 patient?	181 (58.0%)
Were you present when any aerosol generating procedures (AGP) was performed on a suspected or confirmed COVID-19 patient?	101 (32.4%)
Have you received formal training in the use of recommended PPE for airborne transmitted infections at your institute?	207 (66.3%)
Have you been fit tested for an n95 mask/respirator in the past 2 years?	219 (70.2%)
Do you know the indications for re-fit testing prior to 2 years?	113 (36.2%)
Do you know the sequence of donning (putting on) and doffing (taking off) PPE?	231 (74.0%)

Tab. III. Assessment of practices toward the recommended PPE during the early stage of COVID-19 pandemic (n = 312).

Statement	Correct answer N (%)
Correct sequence of donning (putting on) of PPE	43 (13.8%)
Correct sequence of doffing (taking off) of PPE	11 (03.5%)

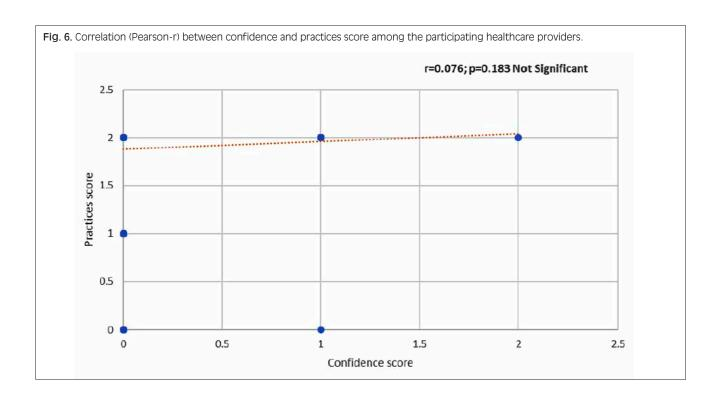
Tab. IV. Assessment of confidence in using the recommended PPE during the early stage of COVID-19 pandemic (n = 312).

Statement	Correct answer N (%)
Confident wearing the right level of equipment to keep you safe	295 (94.6%)
Confident practicing the right PPE donning and doffing techniques	295 (94.6%)

**Tab. V.** Descriptive statistics of the practice of and confidence in using the recommended PPE during the early stage of COVID-19 pandemic (n = 312).

Variables	N (%)
Confidence score (mean ± SD)	1.89 ± 0.42
Level of confidence	
Low	12 (03.8%)
Moderate	10 (03.2%)
High	290 (92.9%)
Practice score (mean ± SD)	0.17 ± 0.39
Level of practice	
Low	260 (83.3%)
Moderate	50 (16.0%)
High	02 (0.60%)

M. ASHOOR ET AL.



**Tab. VI.** Statistical association between confidence and practice scores in relation to the sociodemographic characteristics of the participated healthcare providers (n = 312).

Factor	Confide	Confidence score		Practices score	
	Mean ± SD Total (2)	T/F-test; p-value	Mean ± SD Total (2)	T/F-test; p-value	
Age group 1					
< 35 years	1.92 ± 0.33	T = 1.778;	0.20 ± 0.43	T = 1.943;	
≥ 35 years	1.83 ± 0.55	0.306	0.11 ± 0.31	0.062	
Gender <sup>1</sup>					
Male	1.96 ± 0.22	T = 2.825;	0.16 ± 0.40	T = -0.641;	
Female	1.83 ± 0.52	0.008 ³	$0.19 \pm 0.39$	0.340	
Healthcare provider <sup>1</sup>					
Physician	1.86 ± 0.47	T = -2.120;	0.17 ± 0.40	T = 0.000;	
Non-physician	1.96 ± 0.28	0.014 <sup>3</sup>	0.17 ± 0.38	0.859	
Job description <sup>2</sup>					
Resident	1.92 ± 0.31		0.11 ± 0.32		
Consultant	1.84 ± 0.48	F = 5.379;	$0.34 \pm 0.57$	F = 4.774;	
Specialist/fellow	1.74 ± 0.66	0.003 ³	$0.09 \pm 0.28$	0.008 ³	
Allied medical	1.98 ± 1.89		0.21 ± 0.41		
Resident level (n = 87) <sup>2</sup>					
R1	1.80 ± 0.48		0.10 ± 0.31		
R2	2.00 ± 0.00	F 4.040	0.07 ± 0.26	F 0.700	
R3	2.00 ± 0.00	F = 1.842; - 0.116	0.14 ± 0.36	F = 0.308; 0.866	
R4	1.94 ± 0.24	0.116	0.12 ± 0.33	0.800	
R5	$2.00 \pm 0.00$		0.25 ± 0.50		

 $<sup>^{1}</sup>$  P-value has been calculated using Mann Whitney U test;  $^{2}$  P-value has been calculated using Kruskal Wallis test;  $^{3}$  Significant at p < 0.05 level.

between confidence and practice scores (r = 0.076; p = 0.183). Table VI describes the statistical association between confidence and practice scores in relation to the demographic characteristics of the participating healthcare providers. We found that being a male (T = 2.825; p = 0.008), being a non-physician

(T = -2.120; p = 0.014) and an being allied medical professional (F = 5.379; p = 0.003) had significantly higher correlation with higher confidence level. On the other hand, being a consultant had significantly lower correlation with better practice scores (F = 4.774; p = 0.008) (Tab. VI).

## **Discussion**

By the time the WHO declared COVID-19 a worldwide pandemic, healthcare systems have made many strategies to meet the challenges of COVID-19. Healthcare providers play an essential role at the front lines, providing care for patients. In this study, we aimed to evaluate the preparedness of our HCPs to maintain infection prevention and control measures as well as to emphasis the importance of following the recommended PPE usage guidelines. If not properly used, PPE could pose serious risk for self-contamination [14]. The CDC has published guidelines for HCPs to adhere to when they are dealing with confirmed or suspected COVID-19 cases [15]. Before providing care for these cases, HCPs must receive comprehensive training on which type and when PPE is needed, how to put on (donning) and take off (doffing) PPE, the limitations of PPE, and proper disposal of PPE. Face-to-face practice, video lectures, and computer simulation leads to fewer errors in comparison with traditional written protocols [14]. HCPs must demonstrate competency while performing these infection control policies [15, 16]. Donning and doffing the PPE must be practiced. More than one method might be acceptable. Following the health care institution's infection control policies is critical for the safety of oneself and others. The CDC has published a protocol for donning and doffing PPE [15]. Using this protocol has been reported to lead to a lower risk of infection when compared to no guidance [14]. Correct donning sequences are as follows: 1) gather required PPE items needed; 2) perform hand hygiene; 3) put on the isolation gown; 4) put on an N95 or higher fittested respirator; 5) put on the face shield or goggles; and 6) put on gloves. By following this protocol, the HCP is now ready to deal with the patient [15, 17]. Correct doffing sequences are as follows: 1) remove gloves; 2) remove gown; 3) exit the room; 4) perform hand hygiene; 5) remove the face shield or goggles; 6) remove and discard the respirator; 7) end with additional hand hygiene [15, 17].

According to the responses on our survey, more than half of the participants provided care to suspected or confirmed COVID-19 patients, and approximately one third were present during an aerosol generating procedure. These numbers indicate the risk of workrelated exposure to the virus among these HCPs. To evaluate PPE knowledge, HCPs were asked the order in which they would don (put on) and doff (remove) PPE equipment. In our study, 231 participants (74%) assumed that they knew the correct sequence. A total of 295 participants (94.6%) showed confidence regarding following the right sequence of donning and doffing. However, only 43 participants (13.8%) demonstrated the right sequence of donning, while only 11 participants (3.5%) demonstrated the right sequence of doffing. These results raise concerns about the risk of COVID-19 nosocomial infection among HCPs. To the best of our knowledge, there is currently only one published study, conducted in Canada, where PPE donning and doffing

sequences among HCPs during COVID-19 were evaluated. A total of 175 HCPs in Toronto, Canada completed a survey on knowledge and PPE usage. Only 86 participants (50%) put on (donned) the PPE in the correct order and only 60 participants (35%) took off (doffed) PPE in the correct order [18]. Comparing to our results, these percentages were higher, indicating better donning and doffing performance among those participants. This could be explained by the way those HCPs were trained before conducting their study. They had a mandatory COVID-19 PPE training, with a hands-on demonstration of PPE donning and doffing by an occupational health and safety team. In addition, a video of the proper PPE usage sequence and printed instructional materials were given to all HCPs. However, these findings raise concerns about PPE practice, especially the doffing technique.

Based on experiences from past infectious disease outbreaks, self-contamination rates can reach as high as 46-90% among HCPs during doffing [19, 20]. Occupational infection with COVID-19 has been investigated, and studies from China and Italy have shown that 3.8 and 11% of confirmed cases, respectively, were among healthcare providers [21, 22]. Even when HCPs presume that they are correctly trained on PPE usage, many factors might contribute to self-contamination during doffing. These include difficulty differentiating between dirty (outside) and clean (inside) surfaces, poorly fitting PPE, forceful movements, incorrect doffing sequences, and inconsistent PPE training [23]. In a study that focused on contamination of health care personnel during removal of PPE, 435 participants were observed during doffing of PPE. Skin and clothes contamination occurred in 200 participants (46%), which occurred most frequently during removal of gloves (52.9%) and gowns (37.8%) [24].

Adhering to infection and prevention control (IPC) guidelines, including the use of PPE, was studied by Houghton et al. [7]. They found that healthcare providers are more likely to adhere to the IPC guidelines when clearly communicated. PPE-trusted quality and usage training are critical in achieving HCP adherence [7]. In one Canadian study, adherence to the PPE protocol was found to be only 56% among physicians. To address these lapses in donning and doffing, a model was adopted in which two physicians were assigned to work together for patient care. One physician performed patient assessment, while the other acted as a spotter for donning and doffing [25].

Tong et al. assessed the risk of nosocomial infection of SARS-CoV-2 among frontline healthcare providers in a cohort study that was conducted on 222 frontline medical staff serving in Wuhan during the COVID-19 outbreak. None of the staff were infected. This could be explained by the extensive training and safety reviews provided to the staff. The authors suggest that preventing occupational infection is an achievable goal [26].

The National Institute of Safety and Health (NIOSH) in the United States demands an annual respirator fit test to ensure tight fitting and proper safety for the HCP before it

.....

is used in the workplace [27]. NIOSH research confirms that there is a 10% chance of fit test failure after one year using the same respirator. A fit test must be repeated even before one year is past if there have been any physical changes that may affect the tight fitting of the respirator (e.g. significant weight loss of more than 20 lbs, major dental work, facial scarring or cosmetic surgery) [27]. In our study, HCPs showed poor knowledge for the need of retest, as only 36.2% knew about it.

Based on our analysis, there were no significant correlations between the confidence and practice scores (r=0.076; p=0.183), despite inconsistent high confidence and poor practice. These results can help us to understand PPE practice issues among our HCPs and how to best direct attention to improve their practice. We found that 210 (67.30%) participants preferred tutorials and training monitored by infection control instructors, and 179 (56.41%) preferred onsite illustrated posters (patient room, ER, OR, etc.).

The demand for PPE is increasing worldwide, and it has become greater during the current pandemic. In a cross-sectional study by Suleiman et al., which included 308 physicians from different specialties, only 57 frontline doctors (18.5%) reported that all of the types of PPE were available to them. This lack of equipment increases risk of infection [28]. In our study sample, only 130 respondents (41.6%) reported that all of the PPE types were available. Powered Air-Purifying Respirators (PAPRs) were not always available according to 101 (32.3%) of respondents, and N95, FFP2, or FFP3 respirators were not always available according to 97 (31.0%) of the respondents. The CDC has published a PPE burn rate calculator in the form of a spread-sheet-based model. Each day, the number of confirmed and suspected COVID-19 cases can be added, along with the number of full boxes of PPE items in stock. This tool estimates PPE consumption (burn rate) [29], and can help health care institutions adjust for their future need of supplies.

Our study has several limitations. First, participants were enrolled using convenience and snowball sampling methods, which could have limited the external validity. Second, we were only able to nominally investigate HCP knowledge about PPE, using self-reported surveys within a limited time period. However, this investigation gives us a glance into current COVID-19 related PPE knowledge and practice among our HCPs. Our results reflect findings of previous studies on donning and doffing PPE practices, but, due to lack of standardized methodologies, comparison is limited. Piché-Renaud P-P, et al. investigated the use of personal protective equipment (PPE) among HCPs. Their cross-sectional survey also found deficiencies in reporting PPE doffing sequence. Therefore, they created an online module to reinforce and improve infection control and prevention measures learning and practices, with special focus on donning and doffing sequences [18]. In another study, a self-reported survey was used to assess knowledge, attitude, and practice of HCP toward

Middle East Respiratory Syndrome (MERS) infection. They concluded that HCP showed good knowledge and positive attitude but low to average practice toward MERS [30]. Further investigations and researchs will be required to fill the knowledge gaps and to overcome the practice challenges. Our team suggests a multicenter study that recruits an appropriately sized sample with participants who work on the frontlines, as well as other HCPs. In addition, it will be important to modify and standardize the survey to more thoroughly investigate knowledge and practice.

### **Conclusions**

Our study results demonstrate deficiencies among the participating healthcare providers in following the recommended practices for correctly using PPE during the early stages of the COVID-19 pandemic. Poor practice in PPE donning and doffing necessitates additional educational and training programs focused on infection control practices. Additionally, there must be further assessment of HCPs practices to achieve the improvement required to decrease the risk of infection transmission.

# Institutional review board statement

The study was conducted according to the guidelines of the Declaration of Helsinki, and was approved by the Institutional Review Board (IRB) of Imam Abdulrahman Bin Faisal University (IRB - 2020 - 01 - 183).

# Data availability

The dataset used in this research are available upon request from the corresponding author. The data are not publicly available due to restrictions i.e., privacy or ethical.

# **Supplementary materials**

Questionnaire template for knowledge and practice of recommended (PPE) during COVID-19 pandemic.

# **Acknowledgements**

Funding sources: this research did not receive any specific grant from funding agencies in the public, commercial, or not-for-profit sectors.

The authors acknowledge Editage for English language editing.

# **Conflict of interest statement**

The authors declare no conflict of interest.

# **Authors' contributions**

Conceptualization, MA; Methodology, SA and AA; Project administration, NA; Resources, ZA, AA and AA; Supervision, MA; Writing - original draft, SA and FA; Writing - review & editing, MA, SA and FA. All authors have read and agreed to the published version of the manuscript.

### References

- Lu H, Stratton CW, Tang Y. Outbreak of pneumonia of unknown etiology in Wuhan, China: the mystery and the miracle. J Med Virol 2020;92:401-2. https://doi.org/10.1002/ jmv.25678
- [2] Sohrabi C, Alsafi Z, O'Neill N, Khan M, Kerwan A, Al-Jabir A, Iosifidis C, Agha R. World Health Organization declares global emergency: a review of the 2019 novel coronavirus (COVID-19). Int J Surg 2020;76:71-6. https://doi.org/10.1016/j.ijsu.2020.02.034
- [3] Centers for Disease Control and Prevention. People who are at higher risk for severe illness. CDC 2020. Available from: https:// www.cdc.gov/coronavirus/2019-ncov/need-extra-precautions/ people-with-medical-conditions.html
- [4] Baron P; Division of Applied Technology; National Institute for Occupational Safety and Health; Centers for Disease Control and Prevention. Generation and behavior of airborne particles (aerosols). CDC 2010. Available from: https://www.cdc.gov/niosh/topics/aerosols/pdfs/aerosol\_101.pdf
- [5] World Health Organization. Modes of transmission of virus causing COVID-19: implications for infection prevention and control (IPC) precaution recommendations. WHO 2020. Available from: https://www.who.int/publications-detail/ modes-of-transmission-of-virus-causing-covid-19-implications-for-ipc-precaution-recommendations
- [6] Centers for Disease Control and Prevention. Infection control: severe acute respiratory syndrome coronavirus 2 (SARS-CoV-2). CDC 2021. Available from: https://www.osha.gov/sites/default/files/CDC's\_COVID-19\_Infection\_Prevention\_and\_Control\_Recommendations.pdf
- [7] Houghton C, Meskell P, Delaney H, Smalle M, Glenton C, Booth A, Chan XHS, Devane D, Biesty LM. Barriers and facilitators to healthcare workers' adherence with infection prevention and control (IPC) guidelines for respiratory infectious diseases: a rapid qualitative evidence synthesis. Cochrane Database Syst Rev 2020;2020:CD013582. https:// doi.org/10.1002/14651858.CD013582
- [8] MOH News. MOH reports first case of coronavirus infection. Available from: https://www.moh.gov.sa/en/Ministry/Media-Center/News/Pages/News-2020-03-02-002.aspx
- [9] World Health Organization. Director-General's opening remarks at the media briefing on COVID-19. WHO 2020. Available from: https://www.who.int/director-general/ speeches/detail/who-director-general-s-opening-remarks-atthe-media-briefing-on-covid-19---11-march-2020
- [10] Coronavirus update (live): 11,307,030 cases and 531,202 deaths from COVID-19 virus pandemic - Worldometer. Available from: https://www.worldometers.info/coronavirus/
- [11] Wang D, Hu B, Hu C, Zhu F, Liu X, Zhang J, Wang B, Xiang H, Cheng Z, Xiong Y, Zhao Y, Li Y, Wang X, Peng Z. Clinical characteristics of 138 hospitalized patients with 2019 novel coronavirus-infected pneumonia in Wuhan, China. JAMA 2020;323:1061. https://doi.org/10.1001/jama.2020.1585
- [12] Centers for Disease Control and Prevention; National Center for Immunization and Respiratory Diseases (NCIRD), Division of Viral Diseases. Using Personal Protective Equipment

- (PPE). CDC 2020. Available from: https://www.cdc.gov/coronavirus/2019-ncov/hcp/using-ppe.html
- [13] World Health Organization. Shortage of personal protective equipment endangering health workers worldwide. WHO 2020. Available from: https://www.who.int/news/item/03-03-2020-shortage-of-personal-protective-equipment-endangering-health-workers-worldwide
- [14] Verbeek JH, Rajamaki B, Ijaz S, Sauni R, Toomey E, Blackwood B, Tikka C, Ruotsalainen JH, Kilinc Balci FS. Personal protective equipment for preventing highly infectious diseases due to exposure to contaminated body fluids in health-care staff. Cochrane Database Syst Rev 2020. https://doi.org/10.1002/14651858.CD011621.pub4
- [15] Centers for Disease Control and Prevention. Use Personal Protective Equipment (PPE) when caring for patients with confirmed or suspected COVID-19. CDC 2020. Available from: https://www.cdc.gov/coronavirus/2019-ncov/downloads/A\_FS\_HCP\_COVID19\_PPE.pdf
- [16] Hegde S. Which type of personal protective equipment (PPE) and which method of donning or doffing PPE carries the least risk of infection for healthcare workers? Evid Based Dent 2020;21:74-6. https://doi.org/10.1038/s41432-020-0097-3
- [17] Centers for Disease Control and Prevention. PPE Sequence. CDC 2018. Available from: https://www.cdc.gov/hai/pdfs/ ppe/ppe-sequence.pdf
- [18] Piché-Renaud P-P, Groves HE, Kitano T, Arnold C, Thomas A, Streitenberger L, Alexander L, Morris SK, Science M. Healthcare worker perception of a global outbreak of novel coronavirus (COVID-19) and personal protective equipment: survey of a pediatric tertiary-care hospital. Infect Control Hosp Epidemiol 2021;42:261-7. https://doi.org/10.1017/ice.2020.415
- [19] Osei-Bonsu K, Masroor N, Cooper K, Doern C, Jefferson KK, Major Y, Adamson S, Thomas J, Lovern I, Albert H, Stevens MP, Archer G, Bearman G, Doll M. Alternative doffing strategies of personal protective equipment to prevent self-contamination in the health care setting. Am J Infect Control 2019;47:534-9. https://doi.org/10.1016/j.ajic.2018.11.003
- [20] Kang J, O'Donnell JM, Colaianne B, Bircher N, Ren D, Smith KJ. Use of personal protective equipment among health care personnel: results of clinical observations and simulations. Am J Infect Control 2017;45:17-23. https://doi. org/10.1016/j.ajic.2016.08.011
- [21] Epidemiology Working Group for NCIP Epidemic Response, Chinese Center for Disease Control and Prevention. The epidemiological characteristics of an outbreak of 2019 novel coronavirus diseases (COVID-19) in China. Zhonghua Liu Xing Bing Xue Za Zhi 2020;41:145-51. https://doi.org/10.3760/cma.j.issn.0254-6450.2020.02.003
- [22] World Health Organization. Integrated surveillance of COV-ID - 19 in Italy. WHO 2020. Available from: https://www. epicentro.iss.it/coronavirus/bollettino/Infografica\_22marzo ENG.pdf
- [23] Baloh J, Reisinger HS, Dukes K, da Silva JP, Salehi HP, Ward M, Chasco EE, Pennathur PR, Herwaldt L. Healthcare workers' strategies for doffing personal protective equipment. Clin Infect Dis 2019;69(Suppl. 3):S192-8. https://doi. org/10.1093/cid/ciz613
- [24] Tomas ME, Kundrapu S, Thota P, Sunkesula VCK, Cadnum JL, Mana TSC, Jencson A, O'Donnell M, Zabarsky TF, Hecker MT, Ray AJ, Wilson BM, Donskey CJ. Contamination of health care personnel during removal of personal protective equipment. JAMA Intern Med 2015;175:1904. https://doi.org/10.1001/jamainternmed.2015.4535
- [25] Goulding AM, Wu PE, Gold WL. A care escalation framework to address lapses in donning and doffing of personal protective equipment during the COVID-19 pandemic. Am J Infect Control 2020;48:1566-7. https://doi.org/10.1016/j.ajic.2020.07.040

.....

- [26] Tong X, Ning M, Huang R, Jia B, Yan X, Xiong Y, Wu W, Liu J, Chen Y, Wu C. Surveillance of SARS-CoV-2 infection among frontline health care workers in Wuhan during COVID-19 outbreak. Immunity, Inflamm Dis 2020;8:840-3. https://doi.org/10.1002/iid3.340
- [27] Centers for Disease Control and Prevention; National Institute for Occupational Safety and Health; The National Personal Protective Technology Laboratory (NPPTL). Health-care respiratory protection resources, fit testing, NIOSH documents. CDC 2021. Available from: https://www.cdc.gov/niosh/npptl/hospresptoolkit/fittesting.html
- [28] Suleiman A, Bsisu I, Guzu H, Santarisi A, Alsatari M, Abbad A, Jaber A, Harb T, Abuhejleh A, Nadi N, Aloweidi A, Almustafa M. Preparedness of frontline doctors in jordan healthcare facilities to COVID-19 outbreak. Int J Environ

- Res Public Health 2020;17:3181. https://doi.org/10.3390/ijerph17093181
- [29] Centers for Disease Control and Prevention; National Center for Immunization and Respiratory Diseases (NCIRD), Division of Viral Diseases. Personal protective equipment (PPE) burn rate calculator. CDC 2021. Available from: https://www.cdc.gov/coronavirus/2019-ncov/hcp/ppe-strategy/burn-calculator.html
- [30] Albarrak AI, Mohammed R, Al Elayan A, Al Fawaz F, Al Masry M, Al Shammari M, Miaygil S Bin. Middle East Respiratory Syndrome (MERS): comparing the knowledge, attitude and practices of different health care workers. J Infect Public Health 2021;14:89-96. https://doi.org/10.1016/j.jiph.2019.06.029

Received on May 25, 2021. Accepted on September 21, 2021.

Correspondence: Saad Alshammari, Department of Otolaryngology Head and Neck Surgery, King Fahad Hospital of the University, College of Medicine, Imam Abdulrahman Bin Faisal University, 2208 Alkhobar, 31952 Saudi Arabia - Tel.: +966557089015 - E-mail: smzalshammari@iau.edu.sa

How to cite this article: Ashoor M, Alshammari S, Alzahrani F, Almulhem N, AlMubarak Z, Alhayek A, Alrahim A, Alardhi A. Knowledge and practice of Protective Personal Equipment (PPE) among healthcare providers in Saudi Arabia during the early stages of COVID-19 pandemic in 2020. J Prev Med Hyg 2021;62:E830-E840. https://doi.org/10.15167/2421-4248/jpmh2021.62.4.2177

© Copyright by Pacini Editore Srl, Pisa, Italy

This is an open access article distributed in accordance with the CC-BY-NC-ND (Creative Commons Attribution-NonCommercial-NoDerivatives 4.0 International) license. The article can be used by giving appropriate credit and mentioning the license, but only for non-commercial purposes and only in the original version. For further information: https://creativecommons.org/licenses/by-nc-nd/4.0/deed.en