



Effect of GnRH 7 Days Before Presynchronization With Simultaneous $PGF_{2\alpha}$ and GnRH on Reproductive Outcomes in Holstein Dairy Cows

Andrew M. Hubner^{1,2}, Phillip M. G. Peixoto¹, Joshua Hillesheim³, Igor F. Canisso^{1,2} and Fabio S. Lima^{1,2*†}

¹ Department of Veterinary Clinical Medicine, College of Veterinary Medicine, University of Illinois, Urbana, IL, United States,

² Department of Comparative Biosciences, College of Veterinary Medicine, University of Illinois, Urbana, IL, United States,

OPEN ACCESS

Edited by:

³ Lena Veterinary Clinic, Lena, IL, United States

Marcelo Horacio Miragaya, University of Buenos Aires, Argentina

Reviewed by:

Maria Florencia Gallelli, University of Buenos Aires, Argentina Carolina Paula Bianchi, National University of Central Buenos Aires, Argentina

> *Correspondence: Fabio S. Lima

> falima@ucdavis.edu

[†]Present address:

Fabio S. Lima, Department of Population Health and Reproduction, University of California, Davis, Davis, CA, United States

Specialty section:

This article was submitted to Animal Reproduction -Theriogenology, a section of the journal Frontiers in Veterinary Science

Received: 20 June 2020 Accepted: 18 September 2020 Published: 22 October 2020

Citation:

Hubner AM, Peixoto PMG, Hillesheim J, Canisso IF and Lima FS (2020) Effect of GnRH 7 Days Before Presynchronization With Simultaneous PGF_{2α} and GnRH on Reproductive Outcomes in Holstein Dairy Cows. Front. Vet. Sci. 7:574516. doi: 10.3389/fvets.2020.574516

We evaluated if an additional GnRH injection 7 days before pre-synchronization with simultaneous $PGF_{2\alpha}$ and GnRH (PG+G) would improve responses to presynchronization, synchronization, and pregnancy per AI (P/AI). We hypothesized that administering GnRH 7 days before PG+G would increase ovulation and corpus luteum (CL) presence at the PG+G, improve response to OvSynch treatments and P/AI. Holstein cows were blocked by parity and randomly assigned to either a PG+G (Control, n = 205); or to GnRH followed 7 days later by PG+G (ExtG, n = 201). At enrollment, Control was left untreated, whereas ExtG received GnRH. Seven days after enrollment, Control and ExtG received PG+G followed by OvSynch 7 days later (GnRH, 7 days PGF_{2a}, 56 h GnRH, 16 h timed Al). Ovarian dynamics were assessed using ultrasonography in a subset of cows (n = 53 for Control; and n = 50 for ExtG) at each treatment, except the 2nd GnRH of OvSynch. Pregnancy diagnosed at 32- and 67-days post AI. Ovulation at enrollment tended (P = 0.06) to be higher for ExtG, but ovulation was not different at PG+G (P = 0.41) and first GnRH of the OvSynch (P = 0.25). There was a tendency (P = 0.08) for ExtG to have larger CL than Control at PGF_{2a} of the OvSynch. There were no differences in CL and follicle sizes in any other treatment point assessed. There were no differences (P = 0.12) in luteolysis between treatments after PG+G. Overall P/AI was similar between treatments on Day 32 (Control = 33.0% vs. ExtG = 34.6%, P = 0.75) and 67 (Control = 31.8% vs. ExtG = 32.5%, P = 0.29) post Al. There was a tendency for an interaction between treatment and parity (P = 0.09) for P/AI at day 67 post-AI. In multiparous cows, ExtG tended to have greater P/AI than Control, whereas, in primiparous cows Control tended to have greater P/AI than ExtG at day 67 post-Al. In conclusion, the effects of GnRH 7 days before PG+G presynchronization lead to positive and negative tendencies, respectively, in multiparous and primiparous cows for P/AI at day 67 post-AI and needs further investigation.

Keywords: presynchronization, timed Ai, anovular, ovulation, pregnancy per AI

INTRODUCTION

There is a body of evidence indicating that 25 to 30% of lactating dairy cows remain anovular (defined by the absence of a functional CL) at 50 to 70 days in milk (DIM) (1–6). Anovular cows at the beginning of estrous synchronization programs such as OvSynch are remarkably less fertile than cows with a functional CL, with differences in pregnancies/AI (P/AI) varying from 12 to 23% between cyclic and anovular cows (4, 6, 7). Throughout the years, a series of pre-synchronization programs involving GnRH were developed to help overcome the reproductive performance issues in the anovular cows (8–10). Double-OvSynch demonstrated improved outcomes when compared to the classic Presynch (two PGF_{2α} treatments 14 days apart) followed by OvSynch 12 days later (11).

Pre-synchronization programs containing GnRH have improved pregnancy outcomes in anovular cows (8, 9). However, many farms and veterinarians in charge of performing treatments during herd check still opt for programs such as the classic Presynch, followed by the OvSynch 14 days apart, where fewer days per week for treatments are required (12). A presynchronization that helps anovular cows such as the Double-OvSynch, with an additional injection of $PGF_{2\alpha}$ at the end of the program for improved luteolysis, requires 4 days per week for treatments (13). The G6G presynchronization (PGF_{2 α} followed 2 days later by GnRH and 6 days later first GnRH of the OvSynch) has fewer overall treatments than the Double-OvSynch, but still requires treatments 4 days per week to complete all of the injections when combined with OvSynch (8). A recent presynchronization program attempted to resolve the issues of having a presynchronization that is helpful for anovular cows but also reduces the number of days per week on which treatments are administered (10). The presynchronization program was constituted of simultaneous GnRH and PGF_{2a} (PG+G) 7 days before the OvSynch (10). The PG+G program reduced the number of days on which treatments are administered to two rather than 4 days. The P/AI for this program were similar to the G6G program (PG+G = 47% vs. G6G = 54%), albeit authors reported a 35% probability for type-II error due to a limited number of cows (10). Moreover, there was a suboptimal response at the time of PG+G, with only 58% of cows ovulating in response to the GnRH of presynchronization, and only 66% of the cows that had complete luteolysis in response to $PGF_{2\alpha}$ (10). The suboptimal responses lead to a 15% decrease in cows with a functional CL at the beginning of the OvSynch (91 vs. 76%). Additionally, the percentage of cows with a new estrous cycle following presynchronization was 24% lower than cows receiving the G6G at (69 vs. 45%) (10). Although no differences in ovulation to the first GnRH of OvSynch were reported in this study (10), the 68% reported was lower than the 80% of 85% reported for presynchronization programs with GnRH such as G6G and Double-OvSynch (8, 14, 15). Previous work has shown that ovulation to GnRH injection is more likely to occur if a new follicular wave began 5-9 days earlier (16) and cows that ovulate to the first GnRH of OvSynch have better pregnancy per AI (8, 9, 17, 18). Complete regression of a CL only occurs with a single exogenous treatment of $PGF_{2\alpha}$ after day 5 of the estrous cycle (19, 20). Thus, possible improvements of the presynchronization program with GnRH and $PGF_{2\alpha}$ may be possible by reducing the randomness in regard to which day of the estrous cycle cows receive these treatments. Any additional steps to improve the PG+G presynchronization may only be attractive if it does not increase the number of days per week on which treatments are administered.

The objective of this study was to determine if additional treatment of GnRH 7 days before PG+G would improve responses to the PG+G program. We hypothesized that the additional treatment with GnRH 7 days before PG+G would increase the number of cows having a responsive ovulatory follicle and corpus luteum at the pre-synchronization. The increased number of cows with responsive ovulatory follicles and CL at PG+G would translate to better responses to OvSynch treatments and higher P/AI without increasing the number of treatment days per week necessary to complete the program.

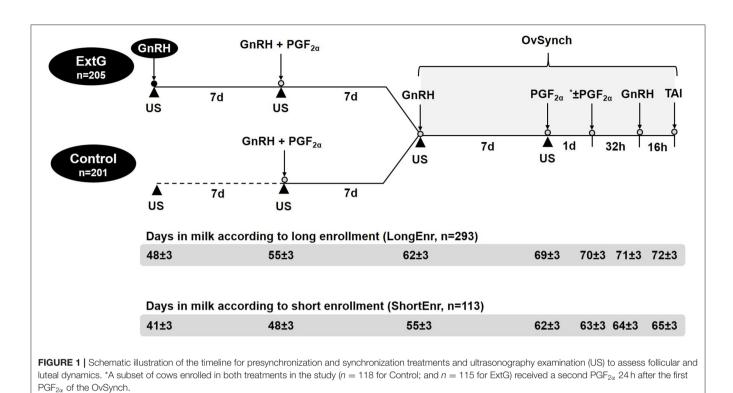
MATERIALS AND METHODS

Cows, Housing, and Diets

The present study was carried out from August 2018 to November 2019 on a commercial dairy farm in northern Illinois, milking \sim 400 cows. The cows were milked three times per day, having a rolling herd average milk production of 13,397 kg per year with a 3.6% milk fat and a 3.1% milk protein. Cows were housed in freestall barns and fed a total mixed ration (TMR) once daily, having free access to feed and water. The TMR consisted of corn silage, alfalfa hay, and corn and soybean meal-based concentrate formulated to meet or exceed nutrient recommendations for lactating dairy cows at the previously mentioned production level based on the Nutrient Requirements of Dairy Cattle, 2001 (21). All animal procedures followed the recommendations of the Guide for the Care and Use of Agricultural Animals in Agricultural Research and Teaching (FASS, 2010; accessed at https://www.adsa.org/Portals/_default/ SiteContent/docs/AgGuide3rd/Chapter07.pdf).

Study Design

Weekly cohorts of lactating Holstein dairy cows at 48 \pm 3 DIM (LongEnr, n = 293), then part-way through the study at 41 \pm 3 DIM (ShortEnr, n = 113) were blocked by parity and randomly assigned to either a simultaneous GnRH and PGF_{2a} presynchronization (Control, n = 205); or to GnRH followed 7 days later by simultaneous GnRH and PGF_{2α} presynchronization (ExtG, n = 201). Cows in the Control and ExtG groups received, respectively, no treatment or GnRH (1 ml containing 100 µg of gonadorelin acetate per ml, Gonabreed, Parnell, Overland Park, KS) at 48 \pm 3 DIM. Seven days later, at 55 \pm 3 DIM, cows from both Control and ExtG received simultaneous treatment of GnRH and PGF_{2 α} (2 ml of cloprostenol sodium-containing 250 µg per ml, Estroplan, Parnell, Overland Park, KS). Seven days later at 62 ± 3 DIM, cows from the Control and ExtG groups were started on OvSynch (22, 23) receiving GnRH treatment, followed 7 d later (at 69 \pm 3 DIM) by PGF_{2 α} treatment followed \sim 56 h



later by a second treatment with GnRH and timed AI at \sim 16 h as depicted in Figure 1. A second $PGF_{2\alpha}$ was administered at 24 h following the $PGF_{2\alpha}$ of OvSynch for a subset of cows enrolled in both treatments of the study (n = 118 for Control; and n = 115for ExtG). These were the final 233 cows enrolled in the study and were administered an additional PGF2 α in an effort to improve pregnancy outcomes. Treatments on the day of the start of OvSynch (Additional GnRH for ExtG group, GnRH, and $PGF_{2\alpha}$ of presynchronization, first GnRH of OvSynch, and $PGF_{2\alpha}$ of the OvSynch) were administered by the herd veterinarian. Injections on the other days (Second GnRH of OvSynch and then part way through the study, second $PGF_{2\alpha}$) were given by the farm personnel. Treatments of $\text{PGF}_{2\alpha}$ and GnRH were administered with multi-dose syringes using 18-gauge 1.5-inch needles in the semimembranosus or semitendinosus muscles of the cows. One experienced technician working for an AI company performed all AI for the duration of the study, except for 2 weeks that were performed by another experienced technician from the same AI company. Both technicians were blinded to the treatments. Commercial semen from multiple sires purchased by the farm was used.

Ovarian Ultrasonography, Follicular and Luteal Responses, and Pregnancy Diagnosis

A subset of cows (n = 53 for control; and n = 50 for ExtG) had ovaries mapped during the study to characterize the physiological responses to exogenous hormone treatments. Transrectal ultrasound was performed on the day enrollment (day of extra GnRH in ExtG group), day of simultaneous GnRH

and PGF_{2 α}, the day the first GnRH of OvSynch, and day of PGF_{2 α} of the OvSynch. All ultrasonographic examinations were carried out using an Easi-Scan coupled with a 7.5 MHz linear probe (Easi-Scan, BCF Technologies, Bellshill, United Kingdom). The largest diameter (D) of each follicle >9 mm and CL >16 mm were estimated using gridlines on the ultrasound image (24). Fluidfilled cavities in CL were measured in the same fashion. The area and volume of the CL were calculated by subtracting the cavity area or volume from the total CL area or volume. The area was calculated using $\pi x 0.5D$, and volume was calculated using $4/3 \ x \ \pi \ x \ 0.5D$. Ovulation was characterized by the appearance of a new CL in the place of a previous ovulatory follicle on either ovary. Luteolysis was characterized by the disappearance of a CL after treatment with $PGF_{2\alpha}$. Pregnancy diagnosis was performed by the herd veterinarian at 32 days post timed-AI and then rechecked 67 days post timed-AI. The presence of an amniotic vesicle containing an embryo with a heartbeat was used as the criterion to determine pregnancy. Pregnancy loss was calculated as the number of cows that lost a pregnancy between d 32 and 67 after AI divided by the number of cows diagnosed pregnant on d 32 after AI.

Statistical Analyses

Power analyses were performed to calculate the sample size using G Power 3 (Universität Düsseldorf, Germany) (25, 26). Sample sizes were calculated to detect a difference in cows having ovulation to the first GnRH and P/AI for the first service. The expected percent of ovulation to the first GnRH of the OvSynch was 65% for the Control and 85% for the ExtG group, based on a previous study using PG+G presynchronization (10), and expected improvement with extra GnRH. Considering the difference of 20% between treatments, an α error probability of 5%, power β (the probability of a type II error) of 80%, and a one-tailed test, a minimum of 42 experimental units per treatment were deemed necessary to assess a difference in ovulation to the first GnRH of the OvSynch. Under the assumptions of improved synchronization responses, we surmised that P/AI would increase by 13 percentage points. Considering the difference of 13 percentage points between treatments, an α error probability of 5%, power β (the probability of a type II error) of 80%, and a one-tailed test, a minimum of 178 experimental units per treatment were deemed necessary to assess differences in P/AI. Because of potential attrition, ~10% more cows were added to both treatments.

Descriptive data were analyzed using the FREQ procedure of SAS version 9.4 (SAS/STAT; SAS Institute Inc., Cary, NC). Categorical data (presence of CL, presence of ovulatory follicle, ovulation, luteolysis, P/AI) were analyzed by logistic regression using the LOGISTIC procedure of SAS fitting a binary distribution. Backward stepwise logistic regression models were used, and variables were continuously removed from the models by the Wald statistic criterion when P > 0.10. The continuous data (size of follicle and CL volume) were analyzed using the GLIMMIX procedure of SAS with models fitting a Gaussian distribution. Data were tested for normality of residuals, and non-normally distributed data were transformed before analysis if improvement in residual distribution was observed. The models tested included the effect of treatment and the covariates parity, season, and the interactions of treatment

TABLE 1 | Follicular dynamics responses at the time of enrollment (Extra GnRH treatment for ExtG group), time of presynchronization with simultaneous GnRH and PGF_{2a}, treatments for cows enrolled Control and ExtG presynchronization programs.

	Treatments*		P-value
	Control	ExtG	
Item			
Cows with ovulatory follicle at enrollment, % (n/n)	83.0 (44/53)	84.0 (42/50)	0.65
Cows with ovulatory follicle at GnRH and PGF $_{2\alpha}$ presynchronization, % (n/n)	96.2 (51/53)	88.0 (44/50)	0.12
Cows with ovulatory follicle at the first GnRH of OvSynch, % (n/n)	90.6 (48/53)	86.0 (43/50)	0.34
Cows with ovulatory follicle at the PGF _{2α} of OvSynch, % (<i>n</i> / <i>n</i>)	86.8 (46/53)	92.0 (46/50)	0.29
Size of the ovulatory follicle at enrollment, mm \pm SEM	19.5 ± 1.5	18.8 ± 0.8	0.70
Size of the ovulatory follicle at GnRH and $\text{PGF}_{2\alpha}$ presynchronization, mm \pm SEM	18.9 ± 1.1	17.3 ± 1.1	0.30
Size of the ovulatory follicle at the first GnRH of OvSynch, mm \pm SEM	19.2 ± 1.1	17.9 ± 1.2	0.44
Size of the ovulatory follicle at the $\text{PGF}_{2\alpha}$ of OvSynch, mm \pm SEM	17.6 ± 1.0	16.5 ± 1.1	0.35
Ovulation at enrollment to GnRH (ExtG) or spontaneous ovulation (Control), % (n/n)	49.1 (26/53)	66.0 (33/50)	0.06
Ovulation at GnRH and concurrent $PGF_{2\alpha}$ for presynchronization, % (n/n)	66.0 (35/53)	70.0 (35/50)	0.41
Ovulation at the first GnRH of OvSynch, % (n/n)	90.6 (48/53)	82.0 (41/50)	0.25

*Cows were randomly allocated to two either Control or ExtG treatments. The control treatment consisted of presynchronization with GnRH and PGF_{2a}, followed by OvSynch 7 days later, while ExtG treatment consisted of a treatment of GnRH followed simultaneous GnRH and PGF_{2a} 7 days later followed by OvSynch after 7 days.

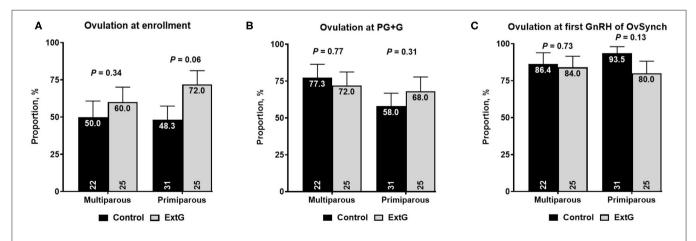


FIGURE 2 Bar graph illustrating the proportion of cows ovulating (A) at enrollment, (B) at simultaneous $PGF_{2\alpha}$ and GnRH (PG+G), and (C) at first GnRH of OvSynch according to treatment (Control vs. ExtG) in multiparous and primiparous cows. The proportion is listed on the top, whereas the number of cows per treatment is at the bottom. Error bars represent the standard error of the mean.

	Treatments*		P-value
	Control	ExtG	
Item			
Cows with a corpus luteum (CL) at enrollment, % (n/n)	41.5 (22/53)	54.0 (27/50)	0.14
Cows with a CL at GnRH and PGF _{2α} presynchronization, % (<i>n/n</i>)	71.7 (38/53)	82.0 (41/50)	0.11
Cows with CL at the first GnRH of OvSynch, % (n/n)	75.5 (40/53)	76.0 (38/50)	0.95
Cows with CL at the PGF _{2α} of OvSynch, % (<i>n</i> / <i>n</i>)	98.1 (52/53)	92.0 (46/50)	0.14
CL volume at enrollment, mm $^3 \pm { m SEM}$	9627 ± 1075	9550 ± 971	0.96
CL volume at GnRH and $\text{PGF}_{2\alpha}$ presynchronization, $\text{mm}^3 \pm \text{SEM}$	8950 ± 798	9717 ± 783	0.49
CL volume at the first GnRH of OvSynch, $\rm mm^3 \pm SEM$	8000 ± 846	8288 ± 868	0.81
CL volume at the PGF_{2\alpha} of OvSynch, mm^3 \pm SEM	9401 ± 811	11405 ± 820	0.08
Luteolysis to the PGF $_{2\alpha}$ given concurrent with GnRH, % (n/n)	89.5 (34/38)	95.1 (39/41)	0.42

TABLE 2 | Luteal dynamics responses at the time of enrollment (Extra GnRH treatment for ExtG group), time of presynchronization with simultaneous GnRH and $PGF_{2\alpha}$, treatments for cows enrolled Control and ExtG presynchronization programs.

*Cows were randomly allocated to two either Control or ExtG treatments. The control treatment consisted of presynchronization with GnRH and PGF_{2α}, followed by OvSynch 7 days later, while ExtG treatment consisted of treatment of GnRH followed 7 days later by simultaneous GnRH and PGF_{2α} followed by OvSynch after 7 days.

by parity and treatment by season. The covariance structure that resulted in the smallest Akaike's information criterion was selected for the model. Differences with $P \leq 0.05$ were considered significant, and those with $0.05 < P \leq 0.10$ were considered tendencies.

RESULTS

Follicular Dynamics

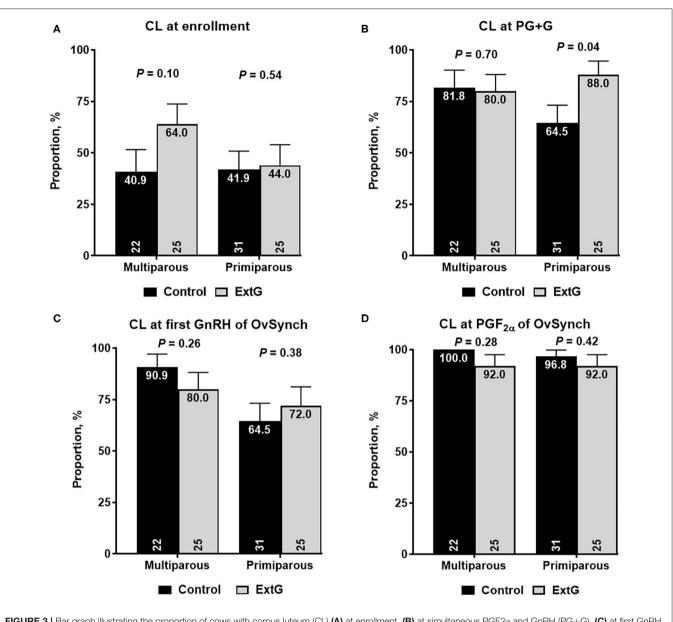
Amongst follicular responses, there was no difference in the percent of cows with an ovulatory follicle at enrollment (P = 0.65), at PG+G (P = 0.12), at first GnRH of Ovsynch (P = 0.34), and PGF_{2 α} of the OvSynch (P = 0.29) between Control and ExtG (Table 1). The size of the ovulatory follicle at enrollment (P = 0.70), at PG+G (P = 0.30), at first GnRH of Ovsynch (P = 0.44), and at PGF_{2 α} of the OvSynch (P = 0.35) was not different between treatments (Table 1). Cows receiving the extra GnRH 7 days before the PG+G tended to have greater ovulation at the time of GnRH (P = 0.06) when compared with the Control cows not receiving the extra dose of GnRH (Table 1). However, there was no difference in ovulation at the PG+G (P = 0.41) or the first GnRH treatment of the OvSynch (P = 0.25) between Control and ExtG cows (Table 1). There were effects of parity and interaction of treatment by parity observed for ovulation at enrollment, thus models were run for the effects of treatment in each parity separately. In primiparous cows, a tendency (P = 0.06) for increased ovulation at enrollment in ExtG when compared to Control was present. In contrast, in multiparous, no differences (P = 0.34) in ovulation at enrollment between ExtG and Control was found (Figure 2A). Ovulation at PG+G was not different between ExtG and Control in primiparous (P = 0.31) and multiparous (P = 0.77) cows (Figure 2B). Ovulation at first GnRH of OvSynch was not different between ExtG and Control in primiparous (P = 0.13) and multiparous (P = 0.73) cows (Figure 2C).

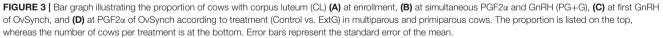
Luteal Dynamics

Amongst luteal responses, the proportion of cows with a CL at enrollment (P = 0.14), at PG+G (P = 0.11), at first GnRH of Ovsynch (P = 0.95), and at PGF_{2a} of the OvSynch (P = 0.14) did not differ between Control and ExtG cows (Table 2). The total CL volume tended to be larger for ExtG cows than for Control cows at PGF_{2 α} of the OvSynch (*P* = 0.08). However, no differences between treatments for total CL volume at enrollment (P = 0.96), at simultaneous GnRH and PGF_{2 α} treatment (P = 0.49), or at first GnRH of Ovsynch (P = 0.81) were detected in the study (**Table 2**). There was no difference in luteolysis to the $PGF_{2\alpha}$ given concurrently with GnRH (P = 0.42) for Control and ExtG cows (Table 2). An effect of parity for CL at first GnRH of OvSynch was present with multiparous cows having a greater $(85.1 \pm 5.2 \text{ vs. } 68.8 \pm 6.3, P = 0.04)$ presence of CL than primiparous. Effects of parity for CL presence at enrollment and PG+G and interaction of treatment by parity were observed. Thus, models were run for the effects of treatment in each parity separately. For the presence of CL at enrollment, no effect of treatment for primiparous (P = 0.54) and multiparous (P = 0.10) cows were present (Figure 3A). For primiparous cows CL presence at PG+G was greater for ExtG than Control (P = 0.04), but in multiparous cows, no difference (P = 0.70)for the presence of CL at PG+G was found (Figure 3B). The presence of CL at first GnRH of OvSynch was not different between ExtG and Control in primiparous (P = 0.38) and multiparous (P = 0.26) cows (Figure 3C). Likewise, CL presence at $PGF_{2\alpha}$ of the OvSynch was not different between ExtG and Control in primiparous (P = 0.42) and multiparous (P = 0.28) cows (Figure 3D).

Pregnancy Outcomes

Nine cows in the ExtG treatment and ten cows in the Control treatment left the herd before receiving a pregnancy diagnosis. Thus, the final number of cows used to analyze pregnancy outcomes were 196 cows for ExtG and 191 cows for Control. Cows enrolled in the Control, and ExtG treatments had similar



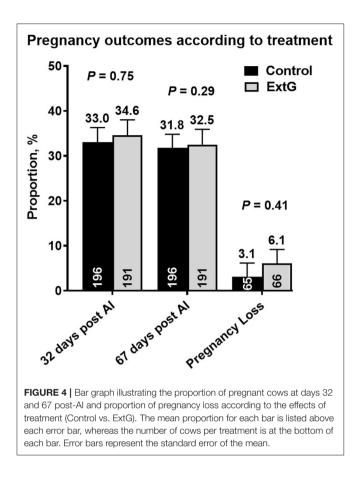


(P = 0.75) P/AI at 32 post-AI (**Figure 4**). There was also no difference in P/AI at days 67 post-AI (P = 0.29) and pregnancy loss (P = 0.42) between the treatments (**Figure 4**). There were no effects of season (cool season: November–April; warm season: May–October) on P/AI on days 32 (Cool = 33.3 ± 3.4 vs. Warm = 34.3 ± 3.3 , P = 0.95) and 67 (Cool = 32.3 ± 3.4 vs. Warm = 32.0 ± 3.3 , P = 0.83) or for pregnancy loss (Cool = 3.2 vs. Warm = 6.2, P = 0.45). There was an effect of parity with primiparous cows having a greater proportion of pregnancies than multiparous cows at days 32 (P = 0.002) and 67 (P = 0.002) post AI (**Figure 5**). There was not an effect (P = 0.68) of parity on pregnancy loss (**Figure 5**). Moreover, there was a tendency

for an interaction between treatment and parity (P = 0.09). In multiparous cows, ExtG tending to have greater P/AI than Control at day 67 post-AI, whereas in primiparous cows Control tended to have greater P/AI than ExtG at day 67 post-AI (**Figure 6**).

Descriptive Data for Short and Long Enrollment Interval

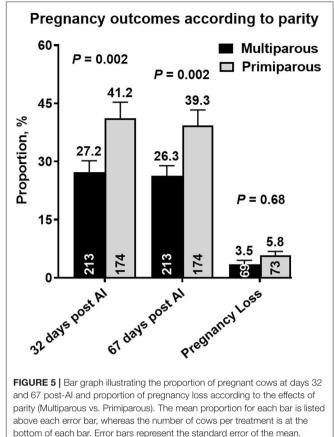
During the experiment, the voluntary waiting period was shortened from 72 \pm 3 to 65 \pm 3 DIM, and consequently, the enrollment had to be adjusted accordingly from 48 \pm 3 (LongEnr) to 41 \pm 3 DIM (ShortEnr). Overall P/AI at day



32 (LongEnr = 36.7% vs. ShortEnr = 29.8%) and at day 67 (LongEnr = 35.0% vs. ShortEnr = 28.1%) looked numerically higher for cows enrolled during the LongEnr than during ShortEnr. Nevertheless, similar to the results observed for entire study cows in the LongEnr had no differences in P/AI at day 32 (P = 0.68), P/AI at day 67 post-AI (P = 0.67), and pregnancy loss (P = 0.88) between treatments (Table 3). Cows in the LongEnr had an effect of parity with primiparous having greater P/AI at days 32 (P = 0.02) and 67 (P = 0.03) post-AI than multiparous cows (Table 3). No difference between primiparous and multiparous for pregnancy loss (P = 0.86) was found during LongEnr. Likewise, ShortEnr cows had no differences in P/AI at day 32 (P = 0.18), P/AI at day 67 post AI (P = 0.48) and pregnancy loss (P = 0.17) between treatments (Table 3). Cows in the ShortEnr had an effect of parity with primiparous having greater P/AI at days 32 (P = 0.01) and 67 (P = 0.03) post-AI than multiparous cows (Table 3). No difference between primiparous and multiparous for pregnancy loss (P = 0.24) was found in ShortEnr (Table 3).

Descriptive Data for an Additional Injection of $PGF_{2\alpha}$

During the experiment, the farm decided to add an extra $PGF_{2\alpha}$ to improve luteolysis. Overall P/AI at day 32 (One $PGF_{2\alpha} = 34.0\%$ vs. Two $PGF_{2\alpha} = 33.8\%$) and at day 67 (One $PGF_{2\alpha} = 31.5\%$ vs. Two $PGF_{2\alpha} = 32.6\%$) were very similar



for cows receiving one or two $PGF_{2\alpha}$ treatments. Similar to the results observed for entire study cows that received only a single $PGF_{2\alpha}$ had no differences in P/AI at day 32 (P = 0.33), P/AI at day 67 post-AI (P = 0.33) and pregnancy loss (P = 0.91) between treatments (Table 4). Primiparous cows receiving a single PGF_{2 α} tended (*P* = 0.07) to have a greater P/AI at days 32 post-AI (Table 4). No difference between primiparous and multiparous cows for P/AI at day 67 post-AI (P = 0.10) and pregnancy loss (P = 0.73) was found for cows receiving a single $PGF_{2\alpha}$ (Table 4). Cows receiving two $PGF_{2\alpha}$ treatments had no differences in P/AI at day 32 (P = 0.61), P/AI at day 67 post AI (P = 0.71) and pregnancy loss (P = 0.23) between treatments (Table 4). Cows receiving two $PGF_{2\alpha}$ treatments had an effect of parity with primiparous having greater P/AI at days 32 (P < 0.01) and 67 (P = 0.01) post-AI than multiparous cows (Table 4). No difference between primiparous and multiparous for pregnancy loss (P = 0.43) was found in cows receiving two $PGF_{2\alpha}$ treatments.

DISCUSSION

This experiment was conducted to assess whether an additional injection of GnRH 7 days before a presynchronization with PG+G would decrease the randomness of ovulatory follicles and CLs in cows receiving this program. Presumably, improved

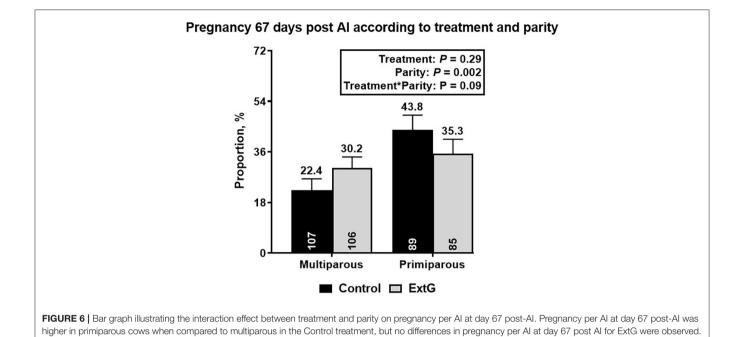


TABLE 3 | Pregnancy per Al at day 32 post-Al, pregnancy per Al at 67 post-Al, and pregnancy loss between days 32 and 67 for cows synchronized after longer (48 ± 3) interval in days milk for enrollment (LongEnr) and shorter (41 ± 3) interval in days milk for enrollment (ShortEnr) according to treatment (Control and ExtG) and parity (Multiparous vs. Primiparous).

	Treatments*		Parity		<i>P</i> -value treatment	<i>P</i> -value parity
	Control	ExtG	Multiparous	Primiparous		
Pregnancy per Al 32 days p	ost Al					
LongEnr (48 ±3), % (<i>n/n</i>)	38.3 (44/115)	35.1 (39/111)	31.0 (44/152)	46.4 (39/84)	0.68	0.02
ShortEnr (41 ±3), % (n/n)	25.9 (21/81)	33.7 (27/80)	19.7 (14/71)	37.8 (34/90)	0.18	0.01
Pregnancy per AI 67 days p	ost Al					
LongEnr (48 ±3), % (<i>n/n</i>)	36.5 (42/115)	33.3 (37/111)	29.6 (42/142)	44.0 (37/84)	0.67	0.03
ShortEnr (41 ±3), % (<i>n/n</i>)	25.0 (20/80)	31.2 (25/80)	19.7 (14/71)	34.8 (32/90)	0.48	0.03
Pregnancy loss between da	y 67 and 32 post-Al					
LongEnr (48 ±3), % (<i>n/n</i>)	4.5 (2/44)	5.1 (2/39)	4.5 (2/44)	5.4 (2/37)	0.88	0.86
ShortEnr (41 ±3), % (<i>n/n</i>)	0.0 (0/20)	8.0 (2/25)	0.0 (0/14)	5.9 (2/24)	0.17	0.24

*Cows were randomly allocated to two either Control or ExtG treatments. The control treatment consisted of presynchronization with GnRH and PGF_{2a}, followed by OvSynch 7 days later, while ExtG treatment consisted of treatment of GnRH followed 7 days later by simultaneous GnRH and PGF_{2a} followed by OvSynch after 7 days.

ovulatory response and CL regression after the PG+G could impact two key contributors to high pregnancy outcomes in dairy cows. First, the anticipated improved responses could increase the percentage of cows starting OvSynch in a favorable window for ovulation (days 6 to 7 of the estrous cycle), which has been shown to increase ovulation to the first GnRH and P/AI in synchronization programs (8, 12, 16, 27). Secondly, improved responses to the additional GnRH and subsequent PG+G could increase the percentage of cows with responsive CL at the start of the synchronization program, another factor critical to improving P/AI (3, 4, 28).

The anticipated improved follicular responses were limited to a tendency for increased ovulation at enrollment in ExtG

cows when compared to Control cows that were left untreated. When the data were analyzed according to parity, the tendency for increased ovulation of ExtG over Control at enrollment was present in primiparous, but not in multiparous. The tendency between primiparous and multiparous might be in part explained by the fact that only 44% of primiparous cows in the ExtG had a CL, whereas 64% of the multiparous cows had a CL. A higher number of cows bearing a CL might lead to a large number of cows with high progesterone, which has been shown to reduce LH release and ovulation in cows (29) and heifers (30). Ovulation at the PG+G and the first GnRH of OvSynch were similar, not supporting our hypothesis that potentially more cows having a dominant follicle on days 6 or 7 would optimize ovulation

	Treatments*		Parity		<i>P</i> -value treatment	P-value parity
	Control	ExtG	Multiparous	Primiparous		
Pregnancy per AI 32 days post	AI					
One PGF _{2α} treatment, % (n/n)	31.7 (26/82)	36.2 (29/80)	29.6 (32/108)	42.6 (23/54)	0.33	0.07
Two PGF _{2α} treatment, % (n/n)	34.2 (39/114)	33.3 (37/111)	24.8 (26/105)	41.7 (50/120)	0.61	<0.01
Pregnancy per Al 67 days post	AI					
One PGF _{2α} treatment, % (n/n)	29.3 (24/82)	33.7 (27/80)	27.8 (30/108)	44.0 (21/54)	0.33	0.10
Two PGF _{2α} treatment, % (n/n)	34.2 (39/114)	31.5 (35/111)	24.8 (26/105)	40.0 (48/120)	0.71	0.01
Pregnancy loss between day 67	7 and 32 post-Al					
One PGF _{2α} treatment, % (n/n)	7.7 (2/26)	6.9 (2/29)	6.2 (2/32)	8.7 (2/23)	0.91	0.73
Two PGF _{2a} treatment, % (n/n)	0.0 (0/39)	5.4 (2/37)	0.0 (0/26)	4.0 (2/50)	0.23	0.43

TABLE 4 | Pregnancy per Al at day 32 post Al, pregnancy per Al at 67 post Al, and pregnancy loss between days 32 and 67 for cows receiving one or two $PGF_{2\alpha}$ treatment at OvSynch according to treatment (Control and ExtG) and parity (Multiparous vs. Primiparous).

*Cows were randomly allocated to two either Control or ExtG treatments. The control treatment consisted of presynchronization with GnRH and PGF_{2α}, followed by OvSynch 7 days later, while ExtG treatment consisted of treatment of GnRH followed 7 days later by simultaneous GnRH and PGF_{2α} followed by OvSynch after 7 days.

at PG+G. Although not statistically significant, the percentage of cows ovulating to the first GnRH of the OvSynch was 8.6 percentage points higher in Control cows than in ExtG cows. The percentage of cows ovulating to the first GnRH in the current study was relatively higher (90.6 vs. 68.0%) than the previous study using PG+G presynchronization (10). It is unclear why the ovulation to the first GnRH was relatively higher in the current study than in the previous PG+G study reporting ovulation for the first GnRH. However, similar variability in ovulatory response and discrepancies in results in presynchronization have been reported for the G6G [66% (10) vs. 85% (8, 15)] and Double OvSynch [61.5% (31) vs. 80% (14)] programs. There is a multitude of factors such as environment, nutrition, history of diseases, and genetics that might help explain differences amongst studies.

The increased tendency for ovulation at enrollment for ExtG amongst primiparous cows when compared to Control cows did translate into an increased number of CL at PG+G. Albeit, when both parities were analyzed together, a 10.7 percentage point numerical increase in CL presence for ExtG cows over Control cows with a statistical significance of 0.11 was present. The increased number of CLs presence for ExtG primiparous cows over Control primiparous cows is a two-way story that can be puzzling to interpret. A higher number of cows with a CL that is responsive to $PGF_{2\alpha}$ (>5 days in the estrous cycle) can help improve luteolysis (19, 20). On the other hand, as discussed above, a higher number of CLs might suggest more cows with high enough progesterone to inhibit LH release and ovulation (29, 30). The presence of a CL at the first GnRH of OvSynch was very similar between treatments (Control = 75.5%vs. ExtG = 76.0%), and the previous study with PG+G that reported the presence of CL for the first GnRH of OvSynch of 76% (10). However, the current study and previous PG+G results are still lower than studies with G6G and Double-OvSynch that ranged between 85 and 91% (8-10, 14). Multiparous cows had a greater presence of CL at 1st GnRH of OvSynch compared to primiparous cows. The higher percentage of cows with a CL and adequate progesterone at the beginning of OvSynch has been considered a significant contributor to the high performance of presynchronization in fertility programs (32–35). Another finding of the current study was a tendency for cows in ExtG to have large CL volume than Control cows. A larger CL volume might be suggestive of higher concentration of progesterone and older CL, which are more likely to regress after a single treatment of PGF_{2α} (36). However, progesterone and luteolysis after the second PGF_{2α} were not measured in the current study, and suggestions of potential differences are merely speculative.

Considering the parity dependent results for follicular and luteal responses for ExtG and Control in the OvSynch, it was not a surprise that differences in pregnancy outcomes were limited to the interaction between parity and treatment. Parity had effects on P/AI at days 32 and 67 post AI with primiparous cows having a greater proportion of pregnancies than multiparous cows. Higher pregnancy outcomes for primiparous over multiparous cows have been reported in several studies using or not presynchronization with GnRH (1, 9, 11, 37). In the current study, primiparous had a lower presence of CL at the first GnRH than multiparous cows. Generally, primiparous cows are more likely to be anovular than multiparous cows (1, 2, 5, 38). It has been suggested by Souza et al. (9) that a possible reason for improvements reported in primiparous cows using the Double-OvSynch was a reduction on the number of anovular cows. However, these results were not confirmed by a later study using Double-OvSynch (11) and other previous studies using different programs (5, 27, 38) and the relationship between primiparity and anovular condition remains a conundrum that needs to be further explored. In the current study, the presence of a CL at first GnRH of OvSynch in primiparous cows was lower than in multiparous cows, so it is unlikely to be a positive aspect explaining the improved P/AI.

An intriguing finding of the current study was a tendency for interaction between parity and treatment for P/AI at day 67 post-AI. For multiparous cows, ExtG tended to have greater P/AI than Control (Control = 22.4% vs. ExtG = 30.2%), whilst in primiparous cows, Control tended to have greater P/AI than ExtG (Control = 43.2% vs. ExtG = 35.3%). It is unclear what caused this opposite trend for the treatment in primiparous and multiparous cows. For primiparous cows, it seems that the increased tendency for ovulation at enrollment, followed by the increased presence of CL at PG+G, and the combination of numerically higher CL presence and lower ovulation at first GnRH of OvSynch for ExtG offer a potential explanation for the lower tendency for pregnancy at day 67 pot-AI. While for multiparous cows, the lack of clear differences for follicular and luteal responses that were anticipated for the current study makes it difficult to interpret why ExtG cows tended to have increased pregnancy per AI at day 67 post-AI and need to be further investigated.

In the current study, there were cows enrolled first at 48 \pm 3 (LongEnr) and then at 41 \pm 3 (ShortEnr). Also, there was a portion of cows enrolled that received an additional injection of $PGF_{2\alpha}$ 1 day after the first $PGF_{2\alpha}$ of the OvSynch to aid in complete luteolysis. Cows were not randomly assigned to these allocations, because the changes were made by the farm in response to low fertility outcomes. We performed analyses for the cows in this study for both changes to make sure that the modification did not impact the treatments differently. The same type of responses was observed for LongEnr and ShortEnr enrollment, and for one and two $PGF_{2\alpha}$ than the entire study groups. Cows in LongEnr and ShortEnr ended up having timed AI for the first service at 72 \pm 3 and 65 ± 3 , respectively. Although numerical difference suggests that going from LongEnr to ShortEnr may reduce pregnancy (LongEnr = 35.0% vs. ShortEnr = 28.1% for P/AI av days 67 postAI), cows were not randomly assigned to LongEnr vs. ShortEnr enrollment and caution should be used interpreting these results. In the two previous studies using PG+G presynchronization for the first service, followed by OvSynch, cows received timed AI at 78 \pm 3, and pregnancy outcomes range from 39% to 47%. The effect of the voluntary waiting period on pregnancy outcomes is well-established (37). However, it is essential to point out that farms using the same program and voluntary waiting period can easily have distinct pregnancy outcomes (39).

We started our experiment without the additional injection of $PGF_{2\alpha}$ to keep the number of days on which injections needed to be given to two. However, the advantage of using two $PGF_{2\alpha}$ in the OvSynch program is well-established (13, 40, 41), and a recent metanalysis ratified its benefits (42). Nonetheless, cows in either treatment were not randomly allocated to receive one or two treatments of $PGF_{2\alpha}$ and, therefore, cannot be used to interpret a benefit or lack of it in PG+G programs.

In conclusion, GnRH 7 days before PG+G presynchronization lead to positive and negative tendencies, respectively, in multiparous and primiparous cows for P/AI at

REFERENCES

 Santos JE, Rutigliano HM, Sa Filho MF. Risk factors for resumption of postpartum estrous cycles and embryonic survival in lactating dairy cows. *Anim Reprod Sci.* (2009) 110:207–21. doi: 10.1016/j.anireprosci.2008.01.014 day 67 post-AI. In primiparous cows, ExtG tended to increase ovulation and increased the proportion of cows with CL at PG+G but did not improve ovulation and CL presence at anticipated for the beginning of OvSynch. Potential benefits and detrimental responses of adding GnRH 7 days before PG+G in primiparous and multiparous cows need further investigation.

DATA AVAILABILITY STATEMENT

The raw data supporting the conclusions of this article will be made available by the authors, without undue reservation.

ETHICS STATEMENT

Ethical review and approval was not required for the animal study because this study was part of routine farm work. However, all animal procedures followed the recommendations of the Guide for the Care and Use of Agricultural Animals in Agricultural Research and Teaching (FASS, 2010; accessed at https://www.adsa.org/Portals/_default/SiteContent/docs/ AgGuide3rd/Chapter07.pdf). Written informed consent for participation was not obtained from the owners because the owner was a long time client of the first author of the manuscript, AH, and provided consent to conduct the study.

AUTHOR CONTRIBUTIONS

AH: conceptualization, investigation, formal analysis, data curation, writing—original draft, writing—review, and editing. PP and JH: investigation. IC: formal analysis, data curation, writing—review, and editing. FL: conceptualization, investigation, formal analysis, data curation, funding acquisition, writing—review, and editing. All authors contributed to the article and approved the submitted version.

FUNDING

This work was supported by the Department of Veterinary Clinical Medicine at the University of Illinois and by Parnell Pharmaceutical (Overland Park, KS), through the donation of the hormones used to synchronize the cows in the study.

ACKNOWLEDGMENTS

We greatly thank the herd owner Bill and Mary Borsdorf for kindly allowing us to use their farm and cows to conduct the study. A special thank goes Kris Gruenenfelder our Parnell Midwest representative that has been very supportive of our endeavors to improve dairy farms sustainability.

- Bamber RL, Shook GE, Wiltbank MC, Santos JE, Fricke PM. Genetic parameters for anovulation and pregnancy loss in dairy cattle. J Dairy Sci. (2009) 92:5739–53. doi: 10.3168/jds.2009-2226
- 3. Bisinotto RS, Pansani MB, Castro LO, Narciso CD, Sinedino LD, Martinez N, et al. Effect of progesterone supplementation on fertility responses of lactating

dairy cows with corpus luteum at the initiation of the ovsynch protocol. *Theriogenology*. (2015) 83:257–65. doi: 10.1016/j.theriogenology.2014.09.021

- Bisinotto RS, Ribeiro ES, Lima FS, Martinez N, Greco LF, Barbosa L, et al. Targeted progesterone supplementation improves fertility in lactating dairy cows without a corpus luteum at the initiation of the timed artificial insemination protocol. *J Dairy Sci.* (2013) 96:2214–25. doi: 10.3168/jds.2012-6038
- Gumen A, Guenther JN, Wiltbank MC. Follicular size and response to Ovsynch versus detection of estrus in anovular and ovular lactating dairy cows. J Dairy Sci. (2003) 86:3184–94. doi: 10.3168/jds.S0022-0302(03)73 921-6
- Lopez H, Satter LD, Wiltbank MC. Relationship between level of milk production and estrous behavior of lactating dairy cows. *Anim Reprod Sci.* (2004) 81:209–23. doi: 10.1016/j.anireprosci.2003.10.009
- Fricke PM, Wiltbank MC. Effect of milk production on the incidence of double ovulation in dairy cows. *Theriogenology*. (1999) 52:1133– 43. doi: 10.1016/S0093-691X(99)00205-8
- Bello NM, Steibel JP, Pursley JR. Optimizing ovulation to first GnRH improved outcomes to each hormonal injection of ovsynch in lactating dairy cows. J Dairy Sci. (2006) 89:3413–24. doi: 10.3168/jds.S0022-0302(06)72 378-5
- Souza AH, Ayres H, Ferreira RM, Wiltbank MC. A new presynchronization system (Double-Ovsynch) increases fertility at first postpartum timed AI in lactating dairy cows. *Theriogenology*. (2008) 70:208–15. doi: 10.1016/j.theriogenology.2008.03.014
- Yousuf MR, Martins JPN, Ahmad N, Nobis K, Pursley JR. Presynchronization of lactating dairy cows with PGF2alpha and GnRH simultaneously, 7 days before Ovsynch have similar outcomes compared to G6G. *Theriogenology*. (2016) 86:1607–14. doi: 10.1016/j.theriogenology.2016.05.021
- Herlihy MM, Giordano JO, Souza AH, Ayres H, Ferreira RM, Keskin A, et al. Presynchronization with Double-Ovsynch improves fertility at first postpartum artificial insemination in lactating dairy cows. *J Dairy Sci.* (2012) 95:7003–14. doi: 10.3168/jds.2011-5260
- Giordano JO, Thomas MJ, Catucuamba G, Curler MD, Wijma R, Stangaferro ML, et al. Effect of extending the interval from presynch to initiation of ovsynch in a presynch-ovsynch protocol on fertility of timed artificial insemination services in lactating dairy cows. J Dairy Sci. (2016) 99:746– 57. doi: 10.3168/jds.2015-10083
- Wiltbank MC, Baez GM, Cochrane F, Barletta RV, Trayford CR, Joseph RT. Effect of a second treatment with prostaglandin F2alpha during the Ovsynch protocol on luteolysis and pregnancy in dairy cows. J Dairy Sci. (2015) 98:8644–54. doi: 10.3168/jds.2015-9353
- Ayres H, Ferreira RM, Cunha AP, Araujo RR, Wiltbank MC. Doubleovsynch in high-producing dairy cows: effects on progesterone concentrations and ovulation to GnRH treatments. *Theriogenology.* (2013) 79:159– 64. doi: 10.1016/j.theriogenology.2012.10.001
- 15. Jimenez-Krassel F, Martins JP, Raghavendra S, Kron M, Pursley JR. Enhancing endogenous progesterone during growth of the ovulatory follicle is positively associated with fertility of dairy cows. *J Dairy Sci.* (2012) 95:74.
- Vasconcelos JL, Silcox RW, Rosa GJ, Pursley JR, Wiltbank MC. Synchronization rate, size of the ovulatory follicle, and pregnancy rate after synchronization of ovulation beginning on different days of the estrous cycle in lactating dairy cows. *Theriogenology*. (1999) 52:1067–78. doi: 10.1016/S0093-691X(99)00195-8
- Chebel RC, Santos JE, Cerri RL, Rutigliano HM, Bruno RG. Reproduction in dairy cows following progesterone insert presynchronization and resynchronization protocols. J Dairy Sci. (2006) 89:4205–19. doi: 10.3168/jds.S0022-0302(06)72466-3
- Keskin A, Yilmazbas-Mecitoglu G, Gumen A, Karakaya E, Darici R, Okut H. Effect of hCG vs. GnRH at the beginning of the Ovsynch on first ovulation and conception rates in cyclic lactating dairy cows. *Theriogenology*. (2010) 74:602–7. doi: 10.1016/j.theriogenology.2010.03.009
- Lauderdale JW. Effects of PGF_{2a} on pregnancy and estrous cycle of cattle. J Anim Sci. (1972) 35:247.
- 20. Rowson LE, Tervit R, Brand A. The use of prostaglandins for synchronization of oestrus in cattle. *J Reprod Fertil.* (1972) 29:145. doi: 10.1530/jrf.0.0290145-a
- 21. Council NR. Nutrient Requirement of Dairy Cattle. Washington, DC: The National Academy Press (2001).

- Pursley JR, Mee MO, Wiltbank MC. Synchronization of ovulation in dairy cows using PGF2alpha and GnRH. *Theriogenology*. (1995) 44:915– 23. doi: 10.1016/0093-691X(95)00279-H
- 23. Brusveen DJ, Cunha AP, Silva CD, Cunha PM, Sterry RA, Silva EPB, et al. Altering the time of the second gonadotropin-releasing hormone injection and artificial insemination (AI) during ovsynch affects pregnancies per AI in lactating dairy cows. J Dairy Sci. (2008) 91:1044–52. doi: 10.3168/jds.2007-0409
- Ginther OJ, Wiltbank MC, Fricke PM, Gibbons JR, Kot K. Selection of the dominant follicle in cattle. *Biol Reprod.* (1996) 55:1187–94. doi: 10.1095/biolreprod55.6.1187
- Faul F, Erdfelder E, Lang AG, Buchner A. G*Power 3: a flexible statistical power analysis program for the social, behavioral, and biomedical sciences. *Behav Res Methods.* (2007) 39:175–91. doi: 10.3758/BF03193146
- Faul F, Erdfelder E, Buchner A, Lang AG. Statistical power analyses using G*Power 3.1: tests for correlation and regression analyses. *Behav Res Methods*. (2009) 41:1149–60. doi: 10.3758/BRM.41.4.1149
- Moreira F, Orlandi C, Risco CA, Mattos R, Lopes F, Thatcher WW. Effects of presynchronization and bovine somatotropin on pregnancy rates to a timed artificial insemination protocol in lactating dairy cows. *J Dairy Sci.* (2001) 84:1646–59. doi: 10.3168/jds.S0022-0302(01)74600-0
- Giordano JO, Thomas MJ, Catucuamba G, Curler MD, Masello M, Stangaferro ML, et al. Reproductive management strategies to improve the fertility of cows with a suboptimal response to resynchronization of ovulation. *J Dairy Sci.* (2016) 99:2967–78. doi: 10.3168/jds.2015-10223
- Giordano JO, Fricke PM, Guenther JN, Lopes G Jr, Herlihy MM, Nascimento AB, et al. Effect of progesterone on magnitude of the luteinizing hormone surge induced by two different doses of gonadotropinreleasing hormone in lactating dairy cows. J Dairy Sci. (2012) 95:3781– 93. doi: 10.3168/jds.2011-5155
- Lima FS, Ribeiro ES, Bisinotto RS, Greco LF, Martinez N, Amstalden M, et al. Hormonal manipulations in the 5-day timed artificial insemination protocol to optimize estrous cycle synchrony and fertility in dairy heifers. *J Dairy Sci.* (2013) 96:7054–65. doi: 10.3168/jds.2013-7093
- Luchterhand M, Gamarra CA, Gennari RS, Carvalho PD, Barletta RV, Souza AH. Ovulation and fertility response to commercially available GnRH products in lactating cows synchronized with the double-Ovsynch protocol. *Anim Reprod Sci.* (2019) 202:42–8. doi: 10.1016/j.anireprosci.2019.01.006
- Wiltbank MC, Sartori R, Herlihy MM, Vasconcelos JL, Nascimento AB, Souza AH, et al. Managing the dominant follicle in lactating dairy cows. *Theriogenology*. (2011) 76:1568–82. doi: 10.1016/j.theriogenology.2011.08.012
- Santos JE, Bisinotto RS, Ribeiro ES. Mechanisms underlying reduced fertility in anovular dairy cows. *Theriogenology*. (2016) 86:254–62. doi: 10.1016/j.theriogenology.2016.04.038
- Wiltbank MC, Pursley JR. The cow as an induced ovulator: timed AI after synchronization of ovulation. *Theriogenology*. (2014) 81:170– 85. doi: 10.1016/j.theriogenology.2013.09.017
- Carvalho PD, Santos VG, Giordano JO, Wiltbank MC, Fricke PM. Development of fertility programs to achieve high 21-day pregnancy rates in high-producing dairy cows. *Theriogenology*. (2018) 114:165– 72. doi: 10.1016/j.theriogenology.2018.03.037
- 36. Stevenson JS. Spatial relationships of ovarian follicles and luteal structures in dairy cows subjected to ovulation synchronization: progesterone and risks for luteolysis, ovulation, and pregnancy. J Dairy Sci. (2019) 102:5686– 98. doi: 10.3168/jds.2018-16036
- 37. Stangaferro ML, Wijma R, Masello M, Thomas MJ, Giordano JO. Extending the duration of the voluntary waiting period from 60 to 88 days in cows that received timed artificial insemination after the double-Ovsynch protocol affected the reproductive performance, herd exit dynamics, and lactation performance of dairy cows. *J Dairy Sci.* (2018) 101:717– 35. doi: 10.3168/jds.2017-13046
- Silva E, Sterry RA, Fricke PM. Assessment of a practical method for identifying anovular dairy cows synchronized for first postpartum timed artificial insemination. J Dairy Sci. (2007) 90:3255–62. doi: 10.3168/jds.2006-779
- Lima FS, Silvestre FT, Penagaricano F, Thatcher WW. Early genomic prediction of daughter pregnancy rate is associated with improved reproductive performance in Holstein dairy cows. J Dairy Sci. (2020) 103:3312–24. doi: 10.3168/jds.2019-17488

- Ribeiro ES, Bisinotto RS, Favoreto MG, Martins LT, Cerri RL, Silvestre FT, et al. Fertility in dairy cows following presynchronization and administering twice the luteolytic dose of prostaglandin F2alpha as one or two injections in the 5-day timed artificial insemination protocol. *Theriogenology.* (2012) 78:273–84. doi: 10.1016/j.theriogenology.2012. 01.012
- 41. Carvalho PD, Fuenzalida MJ, Ricci A, Souza AH, Barletta RV, Wiltbank MC, et al. Modifications to Ovsynch improve fertility during resynchronization: evaluation of presynchronization with gonadotropin-releasing hormone 6 d before initiation of Ovsynch and addition of a second prostaglandin F2alpha treatment. J Dairy Sci. (2015) 98:8741–52. doi: 10.3168/jds.2015-9719
- 42. Borchardt S, Pohl A, Carvalho PD, Fricke PM, Heuwieser W. Short communication: effect of adding a second prostaglandin F2alpha injection during the Ovsynch protocol on luteal regression and

fertility in lactating dairy cows: a meta-analysis. J Dairy Sci. (2018) 101:8566–71. doi: 10.3168/jds.2017-14191

Conflict of Interest: The authors declare that the research was conducted in the absence of any commercial or financial relationships that could be construed as a potential conflict of interest.

Copyright © 2020 Hubner, Peixoto, Hillesheim, Canisso and Lima. This is an openaccess article distributed under the terms of the Creative Commons Attribution License (CC BY). The use, distribution or reproduction in other forums is permitted, provided the original author(s) and the copyright owner(s) are credited and that the original publication in this journal is cited, in accordance with accepted academic practice. No use, distribution or reproduction is permitted which does not comply with these terms.