Check for updates

#### **OPEN ACCESS**

EDITED BY Angelo Ruggiero, University of Naples Federico II, Italy

REVIEWED BY Fabrizio Martora, University of Naples Federico II, Italy Luca Potestio, University of Naples Federico II, Italy

\*CORRESPONDENCE Shaohui Tang tangshaohui206@jnu.edu.cn

<sup>†</sup>These authors have contributed equally to this work

#### SPECIALTY SECTION

This article was submitted to Dermatology, a section of the journal Frontiers in Medicine

RECEIVED 20 July 2022 ACCEPTED 01 August 2022 PUBLISHED 29 August 2022

#### CITATION

Zhou Y, Zhong L, Shen L, Chen S, Zeng Q, Lai L and Tang S (2022) Psoriasis and medical ramifications: A comprehensive analysis based on observational meta-analyses. *Front. Med.* 9:998815. doi: 10.3389/fmed.2022.998815

#### COPYRIGHT

© 2022 Zhou, Zhong, Shen, Chen, Zeng, Lai and Tang. This is an open-access article distributed under the terms of the Creative Commons Attribution License (CC BY). The use, distribution or reproduction in other forums is permitted, provided the original author(s) and the copyright owner(s) are credited and that the original publication in this journal is cited, in accordance with accepted academic practice. No use, distribution or reproduction is permitted which does not comply with these terms.

# Psoriasis and medical ramifications: A comprehensive analysis based on observational meta-analyses

# Yun Zhou<sup>1,2†</sup>, Lixian Zhong<sup>1†</sup>, Lianli Shen<sup>1†</sup>, Sisi Chen<sup>1</sup>, Qiuting Zeng<sup>1</sup>, Leizhen Lai<sup>1</sup> and Shaohui Tang<sup>1\*</sup>

<sup>1</sup>Department of Gastroenterology, The First Affiliated Hospital, Jinan University, Guangzhou, China, <sup>2</sup>Department of Gastroenterology, The First Affiliated Hospital, Gannan Medical University, Ganzhou, China

**Purpose:** Based on a large number of systematic reviews and meta-analyses exploring the relationship between psoriasis and various health outcomes, we conducted an comprehensive analysis to assess the strength and evidence for the association between psoriasis and medical end-point ramifications in patients.

**Methods:** We searched related meta-analyses, investigating the links between psoriasis and medical ramifications from three databases. All summary effect sizes, 95% CIs, heterogeneity, and small-study effects in the included meta-analyses were recalculated. We assessed the methodological quality of included articles with the AMSTAR 2 tool and graded the epidemiological evidence. Subgroup analysis based on the severity of psoriasis and study design were also performed.

**Results:** A total of 38 articles comprising 85 unique meta-analyses were included in this study. Although 69 outcomes were statistically significant, only 8 outcomes (nonvascular dementia, ulcerative colitis, pediatric dyslipidemia, gestational diabetes, gestational hypertension, fracture, multiple sclerosis, and schizophrenia) showed a high quality of epidemiological evidence.

**Conclusion:** We found that psoriasis increased the risk of 69 health outcomes, and 8 outcomes were graded as high-quality evidence. No evidence was found that psoriasis was beneficial for any medical end point. However, to verify our results, more large-sample, multi-center prospective cohort studies are needed.

#### KEYWORDS

psoriasis, medical ramifications, meta-analysis, epidemiological evidence, quality

# Introduction

Psoriasis, which can affect the skin, nails, and scalp, is a chronic, noncommunicable, painful disfiguring, and disabling disease, involving hyperproliferative keratinocytes and infiltration of T cells, dendritic cells, macrophages, and neutrophils (1, 2). So far, even with the proper treatments, psoriasis is still not cured but controlled (3). Affecting

approximately 125 million adults and children all over the world, psoriasis results in serious global health issues and burdens (4). The overall prevalence of psoriasis ranges from 0.5 to 11.4% (5) and is higher in adults than in children. However, the majority of data on psoriasis prevalence are focused on a small number of countries (the U.K, the USA, and some European countries), causing that the prevalence of psoriasis is only known in 19% of countries worldwide (6). The psychosocial health of most patients with psoriasis may also receive a substantial and negative effect. Depression seems to be more common in patients with psoriasis (up to 20%) and even shows suicidal ideation extending to suicidal behavior when compared with the general population (7). The possibility of future development of psoriasis arthritis (PsA), another comorbidity of psoriasis, cannot be completely protected against the use of biological drugs (8). Therefore, psoriasis imposes a heavy burden on patients.

Until now, a large body of systematic reviews and metaanalyses investigated the association between psoriasis and certain medical ramifications. Except for psychiatric disorders, psoriasis seems to be linked with other comorbidities, including metabolic syndrome, uveitis, cardiovascular diseases (CVDs), and chronic kidney disease (9–12), which may further lead to impaired quality of life. However, most of the studies focused on a single health-related outcome, and to the best of our knowledge, no study has systematically summarized the strength of these relationships between psoriasis and multiple medical ramifications. A comprehensive analysis focuses on a specific topic and has the potential to provide the highest quality of evidence if performed and interpreted properly (13).

Consequently, we conducted this comprehensive analysis to gain a comprehensive overview of the existing published studies that investigated the association between psoriasis and health end point and assess its strength and validity. Our study shows that psoriasis has a major harmful effect on human health and can raise awareness of psoriasis.

## Methods

We have registered the PROSPERO protocol in (CRD42022306771). The study conducted was according to items for the preferred reporting systematic reviews and meta-analyses (PRISMA) regulations (14).

### Literature search

Using "psoriasis" AND "meta-analysis" OR "meta-analyses" OR "systematic review" as search terms, we searched PubMed, Web of Science, and Embase for relevant studies from the initiation to January 2022 with no other restrictions. We also screened the references in each selected article in order to avoid missing the potential meta-analyses.

## Study selection

Two authors selected independently the full texts for potentially eligible articles. Any discrepancies were discussed and resolved with ST. Studies were included if they met the following criteria:

(1) Meta-analysis was based on observational studies with quantitative analysis.

(2) Meta-analysis reported the association between psoriasis and the direct results on human health (risk of disease and mortality).

Studies were excluded if they met the following criteria:

- (1) Meta-analysis only reported the relationship between psoriasis and indirect indicators (e.g., lipid levels and blood pressure).
- (2) Studies were protocols, letters, and conference abstracts.
- (3) Studies were only reviews.
- (4) Psoriasis was not the exposure of interest.

When multiple meta-analyses investigated the same medical ramifications, we selected the one with the largest number of included primary studies.

#### Data extraction

For each included meta-analysis, two authors (YZ and LZ) independently extracted the following information: name of the first author, publication year, health outcomes, severity of psoriasis, study design (case-control, cross-sectional, or cohort studies), number of studies included in each meta-analysis, number of participants and events, metric-type (OR, odds ratio; RR, relative risk; HR, hazard ratio), summary effect size, 95% confidence interval (CI) of the results, *P*-values for statistically significant level, Q-test, and Egger's test. All differences were discussed and resolved by consensus with a third person (ST).

## Data analysis

We used the extracted data obtained from the eligible studies to reanalyze each meta-analysis. The summary effect size and

Abbreviations: PsA, psoriasis arthritis; CVD, cardiovascular disease; ACM, all-cause mortality; RR, relative risk; NAFLD, nonalcoholic fatty liver disease; CKD, chronic kidney disease; VTE, venous thromboembolism.

its 95% CI were all reestimated. We used the  $I^2$  metric and Cochran's Q-test to evaluate the heterogeneity. When the  $I^2$  is >50%, we choose the random effect model; otherwise, we choose the fixed effect model. Egger's regression test was used to evaluate the publication bias. A *P*-value of < 0.1 for heterogeneity and publication bias was considered statistically significant. If a meta-analysis reported the severity and type of study of psoriasis, we performed subgroup analyses on basis of these data.

# Evaluation of methodological quality and epidemiological evidence quality

We applied A Measurement Tool to Assess Systematic Reviews 2 (AMSTAR2), a robust and validated tool, to assess the methodological quality of each included study. AMSTAR2 contains 16 items, seven of which are key items, and it classifies the study quality into four ranks as follows: critically low, low, moderate, and high (15). To evaluate the evidence quality of the association between psoriasis and each medical end point, grading parameters that have been adapted in various studies (16–19) were used in this study. According to the criteria (precision of the estimate, number of cases, heterogeneity, and small-study effects), the strength of epidemiological evidence was categorized into high, moderate, weak, or not applicable. Two authors independently finished the above evaluations.

# **Results**

#### Search result

Figure 1 shows the flowchart of the selection process. Overall, a total of 3,893 articles were identified from three databases (1,068 articles from Web of Science, 646 from PubMed, and 2,179 from Embase). After excluding 1,508 duplicates, we carefully screened for the inclusion and exclusion criteria and finally found 38 eligible articles with 85 unique medical end points in this study. The remaining articles were all published between 2012 and 2021. The characteristics of these meta-analyses are all shown in Supplementary Table 1. Medical end points related to psoriasis were involved in the following categories of diseases: mortality (n = 8), cancer (n = 17), cardiovascular system disease (n = 7), nervous system disease (n = 4), gastrointestinal system disease (n = 9), pregnancy outcomes (n = 14), and other outcomes (n = 17) (Figure 2).

## Mortality

A meta-analysis of 6 cohort studies showed that psoriasis and all-cause mortality (ACM) exhibited a

positive correlation, with a RR of 1.21 (1.14–1.28) (20). Psoriasis was found to increase the mortality in CVD, liver disease, respiratory disease, kidney disease, and infections (20). But no significant associations between psoriasis and mortality in malignancy (20) and cancer (21) were found (Figure 3).

#### Cancer

Psoriasis increased the incidence of total cancer (21). Compared with people without psoriasis, those with psoriasis had an increased risk of respiratory tract cancer (22), upper aerodigestive tract cancer (22), urinary tract cancer (22), colorectal cancer (23), colon cancer (23), nonmelanoma skin cancer (24), and squamous cell carcinoma (22). Except for total hematological malignancy, we found that psoriasis was significantly correlated to evaluate the risk of lymphoma, Hodgkin lymphoma, non-Hodgkin lymphoma, cutaneous T-cell lymphoma, multiple myeloma, and leukemia (25). In addition, we found no relationship between psoriasis and rectal cancer (23) and melanoma (22) (Figure 4).

#### Cardiovascular system

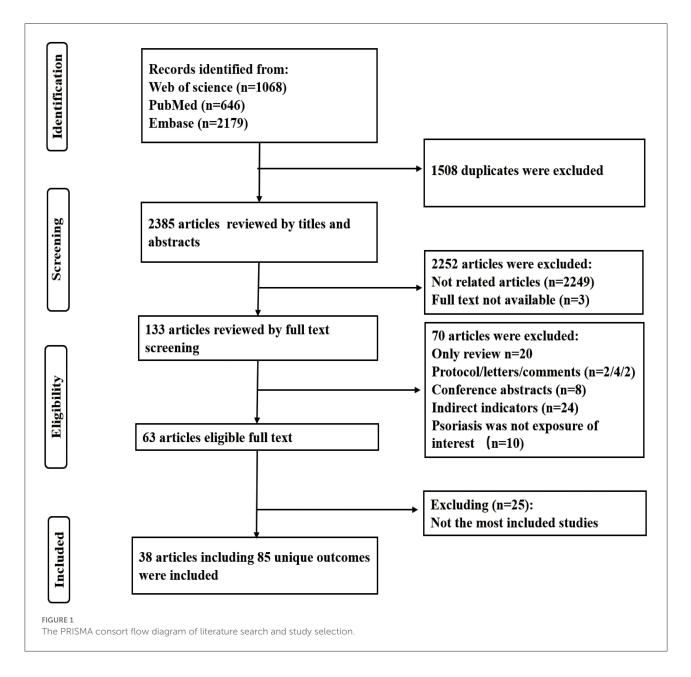
In Figure 4, the adverse effects of psoriasis on cardiovascular system diseases are presented. We observed that 7 CVDs were linked to psoriasis. Previous data revealed that psoriasis evaluated the incidence of CVD (26), myocardial infarction (26), stroke (27), hypertension (28), pediatric hypertension (29), pediatric ischemic heart disease or heart failure (30), and atrial fibrillation (31) (Figure 5).

#### Nervous system

Compared with individuals without psoriasis, those with psoriasis were more likely to develop a dementia (32), nonvascular dementia (32), vascular dementia, (32) and Parkinson's disease (33) in our study (Figure 5).

#### Gastrointestinal system

Our data indicated that psoriasis can enhance the likelihood of developing Crohn's disease (34), ulcerative colitis (34), nonalcoholic fatty liver disease (NAFLD) (35), helicobacter pylori infection (36), hepatitis C (37), and celiac (38) (Figure 5).



# **Respiratory system**

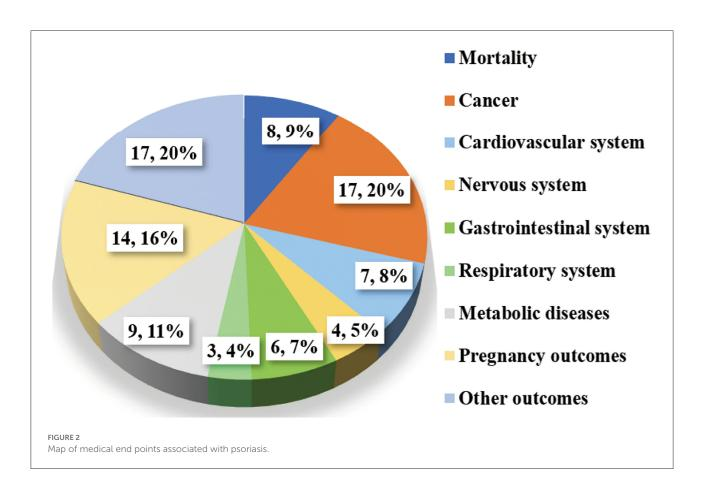
As shown in Figure 5, only three medical ramifications (39–41) (i.e., chronic obstructive pulmonary disease, obstructive sleep apnea, and asthma) of the respiratory system were rated as psoriasis with an evaluated incidence.

## Metabolic diseases

Psoriasis had an adverse effect on metabolic disease in both adults and children. There were statistically significant associations found between psoriasis and incidence of obesity (42), diabetes (43), and metabolic syndrome (44) in adults. Sincerely, psoriasis also increased the risk of developing overweight (30), hyperlipidemia (30), metabolic syndrome (30), obesity (29), diabetes, (29) and dyslipidemia (29) in children (Figure 6).

# Pregnancy-related outcomes

A study assessed the possible association between psoriasis and pregnancy medical end points (45). Compared with pregnant women without psoriasis, those pregnant women with psoriasis seemed more likely to have harmful



		studies	events	(95%CI)			effects	evidence
Mortality				()				
·				1.				
ACM	Dhana et al, 2019	6	19262	•	RR: 1.21 (1.14-1.28)	90.2	0.108	Moderate
CVD mortality	Dhana et al, 2019	5	6131	•	RR: 1.14 (1.09-1.21)	65.9	0.508	Moderate
Mortality in liver disease	Dhana et al, 2019	3	51		RR: 2.31 (1.61-3.31)	NA	NA	Weak
Mortality in respiratory disease	Dhana et al,2019	3	542	+	RR: 1.12 (1.02-1.22)	41.0	NA	Weak
Mortality in kidney disease	Dhana et al, 2019	3	29		RR: 2.16 (1.37-3.40)	NA	NA	Weak
Mortality in infections	Dhana et al,2019	3	810	+	RR: 1.23 (1.15-1.32)	12.1	NA	Weak
Mortality in malignancy	Dhana et al, 2019	3	2465		RR: 1.03 (0.99-1.08)	0.0	NA	NA
Mortality in cancer	Trafford et al, 2019	2	2455	•	RR: 1.05 (0.96-1.16)	30.5	NA	NA

pregnancy-related outcomes such as cesarean delivery, preterm birth, (pre)eclampsia, gestational diabetes, gestational hypertension, premature of membranes, and prematurity; however, psoriasis was not associated with an increased risk of congenital malformations, neonatal mortality, stillbirth, spontaneous abortion, antepartum or postpartum

Outcome	Study	Total	No	of	Risk Estimates	Estimates (95%CI)	I <sup>2</sup>	Small-study	Quality of
		studies	events		(95%CI)			effects	evidence
Cancer					1				
Cancer incidence	Trafford et al, 2019	7	9485		+	RR: 1.18 (1.06-1.31)	90.2	0.328	Weak
Respiratory tract cancer	Pouplard et al, 2013	7	>310		+	RR: 1.36 (1.11-1.68)	53.1	0.014	Weak
Upper aerodigestive tract cancer	Pouplard et al, 2013	5	>90		<b>—</b>	RR: 3.05 (1.74-5.32)	0.0	0.230	Moderate
Urinary tract cancer	Pouplard et al, 2013	5	>205		+	RR: 1.30 (1.08-1.55)	7.2	0.527	Weak
Colorectal cancer	Fu et al, 2020	8	5871		•	HR: 1.16 (1.08-1.25)	2.6	0.024	Moderate
Colon cancer	Fu et al, 2020	5	4880		<b>+</b>	HR: 1.14 (1.05-1.24)	6.4	0.029	Weak
Hematologic malignancy	Bellinato et al, 2021	5	297		+	HR: 1.55 (1.24-1.94)	0.0	0.431	Moderate
Lymphoma	Bellinato et al, 2021	10	858		+	HR: 1.33 (1.09-1.64)	60.0	0.578	Weak
Hodgkin lymphoma	Bellinato et al, 2021	4	41			HR: 1.74 (1.13-2.69)	49.7	0.773	Moderate
Non-Hodgkin lymphoma	Bellinato et al, 2021	10	791		+	HR: 1.33 (1.09-1.64)	60.0	0.469	Weak
Cutaneous T-cell lymphoma	Bellinato et al, 2021	3	21			HR: 5.45 (3.49-8.50)	92.5	0.180	Weak
Multiple myeloma	Bellinato et al, 2021	2	932		<b></b>	HR: 1.32 (1.03-1.69)	0.0	NA	Weak
Leukemia	Bellinato et al, 2021	6	1583		-	HR: 1.51 (1.10-2.08)	64.5	0.254	Weak
Non-melanoma skin cancer	Wang et al, 2020	16	>551939	)	+	RR: 1.72 (1.46-2.02)	96.8	0.324	Moderate
Squamous cell carcinoma	Pouplard et al, 2013	7	449			RR: 5.31 (2.63-10.71)	95.0	0.562	Weak
Rectal cancer	Fu et al, 2020	3	125		+	HR: 1.18 (0.99-1.41)	0.0	0.492	NA
Melanoma	Pouplard et al, 2013	6	253		<b>-</b>	RR: 1.07 (0.85-1.35)	39.0	0.231	NA

hemorrhage, low birth weight, and small for gestational age (Figure 7).

### Other medical conditions

We observed that psoriasis also evaluated the risk of CKD (46), end-stage CKD (46), uveitis (47), fracture (48), geographic tongue (49), multiple sclerosis (50), erectile dysfunction (51), aortic aneurysm (52), schizophrenia (53), prevalence and incidence of depression (54), and prevalence of anxiety (54). However, meta-analyses also reported the lack of significant correlation between psoriasis and osteoporosis (55), osteopenia (55), suicide (56), suicide attempt (56), and venous thromboembolism (VTE) (57) (Figure 8).

### Subgroup analysis

In a subgroup analysis of 22 meta-analyses that reported the severity of psoriasis, we found that only 6 outcomes were affected by the severity of psoriasis, while the remaining 16 outcomes were not (Table 1). We also conducted a subgroup analysis of 19 meta-analyses that concluded with cohort studies and case-control studies. The result showed that 16 medical end points were not influenced by the study design, whereas 3 medical end points were affected by the type of study (Table 2).

## Heterogeneity

Among 85 included meta-analyses, we could not reanalyze the heterogeneity for 2 meta-analyses due to the lack of detailed data from the original studies. A total of 33 meta-analyses

Outcome	Study	Total	No of	Risk Estimates	Estimates (95%CI)	$I^2$	Small-study	Quality of
		studies	events	(95%CI)			effects	evidence
Cardiovascular system				1				
CVD	Gaeta et al, 2013	13	567569	•	RR: 1.24 (1.18-1.31)	93.4	0.017	Weak
MI	Gaeta et al, 2013	8	105088	+	RR: 1.25 (1.11-1.39)	83.2	0.429	Moderate
Stroke	Raaby et al, 2017	5	16110	•	HR: 1.17 (1.07-1.28)	78.5	0.343	Moderate
Hypertension	Duan et al, 2020	16	126838	+	OR: 1.46 (1.28-1.66)	94.1	0.043	Weak
Pediatric hypertension	Cho et al, 2021	8	61384		OR: 2.73 (1.79-4.17)	72.0	0.638	Moderate
Pediatric IHD or heart failure	Phan et al, 2020	3	7145		OR: 3.14 (1.08-9.10)	83.7	0.687	Weak
Atrial fibrillation	Upala et al, 2016	4	12755	+	HR: 1.42 (1.22-165)	68.5	0.255	Moderate
Nervous system								
Dementia	Liu et al, 2020	7	69414		RR: 1.16 (1.06-1.27)	56.0	0.685	Weak
Non-vascular dementia	Liu et al, 2020	3	63464	•	RR: 1.13 (1.11-1.16)	0.0	0.468	High
Vascular dementia	Liu et al, 2020	2	601		RR: 1.41 (1.09-1.82)	0.0	NA	Weak
Parkinson's Disease	Ungprasert et al, 2016	4	46827		OR: 1.38 (1.15-1.53)	35.0	0.72	Weak
Gastrointestinal system				1				
Crohn's disease	Fu et al, 2018	9	>19322	<u> </u>	OR: 1.93 (1.52-2.47)	85.9	0.977	Moderate
Ulcerative colitis	Fu et al, 2018	8	>26985	+	RR: 1.77 (1.66-1.88)	24.3	0.614	High
NAFLD	Candia et al, 2014	6	1994	_ <b>_</b>	0R: 2.15 (1.57-2.94)	74.0	0.710	Moderate
Helicobacter pylori infection	Yu et al, 2019	11	787		OR: 1.70 (1.15-2.52)	60.0	0.154	Weak
Hepatitis C	Zhang et al, 2019	8	3577	<b></b>	OR: 1.70 (1.12-2.57)	84.2	0.632	Weak
Celiac disease	Acharya et al, 2019	7	136536		OR: 2.10 (1.66-2.66)	52.3	0.202	Moderate
Respiratory system				1				
COPD	Ungprasert et al, 2015	7	>19098	-	OR: 1.53 (1.29-1.83)	81.1	0.352	Moderate
Obstructive sleep apnea	Ger et al, 2020	3	834		OR: 2.60 (1.07-6.32)	89.3	0.193	Weak
Asthma	Wang et al, 2018	6	35933	+	OR: 1.33 (1.21-1.46)	52.5	0.739	Moderate

FIGURE 5

Associations between psoriasis and cardiovascular diseases (CVDs), nervous system, gastrointestinal system disease, and respiratory system disease.

showed low heterogeneity, while the remaining 50 showed high heterogeneity in our study.

# Strength of epidemiological evidence and AMSTAR2 results

According to the criteria (Supplementary Table 2), the assessment of epidemiological evidence was not applicable for 16 (19%) medical ramifications because the *P*-values for their summary effects were >0.05. Among 69 significant medical ramifications, 8 (9%), 23 (27%), and 38 (45%) medical ramifications were rated as high, moderate, and weak epidemiological evidence, respectively (Figure 9).

We observed that there was no high/moderate methodological quality according to the strict AMSTAR2 tool. Only 4 (11%) articles were rated as low, and the other 34 (89%) articles were rated as critically low (Figure 9). The detailed information of 16 items in AMSTAR2 and the results of specific quality scores are shown in Supplementary Table 3.

# Discussion

## Main findings and possible explanation

Based on the existing evidence from 38 articles that covered 85 unique medical end points, our study showed

Outcome	Study	Total	No of	Risk Estimates	Estimates (95%CI)	$I^2$	Small-study	Quality of
		studies	events	(95%CI)			effects	evidence
Metabolic diseases								
Obesity	Armstrong et al, 2012	16	230248	+	OR: 1.66 (1.46-1.89)	97.3	0.653	Moderate
Diabetes	Mamizadeh et al, 2019	38	464990	+	OR: 1.69 (1.51-1.89)	98.5	0.087	Weak
Metabolic syndrome	Qiao et al, 2021	22	25917		OR: 2.02 (1.67-2.43)	83.6	0.119	Moderate
Pediatric overweight	Phan et al, 2020	8	398		OR: 1.54 (1.21-1.95)	40.8	0.628	Moderate
Pediatric hyperlipidemia	Phan et al, 2020	6	14594	+	OR: 1.84 (1.65-2.04)	28.8	0.060	Moderate
Pediatric metabolic syndrome	Phan et al, 2020	5	310		OR: 2.35 (1.75-3.16)	38.2	0.044	Weak
Pediatric obesity	Cho et al, 2021	13	77086		OR: 2.40 (1.60-3.59)	91.1	0.808	Moderate
Pediatric diabetes	Cho et al, 2021	8	25656	<b>—</b>	OR: 2.01 (1.09-3.73)	89.7	0.985	Weak
Pediatric dyslipidemia	Cho et al, 2021	7	12592		OR: 1.67 (1.42-1.97)	0.0	0.114	High

FIGURE 6

Associations between psoriasis and metabolic diseases.

Outcome	Study	Total	No of	Risk Estimat	es Estimates (95%CI)	$I^2$	Small-study	Quality of
		studies	events	(95%CI)			effects	evidence
Pregnancy outcomes								
Caesarean delivery	Xie et al, 2021	10	>1148489	-+	OR: 1.35 (1.14-1.60)	87.1	0.105	Moderate
Preterm birth	Xie et al, 2021	10	>475541		OR: 1.45 (1.21-1.74)	76.6	0.007	Weak
(Pre)eclampsia	Xie et al, 2021	8	>245519	-	OR: 1.28 (1.10-1.49)	54.7	0.202	Weak
Gestational diabetes	Xie et al, 2021	5	>276483	+	OR: 1.21 (1.12-1.31)	0.0	0.349	High
Gestational hypertension	Xie et al, 2021	4	>2261	+	OR: 1.28 (1.17-1.40)	2.7	0.989	High
Premature rupture of membranes	Xie et al, 2021	3	>693	+	OR: 1.17 (1.06-1.29)	64.9	0.373	Weak
Prematurity	Xie et al, 2021	2	>4	-	OR: 1.12 (1.01-1.25)	0.0	NA	Weak
Congenital malformations	Xie et al, 2021	4	>40432	<b>-</b>	OR: 1.02 (0.91-1.14)	0.0	0.207	NA
Neonatal mortality	Xie et al, 2021	3	>1155	<b>_</b>	OR: 1.14 (0.90-1.43)	0.0	0.518	NA
Still birth	Xie et al, 2021	5	>3630	<b></b>	OR: 1.23 (0.93-1.47)	35.8	0.665	NA
Spontaneous abortion	Xie et al, 2021	4	>288	<b></b>	OR: 1.44 (0.95-2.17)	77.3	0.274	NA
Ante- or postpartum hemorrhage	Xie et al, 2021	3	>2392	<b>_</b>	OR: 1.12 (0.71-1.76)	91.2	0.785	NA
Low birth weight	Xie et al, 2021	5	>841	<b></b>	OR: 1.15 (0.93-1.42)	70.0	0.94	NA
Small for gestational age	Xie et al, 2021	7	>257327	•	OR: 1.05 (0.99-1.12)	15.6	0.725	NA

Associations between psoriasis and pregnancy outcomes.

a broad overview of the association between psoriasis and other medical end points. The results covered mortality, cancer, cardiovascular system disease, nervous system disease, gastrointestinal system disease, respiratory system disease, metabolic disease, pregnancy outcomes, and other outcomes. We found that psoriasis had no beneficial effects on medical end points, while it was associated with an increased risk of 69 medical outcomes. However, the epidemiological evidence was graded as high only for 8 medical end points (i.e., nonvascular dementia, ulcerative colitis, pediatric dyslipidemia, gestational diabetes, gestational hypertension, fracture, multiple sclerosis, and schizophrenia).

Outcome	Study	Total	No of	Risk Estimates	Estimates (95%CI)	$I^2$	Small-study	Quality of
		studies	events	(95%CI)			effects	evidence
Other outcomes								
CKD	Ungprasert et al, 2018	4	199808	+	RR: 1.34 (1.14-1.58)	95.8	0.044	Weak
End-stage CKD	Ungprasert et al, 2018	3	151729	<b></b>	RR:1.29 (1.05-1.60)	12.6	0.427	Weak
Uveitis	Li et al, 2020	4	>15004	<b>—</b>	RR: 1.50 (1.08-2.08)	91.0	0.466	Weak
Fracture	Chen et al, 2020	5	67233	•	OR: 1.09 (1.06-1.11)	0.0	0.674	High
Geographic tongue	Alvarez et al, 2019	11	784	-	OR: 3.31 (2.66-4.11)	48.2	0.198	Weak
Multiple sclerosis	Islam et al, 2019	9	53863	+	RR: 1.67 (1.46-1.91)	0.0	0.443	High
Erectile dysfunction	Wu et al, 2018	9	87545		OR: 1.93 (1.51-2.46)	86.0	0.036	Weak
Aortic aneurysm	Yu et al, 2020	3	24864	+	HR: 1.30 (1.10-1.55)	53.5	0.426	Weak
Schizophrenia	Ungprasert et al, 2018	5	405421	+	OR: 1.35 (1.20-1.53)	33.1	0.345	High
Prevalence of depression	Zusman et al, 2020	4	>178	-	OR: 1.69 (1.37-2.08)	96.7	0.911	Weak
Incidence of depression	Zusman et al, 2020	4	>5270	+	RR: 1.44 (1.20-1.73)	94.7	0.759	Moderate
Prevalence of anxiety	Zusman et al, 2020	2	>122	+	OR: 1.48 (1.34-1.64)	0.0	NA	Weak
Osteoporosis	Sepehri et al, 2021	7	1672184	+	OR: 1.28 (0.86-1.90)	99.2	0.483	NA
Osteopenia	Sepehri et al, 2021	2	309110		OR: 1.50 (0.74-3.02)	99.5	0.601	NA
Suicide	Chi et al, 2017	2	1074	+	RR: 1.13 (0.87-1.46)	57.0	NA	NA
Suicide attempt	Chi et al, 2017	3	2102	+	RR: 1.25 (0.89-1.75)	92.7	0.339	NA
VTE	Hillary et al, 2021	5	86830	<b>↓</b> ⊷	RR: 1.29 (0.92-1.80)	96.8	0.281	NA

Associations between psoriasis and other outcomes.

The remaining 61 associations were rated as moderate/weak in our study.

The management and treatment of psoriasis are complex, and there are currently data showing that Risankizumab, a biological agent, can improve psoriasis (58, 59). In particular, elderly patients represent an increasing proportion of patients with psoriasis. Biologics and small molecules seem to be a valuable option (60). In addition, anti-interleukin (IL)-23 therapies are assessed as safe and effective options for elderly patients (61). Therefore, early selection of appropriate drugs for psoriasis-related diseases is also very important.

Psoriasis is a complex disease involving many pathogeneses. The main pathogenesis of psoriasis highlighted the crosstalk between the innate and adaptive immune system, the central role of IL-23 and helper T cell type 17 responses, the role of TNF $\alpha$  and interferons, and the link to genetics (62). Our analysis found that psoriasis offers a harmful effect on nonvascular dementia, including Alzheimer's disease, with high epidemiological evidence. Another meta-analysis included

eight observational studies that were consistent with our findings (63). Psoriasis and nonvascular dementia may share some genetic, immune, and inflammatory pathways. Ulcerative colitis, associated with psoriasis, also involves immune and inflammatory diseases and is of concern. In our study, the epidemiological evidence was graded as high for the association between them. There also exists common genetic abnormalities (chromosomal locus 6p21, IL23R, and IL12B) (64–66), immune dysfunction, and inflammation (IL17) (67, 68), or gut dysfunction (69) of disease progression both in both psoriasis and ulcerative colitis.

Dyslipidemia, hypertension, and diabetes in psoriasis are receiving more and more attention. We found that psoriasis increased the risk of pediatric dyslipidemia, gestational diabetes, and gestational hypertension with high-quality evidence. The correlation between cardiovascular risk factors (obesity, dyslipidemia, hypertension, and diabetes) and psoriasis has been arousing awareness and, consequently, with CVDs. In 2018, the American Heart Association and American College of

Outcome	References	Total studies	Estimates	Mild (studies)	Mild	Severe (studies)	Severe
Consistent effect							
ACM	(20)	6	RR: 1.21 (1.14–1.28)	4	1.13 (1.09–1.16)	6	1.52 (1.35–1.71)
CVD mortality	(20)	5	RR: 1.14 (1.09–1.21)	3	1.05 (0.92–1.20)	4	1.38 (1.09–1.74)
Mortality in liver disease	(20)	3	RR: 2.31 (1.61-3.31)	1	2.00 (1.34-2.99)	3	3.97 (2.87-5.50)
Mortality in infections	(20)	3	RR: 1.23 (1.15–1.32)	1	1.41 (1.11–1.79)	3	1.58 (1.24–2.02)
Mortality in malignancy	(20)	3	RR: 1.03 (0.99-1.08)	1	1.02 (0.93-1.12)	3	1.21 (0.98–1.50)
Hodgkin lymphoma	(25)	4	HR: 1.74 (1.13-2.69)	1	1.42 (1.00-2.02)	1	3.18 (1.01-10.01)
Cutaneous T-cell lymphoma	(25)	3	HR: 5.45 (3.49-8.50)	2	3.70 (2.73-5.01)	2	9.67 (4.89–19.12)
Non-melanoma skin cancer	(24)	16	RR: 1.72 (1.46-2.02)	7	1.61 (1.25-2.09)	8	1.82 (1.38–2.41)
Stroke	(27)	5	HR: 1.17 (1.07–1.28)	5	1.10 (1.01–1.19)	5	1.38 (1.20–1.50)
Atrial fibrillation	(31)	4	HR: 1.42 (1.22–1.65)	2	1.22 (1.15-1.30)	2	1.51 (1.22–1.87)
Aortic aneurysm	(52)	3	HR: 1.30 (1.10-1.55)	3	1.23 (1.10–1.37)	3	1.55 (1.21–1,97)
Obstructive sleep apnea	(20)	3	OR: 2.60 (1.07-6.32)	1	1.36 (1.21–1.53)	1	1.53 (1.08–2.18)
Asthma	(41)	6	OR: 1.33 (1.21–1.46)	2	1.34 (1.14–1.57)	2	1.36 (1.03–1.80)
Obesity	(42)	16	OR: 1.66 (1.46-1.89)	4	1.46 (1.17–1.82)	5	2.23 (1.63-3.04)
Suicide	(56)	2	RR: 1.13 (0.87-1.46)	2	1.05 (0.84–1.31)	2	0.78 (0.45–1.35)
Suicide attempt	(56)	3	RR: 1.25 (0.89–1.75)	3	1.01 (0.51-2.01)	3	1.69 (1.00–2.84)
Inconsistent effect							
Mortality in kidney disease	(20)	3	RR: 2.16 (1.37-3.40)	1	2.20 (1.36-3.56)	3	2.28 (0.95-5.46)
Mortality in respiratory disease	(20)	3	RR: 1.12 (1.02–1.22)	1	1.36 (1.07–1.74)	3	1.06 (0.52–2.19)
Lymphoma	(25)	10	HR: 1.33 (1.09–1.64)	1	1.15 (0.97–1.36)	1	0.73 (0.28–1.90)
Non-Hodgkin lymphoma	(25)	10	HR: 1.33 (1.09–1.64)	1	1.15 (0.97–1.36)	1	0.73 (0.28–1.90)
Leukemia	(25)	6	HR: 1.51 (1.10-2.08)	1	0.95 (0.85-1.06)	1	0.88 (0.57–1.36)
Hypertension	(28)	16	OR: 1.46 (1.28-1.66)	4	1.09 (0.98–1.22)	5	1.13 (1.03–1.25)

TABLE 1 Subgroup analysis results by severity of psoriasis.

ACM, all-cause mortality; CVD, cardiovascular disease.

Cardiology identified that chronic inflammatory diseases, such as psoriasis, act as a risk factor for CVD (70). It is not uncommon that psoriasis happens in children and adolescents as well as pregnant women. According to current screening guidelines, clinicians should screen for dyslipidemia from 9 years of age for psoriatic children and adolescents (71). Pregnant women with psoriasis had a higher risk to develop hypertension and diabetes than pregnant women without psoriasis in this study. For pregnant women, early treatment of psoriasis seems to be more important in order to avoid adverse pregnancy outcomes as well as CVD events. However, the underlying mechanism of the relationship between psoriasis and these cardiovascular risk factors remains unclear, and genetic susceptibility, cellular mediators, and the common inflammatory pathways seem to link these together.

Our study found a significant positive correlation between psoriasis and fracture with high epidemiological evidence, with a pooled RR of 1.09 (1.06–1.11). The following aspects might explain the mechanism. Long-term increased expression of inflammatory factors affects bone metabolism and exacerbates systematic bone loss (72). From the point of view of medicine, psoriatic patients taking methotrexate or ciclosporin can directly damage bone structure (73). Multiple sclerosis, which is considered to be an immune-mediated inflammatory disorder, has been reported as a comorbidity in psoriatic patients and vice versa (50, 74). With the high-quality evidence, psoriasis significantly increased the risk of multiple sclerosis in this study. These two diseases seem to have some biological similarities, involving common genes, immunity factors, and tumor necrosis factor, and these may mediate the inextricable link between them. Another notable correlation is between mental diseases and psoriasis. There has high epidemiological evidence that psoriasis enhanced the risk of schizophrenia in our study. Few possible interpretations can explain the result. T helper (Th17) is dysregulated in both diseases, which may share underlying etiology (75, 76). The proximity of chromosomes 6p21.3 and 6p22.2 to psoriasis and schizophrenia, respectively, may lead to the simultaneous transmission of these two susceptibility genes (77, 78). Both conditions are more likely to happen to the same person. Therefore, in the treatment of psoriasis, in addition, to pay attention to the treatment of the disease itself, it also needs to pay attention to these comorbidities.

In this study, the heterogeneity between studies has been observed in 50 meta-analyses. We think that the following

Outcome	References	Total studies	Estimates	Cohort (studies)	Cohort	Case-control (studies)	Case-control
Consistent effect							
CVD	(26)	13	RR: 1.24 (1.18–1.31)	4	1.18 (1.09–1.29)	4	1.24 (1.11–1.39)
MI	(26)	8	RR: 1.25 (1.11–1.39)	3	1.17 (0.99–1.38)	2	1.19 (1.05–1.36)
Hypertension	(28)	16	OR: 1.46 (1.28-1.66)	1	1.37 (1.29–1.45)	10	1.37 (1.14–1.64)
Dementia	(32)	7	RR: 1.16 (1.06–1.27)	5	1.13 (1.11–1.16)	1	1.25 (1.09–1.43)
Crohn's disease	(34)	9	OR: 1.93 (1.52–2.47)	4	2.53 (1.65-3.89)	5	1.70 (1.20-2.40)
Ulcerative colitis	(34)	8	OR: 1.77 (1.66-1.88)	4	1.72 (1.56–1.90)	4	1.75 (1.50-2.05)
Celiac	(38)	7	OR: 2.10 (1.66-2.66)	3	1.71 (1.48–1.98)	4	3.09 (1.92-4.97)
Asthma	(41)	6	OR: 1.33 (1.21–1.46)	3	1.34 (1.19–1.51)	3	1.26 (1.00–1.58)
Diabetes	(43)	38	OR: 1.69 (1.51–1.89)	12	1.40 (1.24–1.60)	15	1.89 (1.47–2.35)
Pediatric overweight	(30)	8	OR: 1.54 (1.21-1.95)	1	1.42 (0.44-4.53)	6	1.65 (1.05-2.60)
Pediatric hyperlipidemia	(30)	6	OR: 1.84 (1.65-2.04)	5	1.84 (1.65–2.04)	1	2.21 (0.33-14.64)
Cesarean delivery	(45)	10	OR: 1.35 (1.14-1.60)	8	1.28 (1.08-1.50)	2	2.22 (0.68-7.22)
Multiple sclerosis	(50)	9	RR: 1.67 (1.46–1.91)	5	1.55 (1.24–1.95)	4	2.01 (1.22-3.34)
Osteoporosis	(55)	7	OR: 1.28 (0.86-1.90)	2	1.04 (1.03–1.09)	3	1.38 (0.95–1.99)
Erectile dysfunction	(51)	9	OR: 1.93 (1.51-2.46)	1	1.27 (1.12–1.450	2	3.94 (2.87-5.41)
Schizophrenia	(46)	5	OR: 1.35 (1.20–1.53)	1	1.37 (1.01–1.86)	4	1.35 (1.19–1.54)
Inconsistent effect							
Parkinson's Disease	(33)	4	OR: 1.38 (1.15–1.53)	3	1.38 (1.20–1.58)	1	1.25 (0.51-3.06)
Hepatitis C	(37)	8	OR: 1.70 (1.12–2.57)	2	2.01 (1.67-2.42)	2	0.92 (0.14-6.00)
Helicobacter pylori Infection	(36)	11	OR: 1.70 (1.15–2.52)	3	1.64 (0.73–3.70)	4	1.20 (0.55–2.65)

TABLE 2 Subgroup analysis results by study design.

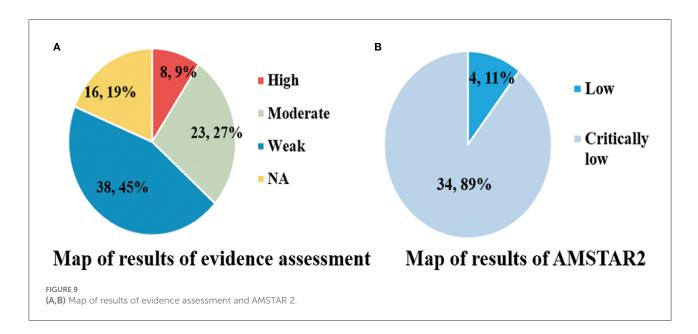
CVD, cardiovascular disease; MI, myocardial infarction.

confounding factors may be the causes of heterogeneity: age, severity of psoriasis, study design, geographical regions, and follow-up period. The methodological quality of studies included in this comprehensive analysis was all rated as low/critically low, and none was graded as high/moderate based on the AMSTAR2 criteria. We concluded that lack of protocol, list of excluded studies, founding source of primary studies, and the bias risk assessment were the main reasons for affecting the methodological quality. Only eight medical end points showed high-quality evidence. We observed that remarkable heterogeneity and small-study effects might contribute to the evidence rating downgrade in this study.

#### Strength and limitations

To the best of our knowledge, this is the first time to systematically clarify the relationship between psoriasis and various medical end points. We applied robust search terms to identify eligible articles in three important databases to ensure the research result was as reliable as possible. Then, two authors independently screen the articles and extract the data from eligible studies. In the meanwhile, the AMSTAR2 tool and a strong evaluation method of evidence were used to assess the quality of the methodology of included studies and the epidemiological evidence. We suggest that this study can provide scientific evidence for arousing the awareness of psoriasis.

Inevitably, there are some limitations in our study. We included studies that focused on direct health-related outcomes, and thus we may have missed some data on indirect healthrelated results. We conducted the review based on the published studies with the largest number of included primary studies, and some individual studies might be missed, which could affect the results through selection bias. In the meanwhile, due to a lack of raw data, most of the meta-analyses failed to be conducted in subgroup analyses. Both prevalence and incidence of psoriasis are lower in children than in adults (79, 80). A systematic review conducted by Iskandar et al. suggests that there is a clear bimodal age pattern in psoriasis onset, showing the first and second peaks at around 30-39 and 60-69 years, respectively (81). Psoriasis occurs earlier in women than men, with a bimodal onset at the ages of 16-22 and 55-60 years (82). But the prevalence of psoriasis did not differ significantly between genders. Except for age, the prevalence of psoriasis is unequally distributed across a geographical area. According to some studies, the prevalence of psoriasis is unequally distributed across geographical regions, with the highest prevalence in highincome countries and prevalence ranging from 0.1% in east Asia to 1.5% in western Europe (6). Unfortunately, many of the included meta-analyses lacked data on these two aspects, and



there was no way to perform subgroup analyses across age and geographic regions to provide more reliable and accurate results in our study.

# Conclusion

We found high-quality evidence showing that psoriasis is adverse for nonvascular dementia, ulcerative colitis, pediatric dyslipidemia, gestational diabetes, gestational hypertension, fracture, multiple sclerosis, and schizophrenia. No evidence was found to be beneficial for medical end points in our comprehensive analysis. Nonetheless, more large-sample, multicenter prospective cohort studies are needed to verify our results.

# Data availability statement

The original contributions presented in the study are included in the article/Supplementary material, further inquiries can be directed to the corresponding author.

# Author contributions

YZ, LZ, LS, and ST were involved in the conception and design of the study and drafted the manuscript. YZ, LZ, LS, SC, QZ, and LL contributed to the acquisition and analysis of the data. YZ and LZ interpreted the results. All authors read and approved the final manuscript.

# Acknowledgments

The authors would like to acknowledge all authors of the original studies that were included in this meta-analysis.

# **Conflict of interest**

The authors declare that the research was conducted in the absence of any commercial or financial relationships that could be construed as a potential conflict of interest.

# Publisher's note

All claims expressed in this article are solely those of the authors and do not necessarily represent those of their affiliated organizations, or those of the publisher, the editors and the reviewers. Any product that may be evaluated in this article, or claim that may be made by its manufacturer, is not guaranteed or endorsed by the publisher.

# Supplementary material

The Supplementary Material for this article can be found online at: https://www.frontiersin.org/articles/10.3389/ fmed.2022.998815/full#supplementary-material

#### 10.3389/fmed.2022.998815

# References

1. Organization WH. Global Report on Psoriasis. 2016. Geneva: WHO (2016).

2. Branisteanu DE, Cojocaru C, Diaconu R, Porumb EA, Alexa AI, Nicolescu AC, et al. Update on the etiopathogenesis of psoriasis. *Exp Ther Med.* (2022) 23:1–13. doi: 10.3892/etm.2022.11124

3. Boehncke W, Schön M. Psoriasis. Lancet. (2015) 386:983-94. doi: 10.1016/S0140-6736(14)61909-7

4. Foundation NP. Available online at: https://www.psoriasis.org/content/ statistics (accessed January 14, 2019).

5. Michalek I, Loring B, John S. A systematic review of worldwide epidemiology of psoriasis. *J Eur Acad Dermatol Venereol.* (2017) 31:205–12. doi: 10.1111/jdv.13854

6. Parisi R, Iskandar IY, Kontopantelis E, Augustin M, Griffiths CE, Ashcroft DM. National, regional, and worldwide epidemiology of psoriasis: systematic analysis and modelling study. *BMJ*. (2020) 369:m1590. doi: 10.1136/bmj.m1590

7. Singh S, Taylor C, Kornmehl H, Armstrong AW. Psoriasis and suicidality: a systematic review and meta-analysis. *J Am Acad Dermatol*. (2017) 77:425–40. e422. doi: 10.1016/j.jaad.2017.05.019

8. Megna M, Ocampo-Garza SS, Potestio L, Fontanella G, Gallo L, Cacciapuoti S, et al. New-onset psoriatic arthritis under biologics in psoriasis patients: an increasing challenge? *Biomedicines.* (2021) 9:1482. doi: 10.3390/biomedicines9101482

9. Gisondi P, Fostini AC, Fossà I, Girolomoni G, Targher G. Psoriasis and the metabolic syndrome. *Clin Dermatol.* (2018) 36:21-8. doi: 10.1016/j.clindermatol.2017.09.005

10. Köse B, Uzlu D, Erdöl H. Psoriasis and uveitis. Int Ophthalmol. (2022) 36:21-8. doi: 10.1007/s10792-022-02225-5

11. Manolis AA, Manolis TA, Melita H, Manolis AS. Psoriasis and cardiovascular disease: the elusive link. *Int Rev Immunol.* (2019) 38:33-54. doi: 10.1080/08830185.2018.1539084

12. Conti A, Giovannini L, Mandel VD, Odorici G, Lasagni C, Bigi L, et al. Chronic kidney disease in psoriasis: a cohort study. *J Dtsch Dermatol Ges.* (2020) 18:438–45. doi: 10.1111/ddg.14087

13. Papatheodorou S. Umbrella reviews: what they are and why we need them. *Eur J Epidemiol.* (2019) 34:543–6. doi: 10.1007/s10654-019-00505-6

14. Rethlefsen ML, Kirtley S, Waffenschmidt S, Ayala AP, Moher D, Page MJ, et al. PRISMA-S: an extension to the PRISMA statement for reporting literature searches in systematic reviews. *Syst Rev.* (2021) 10:1–19. doi: 10.1186/s13643-020-01542-z

15. Shea BJ, Reeves BC, Wells G, Thuku M, Hamel C, Moran J, et al. AMSTAR 2: A critical appraisal tool for systematic reviews that include randomised or nonrandomised studies of healthcare interventions, or both. *BMJ*. (2017) 358:j4008. doi: 10.1136/bmj.j4008

16. Theodoratou E, Tzoulaki I, Zgaga L, Ioannidis JP. Vitamin D and multiple health outcomes: umbrella review of systematic reviews and metaanalyses of observational studies and randomised trials. *BMJ.* (2014) 348:g2035. doi: 10.1136/bmj.g2035

17. Tsilidis KK, Kasimis JC, Lopez DS, Ntzani EE, Ioannidis JP. Type 2 diabetes and cancer: umbrella review of meta-analyses of observational studies. *BMJ*. (2015) 350L:g7607. doi: 10.1136/bmj.g7607

18. Piovani D, Danese S, Peyrin-Biroulet L, Nikolopoulos GK, Lytras T, Bonovas S. Environmental risk factors for inflammatory bowel diseases: an umbrella review of meta-analyses. *Gastroenterology*. (2019) 157:647–59. e644. doi: 10.1053/j.gastro.2019.04.016

19. Belbasis L, Bellou V, Evangelou F, Ioannidis JP, Tzoulaki I. Environmental risk factors and multiple sclerosis: an umbrella review of systematic reviews and metaanalyses. *Lancet Neurol.* (2015) 14:263–73. doi: 10.1016/S1474-4422(14)70267-4

20. Dhana A, Yen H, Yen H, Cho E. All-cause and cause-specific mortality in psoriasis: a systematic review and meta-analysis. *J Am Acad Dermatol.* (2019) 80:1332–43. doi: 10.1016/j.jaad.2018.12.037

21. Trafford AM, Parisi R, Kontopantelis E, Griffiths CEM, Ashcroft DM. Association of psoriasis with the risk of developing or dying of cancer: a systematic review and meta-analysis. *JAMA Dermatol.* (2019) 155:1390-403. doi: 10.1001/jamadermatol.2019.3056

22. Pouplard C, Brenaut E, Horreau C, Barnetche T, Misery L, Richard MA, et al. Risk of cancer in psoriasis: a systematic review and meta-analysis of epidemiological studies. *J Eur Acad Dermatol Venereol.* (2013) 27:36–46. doi: 10.1111/jdv.12165

23. Fu Y, Lee CH, Chi CC. Association of psoriasis with colorectal cancer. J Am Acad Dermatol. (2021) 85:1429–36. doi: 10.1016/j.jaad.2020.09.050

24. Wang X, Liu Q, Wu L, Nie Z, Mei Z. Risk of non-melanoma skin cancer in patients with psoriasis: an updated evidence from systematic review with meta-analysis. *J Cancer.* (2020) 11:1047–55. doi: 10.7150/jca.37015

25. Bellinato F, Gisondi P, Girolomoni G. Risk of lymphohematologic malignancies in patients with chronic plaque psoriasis: a systematic review with meta-analysis. *J Am Acad Dermatol.* (1800) 86:86–96. doi: 10.1016/j.jaad.2021.07.050

26. Gaeta M, Castelvecchio S, Ricci C, Pigatto P, Pellissero G, Cappato R. Role of psoriasis as independent predictor of cardiovascular disease: a meta-regression analysis. *Int J Cardiol.* (2013) 168:2282–8. doi: 10.1016/j.ijcard.2013.01.197

27. Raaby L, Ahlehoff O, de Thurah A. Psoriasis and cardiovascular events: updating the evidence. *Arch Dermatol Res.* (2017) 309:225-8. doi: 10.1007/s00403-016-1712-1

28. Duan X, Liu J, Mu Y, Liu T, Chen Y, Yu R, et al. A systematic review and metaanalysis of the association between psoriasis and hypertension with adjustment for covariates. *Medicine*. (2020) 99:e19303. doi: 10.1097/MD.000000000019303

29. Cho SI, Kim YE, Jo SJ. Association of metabolic comorbidities with pediatric psoriasis: a systematic review and meta-analysis. *Ann Dermatol.* (2021) 33:203–13. doi: 10.5021/ad.2021.33.3.203

30. Phan K, Lee G, Fischer G. Pediatric psoriasis and association with cardiovascular and metabolic comorbidities: systematic review and meta-analysis. *Aust J Dermatol.* (2021) 62:106–7. doi: 10.1111/pde.14

31. Upala S, Shahnawaz A, Sanguankeo A. Psoriasis increases risk of new-onset atrial fibrillation: a systematic review and meta-analysis of prospective observational studies. *J Dermatol Treat.* (2017) 28:406–10. doi: 10.1080/09546634.2016.1255703

32. Liu L, Chen ST, Li HJ, Qiang Y, Sun XY, Zhou YQ, et al. Association between psoriasis and dementia: current evidence. *Front Aging Neurosci.* (2020) 12:570992. doi: 10.3389/fnagi.2020.570992

33. Ungprasert P, Srivali N, Kittanamongkolchai W. Risk of Parkinson's disease among patients with psoriasis: a systematic review and meta-analysis. *Indian J Dermatol.* (2016) 61:152–6. doi: 10.4103/0019-5154.177771

34. Fu Y, Lee CH, Chi CC. Association of psoriasis with inflammatory bowel disease a systematic review and meta-analysis. *JAMA Dermatol.* (2018) 154:1417–23. doi: 10.1001/jamadermatol.2018.3631

35. Candia R, Ruiz A, Torres-Robles R, Chavez-Tapia N, Mendez-Sanchez N, Arrese M. Risk of non-alcoholic fatty liver disease in patients with psoriasis: a systematic review and meta-analysis. *J Eur Acad Dermatol Venereol.* (2015) 29:656–62. doi: 10.1111/jdv.12847

36. Yu M, Zhang R, Ni P, Chen S, Duan G. Helicobacter pylori Infection and Psoriasis: a systematic review and meta-analysis. *Medicina*. (2019) 55:645. doi: 10.3390/medicina55100645

37. Zhang S, Yuan T, Song X, Sarmila T, Hu H, Tian Z. Association between psoriasis and hepatitis C: meta-analysis. *J Clin Dermatol.* (2019) 48:10–4. doi: 10.16761/j.cnki.1000-4963.2019.01.004

38. Acharya P, Mathur M. Association between psoriasis and celiac disease: a systematic review and meta-analysis. J Am Acad Dermatol. (2020) 82:1376–85. doi: 10.1016/j.jaad.2019.11.039

39. Ungprasert P, Cheungpasitporn W, Thongprayoon C, Sanguankeo A, Srivali N. Association between chronic obstructive pulmonary disease and psoriasis: A systematic review and meta-analysis. *Am J Respir Crit Care Med.* (2015) 27:316–21. doi: 10.3109/09546634.2015.1107180

40. Ger TY, Fu Y, Chi CC. Bidirectional association between psoriasis and obstructive sleep apnea: A systematic review and meta-analysis. *Sci Rep.* (2020) 10:1–9. doi: 10.1038/s41598-020-62834-x

41. Wang J, Ke R, Shi W, Yan X, Wang Q, Zhang Q, et al. Association between psoriasis and asthma risk: a meta-Analysis. *Allergy Asthma Proc.* (2018) 39:103–9. doi: 10.2500/aap.2018.39.4109

42. Armstrong AW, Harskamp CT, Armstrong EJ. The association between psoriasis and obesity: a systematic review and meta-analysis of observational studies. *Nutr Diabetes*. (2012) 2:e54. doi: 10.1038/nutd.2012.26

43. Mamizadeh M, Tardeh Z, Azami M. The association between psoriasis and diabetes mellitus: a systematic review and meta-analysis. *Diabetes Metab Syndr.* (2019) 13:1405–12. doi: 10.1016/j.dsx.2019.01.009

44. Qiao J, Jia QN, Jin HZ. Association between metabolic syndrome and psoriasis: a meta-analysis of observational studies with non-psoriasis control groups. *Arch Med Sci.* (2021) 17:1558–65. doi: 10.5114/aoms.2020.92434

45. Xie W, Huang H, Ji L, Zhang Z. Maternal and neonatal outcomes in pregnant women with psoriasis and psoriatic arthritis: A systematic review and meta-analysis. *Rheumatology (Bulgaria)*. (2021) 60:4018–28. doi: 10.1093/rheumatology/keab357

46. Ungprasert P, Raksasuk S. Psoriasis and risk of incident chronic kidney disease and end-stage renal disease: a systematic review and meta-analysis. *Int Urol Nephrol.* (2018) 50:1277–83. doi: 10.1007/s11255-018-1868-z

47. Li CR, Chen L, Wang LF, Yan B, Liang YL, Luo J. Association between uveitis and psoriatic disease: a systematic review and Meta-analysis based on the evidence from cohort studies. *Int J Ophthalmol.* (2020) 13:650–9. doi: 10.18240/ijo.2020.04.19

48. Chen TL, Lu JW, Huang YW, Wang JH, Su KY. Bone mineral density, osteoporosis, and fracture risk in adult patients with psoriasis or psoriatic arthritis: a systematic review and meta-analysis of observational studies. *J Clin Med.* (2020) 9:1–12. doi: 10.3390/jcm9113712

49. Gonzalez-Alvarez L, Garcia-Martin JM, Jose Garcia-Pola M. Association between geographic tongue and psoriasis: a systematic review and meta-analyses. J Oral Pathol Med. (2019) 48:365–72. doi: 10.1111/jop.12840

50. Islam MM, Poly TN, Yang HC, Wu CC, Li YC. Increase risk of multiple sclerosis in patients with psoriasis disease: an evidence of observational studies. *Neuroepidemiology*. (2019) 52:152–60. doi: 10.1159/000495112

51. Wu T, Duan X, Chen S, Chen X, Yu R, Yu X. Association between psoriasis and erectile dysfunction: a meta-analysis. *J Sex Med.* (2018) 15:839–47. doi: 10.1016/j.jsxm.2018.04.630

52. Yu X, Feng X, Xia L, Cao S, Wei X. Risk of aortic aneurysm in patients with psoriasis: a systematic review and meta-analysis of cohort studies. *Clin Cardiol.* (2020) 43:1266–72. doi: 10.1002/clc.23438

53. Ungprasert P, Wijarnpreecha K, Cheungpasitporn W. Patients with psoriasis have a higher risk of schizophrenia: a systematic review and meta-analysis of observational studies. *J Postgrad Med.* (2019) 65:141–5. doi: 10.4103/jpgm.JPGM\_253\_18

54. Zusman EZ, Howren A, Dutz J, De Vera MA. Epidemiology of depression and anxiety in patients with psoriatic arthritis: A systematic review and meta-analysis. *Arthritis Rheumatol.* (2018) 70:1831–2. doi: 10.1016/j.semarthrit.2020.02.001

55. Sepehri NZ, Raeisi T, Razi B, Janmohammadi P, Darand M, Alizadeh S. The association between psoriasis and psoriatic arthritis with the risk of osteoporosis, osteopenia and bone fractures: a systematic review and meta-analysis. *Int J Clin Pract.* (2021) 75:e14630. doi: 10.1111/ijcp.14630

56. Chi CC, Chen TH, Wang SH, Tung TH. Risk of suicidality in people with psoriasis: a systematic review and meta-analysis of cohort studies. *Am J Clin Dermatol.* (2017) 18:621–7. doi: 10.1007/s40257-017-0281-1

57. Hillary T, Clijmans J, Vermeire S, Lambert J, Garmyn M, Imbrechts M, et al. Venous thrombotic events in psoriasis patients: a systematic review with meta-analysis. *Ann Med.* (2021) 53:1074–81. doi: 10.1080/07853890.2021.1942974

58. Megna M, Cinelli E, Gallo L, Camela E, Ruggiero A, Fabbrocini G. Risankizumab in real life: preliminary results of efficacy and safety in psoriasis during a 16-week period. *Arch Dermatol Res.* (2022) 314:619–23. doi: 10.1007/s00403-021-02200-7

59. Martora F, Villani A, Ocampo-Garza S, Fabbrocini G, Megna M. Alopecia universalis improvement following risankizumab in a psoriasis patient. *J Eur Acad Dermatol Venereol.* (2022). doi: 10.1111/jdv.18017

60. Megna M, Potestio L, Fabbrocini G, Camela E. Treating psoriasis in the elderly: biologics and small molecules. *Expert Opin Biol Therapy*. (2022) 36:e543–e545. doi: 10.1080/14712598.2022.2089020

61. Ruggiero A, Fabbrocini G, Cinelli E, Ocampo Garza S, Camela E, Megna M. Anti-interleukin-23 for psoriasis in elderly patients: guselkumab, risankizumab and tildrakizumab in real-world practice. *Clin Exp Dermatol.* (2022) 47:561–7. doi: 10.1111/ced.14979

62. Griffiths CE, Armstrong AW, Gudjonsson JE, Barker JN. Psoriasis. *Lancet.* (2021) 397:1301–15. doi: 10.1016/S0140-6736(20)32549-6

63. Lam M, Khorvash R, Drucker AM. Association between psoriasis and risk of dementia: a systematic review and meta-analysis. *J Am Acad Dermatol.* (2021) 84:790–2. doi: 10.1016/j.jaad.2020.05.091

64. Skroza N, Proietti I, Pampena R, La Viola G, Bernardini N, Nicolucci F, et al. Correlations between psoriasis and inflammatory bowel diseases. *BioMed Res Int.* (2013) 2013:983902. doi: 10.1155/2013/983902

65. Capon F, Di Meglio P, Szaub J, Prescott NJ, Dunster C, Baumber L, et al. Sequence variants in the genes for the interleukin-23 receptor (IL23R) and its ligand (IL12B) confer protection against psoriasis. *Hum Genet.* (2007) 122:201–6. doi: 10.1007/s00439-007-0397-0

66. Cargill M, Schrodi SJ, Chang M, Garcia VE, Brandon R, Callis KP, et al. A large-scale genetic association study confirms IL12B and leads to the identification of IL23R as psoriasis-risk genes. *Am J Hum Genetics*. (2007) 80:273–90. doi: 10.1086/511051

67. Fujino S, Andoh A, Bamba S, Ogawa A, Hata K, Araki Y, et al. Increased expression of interleukin 17 in inflammatory bowel disease. *Gut.* (2003) 52:65–70. doi: 10.1136/gut.52.1.65

68. Chiricozzi A, Krueger JG. IL-17 targeted therapies for psoriasis Expert opinion on investigational drugs. *Expert Opin Investig Drugs*. (2013) 22:993–1005. doi: 10.1517/13543784.2013.806483

69. Belkaid Y, Hand TW. Role of the microbiota in immunity and inflammation. *Cell.* (2014) 157:121–41. doi: 10.1016/j.cell.2014.03.011

Blumenthal SM, Grundy 70. Bailey AL: Beam C. Birtcher KK, RS. . et al 2018 AHA/ACC/AACVPR/AAPA/ABC/ACPM/ADA/AGS/APhA/ASPC/NLA/PCNA guideline on the management of blood cholesterol: executive summary: a report of the American College of Cardiology/American Heart Association Task Force on Clinical Practice Guidelines. J Am Coll Cardiol. (2019) 73:3168-209. doi: 10.1016/j.jacc.2018.11.002

71. Osier E, Wang AS, Tollefson MM, Cordoro KM, Daniels SR, Eichenfield A, et al. Pediatric psoriasis comorbidity screening guidelines. *JAMA Dermatol.* (2017) 153:698–704. doi: 10.1001/jamadermatol.2017.0499

72. Steeve KT, Marc P, Sandrine T, Dominique H, Yannick F. IL-6, RANKL, TNF-alpha/IL-1: interrelations in bone resorption pathophysiology. *Cytokine Growth Factor Rev.* (2004) 15:49–60. doi: 10.1016/j.cytogfr.2003. 10.005

73. Herman S, Krönke G, Schett G. Molecular mechanisms of inflammatory bone damage: emerging targets for therapy. *Trends Mol Med.* (2008) 14:245–53. doi: 10.1016/j.molmed.2008.04.001

74. Marrie RA, Patten SB, Tremlett H, Wolfson C, Leung S, Fisk JD. Increased incidence and prevalence of psoriasis in multiple sclerosis. *Mult Scler Relat Disord.* (2017) 13:81–6. doi: 10.1016/j.msard.2017. 02.012

75. Debnath M, Berk M. Th17 pathway-mediated immunopathogenesis of schizophrenia: mechanisms and implications. *Schizophr Bull.* (2014) 40:1412–21. doi: 10.1093/schbul/sbu049

76. Fitch E, Harper E, Skorcheva I, Kurtz SE, Blauvelt A. Pathophysiology of psoriasis: recent advances on IL-23 and Th17 cytokines. *Curr Rheumatol Rep.* (2007) 9:461–7. doi: 10.1007/s11926-007-0075-1

77. Bowcock AM, Barker JN. Genetics of psoriasis: the potential impact on new therapies. J Am Acad Dermatol. (2003) 49:51–6. doi: 10.1016/S0190-9622(03)01135-6

78. Shi J, Levinson DF, Duan J, Sanders AR, Zheng Y, Pe'Er I, et al. Common variants on chromosome 6p22 1 are associated with schizophrenia. *Nature*. (2009) 460:753–7. doi: 10.1038/nature08192

 Cantarutti A, Donà D, Visentin F, Borgia E, Scamarcia A, Cantarutti L, et al. Epidemiology of frequently occurring skin diseases in Italian children from 2006 to 2012: a retrospective, population-based study. *Pediatr Dermatol.* (2015) 32:668–78. doi: 10.1111/pde.12568

80. Wei JCC, Shi LH, Huang J-, Wu XF, Wu R, Chiou JY. Epidemiology and medication pattern change of psoriatic diseases in Taiwan from 2000 to 2013: a nationwide, population-based cohort study. *J Rheumatol.* (2018) 45:385–92. doi: 10.3899/jrheum.170516

81. Iskandar I, Parisi R, Griffiths C, Ashcroft D, Atlas GP. Systematic review examining changes over time and variation in the incidence and prevalence of psoriasis by age and gender. *Br J Dermatol.* (2021) 184:243–58. doi: 10.1111/bjd.19169

82. Griffiths CE, Barker JN. Pathogenesis and clinical features of psoriasis. Lancet. (2007) 370:263–71. doi: 10.1016/S0140-6736(07)61128-3