



# Article DetectFormer: Category-Assisted Transformer for Traffic Scene Object Detection

Tianjiao Liang <sup>1,2</sup>, Hong Bao <sup>1,2</sup>, Weiguo Pan <sup>1,2,\*</sup>, Xinyue Fan <sup>1,2</sup> and Han Li <sup>1,2</sup>

- Beijing Key Laboratory of Information Service Engineering, Beijing Union University, Beijing 100101, China; 20201083510925@buu.edu.cn (T.L.); baohong@buu.edu.cn (H.B.); 20201083510910@buu.edu.cn (X.F.); 20201083510918@buu.edu.cn (H.L.)
- <sup>2</sup> College of Robotics, Beijing Union University, Beijing 100101, China
- \* Correspondence: ldtweiguo@buu.edu.cn

**Abstract:** Object detection plays a vital role in autonomous driving systems, and the accurate detection of surrounding objects can ensure the safe driving of vehicles. This paper proposes a categoryassisted transformer object detector called DetectFormer for autonomous driving. The proposed object detector can achieve better accuracy compared with the baseline. Specifically, ClassDecoder is assisted by proposal categories and global information from the Global Extract Encoder (GEE) to improve the category sensitivity and detection performance. This fits the distribution of object categories in specific scene backgrounds and the connection between objects and the image context. Data augmentation is used to improve robustness and attention mechanism added in backbone network to extract channel-wise spatial features and direction information. The results obtained by benchmark experiment reveal that the proposed method can achieve higher real-time detection performance in traffic scenes compared with RetinaNet and FCOS. The proposed method achieved a detection performance of 97.6% and 91.4% in AP50 and AP75 on the BCTSDB dataset, respectively.

Keywords: autonomous driving; deep learning; object detection; transformer



Citation: Liang, T.; Bao, H.; Pan, W.; Fan, X.; Li, H. DetectFormer: Category-Assisted Transformer for Traffic Scene Object Detection. *Sensors* **2022**, *22*, 4833. https:// doi.org/10.3390/s22134833

Academic Editor: Giovanni Pau

Received: 30 May 2022 Accepted: 24 June 2022 Published: 26 June 2022

**Publisher's Note:** MDPI stays neutral with regard to jurisdictional claims in published maps and institutional affiliations.



**Copyright:** © 2022 by the authors. Licensee MDPI, Basel, Switzerland. This article is an open access article distributed under the terms and conditions of the Creative Commons Attribution (CC BY) license (https:// creativecommons.org/licenses/by/ 4.0/).

## 1. Introduction

Vision-based object detection in traffic scenes plays a crucial role in autonomous driving systems. With the rapid development of autonomous driving, the performance of object detection has made significant progress. The traffic object (e.g., traffic signs, vehicles, and pedestrians) can be detected automatically by extracting the features. The result of perceiving the traffic scenario can ensure the safety of the autonomous vehicle. This kind of method can be divided into anchor-based and anchor-free.

Deep-learning-based object detection can be divided into single-stage and multi-stage object detection. The multi-stage algorithms extract the region of interest first, and then the location of the object is determined in these candidate areas. The single-stage algorithm's output the location and category with dense bounding boxes directly on the original image. These detection algorithms classify each anchor box or key point and detect different categories independently, while ignoring the relationships between categories. There exists a specific relationship between other objects, such as probability, location, and scale of different objects in a particular environment, which is essential for object detection and can improve object detection accuracy.

This relationship between categories exists in many cases in traffic scenarios. For example, pedestrians appearing in highway scenes and vehicles appearing on the pedestrian path are low-probability events, which indicates the connection between object categories and scenarios. Secondly, the signs "Passing" and "No Passing" should not appear in the same scene, which indicates the connection between different object categories. There exist specific implicit relationships between object categories and the background of traffic scenes. Existing object detection methods do not consider this relationship in scenes, and their classification subnetwork is trained to independently classify different objects as individuals without the objects knowing each other, which results in the model underperforming in terms of fitting the distribution of objects and the scene background. Additionally, the model does not thoroughly learn the features required by the detection task and will cause a gap in the classification confidence between categories, which influences the detection performance.

Based on the above-mentioned assumptions, this paper proposes a category-assisted transformer object detector to learn the relationships between different objects called DetectFormer, based on the single-stage method. The motivation of this study was to allow the classification subnetwork to fit better the distribution of object categories with specific scene backgrounds and ensure that the network model is more focused on this relationship.

Transformer [1] is widely used in natural language processing, machine translation, and computer vision because of its ability to perceive global information. Specifically, the vision transformer (ViT) [2] and DETR [3] have been proposed and applied to computer vision. Previous studies have used transformers to capture global feature information and reallocate network attention to features, which is called self-attention. In this study, DetectFormer was built based on the transformer concept. Still the inputs and structure of the multi-head attention mechanism are different because the purpose of DetectFormer is to improve the detection accuracy with the assistance of category information.

The contributions of this study are as follows:

- (1) The Global Extract Encoder (GEE) is proposed to extract the global information of the image features output by the backbone network, enhancing the model's global perception ability.
- (2) A novel category-assisted transformer called ClassDecoder is proposed. It can learn the object category relationships and improve the model's sensitivity by implicitly learning the relationships between objects.
- (3) The attention mechanism is added to the backbone network to capture cross-channel, direction-aware and position-sensitive information during feature extraction.
- (4) Efficient data augmentation methods are proposed to enhance the diversity of the dataset and improve the robustness of model detection.

The rest of this paper is organized as follows. In Section 2, we introduce object detection algorithms and transformer structure. Details of the proposed DetectFormer are presented in Section 3. In Section 4, the model's implementation is discussed, and the model is compared with previous methods. The conclusions and direction of future work are discussed in Section 5.

#### 2. Related Work

#### 2.1. Object Detection

Traditional object detection uses HOG [4] or DPM [5] to extract the image features, and then feed them into a classifier such as SVM [6]. Chen et al. [7] use SVM for traffic light detection. In recent years, deep learning based object detection algorithms have achieved better performance in terms of accuracy compared with traditional methods and have become a research hotspot. Generally, there are two types of object detection based on deep convolutional networks: (1) multi-stage detection, such as R-CNN series [8-10], and Cascade R-CNN [11]; (2) one-stage detection, which is also known as the dense detector and can be divided into anchor-based methods (for example, the You Only Look Once series [12–14] and RetinaNet [15]) and anchor-free methods (for example, FCOS [16], CenterNet [17], and CornerNet [18]). Multi-stage detection methods extract features of the foreground area using region proposal algorithms from preset dense candidates in the first stage. The bounding boxes of objects are regressed in the subsequent steps. The limitation of this structure is that it reduces the detection speed and cannot satisfy the real-time requirements of autonomous driving tasks. Single-stage detection methods directly detect the object and regress the bounding boxes different from multi-stage methods, which can avoid the repeated calculation of the feature map and obtains the anchor boxes directly

on the feature map. He et al. [19] proposed a detection method using CapsNet [20] based on visual inspection of traffic scenes. Li et al. [21] proposed improved Faster R-CNN for multi-object detection in a complex traffic environments. Lian et al. [22] proposed attention fusion for small traffic object detection. Liang et al. [23] proposed a light-weight anchor-free detector for traffic scene object detection. However, their models cannot capture global information limited by the size of the receptive field. The above-mentioned approaches obtain local information when extracting image features, and enlarge the receptive field by increasing the size of the convolution kernel or stacking the number of convolution layers. In recent years, transformers have been introduced as new attention-based building blocks applied to computer vision, they have achieved superior performance because they can obtain the global information of the image without increasing the receptive field.

#### 2.2. Transformers Structure

The transformer is a new encoder–decoder architecture introduced by Vaswani et al. [1] first used in machine translation and has better performance than LSTM [24], GRU [25], RNNs [26] (MoE [27], GNMT [28]) in translation tasks. Transformer extracts features by aggregating global information, making it suited for long sequence prediction tasks and other information-heavy tasks, which has better performance than other RNN-based models in natural language processing [29,30], speech processing [31], transfer learning [32]. It is comparable to the performance of CNN in computer vision as a new framework. Alexey et al. [2] proposed a vision transformer, which applied a transformer to computer vision and image classification tasks. Nicolas et al. [3] proposed DETR, which applied a transformer to object detection task. Yan et al. use a transformer to predict long-term traffic flow [33]. Cai et al. [34] use a transformer to capture the spatial dependency for continuity and periodicity time series.

Although the transformer structure shows strong performance, the training based on the transformer takes a long time, and requires a large amount of data sets and ideal pretraining. This paper proposes a learnable object relationship module based on a transformer with self-attention, and a single-stage detector was designed to complete the task of traffic scene object detection. Compared with other methods, the proposed method achieves better detection performance in a shorter training time.

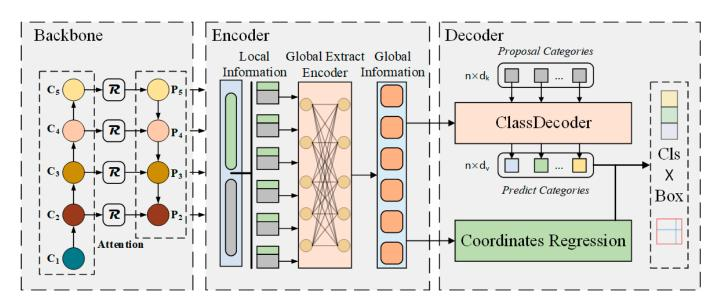
#### 3. Proposed Method

The overall pipeline of our proposed method is shown in Figure 1. The main contributions of the proposed method are the following three parts: (1) attention mechanism in backbone network based on position information; (2) the Global Extract Encoder can enhance the model's global perception ability; (3) a novel learnable object relationship module called ClassDecoder. Finally, efficient data augmentation was used to improve the robustness of the model.

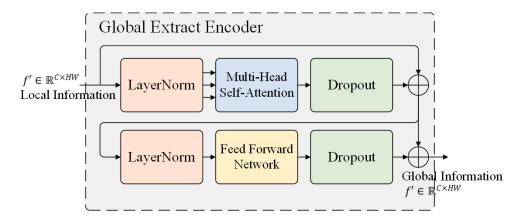
#### 3.1. Global Extract Encoder

The convolutional neural network is usually affected by the kernel size, network depth, and other factors, causing the receptive field cannot cover the whole area of the image, which is challenging to learn the relationship between long-distant regions or pixels. When extracting the features of the object, the network cannot obtain global information.

Inspired by the transformer architecture and the vision transformer, this study designed the Global Extract Encoder (GEE) to enhance the model's global perception ability. As shown in Figure 1, the GEE accepts the image features  $f \in \mathbb{R}^{C \times H \times W}$  extracted from the backbone network, performs global information perception on f, and sends  $f^{out}$  to the following Decoder for object detection. The typical values used in this study are C = 2048 and  $H, W = \frac{H_I}{32}, \frac{W_I}{32}$ , where  $H_I, W_I$  are the height and width of the original image  $x_{in} \in \mathbb{R}^{3 \times H_I \times W_I}$ . The structure of GEE is shown in Figure 2 and consists of two primary modules. The first module is the multi-head self-attention layer, and the second one is the feedforward network (FFN). Residual connections  $\oplus$  are used between each sub-layer.



**Figure 1.** The overall architecture of the proposed method. The architecture can be divided into three parts: backbone, encoder, and decoder. The backbone network is used to extract image features, the encoder is used to enhance the model's global perception ability, and the decoder is used to detect the objects in traffic scenes.



**Figure 2.** Structure of Global Extract Encoder. The multi-head self-attention learning the global information from feature maps and feedforward network enables Global Extract Encoder to acquire the ability of nonlinear fitting.

We split the feature maps into patches, and collapsed the spatial dimensions of f from  $\mathbb{R}^{C \times H \times W}$  to a one dimension sequence  $\mathbb{R}^{C \times HW}$ . Then, a fixed position embedding is added to the feature sequence  $f' \in \mathbb{R}^{C \times HW}$  owing to permutation invariance and fed into GEE. The obtained information from different subspaces and positions by adding multi-head self-attention  $\mathcal{H}$ .

$$W_i^{f(j)} = w^{(j)} f' \quad j = 1, 2, 3 ,$$
 (1)

$$h_{i} = Softmax \left(\frac{W_{i}^{f(i)} W_{i}^{f(j)T}}{\sqrt{HW/n}}\right) W_{i}^{f(k)} \quad i \neq j \neq k,$$

$$(2)$$

$$\mathcal{H} = Concat(h_1, h_2, \dots, h_n)w^{(\mathcal{H})},$$
(3)

where projection matrix  $w^{(j)} \in \mathbb{R}^{c \times HW}$  j = 1, 2, 3. Additionally,  $w^{(\mathcal{H})} \in \mathbb{R}^{nHW \times c}$ , and n donates the number of heads. The feedforward network (FFN) enables GEE the ability of nonlinear fitting. After global feature extraction, f' expands the spatial dimension into  $C \times H \times W$ . Thus, the dimensions of the GEE module output  $f^{out} \in \mathbb{R}^{C \times H \times W}$  are consistent

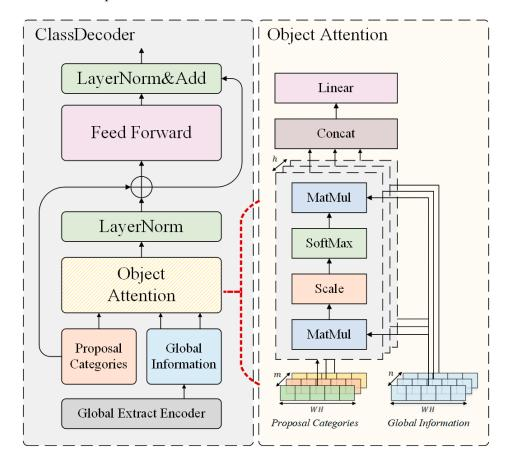
with the input dimensions, and the model can obtain long distance regional relationships and global information rather than local information when extracting object features.

## 3.2. Class Decoder

To learn the object category relationships and improve the model's sensitivity to the categories by implicitly learning the relationships between objects, a novel learnable object relationship module called ClassDecoder is proposed. The structure of ClassDecoder is shown in Figure 3 and is similar to the transformer architecture. However, this study disregarded the self-attention mechanism, the core of transformer blocks, and designed a module from the perspective of object categories to implicitly learn the relationship between categories, including the foreground and background. Here,  $1 \times 1$  convolution was used to reduce the channel dimension of the global feature map  $f^{out}$  from C to a smaller dimension m, and the spatial dimensions were collapsed to create a new feature sequence  $G \in \mathbb{R}^{m \times HW}$ .

$$G = F(\varphi(f^{out})), \tag{4}$$

where the  $\varphi(.)$  means 1 × 1 convolutional operation to reduce the channel dimension of  $f^{out}$ , and F(.) means collapse operator, which transforms two-dimensional feature matrices into feature sequences.



**Figure 3.** Structure of ClassDecoder. Proposal categories learn the relationship between different categories and classify objects based on Global Information.

ClassDecoder block requires two inputs: the feature sequence G and the proposal categories P. The proposed ClassDecoder is to detect different categories of objects, using proposal categories to predict the confidence vector of each category, and the depth n of ClassDecoder represents the number of categories. Then, the convolution operation is used

to generate the global descriptor of each vector. Finally, the softmax function is used to output the prediction result of the category.

$$f^{p} = Softmax \left(\frac{GP^{T}}{\sqrt{d_{k}}}\right)P,$$
(5)

$$y_{class} = Softmax(\sigma(\varphi(f^p))).$$
(6)

where the global information G ( $G \in \mathbb{R}^{n \times d_k}$ ), the proposal categories P ( $P \in \mathbb{R}^{m \times d_v}$ ), and m is the same as the first dimension of G. In this study, the dimensions of  $d_k$  and  $d_v$  were set to be the same and equal to the feature channels  $H \times W$ ; P denotes various learnable sequences that are referred to as proposal categories and are independently decoded into class labels, resulting in n final class predictions, where n denotes the total number of dataset categories in anchor-free methods and is the product of the number of categories and number of anchor boxes in anchor-based methods.

There are many ways to initialize the proposal categories. Transformer architecture does not contain any inductive bias; this study attempted to feed prior knowledge into ClassDecoder, and proposal categories were initialized as follows. A  $1 \times 1$  convolution was used to reduce the dimension of g and reduce the original m dimension to the n dimension (generally,  $n \ll m$ ), where n represents the total number of categories in the dataset of the detection task based on the anchor-free method. ClassDecoder globally reasons about all categories simultaneously using the pair-wise relationships between objects while learning the relationship between categories, including the foreground and background.

#### 3.3. Attention Mechanism in the Backbone Network

The attention mechanisms in computer vision can enhance the objects in the feature maps. CBAM [35] attempts to utilize position information by reducing the channel dimension of the input tensor and using convolution to compute spatial attention. Different from CBAM, our proposed method adds a location attention feature to build the direction-aware information, which can improve the network more accurately locate objects, by capturing precise location information in two different spatial directions. A global encoding for channel-wise spatial information is added based on Coordinate Attention [36]. Specifically, the features  $x_c(i, j)$  are aggregated along W and H spatial directions to obtain feature maps of perception in two directions. These two features  $z_c^h(h)$  and  $z_c^w(h)$  allow the attention module to obtain long-term dependencies along with different spatial directions. The concatenate operation *F* is performed with the channel descriptor  $z_c^g$  with global spatial information. Then, the convolution function  $\varphi$  is used to transform them and obtain the output  $\mathcal{P}$ , as shown in Figure 4.

 $z_c^g$ ,  $z_c^h(h)$  and  $z_c^w(h)$  are defined as follows:

$$z_{c}^{g} = \frac{1}{H \times W} \sum_{i=1}^{H} \sum_{j=1}^{W} x_{c}(i, j),$$
(7)

$$z_{c}^{h}(h) = \frac{1}{W} \sum_{0 \le i < W} x_{c}(h, i),$$
(8)

$$z_{c}^{w}(w) = \frac{1}{H} \sum_{0 \le j < H} x_{c}(j, w),$$
(9)

$$\mathcal{P} = \varphi \Big( F \Big[ z_c^g, z_c^h(h), z_c^w(w) \Big] \Big). \tag{10}$$

where  $x_c$  is the input from the features extracted from the previous layer associated with the c-channel,  $\varphi(.)$  is the convolutional operation, and F[.] is concatenate operation. After the output of different information  $\mathcal{P}$  through their respective convolution layer (.), the normalization is activated by sigmoid activation function  $\sigma(.)$ . The final output  $y_c$  is the multiply of the original feature map and information weights.

$$f^{w} = \sigma(\varphi_{w}(\mathcal{P}^{w})), \tag{11}$$

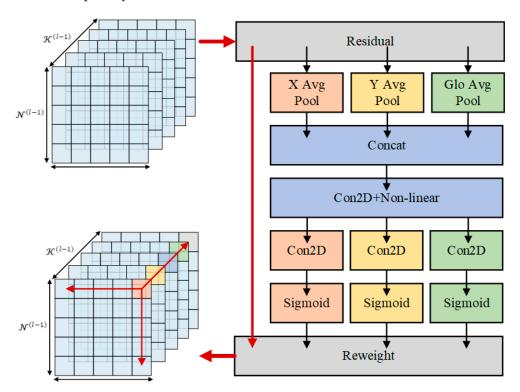
$$f^{h} = \sigma \Big( \varphi_{h} \Big( \mathcal{P}^{h} \Big) \Big), \tag{12}$$

$$f^{g} = \sigma(\varphi_{g}(\mathcal{P}^{g})), \tag{13}$$

$$y_c(i,j) = x_c(i,j) \times f_c^w(j) \times f_c^h(i) \times f_c^g(i,j).$$

$$\tag{14}$$


The proposed attention mechanism in the backbone could be applied to different kinds of networks. As shown in the following experimental part, the improved attention mechanism can be plugged into lightweight backbone networks and improve the network detection capability.



**Figure 4.** The attention mechanism in backbone network. We propose the global encoding for channelwise spatial information and extract X and Y direction information for the location attention features.

#### 3.4. Data Augmentation

Traffic scene object detection is usually affected by light, weather, and other factors. The data-driven deep neural networks require a large number of labeled images to train the model. Most traffic scene datasets cannot cover all complex environmental conditions. In this paper, we use three types of data augmentation methods global pixel level, spatial level, and object level, as shown in Figure 5. Specifically, we use Brightness Contrast, Blur, and Channel Dropout for illumination transformation; we use Rain, Sun Flare, and Cutout [37] for the spatial level data augmentation, Mixup, CutMix [38] for the object level augmentation. The data augmented by these methods can simulate complex traffic scenarios, which can improve the detection robustness of the model.



**Figure 5.** Efficient data augmentation for traffic scene images. Different augmentation methods are used to simulate the complex environment.

#### 4. Experience and Results

#### 4.1. Evaluation Metrics

The average precision (AP) metrics were used to evaluate the detection performance, including AP at different IoU thresholds (AP, AP<sub>50</sub>, AP<sub>75</sub>) and AP for different scale objects (AP<sub>5</sub>, AP<sub>M</sub>, AP<sub>L</sub>), which consider both recall and precision. The top-n accuracy was used to evaluate the classification ability of different methods. Top-n represents the truth value of the object in the first n confidence results of the model. We also use parameters and FLOPs (floating-point operations per second) to measure the volume and computation of different models.

## 4.2. Datasets

Detection performance in traffic scenes is evaluated using the BCTSDB [39], KITTI [40], and COCO [41] datasets to evaluate the generalization ability. The KITTI dataset contains 7481 training images and 7518 test images, totaling 80,256 labeled objects with three categories (e.g., vehicle, pedestrian, and cyclist). The BCTSDB dataset contains 15,690 traffic sign images, including 25,243 labeled traffic signs. The COCO dataset is used to test the generalization ability of the model including 80 object categories and more than 220 K labeled images.

#### 4.3. Implementation and Training Details

The network structure constructed by PyTorch and the default hyperparameters used were the same as those for MMDetection [42] unless otherwise stated. Two NVIDIA TITAN V graphics cards with 24 GB VRAM were used to train the model. The linear warming up policy was used to start the training, where the warm-up ratio was set to 0.1. The optimizer of DetectFormer is AdamW [43]; the initial learning rate is set to  $10^{-4}$ , and the weight decay is set to  $10^{-4}$ . The backbone network is established using pre-trained weights from ImageNet [44], and other layers used Xavier [45] for parameter initialization except for the proposal categories. The input images are scaled to a full scale of 640 × 640, while maintaining the aspect ratio.

#### 4.4. Performances

We first evaluate the effectiveness of the different proposed units. The ClassDecoder head, Global Extract Encoder, Attention, Anchor-free head, and Data augmentation are

gradually added to the RetinaNet baseline on COCO and BCTSDB dataset to test the generalization ability of the proposed method and the detection ability in the traffic scene, as shown in Tables 1 and 2, respectively.

Table 1. The ablation study on the COCO dataset.

| Methods                    | Parameters (M) | FLOPs (G)      | AP (%)      | AP50 (%)    | AP75 (%)    |
|----------------------------|----------------|----------------|-------------|-------------|-------------|
| RetinaNet baseline         | 37.74          | 95.66          | 32.5        | 50.9        | 34.8        |
| +ClassDecoder              | 35.03 (-2.71)  | 70.30 (-25.36) | 34.6 (+2.1) | 53.5 (+2.6) | 36.1 (+1.3) |
| +Global Extract<br>Encoder | 36.95 (+1.92)  | 90.45 (+20.15) | 36.2 (+1.6) | 55.7 (+2.2) | 37.8 (+1.7) |
| +Attention                 | 37.45 (+0.5)   | 90.65 (+0.2)   | 38.3 (+2.1) | 58.3 (+2.6) | 39.3 (+1.5) |
| +Anchor-free               | 37.31 (-0.14)  | 89.95 (-0.7)   | 38.9 (+0.6) | 59.1 (+0.8) | 39.6 (+0.3) |
| +Data augmentation         | 37.31 (+0)     | 89.95 (+0)     | 41.3 (+2.4) | 61.8 (+2.7) | 41.5 (+1.9) |

Table 2. The ablation study on the BCTSDB dataset.

| Methods                    | Parameters (M) | FLOPs (G)      | AP (%)      | AP50 (%)    | AP75 (%)    |
|----------------------------|----------------|----------------|-------------|-------------|-------------|
| RetinaNet baseline         | 37.74          | 95.66          | 59.7        | 89.4        | 71.2        |
| +ClassDecoder              | 35.03 (-2.71)  | 70.30 (-25.36) | 61.6 (+3.7) | 91.8 (+2.4) | 75.8 (+4.6) |
| +Global Extract<br>Encoder | 36.95 (+1.92)  | 90.45 (+20.15) | 63.4 (+3.4) | 93.9 (+2.1) | 80.6 (+4.8) |
| +Attention                 | 37.45 (+0.5)   | 90.65 (+0.2)   | 65.2 (+3.1) | 95.1 (+1.2) | 84.2 (+3.6) |
| +Anchor-free               | 37.31 (-0.14)  | 89.95 (-0.7)   | 65.8 (+2.1) | 95.7 (+0.6) | 87.4 (+3.2) |
| +Data augmentation         | 37.31 (+0)     | 89.95 (+0)     | 76.1 (+4.1) | 97.6 (+1.9) | 91.4 (+4.0) |

We further compare the different performances of anchor-based and anchor-free methods on KITTI dataset. As shown in Table 3, the detection performance of an anchor-free detector with Feature Pyramid Network (FPN) [46] is better than the anchor-based detector. FPN plays a crucial role in improving detection accuracy based on the anchor-free method.

Table 3. Comparison of anchor-based and anchor-free methods on the KITTI dataset.

| Methods      | Detector            | Car (%) | Pedestrian (%) | Cyclist (%) |
|--------------|---------------------|---------|----------------|-------------|
|              | Anchor-based        | 83.24   | 70.11          | 73.54       |
| DetectFormer | Anchor-free         | 69.45   | 61.15          | 62.24       |
|              | Anchor-free w/. FPN | 86.59   | 79.45          | 81.71       |

For the initialization method of proposal categories, we compare different methods, as shown in Figure 6. The experiment shows that the orthogonalized initial parameter method better than the random initialization method in the early stage of training. The advantage becomes less obvious as the training continue.

The efficiency of attention and detection results of DetectFormer with different number of parameter backbone networks, from light-weight backbone network (MobileNetv3 [47]) to high-performance backbone network (ResNet101 [48]) are shown in Table 4, which shows that it can improve the detection performance of the model by inserting attention mechanism into the backbone network, especially in the lightweight backbone network, our method is competitive in lightweight networks.

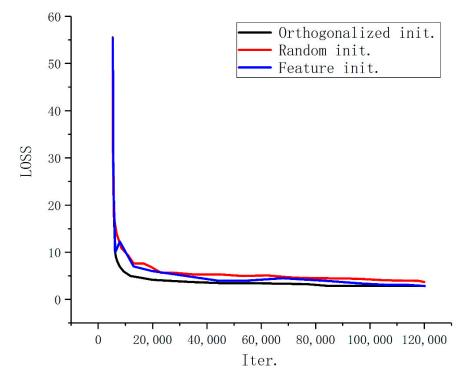


Figure 6. The loss curves for different initialization methods.

**Table 4.** The performance of attentional mechanism in different backbone networks on BCTSDB dataset.

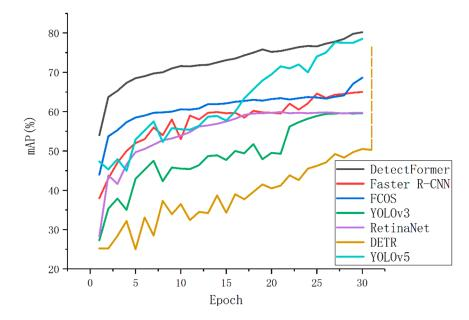
| Backbone                 | Params. | FLOPs | Head      | Attention | AP (%) |
|--------------------------|---------|-------|-----------|-----------|--------|
| MobileNetv3 $\times$ 1.0 | 5.4 M   | 220 M |           |           | 51.2   |
| ResNet50                 | 25 M    | 3.8 G | RetinaNet | w/o.      | 59.7   |
| ResNet101                | 46.3 M  | 7.6 G |           |           | 64.8   |
| MobileNetv3 $\times$ 1.0 | 5.9 M   | 231 M |           |           | 54.1   |
| ResNet50                 | 25 M    | 3.8 G | RetinaNet | w/.       | 62.5   |
| ResNet101                | 46.3 M  | 7.6 G |           |           | 66.3   |

Table 5 presents the classification performance of baseline methods and that of the proposed method on the BCTSDB dataset. Anchor-based and anchor-free methods were used to compare RetinaNet and FCOS, respectively. The experimental results reveal that DetectFormer is helpful in improving the classification ability of the model. Remarkably, DetectFormer can reduce the computation and parameter number of the detection networks.

Table 5. Classification results with other methods on the BCTSDB dataset.

| Model          | Backbone | Head         | Params. (M) | FLOPs (G) | Top-1 Acc. (%) | Top-5 Acc. (%) |
|----------------|----------|--------------|-------------|-----------|----------------|----------------|
| RetinaNet [15] | ResNet50 | Anchor-based | 37.74       | 95.66     | 96.8           | 98.9           |
| FCOS [16]      | ResNet50 | Anchor-free  | 31.84       | 78.67     | 98.2           | 99.1           |
| Ours.          | ResNet50 | Anchor-free  | 37.31       | 89.95     | 98.7           | 99.5           |

The convergence curves among the DetectFormer and other SOTA (state-of-the-art) methods, including RetinaNet, DETR, Faster R-CNN, FCOS, and YOLOv5, are shown in Figure 7, which illustrates that DetectFormer achieves better performance with efficient training and accurate detection. The vertical axis is the detection accuracy.



**Figure 7.** The detection results with different methods on the BCTSDB dataset. Our model can achieve higher detection accuracy in shorter training epochs. In particular, DETR requires more than 200 training epochs for high precision detection.

Table 6 shows the detection results on BCTSDB dataset produced by multi-stage methods (e.g., Faster R-CNN, Cascade R-CNN) and single-stage methods, including anchorbased methods (e.g., YOLOv3, RetinaNet) and the anchor-free method FCOS. DetectFormer shows high detection accuracy and more competitive performance. The AP, AP50, and AP75 are 76.1%, 97.6%, and 84.3%, respectively. DetectFormer can suit the distribution of object categories and boost detection confidence in the field of autonomous driving better than other networks.

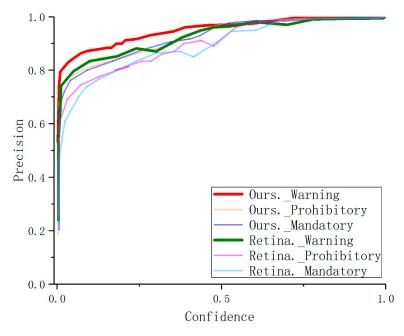
| Model              | Backbone  | Head         | AP   | AP <sub>50</sub> | AP <sub>75</sub> | AP <sub>S</sub> | APM  | APL  | FPS |
|--------------------|-----------|--------------|------|------------------|------------------|-----------------|------|------|-----|
| Faster R-CNN [10]  | ResNet50  | Anchor-based | 70.2 | 94.7             | 86.0             | 65.3            | 76.5 | 84.5 | 28  |
| Cascade R-CNN [11] | ResNet50  | Anchor-based | 75.8 | 96.7             | 92.5             | 72.9            | 79.3 | 89.2 | 23  |
| YOLOv3 [14]        | Darknet53 | Anchor-based | 59.5 | 92.7             | 70.4             | 54.2            | 70.1 | 83.8 | 56  |
| RetinaNet [15]     | ResNet50  | Anchor-based | 59.7 | 89.4             | 71.2             | 47.2            | 72.5 | 83.3 | 52  |
| FCOS [16]          | ResNet50  | Anchor-free  | 68.6 | 95.8             | 83.9             | 62.7            | 75.7 | 83.9 | 61  |
| Ours.              | ResNet50  | Anchor-free  | 76.1 | 97.6             | 91.4             | 63.1            | 77.4 | 84.5 | 60  |

Table 6. Comparison of results with other methods on the BCTSDB dataset.

The proposed method was also evaluated on the KITTI dataset. As shown in Table 7, compared with other methods, DetectFormer shows better detection results.

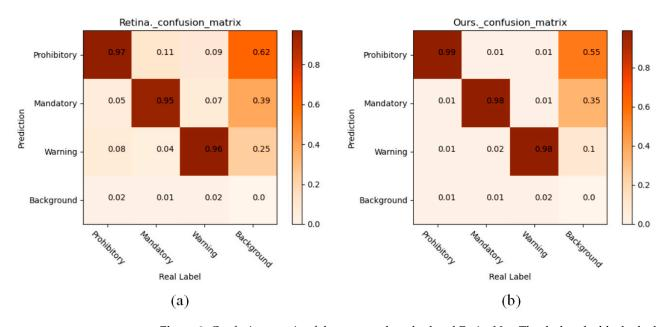
|                   |       | Car      |       |       | Pedestrian |       |       | Cyclist  |       | Time   |
|-------------------|-------|----------|-------|-------|------------|-------|-------|----------|-------|--------|
| Methods           | Easy  | Moderate | Hard  | Easy  | Moderate   | Hard  | Easy  | Moderate | Hard  | (ms)   |
|                   | (%)   | (%)      | (%)   | (%)   | (%)        | (%)   | (%)   | (%)      | (%)   | (1110) |
| Regionlets [49]   | 84.75 | 76.45    | 59.70 | 73.14 | 61.15      | 55.21 | 70.41 | 58.72    | 51.83 | -      |
| Faster R-CNN [10] | 87.97 | 79.11    | 70.62 | 78.97 | 65.24      | 60.09 | 71.40 | 61.86    | 53.97 | 142    |
| Mono3D [50]       | 84.52 | 89.37    | 79.15 | 80.30 | 67.29      | 62.23 | 77.19 | 65.15    | 57.88 | -      |
| MS-CNN [51]       | 93.87 | 88.68    | 76.11 | 85.71 | 74.89      | 68.99 | 84.88 | 75.30    | 65.27 | -      |
| SSD [52]          | 87.34 | 87.74    | 77.27 | 50.38 | 48.41      | 43.46 | 48.25 | 52.31    | 52.13 | 30     |
| ASSD [53]         | 89.28 | 89.95    | 82.11 | 69.07 | 62.49      | 60.18 | 75.23 | 76.16    | 72.83 | 30     |
| RFBNet [54]       | 87.31 | 87.27    | 84.44 | 66.16 | 61.77      | 58.04 | 74.89 | 72.05    | 71.01 | 23     |
| Ours.             | 90.48 | 88.03    | 81.25 | 83.32 | 79.35      | 75.67 | 85.04 | 82.33    | 77.76 | 22     |

Table 7. Comparison results for detection methods on the KITTI dataset.



Figures 8 and 9 and show that DetectFormer can improve the model's sensitivity to categories by implicitly learning the relationships between objects.

**Figure 8.** Precision curves of the proposed method and RetinaNet. Our model has high detection accuracy even with low confidence.



**Figure 9.** Confusion matrix of the proposed method and RetinaNet. The darker the block, the larger the value it represents. Compared with RetinaNet, the proposed method can obtain more category information and help to classify the objects. (**a**) Confusion matrix of RetinaNet. (**b**) Confusion matrix of DetectFormer.

The detection results are shown in Figures 10 and 11 on the KITTI and BCTSDB datasets, respectively. The results demonstrate the proposed method's effectiveness in traffic scenarios. Three types of traffic signs on the BCTSDB dataset, including warning, prohibitory, mandatory, and three types of traffic objects on the KITTI dataset, including car, pedestrian, cyclist were detected. The detection result does not include other types of



traffic objects such as a motorcycle in Figure 10, but the proposed model can detect those kinds of objects.

**Figure 10.** Detection Results on KITTI dataset. Our method can detect different objects in traffic scenes accurately, and even identify overlapping objects and dense objects.



**Figure 11.** Detection results on BCTSDB dataset. Our method can detect traffic signs at different scales with high precision.

## 5. Discussion

Why can ClassDecoder improve the classification ability of models? In this paper, we propose ClassDecoder to improve the classification ability, which is designed based on the

transformer architecture without any convolution operations. The model interacts with different background feature maps in scaled dot-product attention and multi-head attention by using proposal categories, and learns the implicit relationship between the background and the category by using the key-value pair idea in the Transformer. The number of proposal categories is equal to the number of object categories, and the parameters of proposal categories are learnable. The input of ClassDecoder is the feature maps, and proposal categories, and the output is the prediction category of the current bounding box. The output dimensions are the same as those of the proposal categories, and the proposal categories are associated with the output in the role of Query (Query-Key-Value relationship in transformer architecture). It can be understood that the proposal categories are vectors that can be learned, and their quantity represents the confidence vectors corresponding to different category confidence through feed-forward network. The category with the highest confidence is the category of the predicted bounding box.

#### 6. Conclusions

This paper proposes a novel object detector called DetectFormer, which is assisted by a transformer to learn the relationship between objects in traffic scenes. By introducing the GEE and ClassDecoder, this study focused on fitting the distribution of object categories to specific scene backgrounds and implicitly learning the object category relationships to improve the sensitivity of the model to the categories. The results obtained by experiments on the KITTI and BCTSDB datasets reveal that the proposed method can improve the classification ability and achieve outstanding performance in complex traffic scenes. The AP50 and AP75 of the proposed method are 97.6% and 91.4% on BCTSDB, and the average accuracies of car, pedestrian, and cyclist are 86.6%, 79.5%, and 81.7% on KITTI, respectively, which indicates that the proposed method achieves better results compared to other methods. The proposed method improved detection accuracy, but it still encountered many challenges when applied to natural traffic scenes facing challenges with complex lighting and weather factors. Our future work is focused on object detection in an open environment and the deployment of models to vehicles.

**Author Contributions:** Conceptualization, T.L. and W.P.; methodology, H.B.; software, T.L. and W.P.; validation, X.F. and H.L.; writing—original draft preparation, T.L.; writing—review and editing, T.L. and W.P. All authors have read and agreed to the published version of the manuscript.

**Funding:** This research was funded by the National Natural Science Foundation of China (Nos. 61802019, 61932012, 61871039, 61906017 and 62006020) and the Beijing Municipal Education Commission Science and Technology Program (Nos. KM201911417003, KM201911417009 and KM201911417001). Beijing Union University Research and Innovation Projects for Postgraduates (No.YZ2020K001). By the Premium Funding Project for Academic Human Resources Development in Beijing Union University under Grant BPHR2020DZ02.

Institutional Review Board Statement: Not applicable.

Informed Consent Statement: Not applicable.

Data Availability Statement: Not applicable.

Conflicts of Interest: The authors declare no conflict of interest.

#### Abbreviations

| AP   | Averaged AP at IoUs from 0.5 to 0.95 with an interval of 0.05 |
|------|---|
| AP50 | AP at IoU threshold 0.5                                       |
| AP75 | AP at IoU threshold 0.75                                      |
| APL  | AP for objects of large scales (area $> 962$ )                |

|        | A D for altitude of modium and $(222)$ (and $(0(2))$ |
|--------|--|
| APM    | AP for objects of medium scales $(322 < area < 962)$ |
| APS    | AP for objects of small scales (area $< 322$ )       |
| BCTSDB | BUU Chinese Traffic Sign Detection Benchmark         |
| CNN    | Convolutional Neural Network                         |
| FLOPs  | Floating-point operations per second                 |
| FPN    | Feature pyramid network                              |
| FPS    | Frames Per Second                                    |
| GEE    | Global Extract Encoder                               |
| HOG    | Histogram of Oriented Gradients                      |
| IoU    | Intersection over union                              |
| LSTM   | Long Short-Term Memory                               |
| NMS    | Non-Maximum Suppression                              |
| RNN    | Recurrent Neural Network                             |
| SOTA   | State-of-the-art                                     |
| SSD    | Single Shot MultiBox Detector                        |
| SVM    | Support Vector Machine                               |
| VRAM   | Video random access memory                           |
| YOLO   | You Only Look Once                                   |

## References

- Vaswani, A.; Shazeer, N.; Parmar, N.; Uszkoreit, J.; Jones, L.; Gomez, A.N.; Kaiser, Ł.; Polosukhin, I. Attention is all you need. In Proceedings of the 31st International Conference on Neural Information Processing Systems, Long Beach, CA, USA, 4–9 December 2017; Curran Associates Inc.: Long Beach, CA, USA, 2017; pp. 6000–6010.
- Dosovitskiy, A.; Beyer, L.; Kolesnikov, A.; Weissenborn, D.; Zhai, X.; Unterthiner, T.; Dehghani, M.; Minderer, M.; Heigold, G.; Gelly, S.; et al. An Image is Worth 16x16 Words: Transformers for Image Recognition at Scale. arXiv 2021, arXiv:2010.11929.
- Carion, N.; Massa, F.; Synnaeve, G.; Usunier, N.; Kirillov, A.; Zagoruyko, S. End-to-End Object Detection with Transformers. In *Computer Vision—ECCV 2020*; Vedaldi, A., Bischof, H., Brox, T., Frahm, J.-M., Eds.; Lecture Notes in Computer Science; Springer International Publishing: Cham, Switzerland, 2020; Volume 12346, pp. 213–229, ISBN 978-3-030-58451-1.
- Dalal, N.; Triggs, B. Histograms of Oriented Gradients for Human Detection. In Proceedings of the 2005 IEEE Computer Society Conference on Computer Vision and Pattern Recognition (CVPR'05), San Diego, CA, USA, 20–25 June 2005; IEEE: San Diego, CA, USA, 2005; Volume 1, pp. 886–893.
- Felzenszwalb, P.F.; Girshick, R.B.; McAllester, D.; Ramanan, D. Object Detection with Discriminatively Trained Part-Based Models. IEEE Trans. Pattern Anal. Mach. Intell. 2010, 32, 1627–1645. [CrossRef]
- Hearst, M.A.; Dumais, S.T.; Osuna, E.; Platt, J.; Scholkopf, B. Support vector machines. *IEEE Intell. Syst. Their Appl.* 1998, 13, 18–28. [CrossRef]
- Chen, Z.; Shi, Q.; Huang, X. Automatic detection of traffic lights using support vector machine. In Proceedings of the 2015 IEEE Intelligent Vehicles Symposium (IV), Seoul, Korea, 28 June–1 July 2015; IEEE: Seoul, Korea, 2015; pp. 37–40.
- Girshick, R.; Donahue, J.; Darrell, T.; Malik, J. Rich Feature Hierarchies for Accurate Object Detection and Semantic Segmentation. In Proceedings of the 2014 IEEE Conference on Computer Vision and Pattern Recognition, Columbus, OH, USA, 23–28 June 2014; IEEE: Columbus, OH, USA, 2014; pp. 580–587.
- Girshick, R. Fast R-CNN. In Proceedings of the 2015 IEEE International Conference on Computer Vision (ICCV), Santiago, Chile, 7–13 December 2015; IEEE: Santiago, Chile, 2015; pp. 1440–1448.
- 10. Ren, S.; He, K.; Girshick, R.; Sun, J. Faster R-CNN: Towards Real-Time Object Detection with Region Proposal Networks. *IEEE Trans. Pattern Anal. Mach. Intell.* **2017**, *39*, 1137–1149. [CrossRef]
- Cai, Z.; Vasconcelos, N. Cascade R-CNN: Delving Into High Quality Object Detection. In Proceedings of the 2018 IEEE/CVF Conference on Computer Vision and Pattern Recognition, Salt Lake City, UT, USA, 18–23 June 2018; IEEE: Salt Lake City, UT, USA, 2018; pp. 6154–6162.
- Redmon, J.; Divvala, S.; Girshick, R.; Farhadi, A. You Only Look Once: Unified, Real-Time Object Detection. In Proceedings of the 2016 IEEE Conference on Computer Vision and Pattern Recognition (CVPR), Las Vegas, NV, USA, 27–30 June 2016; IEEE: Las Vegas, NV, USA, 2016; pp. 779–788.
- Redmon, J.; Farhadi, A. YOLO9000: Better, Faster, Stronger. In Proceedings of the 2017 IEEE Conference on Computer Vision and Pattern Recognition (CVPR), Honolulu, HI, USA, 21–26 July 2017; IEEE: Honolulu, HI, USA, 2017; pp. 6517–6525.
- 14. Redmon, J.; Farhadi, A. YOLOv3: An Incremental Improvement. arXiv 2018, arXiv:1804.02767.
- Lin, T.-Y.; Goyal, P.; Girshick, R.; He, K.; Dollar, P. Focal Loss for Dense Object Detection. *IEEE Trans. Pattern Anal. Mach. Intell.* 2020, 42, 318–327. [CrossRef]
- Tian, Z.; Shen, C.; Chen, H.; He, T. FCOS: A Simple and Strong Anchor-free Object Detector. *IEEE Trans. Pattern Anal. Mach. Intell.* 2020, 44, 1922–1933. [CrossRef]
- 17. Zhou, X.; Wang, D.; Krähenbühl, P. Objects as Points. *arXiv* **2019**, arXiv:1904.07850.
- 18. Law, H.; Deng, J. CornerNet: Detecting Objects as Paired Keypoints. Int. J. Comput. Vis. 2020, 128, 642–656. [CrossRef]

- 19. He, S.; Chen, L.; Zhang, S.; Guo, Z.; Sun, P.; Liu, H.; Liu, H. Automatic Recognition of Traffic Signs Based on Visual Inspection. *IEEE Access* 2021, *9*, 43253–43261. [CrossRef]
- Sabour, S.; Frosst, N.; Hinton, G.E. Dynamic Routing Between Capsules. In Proceedings of the NIPS, Long Beach, CA, USA, 4–9 December 2017; pp. 3859–3869.
- Li, C.; Qu, Z.; Wang, S.; Liu, L. A method of cross-layer fusion multi-object detection and recognition based on improved faster R-CNN model in complex traffic environment. *Pattern Recognit. Lett.* 2021, 145, 127–134. [CrossRef]
- 22. Lian, J.; Yin, Y.; Li, L.; Wang, Z.; Zhou, Y. Small Object Detection in Traffic Scenes Based on Attention Feature Fusion. *Sensors* **2021**, 21, 3031. [CrossRef]
- Liang, T.; Bao, H.; Pan, W.; Pan, F. ALODAD: An Anchor-Free Lightweight Object Detector for Autonomous Driving. *IEEE Access* 2022, 10, 40701–40714. [CrossRef]
- 24. Graves, A. Long Short-Term Memory. In *Supervised Sequence Labelling with Recurrent Neural Networks*; Studies in Computational Intelligence; Springer: Berlin/Heidelberg, Germany, 2012; Volume 385, pp. 37–45, ISBN 978-3-642-24796-5.
- 25. Cho, K.; van Merrienboer, B.; Gulcehre, C.; Bahdanau, D.; Bougares, F.; Schwenk, H.; Bengio, Y. Learning Phrase Representations using RNN Encoder-Decoder for Statistical Machine Translation. *arXiv* **2014**, arXiv:1406.1078. [CrossRef]
- 26. Zaremba, W.; Sutskever, I.; Vinyals, O. Recurrent Neural Network Regularization. arXiv 2014, arXiv:1409.2329. [CrossRef]
- 27. Shazeer, N.; Mirhoseini, A.; Maziarz, K.; Davis, A.; Le, Q.; Hinton, G.; Dean, J. Outrageously Large Neural Networks: The Sparsely-Gated Mixture-of-Experts Layer. *arXiv* 2017, arXiv:1701.06538. [CrossRef]
- Wu, Y.; Schuster, M.; Chen, Z.; Le, Q.V.; Norouzi, M.; Macherey, W.; Krikun, M.; Cao, Y.; Gao, Q.; Macherey, K.; et al. Google's Neural Machine Translation System: Bridging the Gap between Human and Machine Translation. *arXiv* 2016, arXiv:1609.08144. [CrossRef]
- Wang, H.; Wu, Z.; Liu, Z.; Cai, H.; Zhu, L.; Gan, C.; Han, S. HAT: Hardware-Aware Transformers for Efficient Natural Language Processing. In Proceedings of the 58th Annual Meeting of the Association for Computational Linguistics, Online, 5–10 July 2020; Association for Computational Linguistics: Online, 2020; pp. 7675–7688.
- 30. Floridi, L.; Chiriatti, M. GPT-3: Its Nature, Scope, Limits, and Consequences. Minds Mach. 2020, 30, 681–694. [CrossRef]
- Dong, L.; Xu, S.; Xu, B. Speech-Transformer: A No-Recurrence Sequence-to-Sequence Model for Speech Recognition. In Proceedings of the 2018 IEEE International Conference on Acoustics, Speech and Signal Processing (ICASSP), Calgary, AB, Canada, 5–20 April 2018; IEEE: Calgary, AB, Canada, 2018; pp. 5884–5888.
- Devlin, J.; Chang, M.-W.; Lee, K.; Toutanova, K. BERT: Pre-training of Deep Bidirectional Transformers for Language Understanding. arXiv 2016, arXiv:1810.04805. [CrossRef]
- Yan, H.; Ma, X.; Pu, Z. Learning Dynamic and Hierarchical Traffic Spatiotemporal Features With Transformer. *IEEE Trans. Intell. Transport. Syst.* 2021, 1–14. [CrossRef]
- Cai, L.; Janowicz, K.; Mai, G.; Yan, B.; Zhu, R. Traffic transformer: Capturing the continuity and periodicity of time series for traffic forecasting. *Trans. GIS* 2020, 24, 736–755. [CrossRef]
- Woo, S.; Park, J.; Lee, J.-Y.; Kweon, I.S. CBAM: Convolutional Block Attention Module. In *Computer Vision—ECCV 2018*; Ferrari, V., Hebert, M., Sminchisescu, C., Weiss, Y., Eds.; Lecture Notes in Computer Science; Springer International Publishing: Cham, Switzerland, 2018; Volume 11211, pp. 3–19, ISBN 978-3-030-01233-5.
- Hou, Q.; Zhou, D.; Feng, J. Coordinate Attention for Efficient Mobile Network Design. In Proceedings of the 2021 IEEE/CVF Conference on Computer Vision and Pattern Recognition (CVPR), Nashville, TN, USA, 20–25 June 2021; IEEE: Nashville, TN, USA, 2021; pp. 13708–13717.
- 37. DeVries, T.; Taylor, G.W. Improved Regularization of Convolutional Neural Networks with Cutout. arXiv 2017, arXiv:1708.04552.
- Yun, S.; Han, D.; Chun, S.; Oh, S.J.; Yoo, Y.; Choe, J. CutMix: Regularization Strategy to Train Strong Classifiers With Localizable Features. In Proceedings of the 2019 IEEE/CVF International Conference on Computer Vision (ICCV), Seoul, Korea, 27 October–2 November 2019; IEEE: Seoul, Korea, 2019; pp. 6022–6031.
- Liang, T.; Bao, H.; Pan, W.; Pan, F. Traffic Sign Detection via Improved Sparse R-CNN for Autonomous Vehicles. J. Adv. Transp. 2022, 2022, 3825532. [CrossRef]
- 40. Geiger, A.; Lenz, P.; Stiller, C.; Urtasun, R. Vision meets robotics: The KITTI dataset. *Int. J. Robot. Res.* 2013, 32, 1231–1237. [CrossRef]
- Lin, T.-Y.; Maire, M.; Belongie, S.; Hays, J.; Perona, P.; Ramanan, D.; Dollár, P.; Zitnick, C.L. Microsoft COCO: Common Objects in Context. In *Computer Vision—ECCV 2014*; Fleet, D., Pajdla, T., Schiele, B., Tuytelaars, T., Eds.; Lecture Notes in Computer Science; Springer International Publishing: Cham, Switzerland, 2014; Volume 8693, pp. 740–755, ISBN 978-3-319-10601-4.
- 42. Chen, K.; Wang, J.; Pang, J.; Cao, Y.; Xiong, Y.; Li, X.; Sun, S.; Feng, W.; Liu, Z.; Xu, J.; et al. MMDetection: Open MMLab Detection Toolbox and Benchmark. *arXiv* **2019**, arXiv:1906.07155.
- 43. Loshchilov, I.; Hutter, F. Decoupled Weight Decay Regularization. arXiv 2019, arXiv:1711.05101.
- Krizhevsky, A.; Sutskever, I.; Hinton, G.E. ImageNet classification with deep convolutional neural networks. *Commun. ACM* 2017, 60, 84–90. [CrossRef]
- Glorot, X.; Bengio, Y. Understanding the difficulty of training deep feedforward neural networks. In Proceedings of the Thirteenth International Conference on Artificial Intelligence and Statistics, Sardinia, Italy, 13–15 May 2010; JMLR Workshop and Conference Proceedings; pp. 249–256.

- Lin, T.-Y.; Dollar, P.; Girshick, R.; He, K.; Hariharan, B.; Belongie, S. Feature Pyramid Networks for Object Detection. In Proceedings of the 2017 IEEE Conference on Computer Vision and Pattern Recognition (CVPR), Honolulu, HI, USA, 21–26 July 2017; IEEE: Honolulu, HI, USA, 2017; pp. 936–944.
- 47. Koonce, B. MobileNetV3. In *Convolutional Neural Networks with Swift for Tensorflow*; Apress: Berkeley, CA, USA, 2021; pp. 125–144, ISBN 978-1-4842-6167-5.
- He, K.; Zhang, X.; Ren, S.; Sun, J. Deep Residual Learning for Image Recognition. In Proceedings of the 2016 IEEE Conference on Computer Vision and Pattern Recognition (CVPR), Las Vegas, NV, USA, 27–30 June 2016; IEEE: Las Vegas, NV, USA, 2016; pp. 770–778.
- 49. Wang, X.; Yang, M.; Zhu, S.; Lin, Y. Regionlets for Generic Object Detection. *IEEE Trans. Pattern Anal. Mach. Intell.* 2015, 37, 2071–2084. [CrossRef]
- Chen, X.; Kundu, K.; Zhang, Z.; Ma, H.; Fidler, S.; Urtasun, R. Monocular 3D Object Detection for Autonomous Driving. In Proceedings of the 2016 IEEE Conference on Computer Vision and Pattern Recognition (CVPR), Las Vegas, NV, USA, 27–30 June 2016; IEEE: Las Vegas, NV, USA, 2016; pp. 2147–2156.
- Cai, Z.; Fan, Q.; Feris, R.S.; Vasconcelos, N. A Unified Multi-scale Deep Convolutional Neural Network for Fast Object Detection. In *Computer Vision—ECCV 2016*; Leibe, B., Matas, J., Sebe, N., Welling, M., Eds.; Lecture Notes in Computer Science; Springer International Publishing: Cham, Switzerland, 2016; Volume 9908, pp. 354–370, ISBN 978-3-319-46492-3.
- Liu, W.; Anguelov, D.; Erhan, D.; Szegedy, C.; Reed, S.; Fu, C.-Y.; Berg, A.C. SSD: Single Shot MultiBox Detector. In *Computer Vision—ECCV 2016*; Leibe, B., Matas, J., Sebe, N., Welling, M., Eds.; Lecture Notes in Computer Science; Springer International Publishing: Cham, Switzerland, 2016; Volume 9905, pp. 21–37, ISBN 978-3-319-46447-3.
- 53. Yi, J.; Wu, P.; Metaxas, D.N. ASSD: Attentive single shot multibox detector. *Comput. Vis. Image Underst.* 2019, 189, 102827. [CrossRef]
- Liu, S.; Huang, D.; Wang, Y. Receptive Field Block Net for Accurate and Fast Object Detection. In *Computer Vision—ECCV 2018*; Ferrari, V., Hebert, M., Sminchisescu, C., Weiss, Y., Eds.; Lecture Notes in Computer Science; Springer International Publishing: Cham, Switzerland, 2018; Volume 11215, pp. 404–419, ISBN 978-3-030-01251-9.