SCIENTIFIC REPORTS

Received: 04 April 2016 Accepted: 21 October 2016 Published: 14 November 2016

OPEN Effectiveness of advanced carbohydrate counting in type 1 diabetes mellitus: a systematic review and meta-analysis

Shimin Fu^{1,*}, Linjun Li^{2,*}, Shuhua Deng¹, Liping Zan¹ & Zhiping Liu¹

Potential benefits of carbohydrate counting for glycemic control in patients with type 1 diabetes mellitus (T1DM) remain inconclusive. Our aim is to systematically assess the efficacy of carbohydrate counting in patients with T1DM. We searched PubMed, Embase, Web of Science, Cochrane Library and the Chinese Biology Medicine (CBM) up to December 2015. Randomized controlled trials (RCTs) with at least 3 months follow-up that evaluated carbohydrate counting compared with usual or other diabetes dietary education in patients with T1DM were included. Overall meta-analysis identified a significant decrease in HbA_{1c} concentration with carbohydrate counting versus other diabetes diet method or usual diabetes dietary education (SMD: -0.35, 95%CI: -0.65 to -0.05, P = 0.023). Subgroup analysis restricted to trials which compared carbohydrate counting with usual diabetes dietary found a significant decrease in HbA_{1c} in carbohydrate counting group (SMD: -0.68, 95%CI: -0.98 to -0.38, P=0.000), and a similar result has emerged from six studies in adults (SMD: -0.40, 95%CI: -0.78 to -0.02, P = 0.037). Carbohydrate counting may confer positive impact on glucose control. Larger clinical trials are warranted to validate this positive impact.

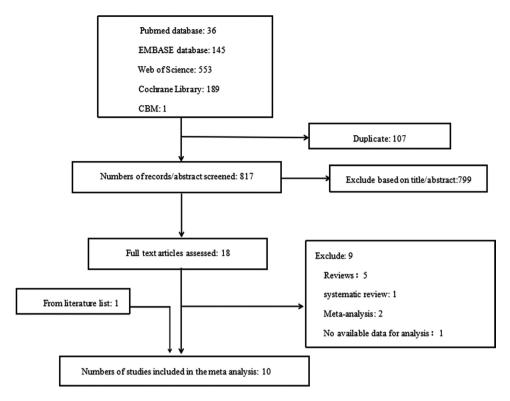
Type 1 diabetes mellitus (T1DM) is one of the most challenging medical disorders, and one of the key therapeutic goals to prevent or delay long-term diabetes complications in T1DM is the achievement and maintenance of near-normal glycemic control¹. Only insulin treatment is not enough to rely on, dietary adjustments also play an important role in the regulation of blood glucose. Carbohydrates are a major determinant of postprandial blood glucose. Carbohydrate counting is a meal planning approach used with clients who have diabetes that focuses on carbohydrate as the primary nutrient affecting postprandial glycemic response. Advanced carbohydrate counting allows adjustment of the prandial insulin dose for actual carbohydrate intake in T1DM patients on intensive insulin therapy. Therefore, by calculating the carbohydrate amounts in each meal, insulin doses required to preserve postprandial blood glucose within normal limits can be predicted^{2,3}. The current guidelines recommend that the algorithms for prandial insulin calculation take into account the carbohydrate amount of the meal⁴.

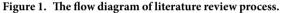
However, the efficacy of carbohydrate counting is not fully understood. At present, study to inquiry the effect of carbohydrate counting on T1DM patients is relatively little. Evidence from randomized controlled trials (RCTs) reported inconsistent results⁵⁻⁷. Previous systematic review⁸ or meta-analysis⁹ did not cite a clear conclusion. Furthermore, three recent trials¹⁰⁻¹² with adequate power have been published and involve new evidence. Therefore, we performed this meta-analysis to evaluate the efficiency of carbohydrate counting on glycemic control in people with T1DM.

Methods

Literature search. This study was conducted following the Cochrane Collaboration and the PRISMA (Preferred Reporting Items for Systematic Reviews and Meta-Analyses statement) statement^{13,14}. We identified relevant studies by searching the electronic databases in Pubmed, EMBASE, Cochrane Library, Web of Science and China Biology Medicine (CBM) for RCTs of carbohydrate counting from inception until December 2015.

¹Department of Endocrinology, The First Affiliated Hospital of Chongging Medical University, Chongging, China. ²Department of Cardiothoracic Intensive Care Unit, The First Affiliated Hospital of Chongging Medical University, Chongqing, China. *These authors contributed equally to this work. Correspondence and requests for materials should be addressed to Z.L. (email: nfmlzp@163.com)





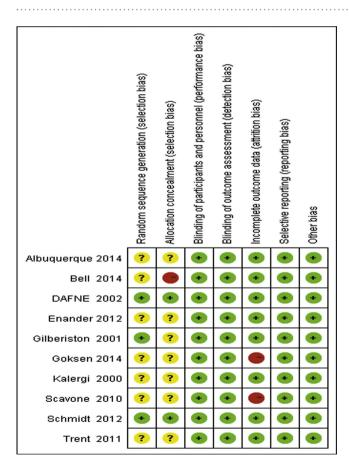


Figure 2. The result of risk of bias assessment: each risk of bias item for included studies (Green means low risk of bias, Yellow means unclear risk of bias, Red means high risk of bias).

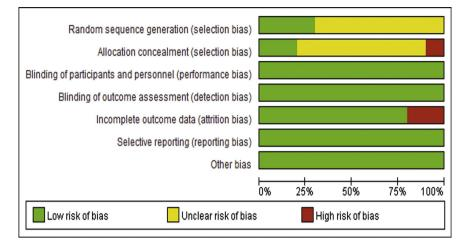
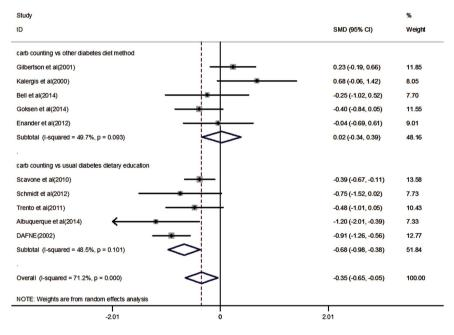
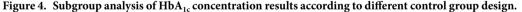


Figure 3. The result of risk of bias assessment: each risk of bias item showed as percentages across all included studies.





The search strategy included following terms: "carbohydrate counting", "Type 1 diabetes mellitus", "Glycated hemoglobin" and "HbA_{lc}" (an example of specific strategy is shown in Supplementary material: Table S1). We read titles and abstracts of retrieved records to eliminate studies those were clearly irrelevant, and read full text of all remaining articles to decide eligible studies. Those discrepancies were resolved by discussion and consensus. Reference lists of identified trials and review articles were also hand-screened to identify any other relevant studies.

Eligility criteria. Trials satisfying the following criteria were included: (1) design: randomised and quasi-randomised controlled clinical trials with at least 3 months' follow-up; (2) population: T1DM who had injected insulin a minimum of three months; (3) intervention: carbohydrate counting versus other diabetes diet method or usual diabetes dietary education; (4) data: adequate information provided to calculate the standard-ized mean difference (SMD) and the corresponding 95% confidence interval (CI). We did not use any language limitations. Pregnant women with T1DM also be included in this study.

Data extraction. Data was extracted and placed into a spreadsheet from each included study. The following information was collected: first author, year of publication, country of origin, number of patients, intervention,

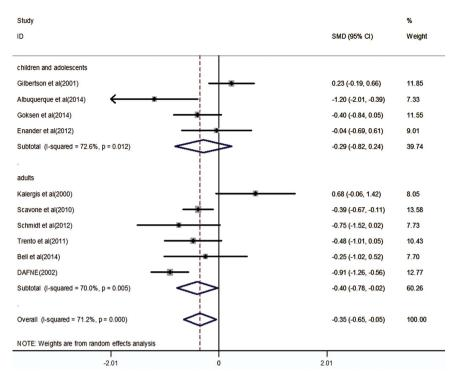


Figure 5. Subgroup analysis of $\rm HbA_{1c}$ concentration results according to different population.

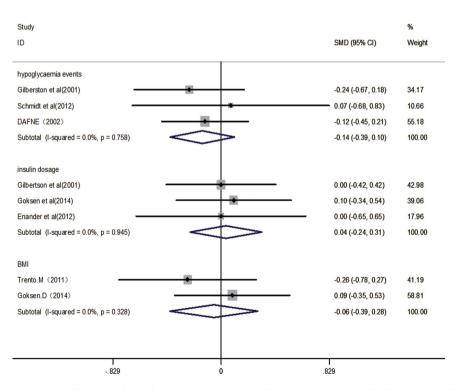


Figure 6. Effect of carbohydrate counting versus other diabetes diet method or usual diabetes dietary education for reducing hypoglycaemia events, insulin dosage and BMI.

control, outcomes data (glycosylated hemoglobin (HbA_{lc}) (%), hypoglycemia events, insulin dose and body mass index (BMI)) and follow up. We also contacted corresponding authors to verify extracted data and to request the missing data. The change in HbA_{lc} concentration was predefined primary outcome, and secondary outcomes were the change in hypoglycemia events, insulin dose and BMI.

Author/year	Country	Population	No. of patients	Intervention	Control	HbA _{lc} (%) (M±SD) intervention/Control	Hypoglycemia (M±SD)	Insulin dose (U/kg) (M±SD)	BMI (M±SD)	Follow up
Gilbertson et al. ⁵	Australia	Children	104; 38/49; 51/55	15 g CHO exchanges for each meal and snack	Low glycemic index diet	$\begin{array}{c} 8.60 \pm 1.40 \text{ to } 8.60 \pm 1.40 \\ 8.30 \pm 1.30 \text{ to } 8.00 \pm 1.00 \end{array}$	$7.30 \pm 5.70 \text{ to} 5.80 \pm 5.50 \ 6.90 \pm 6.20 \text{ to} \ 6.90 \pm 6.80$	$\begin{array}{c} 0.90 \pm 0.30 \text{ to} \\ 1.00 \pm 0.30 \ 1.00 \pm 0.30 \\ \text{to} \ 1.10 \pm 0.30 \end{array}$	_	12 months
Kalergis et al. ⁶	Canada	Adults	21; 15/21; 15/21	carbohydrate counting with qualitative adjustment of insulin for exercise and stress (1Uinte/10g ratio)	food exchanges with qualitative adjustment of insulin for exercise and stress	0.82±0.63 (mean — — —		_	3.5 months	
Scavone et al. ²⁴	Rome	Adults	256; 73/100; 156/156	Carbohydrates counting education (4- week), reassessed every 3 months	Usual care	$ \begin{array}{c} 7.80 \pm 1.30 \text{ to } 7.40 \pm 0.90 \\ 7.50 \pm 0.80 \text{ to } 7.50 \pm 1.10 \end{array} \qquad \qquad -$		_	_	9 months
Schmidt et al. ²³	Denmark	Adults	63; 43/54; 8/9	group diabetes education and carbohydrate counting education (1-h session, two 15-min telephone consultations,individual 1-h follow-up consultation)	group diabetes education (food recommendations, self-monitoring techniques, estimate insulin doses)	9.00 \pm 0.68 to 8.25 \pm 0.70 9.10 \pm 0.70 to 8.90 \pm 1.10	2.40 ± 1.20 to 1.89 ± 1.18 2.40 ± 1.30 to 1.80 ± 1.40	_	_	16 weeks
Trento et al. ²²	Italy	Adults	56; 27/27; 29/29	Carbohydrate counting programme (8-session) and usual group care	Usual diabetes education and group care	7.60 \pm 1.30 to 7.20 \pm 0.90 7.70 \pm 1.24 to 7.90 \pm 1.40	_	_	24.4 \pm 2.6 to 23.4 \pm 5.3 23.5 \pm 3.3 to 23.5 \pm 2.9	30 months
Bell et al. ¹¹	Australia	Adults	26; 13/13; 13/13	Group education and individual sessions (carbohydrate counting)	Group education and individual sessions (Food Insulin Index)	$\begin{array}{c} 8.60 \pm 0.90 \text{ to } 8.30 \pm 0.60 \\ 8.10 \pm 0.70 \text{ to } 8.00 \pm 0.90 \end{array}$	_	_	_	12 weeks
Albuquerque et al. ¹⁰	Brasil	adolescents	28; 14/14; 14/14	Nutritional counseling (carbohydrate counting)	Usual nutritional counseling	$\begin{array}{c} 10.59 \pm 3.43 \text{ to} \\ 8.39 \pm 2.28 \ 8.42 \pm 2.14 \text{ to} \\ 9.62 \pm 2.91 \end{array}$	_	_	_	4 months
Goksen et al. ⁷	Turkey	children and adolescents	110; 52/55; 32/55	carbcounting group education (2-week)	traditional exchange-based meal plan	$\begin{array}{c} 8.10 \pm 1.00 \text{ to } 7.87 \pm 1.38 \\ 8.43 \pm 1.52 \text{ to } 8.76 \pm 1.77 \end{array}$	_	$\begin{array}{c c} 0.92 \pm 0.29 \ to \\ 1.01 \pm 0.28 \ 0.96 \pm 0.36 \\ to \ 1.02 \pm 0.31 \end{array} \begin{array}{c} 19.61 \pm 3.22 \ to \\ 20.81 \pm 3.38 \ 20.89 \pm 3.31 \\ to \ 21.80 \pm 3.68 \end{array}$		2 years
DAFNE ²⁴	England	Adults	169; 68/84; 72/85	carbohydrate group education (5-day, adjust insulin to suit lifestyle)	Usual care	$ \begin{array}{ c c c c c c c c c c c c c c c c c c c$		_	6 months	
Enander et al. ¹²	Sweden	children and young people	45; 26/30; 14/15	dietary education in carbohydrate counting	dietary education in the traditional methodology (the plate exchange method)	7.43 \pm 0.83 to 7.69 \pm 1.00 7.70 \pm 1.00 to 8.00 \pm 1.00	_	$\begin{array}{c} 0.78 \pm 0.24 \text{ to} \\ 0.80 \pm 0.19 \ 0.81 \pm 0.22 \\ \text{to} \ 0.83 \pm 0.22 \end{array}$	_	12 months

Table 1. Characteristics of studies included in the systematic review and meta-analysis. HbA_{lc}: glycosylated Hemoglobin; M:mean; SD: standard deviation; BMI: body mass index; CHO: carbohydrates.

Risk of bias assessment. Risk of bias was assessed by using the Cochrane Collaboration's tool¹⁵. Each study was assessed and scored as "high", "low", or "unclear" risk of bias to the following criteria: random sequence generation; allocation concealment; blinding of participants and personnel; blinding of outcome assessment; incomplete outcome data; selective reporting; and other bias. Blinding of patients and clinicians was extremely difficult and generally not feasible in these trials, and we judged that the primary outcome was less prone to be influenced by lack of blinding. Therefore, studies with high risk of bias for any one or more key domains except blinding were considered as at high risk of bias; while studies with low risk of bias for all key domains except blinding were considered as at low risk of bias; otherwise they were considered as at unclear risk of bias.

Quality of evidence assessment. The quality of evidence for primary and secondary outcomes was assessed according to GRADE methodology for risk of bias, inconsistency, indirectness, imprecision, and publication bias; classified as high, moderate, low or very low. Summary tables were constructed by the GRADE system¹⁶⁻¹⁹ (GRADE version 3.6).

The literature search, data extraction, risk of bias assessment and evidence grade assessment were done independently by two authors (SF and LL) using a same approach. Disagreements were resolved by discussion among all authors.

Statistical analysis. Since all the observation indexes are continuous, and the measurement time of outcome is inconsistent in different studies, thus we pooled the SMD with corresponding 95% CI by using the random-effects model. Heterogeneity across studies was explored by using the I^2 statistic²⁰ (the $I^2 > 50\%$ indicated significant heterogeneity), and publication bias was assessed by using Begg's test and Egger's test (P < 0.05 was considered statistically significant for publication bias). Sensitivity analysis was conducted to investigate the stability and reliability of results.

Quality assessment							No of patients		Effect			
No of studies	Design	Risk of bias	Inconsistency	Indirectness	•	Other considerations	Carbohydrate counting	education	Relative (95% CI)	Absolute	Quality	Importance
HbA _{1c} (follow-up 3 to 30 months; measured with: Blood test; range of scores: 7–9; Better indicated by lower values)												
10	randomised trials	serious	serious	no serious indirectness	no serious imprecision	strong association	369	404	_	SMD 0.35 lower (0.65 lower to 0.05 lower)	⊕⊕⊕O MODERATE	CRITICAL
hypoglycaemic (follow-up 4 to 12 months; measured with: recall; range of scores: 4–6; Better indicated by lower values)												
3	randomised trials	no serious risk of bias	no serious inconsistency	no serious indirectness	serious	reporting bias strong association	149	131	_	SMD 0.14 lower (0.39 lower to 0.1 higher)	⊕⊕⊕O MODERATE	IMPORTANT
insulin c	lose (follow-u	p 12 to 24 1	months; measure	ed with: record	and calculatio	n; range of scores	: 4–6; Better ind	icated by lower val	ues)			
3	randomised trials	serious	no serious inconsistency	no serious indirectness	serious	reporting bias strong association	116	97	_	SMD 0.04 higher (0.24 lower to 0.31 higher)	⊕⊕OO LOW	IMPORTANT
BMI (follow-up mean 24 to 30 months; measured with: calculation; range of scores: 4–6; Better indicated by lower values)												
2	randomised trials	serious	no serious inconsistency	no serious indirectness	no serious imprecision	reporting bias strong association	79	61	_	SMD 0.06 lower (0.39 lower to 0.28 higher)	⊕⊕⊕O MODERATE	IMPORTANT

 Table 2. GRADE evidence profile for the effectiveness of advanced carbohydrate counting in type 1 diabetes mellitus.

Result

Trial selection and risk of bias assessment. The initial search found 924 articles. After removing duplicates and screening the titles and abstracts, 18 articles were selected for full-text review, and 10 articles^{5-7,10-12,21-24} met the inclusion criteria. While one of them was excluded due to lack of essential data, and we failed to get the raw data from original author²⁵. One more article²⁴ from reference lists of identified trials also met the inclusion criteria and was included in this study. Totally 10 articles were included in the meta-analysis, the literature review process was showed in Fig. 1. According to the Cochrane Collaboration's tool, two trials^{9,24} were categorized as at low risk of bias, five as at unclear^{5,6,10,12,21}, and three as at high risk of bias^{7,11,23}. All details of the risk of bias are supplied in Figs 2 and 3.

Characteristics of articles. These ten studies involving 773 participants were published from 2000 to 2014. Four studies^{5,7,10,12} enrolled children and adolescents, and the remaining six studies included adults^{6,11,21-24}. Among ten included studies, five compared the carbohydrate counting with other diabetes diet method^{5–7,11,12}, and the remaining five compared the carbohydrate counting with usual diabetes dietary education^{10,21-24}. All studies reported changes in HbA_{1c} concentration, four studies^{5,7,12,21} reported changes in daily insulin dosage, three studies^{5,22,24} reported changes in hypoglycemia event frequency and two studies^{7,21} reported changes in BMI. Detailed characteristics of eligible studies were provided in Table 1.

Primary outcome. The primary outcome is HbA_{1c} concentration. All studies totaling 773 participants provided data on HbA_{1c} concentration. Compared with other diabetes diet method or usual diabetes dietary education, carbohydrate counting significantly reduced HbA_{1c} concentration (SMD: -0.35, 95%CI: -0.65 to -0.05, P=0.023), with significant heterogeneity ($I^2=71.2\%$, P<0.001). The heterogeneity among these studies could be related to different population and control group.

Subgroup analysis and sensitivity analysis. We performed subgroup analysis according to population and control group. Results showed that compared with usual diabetes dietary education, carbohydrate counting significantly reduced HbA_{1c} concentration (SMD: -0.68, 95%CI: -0.98 to -0.38, P < 0.001), with no significant heterogeneity ($I^2 = 48.5\%$, P = 0.101). And a similar result has emerged from six studies in adults (SMD: -0.40, 95%CI: -0.78 to -0.02, P = 0.037), with significant heterogeneity ($I^2 = 70.0\%$, P = 0.005). All results of subgroup analyses are presented in Figs 4 and 5. And sensitivity analysis showed that present results possess superior reliability (Supplementary material: Figure S1).

Secondary outcomes. Secondary outcomes including the change in hypoglycemia events, insulin doses and BMI. There are four studies^{5,7,12,21} reported insulin doses, while the data one study reported was suspectable²¹, and we failed to obtain raw data from authors. Thus it was excluded and three studies were included in the meta-analysis. There are three studies^{5,22,24} reported hypoglycemia events and three reported BMI data^{7,21}, respectively. Compared with other diabetes diet method or usual diabetes dietary education, carbohydrate counting did not significantly reduce the hypoglycemia events (SMD: -0.14, 95%CI: -0.39 to 0.10, P = 0.254; $I^2 = 0.0\%$,

P = 0.758), insulin dosage (SMD: 0.04, 95%CI: -0.24 to 0.31, P = 0.788; $I^2 = 0.0\%$, P = 0.945) or BMI (SMD: -0.06, 95%CI: -0.39 to 0.28, P = 0.749; $I^2 = 0.0\%$, P = 0.328) (Fig. 6).

Strength of evidence and publication bias. The quality of evidences was evaluated by GRADE system. The level of evidence was at level B and moderate recommendation for HbA_{1c} concentration. All evidence profiles for the primary and secondary outcomes were provided in Table 2. For the meta-analysis of carbohydrate counting on HbA_{1c} concentration, no publication bias was observed by Begg's test and Egger's test (Begg's, P = 0.721; Egger's, P = 0.688) (Supplementary material: Figure S2).

Discussion

Main findings. This meta-analysis systematically reviewed the current available literature and found that (1) In general, compared with other diabetes diet method or usual diabetes dietary, carbohydrate counting significantly reduced HbA_{1c} concentration, evidence of this benefit was consistent in previous meta-analysis. While subgroup analysis restricted to trials which compared carbohydrate counting group. Comparing carbohydrate counting with other diabetes diet method found no significant decrease in HbA_{1c} concentration in carbohydrate counting group. Comparing carbohydrate counting with other dietary method is in fact examining the impact of carbohydrate counting plus education in a more general sense, thus the efficiency of carbohydrate counting on glycemic control might be exaggerated. (2) We found that carbohydrate counting significantly reduced HbA_{1c} concentration in adult group, while not in children and teenagers group. It may be because that adults are more likely to learn and apply carbohydrate counting.

Comparison with previous meta-analysis. In our study, the effect of carbohydrate counting reducing HbA_{1c} concentration is consistent with previous meta-analysis¹¹. While differences between our study and previous analysis should be noted. First, previous meta-analysis included seven trials totaling 703 participants. We included six of the seven trials, the other one was excluded due to lack of essential data, and we failed to get the raw data from authors. While we added four new trials, and we also added subgroup analysis according to the control group, got a more stable and reliable conclusion by eliminating interference factors. Our meta-analysis found that heterogeneity among trials mainly is from the design of different control group, rather than population. In addition, we evaluated the quality of evidence and the strength of recommendations. Therefore, our current meta-analysis was the latest and the most comprehensive one.

Guidance for clinical practice. First, our study found that carbohydrate counting has a positive effect on reducing HbA_{1c} concentration. This effect is stable and reliable, and carbohydrate counting should be recommended for the routine treatment of T1DM. Second, up to now, little attention was paid to the study of carbohydrate counting's effect on hypoglycemia events, insulin doses and BMI. The impact of carbohydrate counting on these aspects is a direction of future research. Finally, considering the dietary education in a more general sense may exaggerate the effect of carbohydrate counting, more clinical trials compared carbohydrate counting with dietary education in a more general sense are warranted to validate the positive impact of carbohydrate counting.

Limitations. Our study also has limitations. Though high quality of studies included in this meta-analysis, the sample sizes of these studies are small, and there is significant heterogeneity among studies, the reliability of results can be affected. More high quality trials with large samples are needed to confirm current results.

Conclusion

Our meta-analysis suggested that carbohydrate counting plays an important role in reducing HbA_{1c} concentration, and this positive impact still needs evaluation by high-quality randomly controlled experiments.

References

- The Diabetes Control and Complications Trial Research Group. The effect of intensive treatment of diabetes on the development and progression of long-term complication in insulin-dependent diabetes mellitus. N Engl J Med 329, 977–986 (1993).
- 2. Kawamura, T. The importance of carbohydrate counting in the treatment of children with diabetes. *Pediatr Diabetes* 8 (Suppl 6), 57–62 (2007).
- Sheard, N. F. et al. Dietary carbohydrate (amount and type) in the prevention and management of diabetes: a statement by the American diabetes association. Diabetes Care 27, 2266–2271 (2004).
- 4. American Diabetes Association (2013) Standards of medical care in diabet. Diabetes Care 36 (Suppl 1), S11-S66 (2013).
- Gilbertson, H. R. et al. The effect of flexible low glycemic index dietary advice versus measured carbohydrate exchange diets on glycemic control in children with type 1 diabetes. Diabetes care 1137–1143 (2001).
- Kalergis, M. et al. Optimizing insulin delivery: assessment of three strategies in intensive diabetes management. Diabetes, obesity & metabolism 2, 299–305 (2000).
- Goksen, D., Altinok, Y. A., Ozen, S., Demir, G. & Darcan, S. Effects of carbohydrate counting method on metabolic control in children with type 1 diabetes mellitus. JCRPE Journal of Clinical Research in Pediatric Endocrinology 74–78 (2014).
- Kirstine, J. B., Alan, W. B., Peter, P., Stephen, C. & Jennie, C. B. Efficacy of carbohydrate counting in type 1 diabetes: a systematic review and meta-analysis. *Lancet Diabetes Endocrinol* 2, 133–140 (2014).
- 9. Schmidt, S., Schelde, B. & Nørgaard, K. Effects of advanced carbohydrate counting in patients with Type 1 diabetes: a systematic review. *Diabet. Med* 31, 886–896 (2014).
- 10. de Albuquerque, I. Z. *et al.* Carbohydrate counting, nutritional status and metabolic profile of adolescents with type 1 diabetes mellitus. *Scientia Medica* **24(4)**, 21 (2014).
- 11. Bell, K. J., Barclay, A. W., Petocz, P., Colagiuri, S. & Brand-Miller, J. C. Efficacy of carbohydrate counting in type 1 diabetes: a systematic review and meta-analysis. *Lancet Diabetes Endocrinol* 2(2), 133–140 (2014).
- Enander, R., Gundevall, C., Strömgren, A., Chaplin, J. & Hanas, R. Carbohydrate counting with a bolus calculator improves postprandial blood glucose levels in children and adolescents with type 1 diabetes using insulin pumps. *Pediatric diabetes* 545–551 (2012).

- 13. Higgins, J. P. T. & Green, S. Cochrane handbook for systematic reviews of interventions version 5.1.0. The Cochrane Collaboration, Available from: http://www.cochrane.org/handbook (2011).
- 14. Moher, D., LIberti, A., Tetzlaff, J. & Altman, D. G. Preferred reporting items for systematic reviews and meta-analyses: the PRISMA statement. *BMJ* 339, b2535 (2009).
- 15. Higgins, J. P. et al. The Cochrane Collaboration's tool for assessing risk of bias in randomised trials. BMJ 343, d5928 (2011).
- 16. Swiglo, B. A., Murad, M. H., Schunemann, H. J., Kunz, R. & Vigersky, R. A. A case for clarity, consistency, helpfulness: state- of -theart clinical practice guidelines in endocrinology using the grading of recommendations, assessment, development, and evaluation system. J Clin Endocrinal Metab **93(3)**, 666–673 (2008).
- 17. Guyatt, G. H. et al. What is "quality of evidence" and why is it important to clinicians? BMJ 336(7651), 995–998 (2008).
- 18. Guyatt, G. H. *et al.* GRADE: an emerging consensus on rating quality of evidence and strength of recommendations. *BMJ* 336(7650), 924-926 (2008).
- 19. Guyatt, G. H. et al. Going from evidence to recommen dations. Bmj 336(7652), 1049-1051 (2008).
- Higgins, J. P., Thompson, S. G., Deeks, J. J. & Altman, D. G. Measuring inconsistency in meta-analyses. BMJ 327(7414), 557–560 (2003).
- Trento, M. et al. Carbohydrate counting improves coping ability and metabolic control in patients with type 1 diabetes managed by group care. J Endocrinol Invest. 34, 101–105 (2011).
- 22. Schmidt, S. *et al.* Use of an automated bolus calculator in MDI-treated type 1 diabetes: The BolusCal Study, a randomized controlled pilot study. *Diabetes Care* 35, 984–990 (2012).
- Scavone, G. et al. Effect of carbohydrate counting and medical nutritional therapy on glycemic control in Type 1 diabetic subjects: a pilot study. Diabet Med 27, 477–479 (2010).
- 24. DAFNE Study Group. Training in flexible, intensive insulin management to enable dietary freedom in people with type 1 diabetes: dose adjustment for normal eating (DAFNE) randomised controlled trial. *BMJ* **325**, 746 (2002).
- 25. Laurenzi, A. *et al.* Effects of carbohydrate counting on glucose control and quality of life over 24 weeks in adult patients with type 1 diabetes on continuous subcutaneous insulin infusion: a randomized, prospective clinical trial (GIOCAR). *Diabetes Care* 34, 823–827 (2011).

Acknowledgements

This study was supported by National Key Clinical Specialties Construction Program of China and The First Affiliated Hospital of Chongqing Medical University Nursing Research Fund (Fund Number: HLJJ2013-17). The funding source of the study was not part of the design of study, collection of information, analysis of data, nor preparation of this manuscript. We thank Dr Jinhui Tian for his statistical guidance, and also thank authors who contributed data of their studies.

Author Contributions

All authors' responsibilities were as follows: Z.L. designed the subject and revised the article. S.F., L.L. developed inclusion and exclusion criteria, developed and performed the search strategy, conducted the statistical analysis and wrote the article. S.D., L.Z. screened relevant literature, made decisions according to inclusion and exclusion criteria.

Additional Information

Supplementary information accompanies this paper at http://www.nature.com/srep

Competing financial interests: The authors declare no competing financial interests.

How to cite this article: Fu, S. *et al.* Effectiveness of advanced carbohydrate counting in type 1 diabetes mellitus: a systematic review and meta-analysis. *Sci. Rep.* **6**, 37067; doi: 10.1038/srep37067 (2016).

Publisher's note: Springer Nature remains neutral with regard to jurisdictional claims in published maps and institutional affiliations.

This work is licensed under a Creative Commons Attribution 4.0 International License. The images or other third party material in this article are included in the article's Creative Commons license, unless indicated otherwise in the credit line; if the material is not included under the Creative Commons license, users will need to obtain permission from the license holder to reproduce the material. To view a copy of this license, visit http://creativecommons.org/licenses/by/4.0/

© The Author(s) 2016