REVIEW PAPER

Association of statins use and mortality outcomes in prostate cancer patients who received androgen deprivation therapy: a systematic review and meta-analysis

Abdulmajeed Aydh^{1,2}, Reza Sari Motlagh^{1,3}, Mishari Alshyarba⁴, Keiichiro Mori^{1,5}, Satoshi Katayama^{1,6}, Nico Grossmann^{1,7}, Pawel Rajwa^{1,8}, Hadi Mostafai^{1,9}, Ekaterina Laukhtina^{1,10}, Benjamin Pradere¹, Fahad Quhal^{1,11}, Frederik König^{1,12}, Peter Nyirady¹³, Pierre I. Karakiewicz¹⁴, Martin Haydter¹⁵, Shahrokh F. Shariat^{1,10,16-21}

¹Department of Urology, Comprehensive Cancer Center, Medical University of Vienna, Vienna, Austria ²Department of Urology, King Faisal Medical City, Abha, Saudi Arabia ³Men's Health and Reproductive Health Research Center, Shahid Beheshti University of Medical Sciences, Tehran, Iran ⁴Department of Surgery, King Khalid University, Abha, Saudi Arabia ⁵Department of Urology, The Jikei University School of Medicine, Tokyo, Japan ⁶Department of Urology, Okayama University Graduate School of Medicine, Dentistry and Pharmaceutical Sciences, Okayama, Japan ⁷Department of Urology, University Hospital Zurich, Zurich, Switzerland ⁸Department of Urology, Medical University of Silesia, Zabrze, Poland ⁹Research Center for Evidence Based Medicine, Tabriz University of Medical Sciences, Tabriz, Iran ¹⁰Institute for Urology and Reproductive Health, Sechenov University, Moscow, Russia ¹¹Department of Urology, King Fahad Specialist Hospital, Dammam, Saudi Arabia ¹²Department of Urology, University Medical Center Hamburg-Eppendorf, Hamburg, Germany ¹³Department of Urology, Semmelweis University, Budapest, Hungary ¹⁴Cancer Prognostics and Health outcomes Unit, University of Montreal Health Center, Montreal, Canada ¹⁵Department of Urology, Landesklinikum Wiener Neustadt, Vienna, Austria ¹⁶Department of Urology, Weill Cornell Medical College, New York, USA ¹⁷Department of Urology, University of Texas Southwestern, Dallas, Texas, USA ¹⁸Department of Urology, Second Faculty of Medicine, Charles University, Prague, Czech Republic ¹⁹Karl Landsteiner Institute of Urology and Andrology, Vienna, Austria

²⁰Division of Urology, Department of Special Surgery, Jordan University Hospital, The University of Jordan, Amman, Jordan

²¹European Association of Urology Research Foundation, Arnhem, Netherlands

Citation: Aydh A, Motlagh RS, Alshyarba M, et al. Association of statins use and mortality outcomes in prostate cancer patients who received androgen deprivation therapy: a systematic review and meta-analysis. Cent European J Urol. 2021; 74: 484-490.

Article history

Submitted: Oct. 24, 2021 Accepted: Nov. 29, 2021 Published online: Dec. 6, 2021

Corresponding author

Shahrokh F. Shariat Medical University of Vienna Vienna General Hospital Department of Urology 18-20 Währinger Gürtel 1090 Vienna, Austria phone: +43 140 4002 6150 shahrokh.shariat@ meduniwien.ac.at **Introduction** While several recent studies investigated the influence of statins on survival outcomes in prostate cancer (PCa) patients on androgen deprivation therapy (ADT), definitive conclusions are still missing. The present systematic review and meta-analysis aimed to develop an overarching framework for the association of statins use and survival outcomes in PCa patients who receive ADT. **Material and methods** We conducted a systematic review and meta-analysis of the literature assessing

the survival outcomes for statin compared to non-statin users in PCa patients who received ADT. We searched PubMed and Web of Science for studies published before March 1, 2021. We used the random effect model in the presence of heterogeneity and the fixed-effects model in the absence of heterogeneity per the *l*² statistic. We did two meta-analyses; the primary meta-analysis was accomplished for articles reporting cancer-specific survival (CSS) as an outcome. A secondary meta-analysis was completed for articles reporting overall survival (OS) as an outcome.

Results Ten studies were eligible for inclusion. Nine studies included in the first meta-analysis comprising 136,285 patients showed no statistically significant difference in CSS (HR 0.77; 95% CI 0.49–1.21) between statin users and non-users in PCa patients who received ADT. In four studies included in the second meta-analysis comprising 95,032 patients, statin users had a significantly better OS compared to non-users (HR 0.67; 95% CI 0.62–0.73).

Conclusions Although the combination of statins and ADT in PCa patients significantly improves OS, it seems not to be through an effect on cancer-specific factors.

Key Words: nephron-sparing surgery \leftrightarrow training in robotic surgery \leftrightarrow robot-assisted partial nephrectomy \Leftrightarrow robot-assisted partial nephrectomy \Leftrightarrow learning curve in robotic surgery \Leftrightarrow vascular clamping

INTRODUCTION

Statins (i.e., 3-Hydroxy-3methyl-glutaryl-CoA reductase inhibitors) are commonly used for lowering cholesterol levels and reducing the risk of cardiovascular disease [1]. However, stating can also modify the cholesterol levels needed for signal transduction and affect prostate cancer (PCa) tumor cells [2]. Statins are thought to modulate and rogen receptor expression and activity, reducing PCa cell proliferation and inducing apoptosis [3, 4]. Stating may also reduce prostate-specific antigen (PSA) levels released by PCa tumor cells [5, 6]. Recently, there has been rising interest in investigating statins potential roles in preventing and treating PCa patients [7]. Indeed, cumulative evidence showed that statins might decrease the risk of PCa and delay the progression of the illness [8, 9, 10].

Androgen deprivation therapy (ADT) is the backbone treatment for men with advanced or metastatic PCa [11, 12, 13]. Despite significant efficacy, castration resistant PCa (CRPC) is the eventual outcome of all patients with long term ADT.

A series of recent studies investigate the influence of statin on survival outcomes in PCa patients who received ADT [10, 14–22]. A closer look at the literature reveals many gaps and shortcomings. Thereby, the present systematic review and meta-analysis aimed to develop an overarching framework for the association of statins use and survival outcomes in PCa patients who received ADT.

MATERIAL AND METHODS

In this meta-analysis, we followed the Meta-analyses of Observational Studies in Epidemiology (MOOSE) statement guidelines that propose a checklist of items that resemble randomized controlled trials checklist [23]. Furthermore, we used the preferred reporting items for systematic reviews and metaanalysis (PRISMA) to improve our systematic reviews and meta-analyses reporting [24].

Eligibility criteria

The question of this study was, "Do statin users have better survival outcomes compared to non-statin users in PCa patients who received ADT". We considered all studies covering our question eligible for our systematic review. We selected studies that perform quantitative synthesis according to the similarity in PICO elements to decrease the selection bias and heterogeneity. Our inclusion criteria were original studies that evaluated survival outcomes and reported an estimated risk effect [hazard ratio (HR), odds ratio (OR), relative risk (RR)] for both patient and control groups. Abstracts and animal studies were excluded. Consequently, according to the MOOSE guidelines, the more comparable original studies were included in the analyses. Moreover, we explore the heterogeneity of the population by identifying the source and origin of databases. We categorized studies according to overall survival (OS) and cancer-specific survival (CSS).

Information sources

We searched PubMed and Web of Science for studies published before March 1, 2021. The search queries used were "(Hydroxymethylglutaryl-CoA Reductase Inhibitors OR HMG-CoA Reductase Inhibitors OR statin OR statins OR atorvastatin OR bervastatin OR cerivastatin OR crilvastatin OR compactin OR dalv-

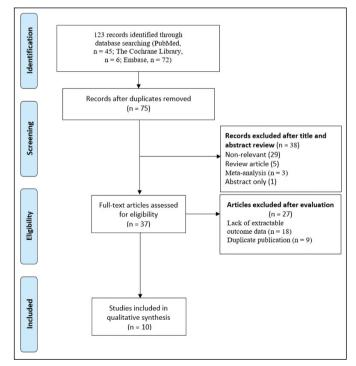


Figure 1. The selection process of the articles that assess survival outcomes for statin user in prostate cancer patients who received androgen deprivation therapy (ADT) compared to non-user.

astatin OR fluindostatin OR fluvastatin OR glenvastatin OR lovastatin OR mevastatin OR pitavastatin OR pravastatin OR rosuvastatin OR simvastatin OR tenivastatin) AND (prostate cancer OR prostate carcinoma OR prostatic cancer OR prostatic carcinoma)) AND (androgen deprivation therapy OR ADT)".

The search results were restricted to English language articles. Two reviewers screened titles and abstracts independently; any disagreement about the articles eligibility was resolved by Delphi consensus with the co-authors. A data extraction sheet was developed based on the Cochrane Consumers and the Communication Review Group's (http:// cccrg.cochrane.org/author-resources). We extracted the following data: first-author, type of article, year of publication, sample size, number of individuals on treatment, outcome, how the outcome was measured, type of effect statistic, effect statistic error measures and effect statistic P-value. We did not contact any authors for additional details because of no limitations in the data of the articles. We used a modified Newcastle-Ottawa Scale (NOS) criteria to evaluate the included articles quality [25]. We extracted outcomes (OS and CSS), hazard ratios (HR) and 95% confidence intervals (CI). Using Delphi consensus, we resolved all discrepancies about data extraction.

Statistical analysis

We used Forest plots to evaluate the multivariable HR. We summarized them to represent the relationship of our outcomes with statin usage. Multivariable adjusted or propensity score-matched analyses were used in the meta-analyses. The primary meta-analysis was accomplished for articles reporting CSS as an outcome. A secondary meta-analysis was completed for articles reporting OS as an outcome. Heterogeneity across the studies was assessed using p-values, Q and I2 statistics [26]. We used randomeffect meta-analysis when the heterogeneity was more than 50 percent. When there was no significant heterogeneity observed, the fixed-effect model was used. We used Funnel plots to detect the risk of publication bias. If the P-value was <0.05, we con-

Follow-up

5.7 years

52 months

7.75 years

8.4 years

Statin

users (n)

585

40,772

10,818

2,171

53,360

3,435

141

46

5179

506

Non-statin

users (n)

779

27.660

10,694

3,578

33,986

10,698

396

125

5179

2,428

Time of

statin use

Post

Pre

or Post

Pre

Pre

ADT following Hamilton et al. Retrospective Advanced 2020 1,364 OS/CSS primary Post 6.9 years [14] cohort PCa or salvage RT Retrospective 68,432 RT. RP Until death Kumar et al. [15] 2020 Stage I–IV PCa CSS Pre cohort (14, 975)and ADT or last follow-up Goldberg et al. Retrospective Healthy men 2020 ADT 21,512 CSS Pre 9.42 years [16] cohort at risk for PCa Locally Retrospective Wu et al. [22] 2019 5,749 advanced and OS/CSS ADT Post 3.6 vears cohort metastatic PCa Anderson-Carter Retrospective Until death 2018 87,346 Advanced PCa OS/CSS ADT Post et al. [17] cohort or end of study Localized [NO cases]. locally loentausta 14,424 Pre Retrospective 2018 advanced CSS RP ±ADT 9.5 years et al. [10] cohort (1, 335)or Post [T3-T4 all N1 cases]

and unknown)

Most

advanced PCa

Metastatic

PCa

PCa N/A

I ocalized

prostate

cancer

Diagnosis

Outcomes

Treatment

ADT

ADT

RT RP

and ADT

RT ± (ADT)

Sample

size (ADT)

573

171

10,358

(1, 253)

3,851

(2,580)

Table 1. Characteristics of the included studies

Type of study

Retrospective

cohort

Retrospective

cohort

Retrospective

cohort

Retrospective

cohort

2017

2015

2015

2014

Year

Study

Mikkelsen et al

Jung et al. [19]

Sun et al. [20]

Caon et al. [21]

[18]

ADT – androgen deprivation therapy; n – number of patients; N/A – not reported; PCa – prostate cancer; RT – radiotherapy; RP- radical prostatectomy; OS – overall survival; CSS – cancer-specific survival

OS

CSS

CSS

CSS

sidered the results to be significant. Data analyses were performed using Review Manager 5.4.

RESULTS

After initial screening, we found 123 articles available for assessment. The selection process for the systematic review is shown in Figure 1. Finally, we included 10 studies for the systematic review and meta-analysis according to our inclusion and exclusion criteria; the characteristics of the included studies presented in Table 1 [10, 14–22].

All included studies in our review were retrospective cohort studies. Out of 10 included, nine studies evaluated CSS and four assessed OS. According to the NOS, the included studies quality assessment is summarized in Table 2. The results showed that all included studies had a good quality.

Association of statins and cancer-specific survival

In the first meta-analysis, we included nine studies comprising 136,285 patients. We found no significant CSS difference between statin using PCa patients on ADT compared to PCa patients on ADT who did not use statins with an HR of 0.77 (95% CI 0.49–1.21) (Figure 2A). However, the nine studies included in the meta-analysis demonstrated high heterogeneity ($I^2 = 99\%$, p = 0.00001), so we used a random-effect model. The funnel plot was asymmetrical (Figure 2B).

Association of statins and overall survival

In the second meta-analysis, we included four studies comprising 95,032 patients. We found that statin using PCa patients on ADT had significantly better OS compared to PCa patients on ADT who did not

				Hazard Ratio	Hazard Ratio		
Study or Subgroup	log[Hazard Ratio]	SE	Weight	IV, Random, 95% CI	IV, Random, 95% CI		
Abhishek Kumar	0.7129	0.0362	11.5%	2.04 [1.90, 2.19]			
Anderson-Carter	-0.5729	0.0316	11.5%	0.56 [0.53, 0.60]	•		
Hamilton	-0.4366	0.1517	11.0%	0.65 [0.48, 0.87]			
Hanan Goldberg	0.021	0.131	11.2%	1.02 [0.79, 1.32]	+		
J. Caon	-0.342	0.1989	10.7%	0.71 [0.48, 1.05]			
Jung	-0.8916	0.2524	10.2%	0.41 [0.25, 0.67]			
Li-Min Sun	-0.4359	0.1211	11.2%	0.65 [0.51, 0.82]			
Roni M. Joentausta	-0.231	0.1179	11.2%	0.79 [0.63, 1.00]	-		
Wu	-0.2609	0.0562	11.5%	0.77 [0.69, 0.86]	•		
Total (95% CI)			100.0%	0.77 [0.49, 1.21]	•		
Heterogeneity: Tau ² =	0.46: Chi ² = 761.85.	df = 8 (P	< 0.0000	01); ² = 99%	to the t		
Test for overall effect:					0.01 0.1 1 Favours [Statin+ADT] Favours	10 100 s [ADT]	

Figure 2A. Forest plots with summary hazard ratios (all included study) for cancer-specific survival (CSS) of statin group vs non-statin (reference group) for prostate cancer patients who received ADT.

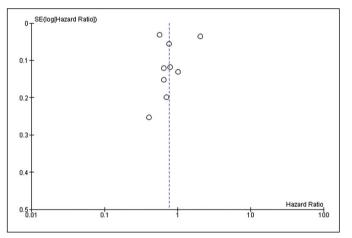


Figure 2B. Funnel plots of the cancer-specific survival (CSS) meta-analyses.

use statins with an HR of 0.67 (95% CI 0.62–0.73) (Figure 3A). The four studies included in the meta-analysis showed high heterogeneity ($I^2 = 57\%$, p = 0.07), so we used a random-effect model. The funnel plot was asymmetrical (Figure 3B).

Table 2. The Newcastle-Ottawa Scale for all studies in the quantitative synthesis

Study	Selection	Comparability	Outcome	Total
Hamilton, et al. 2020 [14]	****	**	***	9
Kumar, et al. 2020 [15]	****	**	**	8
Goldberg, et al. 2020 [16]	****	**	**	8
Wu, et al. 2019 [22]	****	**	***	9
Anderson-Carter, et al. 2018 [17]	****	**	**	8
Joentausta, et al. 2018 [10]	****	**	**	8
Mikkelsen, et al. 2017 [18]	****	**	**	8
Jung, et al. 2015 [19]	****	**	**	8
Sun, et al. 2015 [20]	****	**	*	7
Caon, et al. 2014 [21]	****	**	*	7

*According to Newcastle-Ottawa scale, stars were awarded for each quality item such that highest quality studies were awarded up to 9 stars

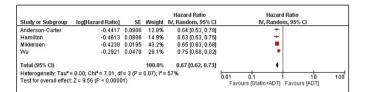


Figure 3A. Forest plots with summary hazard ratios (all included study) for overall survival (OS) of statin group vs non-statin (reference group) for prostate cancer patients who received androgen deprivation therapy (ADT).

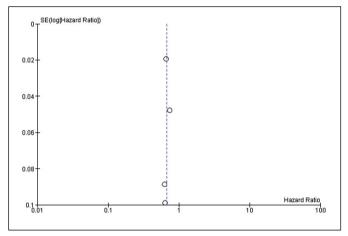


Figure 3B. Funnel plots of the overall survival (OS) metaanalyses.

DISCUSSION

According to the present systematic review and meta-analyses results, we found that using statins significantly improve OS of PCa patients on ADT. While CSS was also better in patients on statins, the association did not reach statistical significance.

It is not fully elucidated yet by which mechanism statins improve OS. It is surely a multifactorial effect of statins on the adverse events of ADT [27]. It has been confirmed that long-term ADT is related to cardiometabolic conditions such as diabetes mellitus, hyperinsulinemia, lipid metabolism disturbances, cardiovascular diseases and dementia [28, 29, 30]. Low testosterone levels secondary to ADT are associated with decreased higher triglycerides, density lipoprotein, and cholesterol levels [31, 32]. A lipid profile and metabolism possibly improved among PCa patients who receive ADT and on statins could explain the OS benefit in those patients compared to ADT PCa patients without statins. Four studies found that statins significantly improved CSS in patients who received ADT [14, 17, 19, 22]. The same phenomenon has also been shown in breast cancer patients [33]. Conversely, in our CSS meta-analysis, we could not confirm this CSS improvement statistically. This suggests that statins do not significantly impact the molecular PCa mechanism but rather impact the cardiovascular component which is assumed by ADT [5, 6].

There are different types of statins (hydrophilic and lipophilic) with distinct effects in PCa patients.

However, of included studies in the present metaanalysis, only three studies showed the results for different statin types. All three studies showed that hydrophilic statin (e.g., rosuvastatin, atorvastatin and pravastatin) were associated with better survival outcomes for PCa patients treated with ADT [16, 20, 22]. Prior studies primarily described results from patients who received lipophilic statin [34, 35]. Furthermore, the statin dosage and duration are other critical points to the efficacy of statin use as demonstrated in some studies [20, 36]. Few studies examined the duration and dose of statins [10, 20, 22]. The variances in the dose and duration of statins among included studies might justify the pooled study estimates heterogeneity. We believe that statin use dosage and duration are important confounding factors in the assessment of statin effect on survival outcomes of PCa patients who receive ADT.

The present study suffers from some limitations that should be acknowledged. The main limitation is that all included studies were of retrospective cohort design. Second, important potential confounding factors such as dosage and duration might result in heterogeneity. Finally, the effect of pre- or postdiagnostic statin use on survival outcomes is scarce.

CONCLUSIONS

Although the use of statins in PCa patients on ADT could significantly improve OS, statins seem not to improve CSS. Better management of ADT adverse and secondary effects in addition to better management of the general health of the elderly PCa population would help improve OS in these patients [37]. Better designed prospective studies are necessary to validate our results while controlling for all potential confounding factors.

CONFLICTS OF INTEREST

The authors declare no conflicts of interest.

References

- Baigent C, Blackwell L, Emberson J, et al. Efficacy and safety of more intensive lowering of LDL cholesterol: a metaanalysis of data from 170,000 participants in 26 randomised trials. Lancet. 2010; 376: 1670-1681.
- Hamilton RJ, Goldberg KC, Platz EA, Freedland SJ. The influence of statin medications on prostate-specific antigen levels. J Natl Cancer Inst. 2008; 100: 1511-1518.
- Yang L, Egger M, Plattner R, Klocker H, Eder IE. Lovastatin causes diminished PSA secretion by inhibiting AR expression and function in LNCaP prostate cancer cells. Urology. 2011; 77: 1508.e1-7.
- Yokomizo A, Shiota M, Kashiwagi E, et al. Statins reduce the androgen sensitivity and cell proliferation by decreasing the androgen receptor protein in prostate cancer cells. Prostate. 2011; 71: 298-304.
- Chang SL, Harshman LC, Presti JC, Jr. Impact of common medications on serum total prostate-specific antigen levels: analysis of the National Health and Nutrition Examination Survey. J Clin Oncol. 2010; 28: 3951-3957.
- Mener DJ, Cambio A, Stoddard DG, Martin BA, Palapattu GS. The impact of HMG-CoA reductase therapy on serum PSA. Prostate. 2010; 70: 608-615.
- Rieken M, Kluth LA, Xylinas E, et al. Impact of statin use on biochemical recurrence in patients treated with radical prostatectomy. Prostate Cancer Prostatic Dis. 2013; 16: 367-371.
- Van Rompay MI, Solomon KR, Nickel JC, Ranganathan G, Kantoff PW, McKinlay JB. Prostate cancer incidence and mortality among men using statins and non-statin lipid-lowering medications. Eur J Cancer. 2019; 112: 118-126.
- Ho W, Choo DW, Wu YJ, Chan TF, Lin ZF. Statin Use and the Risk of Prostate Cancer in Ischemic Heart Disease Patients in Taiwan. Clinical Pharmacol Ther. 2019; 106: 458-466.
- Joentausta RM, Rannikko A, Murtola TJ. Prostate cancer survival among statin users after prostatectomy in a Finnish nationwide cohort. Prostate. 2019; 79: 583-591.
- 11. Abufaraj M, Iwata T, Kimura S, et al. Differential Impact of Gonadotropin-

releasing Hormone Antagonist Versus Agonist on Clinical Safety and Oncologic Outcomes on Patients with Metastatic Prostate Cancer: A Meta-analysis of Randomized Controlled Trials. Eur Urol. 2021; 79: 44-53.

- Lughezzani G, Briganti A, Karakiewicz PI, et al. Predictive and prognostic models in radical prostatectomy candidates: a critical analysis of the literature. Eur Urol. 2010; 58: 687-700.
- Kluth LA, Shariat SF, Kratzik C, et al. The hyp othalamic-pituitary-gonadal axis and prostate cancer: implications for androgen deprivation therapy. World J Urol. 2014; 32: 669-676.
- Hamilton RJ, Ding K, Crook JM, et al. The Association Between Statin Use and Outcomes in Patients Initiating Androgen Deprivation Therapy. Eur Urol. 2021; 79: 446-452.
- Kumar A, Riviere P, Luterstein E, et al. Associations among statins, preventive care, and prostate cancer mortality. Prostate Cancer Prostatic Dis. 2020; 23: 475-485.
- Goldberg H, Mohsin FK, Saskin R, et al. The Suggested Unique Association Between the Various Statin Subgroups and Prostate Cancer. Eur Urol Focus. 2021; 7: 537-545.
- Anderson-Carter I, Posielski N, Liou JI, et al. The impact of statins in combination with androgen deprivation therapyin patients with advanced prostate cancer: A large observational study. Urol Oncol. 2019; 37: 130-137.
- Mikkelsen MK, Thomsen FB, Berg KD, et al. Associations between statin use and progression in men with prostate cancer treated with primary androgen deprivation therapy. Scand J Urol. 2017; 51: 464-469.
- Jung J, Lee C, Lee C, et al. Effects of statin use on the response duration to androgen deprivation therapy in metastatic prostate cancer. Korean J Urol. 2015; 56: 630-636.
- Sun LM, Lin MC, Lin CL, et al. Statin Use Reduces Prostate Cancer All-Cause Mortality: A Nationwide Population-Based Cohort Study. Medicine. 2015; 94: e1644.
- 21. Caon J, Paquette M, Hamm J, Pickles T. Does Statin or ASA Affect Survival When Prostate Cancer Is Treated with External

Beam Radiation Therapy? Prostate Cancer. 2014; 2014: 184297.

- 22. Wu SY, Fang SC, Shih HJ, Wen YC, Shao YJ. Mortality associated with statins in men with advanced prostate cancer treated with androgen deprivation therapy. Eur J Cancer. 2019; 112: 109-117.
- Stroup DF, Berlin JA, Morton SC, et al. Meta-analysis of observational studies in epidemiology: a proposal for reporting. Meta-analysis Of Observational Studies in Epidemiology (MOOSE) group. Jama. 2000; 283: 2008-2012.
- Moher D, Liberati A, Tetzlaff J, Altman DG, PRISMA Group. Preferred Reporting Items for Systematic Reviews and Meta-Analyses: The PRISMA Statement. PLoS Med. 2009; 6: e1000097.
- Stang A. Critical evaluation of the Newcastle-Ottawa scale for the assessment of the quality of nonrandomized studies in meta-analyses. Eur J Epidemiol. 2010; 25: 603-605.
- Higgins JP, Thompson SG, Deeks JJ, Altman DG. Measuring inconsistency in meta-analyses. BMJ. 2003; 327: 557-560.
- Mostafaei H, Mori K, Hajebrahimi S, Abufaraj M, Karakiewicz PI, Shariat SF. Association of erectile dysfunction and cardiovascular disease: an umbrella review of systematic reviews and metaanalyses. BJU Int. 2021; 128: 3-11.
- Sharifi N, Gulley JL, Dahut WLJJ. Androgen deprivation therapy for prostate cancer. 2005; 294: 238-144.
- 29. Alibhai SM, Gogov S, Allibhai Z. Longterm side effects of androgen deprivation therapy in men with non-metastatic prostate cancer: a systematic literature review. Crit Rev Oncol Hematol. 2006; 60: 201-215.
- Sari Motlagh R, Quhal F, Mori K, et al. The Risk of New Onset Dementia and/or Alzheimer Disease among Patients with Prostate Cancer Treated with Androgen Deprivation Therapy: A Systematic Review and Meta-Analysis. J Urol. 2021; 205: 60-67.
- Haffner SM, Mykkänen L, Valdez RA, Katz. Metabolism. Relationship of sex hormones to lipids and lipoproteins in nondiabetic men. J Clin Endocrinol Metab. 1993; 77: 1610-1615.

- Hromadová M, Háčik T, Malatinský E, Riečanský IJH, research m. Alterations of lipid metabolism in men with hypotestosteronemia. Horm Metab Res. 1991; 23: 392-364.
- 33. Mafuvadze B, Liang Y, Hyder SM. Cholesterol synthesis inhibitor RO 48-8071 suppresses transcriptional activity of human estrogen and androgen receptor. Oncol Rep. 2014; 32: 1727-1733.
- 34. Gazzerro P, Proto MC, Gangemi G, et al. Pharmacological actions of statins: a critical appraisal in the management of cancer. Pharmacol Rev. 2012; 64: 102-146.
- Jespersen CG, Nørgaard M, Friis S, Skriver C, Borre M. Statin use and risk of prostate cancer: a Danish populationbased case-control study, 1997-2010. Cancer Epidemiol. 2014; 38: 42-47.
- 36. Yu O, Eberg M, Benayoun S, et al. Use of statins and the risk of death in patients with prostate cancer. J Clin Oncol. 2014; 32: 5-11.
- 37. Walz J, Gallina A, Perrotte P, et al. Clinicians are poor raters of lifeexpectancy before radical prostatectomy or definitive radiotherapy for localized prostate cancer. BJU Int. 2007; 100: 1254-1258. ■