

ORIGINAL RESEARCH

Possible association between haplotypes of the *FKBP5* gene and suicidal bipolar disorder, but not with melancholic depression and psychotic features, in the course of bipolar disorder

Anna Leszczyńska-Rodziewicz¹ Aleksandra Szczepankiewicz² Beata Narożna² Maria Skibińska¹ Joanna Pawlak¹ Monika Dmitrzak-Węglarz¹ Joanna Hauser¹

Psychiatric Genetics Unit, ²Laboratory of Molecular and Cell Biology, Department of Pulmonology, Pediatric Allergy and Clinical Immunology, Poznań University of Medical Sciences, Poznań, Poland **Abstract:** We aimed to analyzed the association between polymorphisms of the FKBP5 (FK506 binding protein 5) gene and subtypes of bipolar disorder. In the study, we included 195 bipolar disorder patients with psychotic features, 129 bipolar patients with melancholic depression, and 156 bipolar patients with a history of suicidal attempts. We found weak association between the haplotypes of the FKBP5 gene and bipolar patients with suicidal attempts. We did not find an association between polymorphisms of the FKBP5 gene and bipolar disorder with psychotic features, nor with bipolar disorder with melancholic depression. Limitations of our study are the absence of data about previous trauma exposure and the small sample size of patients, which of course can lead to false-positive results, so further validation and replication of the present findings are still needed.

Keywords: *FKBP5* gene, bipolar disorder, melancholic depression, psychotic features, suicide attempts

Introduction

Bipolar disorder is thought to originate from the interactions between susceptibility genes and adverse environmental stresses. The hypothalamus–pituitary–adrenal (HPA) axis is a major system involved in stress response, and its dysregulation is an important element in the pathogenesis of affective disorders. A dysregulation of the stress hormone is one of the most potent biological findings in stress-related disorders, including depression, especially melancholic depression. Stress is also seen as one of the factors predisposing both to occurrence of psychotic features and suicidal attempts.

HPA-axis reactivity is regulated by negative-feedback mechanisms induced by mineralocorticoid and glucocorticoid receptors. The activity of the glucocorticoid receptor (GR) is regulated by the *FKBP5* (*FK506 binding protein 5*) gene.² The binding of *FKBP5* to the GR complex decreases the affinity of cortisol binding, followed by a deficient receptor nuclear translocation, and therefore reduces GR sensitivity.³ GR activation elicits expression of *FKBP5* messenger ribonucleic acid and protein and this yield to ultrashort feedback loop, affecting GR sensitivity.⁴ Alterations in the HPA axis in response to stress may be associated with functional polymorphisms in genes encoding those receptors.^{5,6} Menke et al⁴ suggested that depressed patients carrying the *FKBP5* rs1360780 allele T exhibit significant GR resistance compared with healthy controls. The results obtained by Menke et al⁴ were measured by a

Correspondence: Anna Leszczyńska-Rodziewicz Psychiatric Genetics Unit, Poznań University of Medical Sciences, 27/33 Szpitalna Street, Poznań 60-572, Poland Tel +48 61 849 1311 Fax +48 61 848 0111 Email alrodziewicz@ump.edu.pl dexamethasone-suppression test, which caused (only in depressed patients) suppression of adrenocorticotropic hormone and plasma cortisol concentrations.⁴

Zimmermann et al showed that there is association between the genotypes of the *FKBP5* gene, trauma, and onset of depression. Other single-nucleotide polymorphisms (SNPs) of the *FKBP5* gene – rs4713916, rs1360780, and rs3800373 – are associated with the deficient normalization of stress-induced cortisol secretion in healthy humans after psychosocial stress. 8,9

In regard to suicide, *FKBP5* gene expression was reduced in the amygdala of suicide victims,³ and analysis of haplotypes of the *FKBP5* gene in suicidal patients showed an association in previous studies.^{10,11}

We hypothesized that genetic variation in the *FKBP5* gene might be one of the factors influencing dysfunction of the HPA axis and altering the risk as well as the course of bipolar disorder and it subtypes. As there have been few studies performed so far on depressive disorder and suicidal patients, and none to our knowledge on bipolar patients having psychotic features nor with melancholic depression in the course of bipolar disorder, we aimed to analyze the eight polymorphisms in relation to the subtypes of bipolar disorder.

Methods

Patients

The study was performed on a group of 528 bipolar patients, among which 195 had a history of psychotic features, 129 had a history of melancholic depression, and 156 had a history of suicide attempts. Patients were recruited from inpatients of the Department of Adult Psychiatry, Poznań University of Medical Sciences, living in the Wielkopolska region of Poland. This region is considered ethnically homogeneous. 12 The mean age of onset was 31.6 years, standard deviation (SD) 11.5, overall mean number of episodes was eleven, and among those depressive episodes six and manic episodes five. The mean age of patients was 44.36 years, SD 13.9. Consensus lifetime diagnosis by at least two experienced psychiatrists was made for each patient. The phenotyping of patients was based on medical records, family history, and clinical interviews according to Diagnostic and Statistical Manual of Mental Disorders (DSM-IV) criteria using the Structured Clinical Interview for DSM Disorders.¹³

Control group

The control group consisted of 742 subjects. Control subjects were recruited from the group of healthy volunteers, blood donors, and hospital staff and students of the University of Medical Sciences in Poznań and the Clinical

Neuropsychology Unit, Collegium Medicum Bydgoszcz. Only 40% of the control group were psychiatrically screened, which is the main limitation of this paper. The mean age was 37.7 years, SD 12.5. After complete description of the study, written informed consent was obtained. The study was performed in compliance with the Declaration of Helsinki and was approved by the local bioethics committee.

Genotyping

Deoxyribonucleic acid (DNA) was extracted using the salting-out method. ¹⁴ The list of SNPs analyzed and the ID numbers of TaqMan assays are shown in Table 1. SNP selection included the following criteria: high frequency (minor allele frequency [MAF] >0.05; the MAF for our group [shown in Table 2] was the same as in the Caucasian population [CEU population from HapMap] shown in Pub Med), indication as tag SNP in HapMap, or previously reported associations for psychiatric disorders (both positive and negative findings). SNPs chosen covered noncoding regions (introns, untranslated regions) possible to affect gene regulation. The eight polymorphisms were genotyped with TaqMan Genotyping Master Mix and TaqMan SNP genotyping assays (Life Technologies, Carlsbad, CA, USA).

All the assays were validated and predesigned. Reaction components and amplification parameters were based on manufacturer's instructions. The ABI Prism® 7900HT (Life Technologies) sequence-detection system was used for amplification for TaqMan SNP genotyping assay plates. SDS version 2.1 (Life Technologies) software was used for data acquisition and analysis. The same software was used for the allelic discrimination-analysis module.

Plate genomic control DNA samples and nontemplate controls (water) were included for each reaction. The TaqMan SNP genotyping assay was controlled (25% of randomly chosen samples from both groups) to check for genotyping accuracy. Identical genotypes were identified in all repeated samples. The diagnosis of the subjects during genotyping was not known.

Table I FKBP5 gene polymorphism description

SNP	Substitution	Location	Method	Assay ID
rs1360780	C/T	Intron 9	TaqMan	C8852038_10
rs755658	C/T	Intron 3	TaqMan	C594063_20
rs9470080	C/T	Intron 10	TaqMan	C92160_10
rs4713916	A/G	Intron 10	TaqMan	C1979246_10
rs7748266	C/T	Intron 8	TaqMan	C29802748_10
rs9296158	A/G	Intron 6	TaqMan	C1256775_10
rs9394309	A/G	Intron 10	TaqMan	C1256794_20
rs3800373	A/C	3' UTR	TaqMan	C27489960_10

Abbreviations: SNP, single-nucleotide polymorphism; FKBP5, FK506 binding protein 5; UTR, untranslated region.

Statistical analysis

To test for differences in genotypic and allelic distribution, the two-tailed Pearson χ^2 test and Fisher's exact test were used. Chi-square was used for 3×2 contingency tables to compare genotypes (three different) between cases and controls. Fisher's exact test was used for 2×2 contingency tables to compare allele frequencies between cases and controls. Two-tailed power analysis was also performed, using Statistica version 8.0 (StatSoft, Tulsa, OK, USA). A demo of the InStat 3 (GraphPad Software, La Jolla, CA, USA) program was used to calculate odds ratios. Linkage disequilibrium between polymorphisms of the FKBP5 gene was examined by pair-wise comparisons of r2 and D' using Haploview version 4.1 (Broad Institute, Cambridge, MA, USA). 15 The same software was used to haplotype construction using an expectation-maximization algorithm. Correction for multiple testing was performed for multiple comparisons: in haplotype analysis using 10,000 permutations implemented in the Haploview software. Quanto version 1.2.3 with odds-ratio values between 1.1 and 1.4 for two-sided associations was used for power calculations.

Results

Hardy-Weinberg equilibrium analysis

All the analyzed SNPs were in Hardy–Weinberg equilibrium concordance for the controls. The only SNP of the *FKBP5* gene that was not in concordance with the Hardy–Weinberg law (results shown in Table 2) was rs7748266 in the group of patients with psychotic features (*P*=0.03), as SNPs in Hardy–Weinberg disequilibrium are less powerful and do not tend to increase false-positive results. ¹⁶ We did not exclude this SNP from the study.

Genotyping and allele frequencies

In Table 2, check markers (showing if this marker, eg, SNP, is valid for such analysis as success rate) for subtypes of BP for the FKBP5 gene are shown. The success rates for genotyping were between 96.03% 98.97%, and for all the polymorphisms, genotyping error rates were <1%.

Genetic association analysis

We found association with haplotypes CCATTGT (P=0.0123) and CCACTAT (P=0.0235) in bipolar patients with suicidal attempts, but not in bipolar patients with

Table 2 Check markers for subtypes of BP for FKBP5 gene

Number	SNP	Pos chromos	ObsHET	PredHET	HWE	% zgenotyp	MAF	Alleles
Check mark	Check markers melancholic							
1	rs3800373	35650454	0.366	0.366	1.0	99.2	0.241	A:C
2	rs755658	35657648	0.168	0.168	1.0	95.4	0.092	C:T
3	rs9296158	35675060	0.365	0.373	0.5832	98.3	0.248	G:A
4	rs7748266	35700722	0.213	0.226	0.1241	97.3	0.13	C:T
5	rsl360780	35715549	0.365	0.374	0.4929	97.4	0.249	C:T
6	rs9394309	35729759	0.376	0.387	0.4897	96.4	0.262	A:G
7	rs9470080	35754413	0.399	0.4	0.9398	98.9	0.277	C:T
8	rs4713916	35777961	0.37	0.379	0.5371	98.2	0.254	G:A
Check marl	kers psychotic							
1	rs3800373	35650454	0.367	0.37	0.879	98.9	0.245	A:C
2	rs755658	35657648	0.168	0.167	1.0	95.4	0.092	C:T
3	rs9296158	35675060	0.364	0.377	0.3189	98.3	0.252	G:A
4	rs7748266	35700722	0.222	0.24	0.0375	97.1	0.139	C:T
5	rsl360780	35715549	0.369	0.38	0.4012	97.2	0.255	C:T
6	rs9394309	35729759	0.391	0.396	0.7577	96.2	0.272	A:G
7	rs9470080	35754413	0.408	0.408	1.0	98.7	0.285	C:T
8	rs4713916	35777961	0.393	0.387	0.7322	98.1	0.262	G:A
Check mark	Check markers suicide							
1	rs3800373	35650454	0.365	0.36	0.7891	98.9	0.235	A:C
2	rs755658	35657648	0.166	0.164	0.9119	95.6	0.09	C:T
3	rs9296158	35675060	0.363	0.369	0.635	98.4	0.244	G:A
4	rs7748266	35700722	0.208	0.223	0.0643	97.2	0.128	C:T
5	rsl360780	35715549	0.365	0.373	0.5708	97.3	0.248	C:T
6	rs9394309	35729759	0.377	0.385	0.5996	96.8	0.26	A:G
7	rs9470080	35754413	0.401	0.399	0.9346	99.0	0.275	C:T
8	rs4713916	35777961	0.372	0.376	0.8302	98.3	0.251	G:A

Abbreviations: FKBP5, FK506 binding protein 5; SNP, single-nucleotide polymorphism; BP, bipolar disorder; ObsHET, observed heterozygous; PredHET, predicted heterozygous; MAF, minor allele frequency; HWE, Hardy—Weinberg equilibrium; Pos chromos, chromosomal position; zgenotyp, % genotyped (=success rate or call rate).

melancholic depression and not with bipolar patients with psychotic features (shown in Table 3 and Figures 1–3). We did not find any associations with genotypes (data not shown) nor with alleles (shown in Table 4) for the studied polymorphisms.

Discussion

In our study, we found association between haplotypes of the FKBP5 gene in bipolar patients with suicidal behavior. Since the power for the studied SNPs for our population of bipolar patients was rather low (20%), we assumed that it would be even lower for the subtypes, and due to the small sample we would consider this association as pretty weak. Notwithstanding, our results are in line with previously published associations between haplotypes of the FKBP5 gene and suicide victims without a history of mental illness at the moment of death.3,11 There have also been studies showing associations between polymorphisms of the FKBP5 gene and suicidal behavior in depressed antidepressant-nonresponding adolescents¹⁷ and childhood trauma victims. 10 Zimmerman et al reported that interaction between the FKBP5 genotype and trauma is involved in the onset of depression.7 Association between the rs1360780 and rs3800373 polymorphisms of the FKBP5 gene and suicide attempts in Japanese and European populations have been reported. 11,17

Table 3 Haplotypes of FKBP5 gene and subtypes of BP disorder

Haplotype	Freq	Case: control	Chi-square	<i>P</i> -value				
		frequencies						
Association-	haplotype	es melancholic						
ACGCCAC	0.718	0.719, 0.718	0.001	0.9809				
CCATTGT	0.117	0.094, 0.121	1.484	0.2232				
CTACTGT	0.087	0.100, 0.085	0.624	0.4294				
ACGCCGT	0.029	0.031, 0.029	0.038	0.8449				
CCACTAT	0.016	0.027, 0.014	2.263	0.1325				
CCACTGT	0.012	0.020, 0.011	1.466	0.2261				
Association-	Association-haplotypes psychotic							
ACGCCAC	0.710	0.679, 0.718	2.193	0.1387				
CCATTGT	0.122	0.130, 0.121	0.24	0.6239				
CTACTGT	0.087	0.095, 0.085	0.383	0.5362				
ACGCCGT	0.031	0.038, 0.029	0.926	0.336				
CCACTAT	0.016	0.022, 0.014	1.156	0.2822				
Association-	Association-haplotypes suicide							
ACGCCAC	0.721	0.736, 0.718	0.429	0.5124				
CCATTGT	0.112	0.071, 0.121	6.261	0.0123*				
CTACTGT	0.085	0.083, 0.085	0.019	0.8906				
ACGCCGT	0.029	0.030, 0.029	0.009	0.9265				
CCACTAT	0.018	0.033, 0.014	5.13	0.0235*				
CCACTGT	0.013	0.023, 0.011	2.906	0.0883				
ACATTGT	0.010	0.016, 0.009	1.166	0.2802				

Note: *Indicates association

Abbreviations: FKBP5, FK506 binding protein 5; BP, bipolar disorder; Freq, frequency.

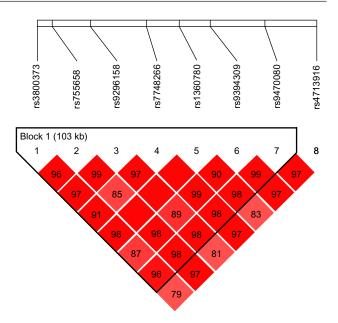


Figure 1 Relative positions and LD estimates between FKBP5 polymorphisms in the analyzed population-patients with melancholic depression.

Note: Colored squares correspond to D' values with numerical estimates given within the squares.

Associations between variants of the FKBP5 gene and major depression, bipolar disorder, posttraumatic stress disorder, response to antidepressants, and increased recurrence of depression were also found. 18-21 There have also been studies showing no associations between polymorphisms of the FKBP5 gene and depression.²² In the study performed by our group on the same SNPs of the FKBP5 gene, as in this study, association with major depressive disorder but

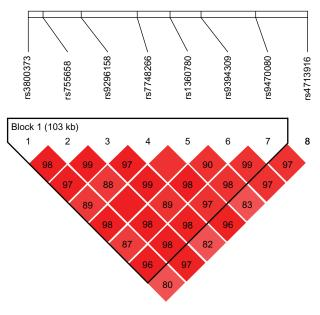


Figure 2 Relative positions and LD estimates between FKBP5 polymorphisms in the analyzed population-patients with psychotic bipolar disorder.

Note: Colored squares correspond to D' values with numerical estimates given within the squares.

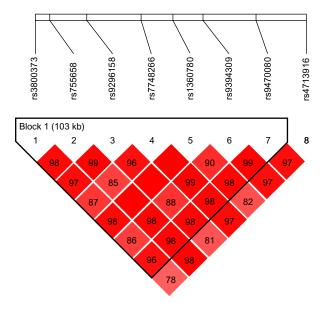


Figure 3 Relative positions and LD estimates between *FKBP5* polymorphisms in the analyzed population-bipolar patients with suicide attempts.

Note: Colored squares correspond to D' values with numerical estimates given within the squares.

not with bipolar disorder was found. It was also proved that clinical differences, such as an increase in previous suicide attempts, are occurring in carriers of the risk allele of the *FKBP5* gene.⁴ One previous study showed male-specific association of the homozygous genotype of the rs1360780 polymorphism;¹⁸ however, other studies have not observed a sex-specific effect of *FKBP5* in psychiatric disorders.^{23,24}

To the best of our knowledge, there have been no studies so far on melancholic depression and psychotic features in the course of bipolar disorder in relation to polymorphisms of the *FKBP5* gene. The lack of association found in the group of melancholic patients is in line with our previously published paper showing no association with the other genes (*NR3C1*, *AVPR1B*, *CRHR1*) involved in the HPA axis.²⁵ Those results are interesting, because it was the melancholic subtype of depression that was strongly correlated with HPA-axis disturbances.

The results showing no association with the *FKBP5* gene and bipolar disorder with psychotic features are also in line with our previous study showing no association with the *NR3C1* gene coding the GR. In the same study, we also proved association between polymorphisms in the *AVPR1B* and *CRHR1* genes and psychotic features in the course of bipolar disorder. In the study performed by Collip et al, which investigated patients with psychotic disorder, their healthy siblings, and controls, an association between trauma and psychosis was apparent. An interaction between the two *FKBP5* SNPs rs9296158 and rs4713916 and childhood trauma in models of psychotic symptoms was found.²⁶ Supporting this hypothesis

Table 4 Alleles for FKBP5 gene and subtypes of BP disorder

Lp	SNP	Assoc	Case: control	Chi-square	P-value	
		allele	freq			
Ass	ociation-alle	les melar	ncholic			
1	rs3800373	С	0.244, 0.240	0.017	0.897	
2	rs755658	Т	0.100, 0.091	0.201	0.6543	
3	rs9296158	Α	0.250, 0.247	0.008	0.9267	
4	rs7748266	С	0.898, 0.865	2.177	0.1401	
5	rsl360780	С	0.754, 0.750	0.018	0.8921	
6	rs9394309	Α	0.760, 0.734	0.727	0.3939	
7	rs9470080	Т	0.278, 0.277	0.001	0.9744	
8	rs4713916	G	0.766, 0.743	0.603	0.4373	
Ass	Association-alleles psychotic					
1	rs3800373	С	0.262, 0.240	0.764	0.382	
2	rs755658	Т	0.094, 0.091	0.036	0.8504	
3	rs9296158	Α	0.271, 0.247	0.896	0.3439	
4	rs7748266	Т	0.155, 0.135	0.96	0.3271	
5	rsl360780	Т	0.276, 0.250	1.097	0.295	
6	rs9394309	G	0.294, 0.266	1.182	0.2769	
7	rs9470080	Т	0.319, 0.277	2.627	0.1051	
8	rs4713916	Α	0.282, 0.257	1.002	0.3168	
Ass	ociation-alle	les suicid	е			
1	rs3800373	Α	0.790, 0.760	1.203	0.2728	
2	rs755658	С	0.916, 0.909	0.156	0.6924	
3	rs9296158	G	0.774, 0.753	0.5 85	0.4443	
4	rs7748266	С	0.907, 0.865	3.905	0.0481*	
5	rsl360780	С	0.764, 0.750	0.245	0.6208	
6	rs9394309	Α	0.767, 0.734	1.35	0.2453	
7	rs9470080	С	0.733, 0.723	0.128	0.7202	
8	rs4713916	G	0.780, 0.743	1.831	0.176	

Note: *Indicates association.

Abbreviations: FKBP5, FK506 binding protein 5; SNP, single-nucleotide polymorphism; BP, bipolar disorder; Assoc, associated; freq, frequency.

is a study showing that mice lacking the FKBP5 gene were less vulnerable to the adverse effect of social defeat.²

A possible reason for discrepancies between the results obtained in this study and other results may be different trauma history in each patient, which could lead to epigenetic differences in the FKBP5 locus and consequently differentiate the genotype effect.²⁷ Another reason for the inconsistent results may be the large degree of linkage disequilibrium in FKBP5 and the confined knowledge about the functionality of these SNPs.^{26,28,29}

In this context, the main limitation of our study is the absence of data about previous trauma exposure. However, we aimed to examine the narrowly defined phenotype without including environmental interactions. Our study has several other limitations, eg, the fact that 40% of the control group was psychiatrically screened, whereas the remaining control subjects consisted of blood donors that were screened only for somatic disorders; however, taking into account the prevalence of bipolar disorder in the general population, which is about 2%, the risk of involving bipolar disorder patients in the control group is rather low. Another limitation of our study is the small sample size and the low power of the analyzed

SNPs, which of course can lead to false-positive results, so further validation and replication of the present findings is still needed.

In conclusion, the results of our study suggest the involvement of haplotypes of the *FKBP5* gene in the etiology of suicidal behavior, but not in the etiology of melancholic or psychotic features occurring in the course of bipolar illness.

Acknowledgment

This study was supported by the Polish Ministry of Science and Higher Education, grant IP 2011 053771.

Disclosure

The authors report no conflicts of interest in this work.

References

- Guidotti G, Calabrese F, Anacker C, Racagni G, Pariante CM, Riva MA. Glucocorticoid receptor and FKBP5 expression is altered following exposure to chronic stress: modulation by antidepressant treatment. *Neuropsychopharmacology*. 2013;38:616–627.
- Hartmann J, Wagner KV, Liebl C, et al. The involvement of FK506binding protein 51 (FKBP5) in the behavioral and neuroendocrine effects of chronic social defeat stress. *Neuropharmacology*. 2012;62: 332–339.
- Pérez-Ortiz JM, García-Gutiérrez MS, Navarrete F, Giner S, Manzanares J. Gene and protein alterations of FKBP5 and glucocorticoid receptor in the amygdala of suicide victims. *Psychoneuroendocrinology*. 2013;38:1251–1258.
- Menke A, Klengel T, Rubel J, et al. Genetic variation in FKBP5 associated with the extent of stress hormone dysregulation in major depression. *Genes Brain Behav*. 2013;12(3):289–96.
- DeRijk R, de Kloet ER. Corticosteroid receptor genetic polymorphisms and stress responsivity. *Endocrine*. 2005;28:263–270.
- Derijk RH. Single nucleotide polymorphisms related to HPA axis reactivity. Neuroimmunomodulation. 2009;16:340–352.
- Zimmermann P, Brückl T, Nocon A, et al. Interaction of FKBP5 gene variants and adverse life events in predicting depression onset: results from a 10-year prospective community study. *Am J Psychiatry*. 2011; 168:1107–1116.
- 8. Ising M, Depping AM, Siebertz A, et al. Polymorphisms in the FKBP5 gene region modulate recovery from psychosocial stress in healthy controls. *Eur J Neurosci*. 2008;28:389–398.
- Binder EB, Bradley RG, Liu W, et al. Association of FKBP5 polymorphisms and childhood abuse with risk of posttraumatic stress disorder symptoms in adults. *JAMA*. 2008;299:1291–1305.
- Roy A, Gorodetsky E, Yuan Q, Goldman D, Enoch MA. Interaction of FKBP5, a stress-related gene, with childhood trauma increases the risk for attempting suicide. *Neuropsychopharmacology*. 2010;35:1674–1683.
- Supriyanto I, Sasada T, Fukutake M, et al. Association of FKBP5 gene haplotypes with completed suicide in the Japanese population. *Prog Neuropsychopharmacol Biol Psychiatry*. 2010;35:252–256.

- Cavalli-Sforza L. The History and Geography of Human Genes. Princeton (NJ): Princeton University Press; 1994.
- First MB, Spitzer RL, Gibbon M, Williams JB. Structured Clinical Interview for DSM-IV Axis I Disorders. New York: New York State Psychiatric Institute; 1995.
- Miller SA, Dykes DD, Polesky HF. A simple salting out procedure for extracting DNA from human nucleated cells. *Nucleic Acids Res*. 1988;16:1215.
- Barrett JC, Fry B, Maller J, Daly MJ. Haploview: analysis and visualization of LD and haplotype maps. *Bioinformatics*. 2005;21:263–265.
- Fardo DW, Becker KD, Bertram L, Tanzi RE, Lange C. Recovering unused information in genome-wide association studies: the benefit of analyzing SNPs out of Hardy-Weinberg equilibrium. *Eur J Hum Genet*. 2009;17:1676–1682.
- Brent D, Melhem N, Ferrell R, et al. Association of FKBP5 polymorphisms with suicidal events in the Treatment of Resistant Depression in Adolescents (TORDIA) study. Am J Psychiatry. 2010;167:190–197.
- Lavebratt C, Aberg E, Sjoholm LK, Forsell Y. Variations in FKBP5 and BDNF genes are suggestively associated with depression in a Swedish population-based cohort. *J Affect Disord*. 2010;125:249–255.
- Willour VL, Chen H, Toolan J, et al. Family-based association of FKBP5 in bipolar disorder. *Mol Psychiatry*. 2008;14:261–268.
- Mehta D, Gonik M, Klengel T, et al. Using polymorphisms in FKBP5 to define biologically distinct subtypes of posttraumatic stress disorder: evidence from endocrine and gene expression studies. *Arch Gen Psychiatry*. 2011;68:901–910.
- Binder EB, Salyakina D, Lichtner P, et al. Polymorphisms in FKBP5 are associated with increased recurrence of depressive episodes and rapid response to antidepressant treatment. *Nat Genet*. 2004;36:1319–1325.
- Papiol S, Arias B, Gastó C, Gutiérrez B, Catalán R, Fañanás L. Genetic variability at HPA axis in major depression and clinical response to antidepressant treatment. *J Affect Disord*. 2007;104:83–90.
- Velders FP, Kuningas M, Kumari M, et al. Genetics of cortisol secretion and depressive symptoms: a candidate gene and genome wide association approach. *Psychoneuroendocrinology*. 2011;36:1053–1061.
- Mahon PB, Zandi PP, Potash JB, Nestadt G, Wand GS. Genetic association of FKBP5 and CRHR1 with cortisol response to acute psychosocial stress in healthy adults. *Psychopharmacology (Berl)*. 2013;227:231–241.
- Leszczyńska-Rodziewicz A, Szczepankiewicz A, Dmitrzak-Węglarz M, Skibińska M, Hauser J. Association between functional polymorphism of the AVPR1b gene and polymorphism rs1293651 of the CRHR1 gene and bipolar disorder with psychotic features. *J Affect Disord*. 2012;138: 490, 493
- Collip D, Myin-Germeys I, Wichers M, et al. FKBP5 as a possible moderator of the psychosis-inducing effects of childhood trauma. Br J Psychiatry. 2013;202:261–268.
- Klengel T, Mehta D, Anacker C. Allele-specific FKBP5 DNA demethylation mediates gene-childhood trauma interactions. *Nat Neurosci*. 2013;16:33–41.
- Binder EB, Künzel, HE, Nickel T, et al. HPA-axis regulation at inpatient admission is associated with antidepressant therapy outcome in male but not in female depressed patients. *Psychoneuroendocrinology*. 2009;34:99–109.
- Binder EB. The role of FKBP5, a co-chaperone of the glucocorticoid receptor in the pathogenesis and therapy of affective and anxiety disorders. *Psychoneuroendocrinology*. 2009;34 Suppl 1:S186–S195.

Neuropsychiatric Disease and Treatment

Publish your work in this journal

Neuropsychiatric Disease and Treatment is an international, peerreviewed journal of clinical therapeutics and pharmacology focusing on concise rapid reporting of clinical or pre-clinical studies on a range of neuropsychiatric and neurological disorders. This journal is indexed on PubMed Central, the 'PsycINFO' database and CAS. The manuscript management system is completely online and includes a very quick and fair peer-review system, which is all easy to use. Visit http://www.dovepress.com/testimonials.php to read real quotes from published authors.

 $\textbf{Submit your manuscript here:} \ \texttt{http://www.dovepress.com/neuropsychiatric-disease-and-treatment-journal} \\$

