

Psychological interventions for people with psychotic experiences: A systematic review and metaanalysis of controlled and uncontrolled effectiveness and economic studies

Australian & New Zealand Journal of Psychiatry 2020, Vol. 54(7) 673–695
DOI: 10.1177/0004867420913118

© The Author(s) 2020



Article reuse guidelines: sagepub.com/journals-permissions journals.sagepub.com/home/anp



Emma Soneson^{1*}, Debra Russo^{1*}, Jan Stochl¹, Margaret Heslin², Julieta Galante¹, Clare Knight¹, Nick Grey³, Joanne Hodgekins⁴, Paul French⁵, David Fowler⁶, Louise Lafortune⁷, Sarah Byford², Peter B Jones¹ and Jesus Perez¹



Abstract

Objective: Many people with psychotic experiences do not develop psychotic disorders, yet those who seek help demonstrate high clinical complexity and poor outcomes. In this systematic review and meta-analysis, we evaluated the effectiveness and cost-effectiveness of psychological interventions for people with psychotic experiences.

Method: We searched 13 databases for studies of psychological interventions for adults with psychotic experiences, but *not* psychotic disorders. Our outcomes were the proportion of participants remitting from psychotic experiences (primary); changes in positive and negative psychotic symptoms, depression, anxiety, functioning, distress, and quality of life; and economic outcomes (secondary). We analysed results using multilevel random-effects meta-analysis and narrative synthesis.

Results: A total of 27 reports met inclusion criteria. In general, there was no strong evidence for the superiority of any one intervention. Five studies reported on our primary outcome, though only two reports provided randomised controlled trial evidence that psychological intervention (specifically, cognitive behavioural therapy) promoted remission from psychotic experiences. For secondary outcomes, we could only meta-analyse trials of cognitive behavioural therapy. We found that cognitive behavioural therapy was more effective than treatment as usual for reducing distress (pooled standardised mean difference: -0.24; 95% confidence interval = [-0.37, -0.10]), but no more effective than the control treatment for improving any other outcome. Individual reports indicated that cognitive behavioural therapy, mindfulness-based cognitive therapy, sleep cognitive behavioural therapy, systemic therapy, cognitive remediation therapy, and supportive treatments improved at least one clinical or functional outcome. Four reports included economic evaluations, which suggested cognitive behavioural therapy may be cost-effective compared with treatment as usual.

Conclusion: Our meta-analytic findings were primarily null, with the exception that cognitive behavioural therapy may reduce the distress associated with psychotic experiences. Our analyses were limited by scarcity of studies, small

Corresponding author:

Emma Soneson, Department of Psychiatry, University of Cambridge, Cambridge CB2 0SZ, UK. Email: es703@medschl.cam.ac.uk

¹Department of Psychiatry, University of Cambridge, Cambridge, UK

²Population Research Department, Institute of Psychiatry, Psychology & Neuroscience, King's College London, London, UK

³Sussex Partnership NHS Foundation Trust, Hove, UK

⁴Department of Clinical Psychology, Norwich Medical School, University of East Anglia, Norwich, UK

⁵Psychosis Research Unit, Greater Manchester Mental Health NHS Foundation Trust, Manchester, UK

⁶School of Psychology, University of Sussex, Brighton, UK

Department of Public Health and Primary Care, Cambridge Institute of Public Health, University of Cambridge, Cambridge, UK

samples and variable study quality. Several intervention frameworks showed preliminary evidence of positive outcomes; however, the paucity of consistent evidence for clinical and functional improvement highlights a need for further research into psychological treatments for psychotic experiences.

PROSPERO protocol registration number: CRD42016033869

Keywords

Psychosis, ultra-high risk, at-risk mental state, psychotic experiences, psychological intervention

Introduction

High-risk criteria for psychotic disorders (Broome et al., 2005; Cannon et al., 2008; Cornblatt et al., 2002; Miller et al., 2002; Yung et al., 1996, 2003) are predicated on the presence of sub-threshold psychotic symptoms, also called psychotic experiences (PEs), and the presumption that preventing or delaying transition to a full psychotic disorder syndrome is a primary therapeutic target. However, most people with PEs never develop a psychotic disorder (Hui et al., 2013; McGorry et al., 2018; Perez et al., 2018), but have high clinical complexity, poor response to treatment (Perlis et al., 2011; Valiji Bharmal et al., 2015; Wigman et al., 2014), sub-optimal clinical and functional outcomes, and increased risk of self-harm (Fusar-Poli et al., 2012; Granö et al., 2011; Hui et al., 2013; Hutton et al., 2011; Kelleher et al., 2012; Yates et al., 2019). Despite evidence of these poor outcomes, many people with PEs do not meet the increasingly high thresholds for secondary care mental health services, while in primary mental healthcare settings their PEs often go unnoticed or untreated even though their depression and anxiety scores are higher, on average, than those of individuals without PEs (Hui et al., 2013; Perez et al., 2018).

Research on psychological interventions for people with PEs has mainly focused on delaying or preventing transition to psychotic disorder. Despite this focus, a recent network meta-analysis of transition rates among people at high risk for psychosis found no evidence to support the effectiveness of needs-based interventions (NBIs), cognitive behavioural therapy (CBT), integrated psychological interventions, or family-focused therapy (FFT) in comparison with each other (Davies et al., 2018a). A subsequent network meta-analysis of intervention effects further found that no one specific intervention was more effective than others with regard to reducing attenuated positive psychotic symptoms (Davies et al., 2018b). Yet, Nelson et al. (2018) have proposed several limitations of these reviews, citing the omission of (1) trial evidence demonstrating positive group-level effects of these interventions and (2) key clinical (e.g. depression and general psychopathology) and functional outcomes that clearly have important implications for the treatment of people with PEs.

Recent meta-analyses have left a number of key gaps concerning interventions for people with PEs that must be

filled in order to ensure that treatment decisions and clinical guidelines are based on the most relevant, accurate, and up-to-date evidence available. First, most reviews have limited their focus to 'ultra-high risk' or 'clinical high risk' populations, thereby omitting people with PEs who may not have these diagnoses. Second, there is presently no meta-analytic evidence addressing the question of which psychological interventions lead to remission from PEs and improvement in depression, anxiety, and general functioning, all of which are important features of at-risk states for psychosis that lead to disability (Byrne and Morrison, 2014; Fowler et al., 2018; Law and Morrison, 2014). Third, the psychological intervention that has been most investigated in the context of people with PEs is CBT, while the evidence concerning alternative approaches has yet to be collated (Nelson et al., 2009). Fourth, the cost-effectiveness of achieving therapeutic targets other than transition has received little attention. Fifth, no review has set limitations for the use of antipsychotics, despite the fact that international guidelines do not generally recommend their use for people at-risk for developing psychosis (Addington et al., 2017; Early Psychosis Guidelines Writing Group and EPPIC National Support Program, 2016; National Institute for Health and Care Excellence (NICE), 2014; Schmidt et al., 2015). Finally, no review has aimed to illuminate the key ingredients of effective psychological interventions for this population. To address these significant gaps in the literature and to inform the development of a new therapeutic framework, we conducted a systematic review and metaanalysis that aimed to (1) synthesise evidence about the effectiveness of and economic outcomes associated with psychological interventions for people with PEs and (2) identify common components of effective interventions.

Methods

This review was conducted as part of the *Tailoring evidence-based psychological therapY for People with common mental disorder including Psychotic EXperiences* (TYPPEX), a nationwide National Institute for Health Research (NIHR) Programme Grant for Applied Research (RP-PG-0616-20003) that aims to develop an effective therapeutic framework for service users with PEs in the UK Improving Access to Psychological Therapies (IAPT)

primary mental healthcare setting (www.england.nhs.uk/mental-health/adults/iapt/). The programme focuses on clinical and functional outcomes *other* than transition to psychotic disorder, reflecting the low transition rate among individuals with PEs accessing primary mental healthcare services (Hui et al., 2013; Perez et al., 2018). The therapeutic framework will adhere to current international guidelines, which recommend psychological therapy – but *not* antipsychotic medication – for the treatment of individuals with PEs (NICE, 2014; Schmidt et al., 2015).

The protocol was registered with the International Prospective Register of Systematic Reviews (PROSPERO; www.crd.york.ac.uk/prospero), registration number: CRD42016033869 (22 May 2018 version), and a full protocol has been published prospectively elsewhere (Soneson et al., 2019). We follow the PRISMA (Liberati et al., 2009) reporting guidelines.

Data sources and searches

Two research assistants (E.S. and D.R.) collaborated with medical librarians at the University of Cambridge to create the search strategy (Supplemental Appendix A). The strategy combined terms for PEs, specific psychotic symptoms and psychological interventions, as well as database-specific subject headings. We searched MEDLINE, Embase and Health Management Information Consortium (HMIC) via Ovid; PsycINFO, Cumulative Index to Nursing and Allied Health Literature (CINAHL), Education Resources Information Center (ERIC) and EconLit via EBSCO; British Nursing Index (BNI) via ProQuest; and all Cochrane databases from 1 January 2000 (or the earliest publication date included in the database, if after 2000) to 15 December 2018 (when we ran all searches). We additionally searched the World Health Organization International Clinical Trials Registry Platform (WHO ICTRP) for relevant trials and Google Scholar, EThOS, and Open Grey for grey literature and dissertations. We collected additional citations through hand-searching reference lists of included publications.

Study selection

We included studies that examined any psychological intervention in adults with PEs but *not* psychotic disorders. To be included in our review, studies were required to have used the presence of PEs as the main study entry criterion. Due to the variety of terms used to represent PEs, we included populations with the following diagnoses: at-risk mental state, ultra-high risk/clinical high risk, attenuated psychosis, psychotic-like experiences, unusual experiences, sub-threshold psychosis, prodromal psychosis and schizotypal disorders. We restricted our studies to adults (operationalised as studies in which participants' mean age was ≥16 years) to reflect the age of people attending adult mental health services (e.g. UK IAPT services).

We included all frameworks of psychological interventions provided their effects were studied in people with PEs (i.e. interventions did *not* need to target PEs specifically). We did not restrict intervention setting (and included online interventions). We excluded studies that combined psychological and pharmacological interventions (i.e. where medication was provided as part of the intervention protocol). For medication prescribed external to the intervention, we placed no restriction regarding the proportion of participants taking medication for depressive or anxiety disorders, but included only studies in which less than 25% of participants were prescribed antipsychotic medication. The decision to limit the proportion of the study population using antipsychotic medication aligns with international guidelines' cautions against prescribing antipsychotics for people at high-risk for developing psychosis (Addington et al., 2017: Early Psychosis Guidelines Writing Group and EPPIC National Support Program, 2016; NICE, 2014; Schmidt et al., 2015). This exclusion criterion further ensured the review was relevant to the UK IAPT setting, where psychological interventions are the only available treatment.

Our outcomes of interest were (1) the proportion of participants who remitted from PEs (primary outcome) and (2) changes in depression, anxiety, functioning, distress, quality of life or positive/negative psychotic symptoms (secondary outcomes). We placed no restriction on which tools were used to measure any of these outcomes, so long as they were valid and reliable. We did not set an a priori inclusion criterion for how to define remission from PEs (we include in our results how each study defined/measured this outcome). In addition, we included studies that reported any of the following economic outcomes: resource use, cost, partial economic evaluations, and full economic evaluations (where full economic evaluations are those that consider both the cost and outcomes of two or more interventions in a comparative analysis and partial economic evaluations focus only on cost description, cost-outcome description or comparative cost, analysis [Drummond et al., 2015]). Outcomes did not need to be the primary outcome of a study to be included in our review.

We placed no restriction on study design or comparator. We chose not to limit our review to controlled trials in order to ensure that newer intervention frameworks (which may be at pilot or earlier stages) could be represented.

We reviewed studies published in any language provided they had an English abstract (no foreign language articles advanced past the title/abstract screening stage). We excluded reports published before 2000 (when the atrisk mental state became widely adopted), reports where only an abstract was available, and secondary analyses of data from the same trial (to avoid including the same data from one individual multiple times within our results).

Two reviewers (E.S. and D.R.) independently screened titles and abstracts and excluded obviously irrelevant titles.

We then reviewed the full texts of potentially relevant citations against our inclusion and exclusion criteria. Disagreements were resolved by discussion, with input from a third reviewer (C.K., J.P.) as necessary.

Data extraction and quality appraisal

Three reviewers (E.S., D.R., and M.H.) designed and piloted data extraction sheets. We extracted information on study/sample characteristics, intervention components and descriptions, data for outcomes related to our primary or secondary outcomes, and data required for quality assessment (see protocol for more detail (Soneson et al., 2019). Where information was not available, we consulted study protocols and contacted study authors by email. Two reviewers independently extracted data from a subset of four papers (17%) and one reviewer extracted the rest. Both reviewers reviewed all quantitative data for each included study.

We assessed risk of bias using the Effective Public Health Practice Project's (EPHPP) Quality Assessment Tool for Quantitative Studies (Armijo-Olivo et al., 2012) for all reports and additionally used the Drummond Critical Appraisal of Economic Evaluations Checklist (Drummond and Jefferson, 1996) for economic reports. Two raters (E.S. and D.R.; M.H. and S.B. for economic studies) independently assessed quality, compared ratings and resolved disagreements by discussion.

Data synthesis and analysis

Meta-analysis. We analysed controlled studies through random-effects meta-analysis of standardised mean differences (SMDs) for our secondary clinical and functional outcomes (we did not have sufficient reports to perform meta-analysis for our primary outcome; see below). To combine outcomes from multiple follow-up points within individual reports, we fitted meta-analytic multilevel random-effects models via functions in the *metafor* package (Viechtbauer, 2010). A relatively new methodology, multilevel meta-analysis is becoming popular in the literature (Fernández-Castilla et al., 2019). The model overcomes the possibility of bias of overall effect by acknowledging that different time-points are not independent and correcting for this.

Ultimately, we conducted seven separate meta-analyses (one for each secondary outcome), separating each by the framework of the psychological intervention being investigated (as per protocol; Soneson et al., 2019). As CBT was the only intervention to be represented in more than one study, we were not able to conduct meta-analyses for the other intervention frameworks included in the review.

We separated results by comparator framework (supportive treatments [STs] vs treatment as usual [TAU]). We classified the following interventions as ST: supportive therapy, supportive counselling, non-directive reflective listening,

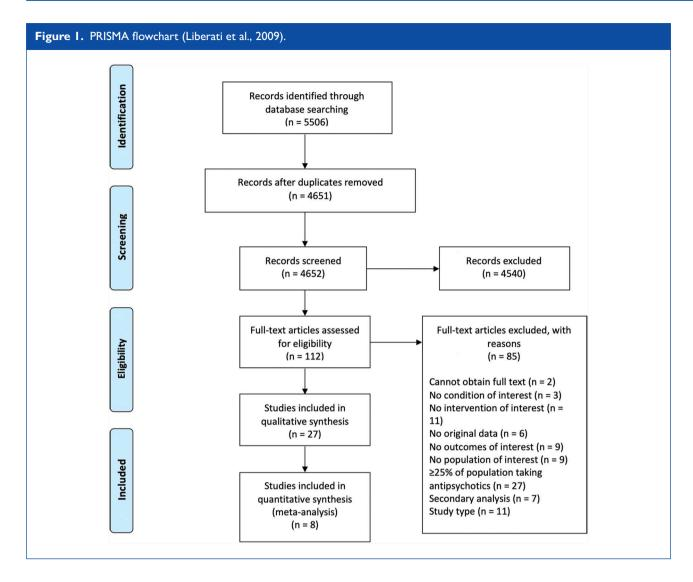
NBI, and needs-focused intervention. The decision to group these interventions was based on similarities in their purpose and provision. We considered these interventions to have a common aim, namely, to act as non-specific active comparison groups. They further share several characteristics (e.g. warm, empathic listening and absence of active therapeutic techniques). This classification also facilitates comparison with related reviews that used similar groupings (Davies et al., 2018a, 2018b). In reporting our results, we provide separate pooled estimates for each comparator framework (i.e. ST and TAU separately) as well as an estimate for both comparators combined (i.e. ST and TAU combined). There are clinical and statistical reasons for this decision. First, the difference between TAU and ST is not well-defined; for example, 'TAU' sometimes consisted of CBT for depression or anxiety. Second, we found no statistical evidence to indicate any meaningful difference between outcomes for these comparators. As both interpretations are valid, and to ensure our results can adequately inform clinical practice, we include both estimates.

Sensitivity and sub-group analyses. We also conducted sensitivity analyses by including only those reports that received a global rating of 'strong' on the EPHPP tool.

No controlled clinical trials (CCTs) met inclusion criteria, and so our planned sensitivity analysis on the impact of CCTs was not possible. We had also intended to conduct sub-group analyses based on population (clinical vs nonclinical), but no studies of non-clinical populations were eligible for inclusion in the meta-analyses. Finally, we had intended to use sub-group analyses to quantitatively assess four a priori components of interest for cognitive therapy as previously highlighted in the literature: assessment of problems and goals, formulation, homework, and active change strategies (Flach et al., 2015; Morrison and Barratt, 2009). However, included reports did not meet our pre-specified criteria for sub-group analyses (see protocol for more detail; Soneson et al., 2019).

Assessment of heterogeneity and meta-biases. Although we aimed to assess heterogeneity of the meta-analytic results, our estimates were unreliable due to low numbers of included reports in each meta-analysis (Deeks et al., 2018). We still report Cochran's Q for each meta-analysis, but interpretation needs to be cautious. For the same reason, it was not possible to perform the assessments of bias (e.g. publication bias, citation bias) specified in our protocol.

Narrative synthesis. We use narrative synthesis (Popay et al., 2006) to synthesise effectiveness findings and prepost changes in our outcomes of interest from (1) controlled studies not eligible for inclusion in the meta-analyses and (2) uncontrolled studies. We furthermore narratively describe findings relating to common components of effective therapies.



Economic analysis. We present economic studies in tables containing study characteristics and results and use a narrative approach to synthesise findings as a result of the very small number of identified studies meeting inclusion criteria for the economic component of the review. We further discuss reports in terms of quality, using the Drummond checklist (Drummond et al., 2015).

Results

Search results

We identified 27 reports from 21 studies that met inclusion criteria (flowchart in Figure 1; summary of studies' characteristics in Table 1; justifications for exclusion after full-text screening in Supplemental Appendix B; summary of baseline and outcome data in Supplemental Appendix C; intervention components in Supplemental Appendix D). Of these 27 reports, 4 reports using data from two randomised controlled trials (RCTs) included economic components that met our inclusion criteria. The

interventions had diverse frameworks; while the vast majority of studies focused on variations on CBT or ST (with the latter always serving as the comparator), one study each represented strengths and mindfulness-based online social therapy, sleep CBT, mindfulness-based cognitive therapy, FFT, family psychoeducational intervention, cognitive remediation, and systemic therapy (each described below). The majority of these frameworks have been tested in the past 5 years, suggesting increased interest in new intervention frameworks for people with PEs.

CBT. CBT for PEs (and other therapies where CBT is the key component, e.g. integrated psychological interventions) (Addington et al., 2011; Bechdolf et al., 2005, 2007; Evans et al., 2017; Ising et al., 2015, 2016, 2017; Kommescher et al., 2016; McGorry et al., 2013, 2017; Matsumoto et al., 2018; Morrison et al., 2004, 2012; Nelson et al., 2018b; Stafford et al., 2015; Stain et al., 2016; Van der Gaag et al., 2012) explores the links between thoughts, emotions and behaviour. The therapy is formulation-driven,

 Table 1. Summary of studies included in the clinical effectiveness component of the review.

Main findings (as relevant to review aims)	Sig. improvement in positive symptoms over time for both groups (p<0.001) but no between-group differences in change rate over time (p=0.44). No sig. between-group differences in depression; sig. improvement in ST group from baseline to 6 mo. post-baseline (p<0.05). No sig. between-group differences in anxiety, but both groups improved over time on SIAS (p<0.05). Significant improvement ST group on SAS between baseline and 18 mo. post-baseline (p<0.05). No sig. between group differences or within-group time effects in negative symptoms or social functioning.	Trend toward improvement in all clinical measures at 2 mo. follow-up: 42% of participants improved reliably across clinical measures; 25% showed increased depressive symptoms at follow-up (no evidence for association between system use and increased depressive symptoms). Sig. large improvement in social functioning from baseline to follow-up (d=1.83, p<0.001) with all participants reliably improving. Sig. large increase in subjective wellbeing (d=0.75); 42% of participants improved reliably in subjective wellbeing and 33% declined in loneliness.	Sig. pre-post improvements in global psychopathology (p=0.009), social adjustment (p=0.005), basic symptoms (p=0.008), depression (p=0.009), anxiety (p=0.013), and social adjustment (p=0.005) in group who completed intervention. Depression improved from medium-severe to no longer clinically relevant; social adjustment improved from serious to mild impairment.	No sig. between-group differences in any dimension of social adjustment. Large pre-post improvements for both CBT and SC groups. Sig. improvements for CBT group in work' dimension (p=0.009) and global rating (p=0.010) but not other dimensions. Sig. improvements in SC group for work' dimension (p=0.003), 'social activities' dimension (p=0.03), and global rating (p<0.001).
Consent rate Drop-out rate	50% 45.1% (CBT: 45.8%)	Z %:	ND 8.8	ND 40.7% (CBT: 46.3%; SC: 35.6%)
Sample size & characteristics	All: N=51 70.1% male CBT: N = 27 66.7% male; mean age = 20.8 (SD 4.5) years; 48.1% White ST: N = 24 75.0% male; mean age = 21.1 (SD 3.7) years; 66.7% White	N = 14 21.4% male: mean age = 20.3 (SD 3.4) years	N = 12 75.0% male; mean age = 22.9 (SD 3.6) years	N = 113 CBT: N = 54 64.8% male; mean age = 25.2 (SD 5.3) years SC: N = 59 67.8% male; mean age = 26.4 (SD 5.7) years
Study design Duration of follow-up measurement	Single-blind RCT Post-intervention, 6 & 12 mo. post- intervention (6, 12, 18 mo. post-baseline)	Pre-post (pilot) 2 mo. post-baseline	Prospective pre-post design Post-intervention only	RCT Post-intervention only
Intervention framework Comparator (if any) ²	CBT Supportive therapy	Strengths and mindfulness-based online social therapy NA	NA NA	CBT Supportive counselling (SC)
Outcomes of interest	Primary: transition to psychosis Secondary: depression, anxiety, functioning	Acceptability, safety, social functioning	Prodromal symptoms, prevention of social decline/stagnation, and prevention or delay of transition to psychosis	Social adjustment
lst author (year) Country/study region	Addington (2011) ³⁶ Canada	Alvarez-Jimenez (2018) ³⁷ Australia	Bechdolf (2005) ³⁸ Germany	Bechdolf (2007) ³⁹ Germany

tinued	tinued	inued	nued	panu		
tinuec	tinuec	inuec	nuec	nec		
tinue	tinue	inue	nue	ne		
tinue	tinue	inue	nue	ě		
tinu	tinu	I	n	Ž		
ıtinu	tinu	.u	2	≥		
tin	Ę.	.⊑	≧	=		
Ę.	Ę.	.⊑	\subseteq			
ij	÷	=				
Ξ	Ξ.	•-				
¥	ı					
≍						
				-:-		
			¥	:=		
		=	¥	Ξ.		
		⁻	Ľ	nt:		
	=	Ĕ	'n	nti		
	₽	O J	ont	onti		
	ō	on	ont	onti		
	ö	2001	cont	conti		
O	Ö	COU	cont	conti		
0	So	(con	cont	(conti		
9	5	(con	(cont	(conti		
9	5	(con	(cont	(conti		
9	5	(con	(cont	(conti		
9	co.	(con	(cont	(conti		٠
9	. (cor	. (con	. (cont	. (conti		•
0	. (cor	. (con	. (cont	. (conti		•
<u>.</u>	. (cor	. (con	l. (cont	l. (conti	_	•
0	. (cor	. (con	l. (cont	l. (conti	-	-
	. (cor	. (con	l. (cont	. (conti		-
_	_	_	_	_	-	1)
_	_	_	_	_	_	י
_	_	_	_	_	_	י
_	_	_	_	_	_	י
_	_	_	_	_	-	ַ
_	_	_	_	_	-	ַ
	ក	on	ont	onti	,	2
Ē	·≣	.=				
Ę.	.⊟	.⊑	⊏		-	_
tin	Ë	.⊑	≧	=	٠	╮
ıtinu	tinu	.u	2	≥		
tinue	tinue	inue	nu	ž		
tinue	tinue	inue	nue	ne		
tinuec	tinuec	inuec	nuec	one		
tinued	tinued	inued	nued	panu		

lst author (year) Country/study region	Outcomes of interest ¹	Intervention framework Comparator (if any)²	Study design Duration of follow-up measurement	Sample size & characteristics	Consent rate Drop-out rate	Main findings (as relevant to review aims)
Bradley (2017) ⁴⁰ UK	DSM-IV sleep disorders, insomnia, sleep quality, attenuated psychotic experiences, negative affect, quality of life	Sleep CBT NA	A-B Post-intervention, I mo. post- intervention	N = 12 41.7% male; mean age = 18.5 (SD 1.9) years; 83.3% White	8.3%	Improvement across all outcome measures (depression d=0.5, stress d=0.8, anxiety d=0.2, wellbeing d=0.7, occupational and social functioning d=0.7, paranoia d=0.6, hallucinations d=0.3). Statistical significance not reported.
Evans (2017) ⁴¹ UK	Primary: depression, anxiety, distress Secondary: return to prison rates	CB Z	Pre-post Follow-up not explicit (from paper: The current study was run between the end of 2011 and mid-2014; follow-up data were collected in September 2015)	N = 52 100% male; mean age = 23.9 (SD 5.2) years; 38.5% White	28.8%	Reductions in depression (p<0.01), anxiety (p<0.001), and psychological distress (p<0.002).
Ising (2016) ⁴² Netherlands	Primary: transition to psychosis Secondary: depression, anxiety, positive and negative symptoms, distress, social functioning	CBTuhr + TAU TAU only	Single-blind RCT 3.5 years post- intervention (48 mo. post-baseline)	N= 113 CBT: N = 56 50.5% male; mean age = 22.7 (SD 5.6) years; 49.5% ethnic minority TAU: N = 57 48.5% male; mean age = 22.6 (SD 5.4) years; 39.6% ethnic minority	ND 42.3%	Proportion of participants remitting from subclinical psychotic symptoms: CBT: 45/59 TAU: 37/63 Remission proportion significantly higher in CBT uhr group (p=0.04). No sig. differences in psychopathology between groups (who didn't transition to psychosis). Reduced depression and anxiety scores (statistical significance not reported).
Kommescher (2016) ⁴³ Germany	Basic symptoms, depression, functioning	Integrated psychological intervention (including CBT) (IPI) Supportive counselling (SC)	RCT Post-intervention only (12 mo. post-baseline)	N = 91 IP: N = 45 66.7% male; mean age = 24.1 (SD 4.3) years SC: N = 46 58.7% male; mean age = 26.9 (SD 6.0) years	91.1%	No sig. differences in improvement between IPI and SC in any outcome (PANSS total, basic symptoms, depression, functioning). For both groups combined, significant improvement in every measure (PANSS total d=1.12, basic symptoms: d=0.76, depression symptoms d=1.07, functioning d=-0.73).
Langer (2010) ⁴⁴ Spain	Frequency & anxiety/distress associated with psychotic-like experiences	Mindfulness-based cognitive therapy (MBCT) Video-forum viewing	Quasi-RCT Post-intervention, 16 wk. post- intervention	N = 38 MBCT: N = 18 22.2% male; mean age = 21.6 (SD 3.3) years Video-forum viewing: N = 20 10.0% male; mean age = 21.1 (SD 1.8) years	ND Post- intervention: 0%; follow-up: 36.8%	Sig. difference between-group difference in anxiety at post-intervention (d=0.88) and 16 wk. follow-up (d=0.91); no other sig. differences, but 'important changes' in distress, intrusive thoughts, and auditory distortions at post-intervention.
						(benaitao)

(continued)
_
able

	ad from paseline, ces nes ANSS ANSS ANOS iour, of life ent in	ire, al and	es, iconing, orted). o, on any	PRS stical (global 2.
review aims)	46.2% and 84.6% of participants had remitted from A4-Risk Mental State at 6 and 12 mo. post-baseline, respectively, Sig. (p<0.05) pre-post differences at 6 and 12 mo. post-baseline for all outcomes except PANSS negative (i.e. PANSS total, PANSS positive, PANSS global psychopathology, CAARMS positive symptoms, CAARMS suicidality & self-harm, CAARMS aggression/dangerous behaviour, depression, anxiety, functioning, and quality of life (effect sizes d=0.75-2.20). No sig improvement in PANSS negative scores at either timepoint.	Sig. improvement over time for CBCM participants for each measure (i.e. BPRS score, negative symptoms, mania, depression, social and occupational functioning, global functioning).	Improvement in all measures (i.e. BPRS scores, negative symptoms, depression, global functioning quality of life; statistical significance not reported). No sig. difference in improvement between CBT + placebo, supportive counselling + placebo, CBT + risperidone, or monitoring groups on any outcome. Z	Levels of all symptoms improved in NBI (BPRS score/BPRS psychotic subscore, anxiety, depression, negative symptoms, mania; statistical significance not reported); functional levels (global functioning, quality of life) were more stable.
Main findings (as relevant to review aims)	4.6% of particip tral State at 6 a case at 6 a. Sig. (p<0.05) mo. post-baseli SS negative (i.e. NSS global psy ptoms, CAARI AMS aggression anxiety, functic d=0.75-2.20). It tive scores at 6	Sig. improvement over time for CBCM participants for each measure (i.e. BPR, negative symptoms, mania, depression, occupational functioning, global functio	nt in all measur. pptoms, depress; statistical signerone in improvapportive coulone, or mo	Levels of all symptoms improved in NBI score/BPRS psychotic subscore, anxiety, depression, negative symptoms, mania; significance not reported); functional levufunctioning, quality of life) were more str
Main finding	46.2% and 8 At-Risk Merrespectively, at 6 and 12 except PAN positive, PA positive sym harm, CAAf depression, (effect sizes	Sig. improve participants negative syn occupations		Levels of all score/BPRS depression, significance functioning,
Consent rate Drop-out rate	Ω % 0	66.2% CBCM + placebo: 26.5% CBCM + PUFAS: 25.5%	24.8% 12 mo. follow- up: CT + R: 37.2% CT + PL: 34.1% ST + PL: 32.1%	68.1% for study participation; 43.7% for randomisation SPI: 0% NBI: ND
Sample size & characteristics	N = 13 38.5% male; mean age = 18.7 (SD 3.6) years	N = 304 CBCM + placebo: N = 151 40.4% male; mean age = 18.9 (SD 4.3) years; 80.1% White CBCM + PUFAs; N = 153 51.0% male; mean age = 19.4 (SD 4.8) years; 80.4% White	N = 115 CT + R: N = 43 34.9% male; mean age = 17.6 (SD 3.0) years CT + PL: N = 44 38.6% male; mean age = 18.0 (SD 2.7) years ST + PL: N = 28 46.4% male; mean age = 18.8 (SD 3.7) years MON GR: N = 78 39.7% male; mean age = 17.8 (SD 2.6) years NB: Sample characteristics for the 62.7% of participants that remained in the study for the 12 month follow-up are not reported.	N = 59 NBI group = 28 50.0% male; mean age = 20.0 (SD 3.0) years SPI group = 31 64.5% male; mean age = 20.0 (SD 4.0) years
Study design Duration of follow-up measurement	Pre-post (open-label pilot study) Post-intervention, 6 mo. post-intervention (6 & 12 mo. post-baseline)	Double-blind placebo- controlled RCT Post-intervention, 6 mo. post- intervention (6 & 12 mo. post-baseline)	Double-blind, placebo- controlled RCT Post-intervention only (12 mo. post-baseline)	Post-intervention, 6 mo. post-intervention (6 & 12 mo. post- baseline)
Intervention framework Comparator (if any) 2	CBT NA	CBT with case management (CBCM) + placebo CBCM + poly-unsaturated fatty acids (PUFAs)	Cognitive therapy plus low-dose risperidone (CT + R) Cognitive therapy plus placebo (CT + PL) Supportive therapy plus placebo (ST + PL) Monitoring only (not randomised) (MON GR)	Psychological, needs-based intervention (NBI) Specific preventive intervention (SPI) (all elements of NBI plus CBT and risperidone)
Outcomes of interest ¹	Primary: total score on the PANSS Secondary: PANSS subscale scores, positive symptoms on the CARMS, depression, anxiety, functioning, quality of life, client satisfaction	Primary: transition to psychosis Secondary: general levels of psychopathology and functioning	Primary: transition to psychosis Secondary: psychiatric symptoms, social functioning, quality of life	Primary: transition to psychosis Secondary: depression, anxiety, psychiatric symptoms, negative psychotic symptoms, mania, quality of life, functioning
lst author (year) Country/study region	Matsumoto (2018) ⁴⁵ Japan	McGorry (2017) ⁴⁶ Multiple	McGorry (2013) ⁴⁷ Australia	МсGorry (2002) ⁴⁸ Australia

Table I. (continued)

(Continued)

ontinue	
$\overline{}$	
_	
$\overline{}$	
`.	
`.	
<u>-</u>	
-	
e .	
e I.	
le I.	
ole I.	
ble I.	
ble I.	
able 1. (
apl	
ab	

lst author (year) Country/study region	Outcomes of interest ¹	Intervention framework Comparator (if any) 2	Study design Duration of follow-up measurement	Sample size & characteristics	Consent rate Drop-out rate	Main findings (as relevant to review aims)
O'Brien (2015) ⁵² North America	Primary: perceived criticism (mother and child) Secondary: positive psychotic symptoms	Family focused therapy (FFT) Family psychoeducational intervention (EC)	RCT Post-intervention, 6 mo. post-intervention (6 & 12 mo. post- baseline)	N = 90 FFT: N = 46 58.7% male; mean age = 16.7 (SD 3.3) years EC: N = 44 59.1% male; mean age = 17.0 (SD 3.1) years	ND Post- intervention: 52% 6 mo. follow-up: 54%	Changes in mothers' criticism predicted youths' positive symptoms at 12 mo. post-baseline. Regression model including positive symptoms at baseline/6 mo. post-baseline, changes in maternal criticism, treatment condition, interaction of change in criticism & treatment condition, and use of antipsychotics explained 42% of variance in positive symptoms at 12 mo. post-baseline but treatment not a statistically sig. predictor in this model.
Phillips (2007) ⁵³ Australia	Primary: transition to psychosis Secondary: levels of psychopathology, general functioning	Psychological, needs-based intervention (NBI) Specific preventive intervention (SPI) (all elements of NBI plus CBT and risperidone)	ACT 2.5-3.5 years post- intervention (3-4 years post-recruitment)	N = 41 NBI = 17 50.0% male; mean age = 20.0 (SD 3.0) years SPI = 24 65.0% male; mean age = 20.0 (SD 4.0) years NB: characteristics of follow-up sample not given; characteristics reflect those of the original sample.	69.5% of original sample (NB: 61%; SPI: 77%)	Sig. higher scores for mania and quality of life in NBI group as compared with baseline scores. No other sig. within-group differences between baseline and 3-4 year follow-up on any measure (i.e. anxiety, depression, BPRS, BPRS psychotic subscale, negative symptoms, functioning).
Piskulic (2015) ⁵⁴ Canada	Primary: cognitive function Secondary: social and role functioning	An auditory processing Cognitive Remediation Therapy (the Brain Fitness Program) (CRT) Control treatment of commercially available computer games	Single-blind, pilot RCT Post-intervention, 6 mo. post-intervention (3 & 9 mo. post- baseline)	N = 32 CRT: N = 18 61.1% male; mean age = 19.7 (SD 5.7) years Control: N = 14 71.4% male; mean age = 17.5 (SD 3.5) years	ND CRT: 69.6% Control: 65%	Sig. improvements in global functioning (social scale) for CRT group from post-CRT to 9 mo. post-baseline (p<0.05) and 'trend' (p=0.06) from baseline to 9 mo. post-baseline. No sig. withingroup changes in role functioning.
Ruhrmann (2007) ⁵⁵ Germany	Prodromal symptoms, global functioning, extrapyramidal side effects	Needs-focused intervention (NFI) Needs-focused intervention + amisulpride (NFI + AMI)	Open-label, randomised parallel- group study Post-intervention only (12 wk. post-baseline)	N = 124 (102 analysed) NF: N = 59 (44 analysed)47.5% male; mean age = 25.1 (5D 6.6) years NFI + AMI: N = 65 (58 analysed)60.0% male; mean age = 26.1 (5D 6.1) years	70.9% All: 38.7% NFI: 49.2% NFI + AMI: 29.2%	20.5% (9 of 44) of participants in the NFI group remitted from psychotic experiences Sig. within-group improvement for NFI for basic & positive psychosis spectrum symptoms (ERI-BAPPSS p<0.01), positive psychosis spectrum (ERI-PPS, p<0.05), basic symptoms (ERI-BS, p<0.01), general psychopathology (PANSS-G, p<0.05), and depression symptoms (MADRS, p<0.05).

Table 1. (continued)

Ist author (year) Country/study region	Outcomes of interest ¹	Intervention framework Comparator (if any)²	Study design Duration of follow-up measurement	Sample size & characteristics	Consent rate Drop-out rate	Main findings (as relevant to review aims)
Shi (2017) ⁵⁶ China	Positive and negative psychotic symptoms, depression, functioning,	Systemic Therapy Supportive Therapy (ST)	Single-blind RCT Post-intervention only	N = 26 Systemic: $N = 13$	81.3%	No sig. between-group differences on any outcome measure: 61.5% of participants in systemic therapy group remitted from attenuated psychotic symptoms
	self-esteem, social support		(6 mo. post-baseline)	35.8% male; mean age = 18.9 (SD 1.0) years ST; N = 13 61.5% male; mean age = 18.9 (SD 1.3) years		as compared with 46.2% of participants in supportive therapy group. Sig. within-group improvements for systemic therapy group in positive symptoms (d=0.53, p=0.005), depressive symptoms (d=0.75, p=0.010), self-esteem (d=0.59, p=0.011), and social support (d=0.45, p=0.013). No sig. within-group improvements for supportive therapy group.
Stafford (2015) ⁵⁷ Australia	Psychotic-like experiences, distress	CBT (online intervention)	Pre-post Post-intervention only (3 mo. post-baseline)	N = 12 25.0% male; mean age = 22.6 (SD 4.0) years	%10%	Sig. reduction in number (d=0.64, p<0.005) and frequency of psychotic-like experiences (d=0.89, p<0.005) and associated distress (d=0.53, p<0.005). No sig. pre-post difference in K10 score, but 25% reduction in number of participants who scored 17 or above on the K10 (100% to 75%).
Stain (2016) ⁵⁸ Australia	Primary: transition to psychosis Secondary: severity of psychotic symptoms, distress associated with psychotic symptoms, depression, anxiety, social functioning, quality of life	CBT Non-Directive Reflective Listening (NDRL)	Single-blind RCT Post-intervention, 6 mo. post-intervention (6 & 12 mo. post- baseline)	N = 57 CBT: N = 30 33.3% male; mean age = 16.2 (SD 2.7) years NDRL: N = 27 48.1% male; mean age = 16.5 (SD 3.2) years	58.2% CBT: 60% NDLR: 44.4%	Sig. improvement in distress associated with subclinical psychotic symptoms in favour of NDRL (p=0.029). No other between-group differences in any measures (i.e. frequency/intensity of psychotic experiences, anxiety, depression, overall symptom severity, global/social/role functioning).
van der Gaag (2012) ⁵⁹ Netherlands	Primary: transition to psychosis Secondary: depression, anxiety, quality of life, social functioning, personal beliefs about illness	CBT + TAU	Post-intervention, 6 & 12 mo. post-intervention (6, 12 & 18 mo. post-baseline)	N = 201 CBTuhr + TAU: N = 98 50.0% male; mean age = 22.9 (SD 5.6) years TAU: N = 103 48.5% male; mean age = 22.6 (SD 5.5) years	77.9% CBTuhr + TAU: 14.4% TAU: 12.5%	Across both groups, 35% of participants were in remission from ARMS at 6 mo. post-baseline, 48% at 12 mo. post-baseline, and 63% at 18 mo. post-baseline. The proportion of participants who remitted was higher in the CBTuhr group than in the TAU group (70.4% vs. 57.0% at end of study; p=0.039). No sig. between-group differences at 6.12, or 18 mo. post-baseline amongst nontransitioning participants in frequency/intensity of subclinical psychotic symptoms, depression, anxiety, quality of fife, or social functioning. Distress from subclinical psychotic symptoms was significantly lower in the CBTuhr group than in the TAU group at 6 mo. post-baseline (p=0.012). Across both groups, percentage of participants with clinical depression decreased from ~60% to <20% and clinical social phobia from ~40% to <20% from baseline to 18 mo. post-baseline.
	3					

Abbreviations: ND (not described), NA (not applicable), RCT (randomised controlled trial); Treatments: CBCM (cognitive behavioural therapy with case management), CBT (cognitive behavioural therapy), MBCT (mindfulness-based cognitive therapy), NBI (needs-based intervention), NFI (needs-focused intervention), NDRL (non-directive reflective listening), PUFAs (poly-unsaturated fatty acids), SPI (specific preventive intervention), ST (supportive cherapy), SC (supportive counselling), TAU (treatment as usual), Measures; BRS (Brief Psychiatric Rating Scale), CARMS (Comprehensive Assessment of At-Risk Mental States), RI BAPPSS/PPS/BS (Early Recognizion Inventory Basic Syndrome Scale), PSI (specific preventive intervention) is and Positive spectrum Symptoms/Psychotic Positive Symptoms/Psychotic Psychotic Psychotic

problem-oriented, time-limited, and tailored to patients' needs. The key components include patient engagement, creation of a mutually-agreed problem list, formulation, normalisation of PEs and patients' interpretations of them, evaluation of alternative explanations, and behavioural experiments to challenge patients' appraisals of PEs.

Cognitive remediation. Cognitive remediation refers to behavioural training aimed at improving cognitive processes (e.g. attention, memory and executive function) (Barlati et al., 2013). The cognitive remediation intervention included in this review focuses on improving auditory processing in people with PEs (Piskulic et al., 2015). It is computer-based and includes several different exercises to improve the diverse aspects of auditory processing.

Family-focused therapy. This therapy (O'Brien et al., 2015) treats people with PEs in the context of the family. The key components include psychoeducation around topics such as symptoms, daily stressors, coping strategies, the vulnerability–stress perspective, family support, and prevention action plans. Family members learn a structured approach to defining problems, breaking down complex problems, brainstorming solutions, analysing pros and cons of possible solutions, and selecting and implementing action plans.

Family psychoeducational intervention. The included family psychoeducational intervention (O'Brien et al., 2015) was a brief, three-session process of providing education and information. The content mirrored that of the psychoeducation aspect of the FFT described above.

Mindfulness-based cognitive therapy. Mindfulness-based cognitive therapy (MBCT; Langer et al., 2010) includes psychoeducation and exercises to demonstrate the links between thinking and feeling. Specific techniques include 'Body Scan' training, mindful breathing, breathing space, yoga, and sitting meditation. The intervention uses a group-based format.

Sleep CBT. The sleep CBT included this review (Bradley et al., 2017) used the 'SleepWell' treatment package, which utilises CBT techniques to address insomnia and circadian rhythm disruption to reduce sleep disturbances. Therapists use individualised formulation of sleep problems to identify treatment targets and actigraphy data to monitor changes in sleep patterns and highlight potential areas for change.

Strengths and mindfulness-based online social therapy. This intervention, set within a social media context, takes a strengths and mindfulness-based focus, and uses a self-determination theory of motivation to foster self-efficacy and increase positive emotions (Alvarez-Jimenez et al.,

2018). The intervention provides social 'online' support moderated by expert and peer moderators. Modules addressed personal strengths, mindfulness, connecting with others, and group problem-solving to promote self-efficacy and interpersonal problem-solving.

Systemic therapy. Systemic therapy (Shi et al., 2017) is centred around systemic-constructivist and psychosocial resilience theories. The therapy focuses on solutions and resources, and encourages patients to reframe their problems and better understand their available resources in order to solve these problems.

Supportive treatments. As stated above, the category of STs includes supportive therapy, supportive counselling, non-directive reflective listening, NBI, and needs-focused intervention (Addington et al., 2011; Bechdolf et al., 2007; Kommescher et al., 2016; McGorry et al., 2013; Phillips et al., 2007; Ruhrmann et al., 2007; Shi et al., 2017; Stain et al., 2016). In general, these interventions use general counselling techniques, including warm, empathic, and non-judgmental face-to-face contact and supportive listening. They do not include active therapeutic techniques.

The quality of included studies was mixed (Table 2); 21 of the 27 reports used an RCT design, of which only 4 received a global rating of 'strong', 10 received a global rating of 'moderate', and 7 received a global rating of 'weak'. Selection bias, confounding, and drop-out were the categories that most limited the global ratings (it should be noted that a rating of 'strong' in the selection bias category is not achievable when only help-seeking patients are included. Importantly, no study was excluded in the sensitivity analyses based solely on studying a help-seeking population). The remaining four studies used a pre–post design – relatively, a much weaker study design – but none of these received a 'weak' rating in any of the applicable categories.

Primary outcome

Five reports from four studies provided the proportion of participants that remitted from PEs following psychological intervention (Ising et al., 2016; Matsumoto et al., 2018; Ruhrmann et al., 2007; Shi et al., 2017; Van der Gaag et al., 2012). Meta-analysis was not possible for the primary outcome: only two reports had the same intervention framework and comparator category, and the more recent was a follow-up of the first (Ising et al., 2016; Van der Gaag et al., 2012).

CBT. Both studies of CBT used the Comprehensive Assessment of At-Risk Mental States (CAARMS; Yung et al., 2005) to determine remission status. In an RCT examining differences between CBT + TAU versus TAU, 70.4% of participants receiving CBT + TAU had remitted

Table 2. Quality of included studies (EPHPP rating tool).

First author (year); study design	Selection bias	Study design	Confounders	Blinding	Data collection	Drop-out	Global rating ^a
Addington et al. (2011), RCT	Weak	Strong	Strong	Moderate	Strong	Weak	Weak
Alvarez-Jimenez et al. (2018), pre–post	Moderate	Moderate	NA	NA	Strong	Strong	NA
Bechdolf et al. (2007), RCT	Moderate	Strong	Strong	Moderate	Strong	Weak	Moderate
Bechdolf et al. (2005), pre-post	Moderate	Moderate	NA	NA	Strong	Strong	NA
Bradley et al. (2017), A-B	Moderate	Moderate	NA	NA	Strong	Strong	NA
Evans et al. (2017), pre-post	Moderate	Moderate	NA	NA	Strong	Moderate	NA
Ising et al. (2017), economic evaluation of RCT	Weak	Strong	Strong	Moderate	Strong	Weak	Weak
Ising et al. (2016), RCT	Moderate	Strong	Strong	Moderate	Strong	Weak	Moderate
Ising et al. (2015), economic evaluation of RCT	Weak	Strong	Strong	Moderate	Strong	Strong	Moderate
Kommescher et al. (2016), RCT	Moderate	Strong	Strong	Moderate	Strong	Moderate	Strong
Langer et al. (2010), quasi-RCT	Weak	Strong	Weak	Moderate	Strong	Weak	Weak
Matsumoto et al. (2018), pre–post	Moderate	Moderate	NA	NA	Strong	Strong	NA
McGorry et al. (2017), RCT	Moderate	Strong	Weak	Strong	Strong	Moderate	Moderate
McGorry et al. (2013), RCT	Weak	Strong	Strong	Strong	Strong	Moderate	Moderate
McGorry et al. (2002), RCT	Weak	Strong	Strong	Weak	Strong	Strong	Weak
Morrison et al. (2012), RCT	Moderate	Strong	Strong	Moderate	Strong	Weak	Moderate
Morrison et al. (2004), RCT	Moderate	Strong	Strong	Moderate	Strong	Moderate	Strong
Nelson et al. (2018), RCT	Moderate	Strong	Weak	Strong	Strong	Strong	Moderate
O'Brien et al. (2015), RCT	Moderate	Strong	Strong	Moderate	Strong	Weak	Moderate
Phillips et al. (2009), economic evaluation of RCT	Weak	Strong	Strong	Strong	Strong	Moderate	Moderate
Phillips et al. (2007), RCT	Moderate	Strong	Strong	Weak	Strong	Moderate	Moderate
Piskulic et al. (2015), RCT	Moderate	Strong	Weak	Moderate	Strong	Weak	Weak
Ruhrmann et al. (2007), RCT	Moderate	Strong	Strong	Weak	Strong	Weak	Weak
Shi et al. (2017), RCT	Moderate	Strong	Strong	Moderate	Strong	Strong	Strong
Stafford et al. (2015), pre–post	Moderate	Moderate	NA	NA	Strong	Strong	NA
Stain et al. (2016), RCT	Moderate	Strong	Weak	Moderate	Strong	Weak	Weak
Van der Gaag et al. (2012), RCT	Moderate	Strong	Strong	Moderate	Strong	Strong	Strong

EPHPP: Effective Public Health Practice Project; RCT: randomised controlled trial; NA: not applicable.

aGlobal ratings are not provided for studies with NA ratings in any category to ensure comparability of results (personal communication with EPHPP team, 19 September 2017).

from at-risk mental state (ARMS) status by 12 months post-intervention, as compared with 57.0% of participants receiving TAU only (p = 0.039) (Van der Gaag et al., 2012). The difference remained significant at mediumterm follow-up (approximately 3.5 years post-therapy),

with 76.3% of the CBT + TAU group versus 58.7% of the TAU only group in remission (p=0.04) (Ising et al., 2016). A pre–post study of CBT found ARMS remission rates of 46.2% at post-intervention and 84.6% 6 months post-intervention (Matsumoto et al., 2018).

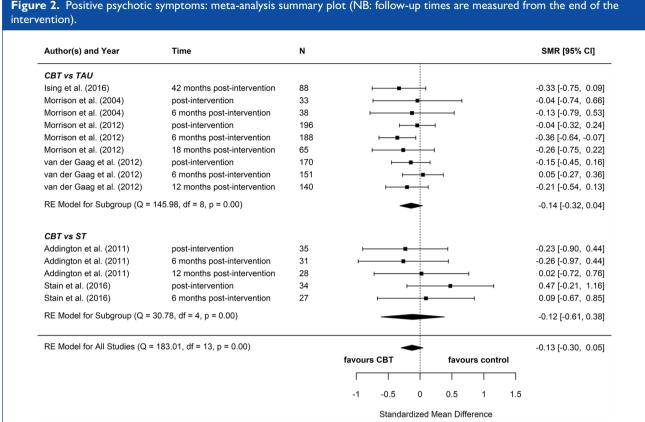


Figure 2. Positive psychotic symptoms: meta-analysis summary plot (NB: follow-up times are measured from the end of the

CBT: cognitive behavioural therapy; TAU: treatment as usual; ST: supportive treatments.

Other frameworks. An RCT comparing systemic therapy with supportive therapy found greater remission from clinical high-risk status (measured using the Scale of Prodromal Symptoms; Miller et al., 2003) among those receiving systemic therapy (61.5% versus 46.2%), but the difference was not significant (p = 0.431) (Shi et al., 2017). Finally, a trial of a needs-focused intervention found a 20.5% remission rate from all psychotic symptoms (assessed with the Early Recognition Inventory – Positive Psychosis Spectrum [ERI-PPS]; Klosterkötter et al., 2001) at post-therapy (Ruhrmann et al., 2007).

Secondary outcomes

As mentioned above, we were only able to include studies of CBT in our meta-analyses, as CBT was the only framework examined in two or more studies.

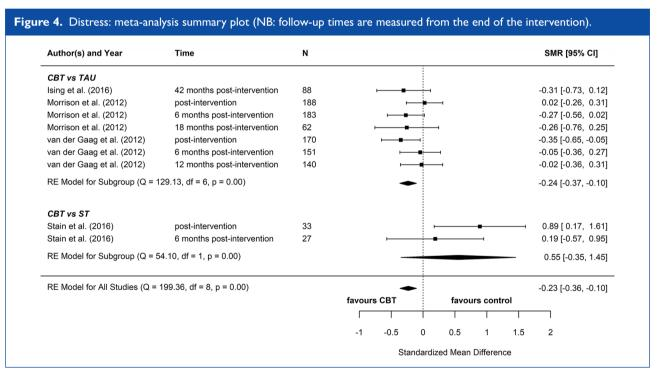
CBT. We included eight reports from seven studies in our meta-analyses (Figures 2-8), four of which compared CBT (with or without TAU) with TAU only. CBT was superior to TAU in reducing distress (pooled SMD = -0.24 favouring CBT; 95% CI = [-0.37, -0.10]). No other statistically significant differences were found for positive psychotic symptoms (pooled SMD = -0.14 favouring CBT; 95% CI = [-0.32, 0.04]), depression (pooled SMD = -0.15favouring CBT; 95% CI = [-0.35, 0.06]), anxiety (pooled SMD = -0.02 favouring CBT; 95% CI = [-0.22, 0.18]), functioning (pooled SMD = -0.09 favouring TAU; 95% CI = [-0.22, 0.04]), or quality of life (pooled SMD = -0.03 favouring TAU; 95% CI = [-0.24, 0.18]).

Four additional reports compared CBT with an ST (e.g. supportive therapy, supportive counselling or non-directive reflective listening). No statistically significant differences were found for positive psychotic symptoms (pooled SMD = -0.12 favouring CBT; 95% CI = [-0.61, 0.38]), negative psychotic symptoms (pooled SMD = 0.14 favouring ST; 95% CI = [-0.30, 0.57]), depression (pooled SMD = 0.09 favouring ST; 95% CI = [-0.33, 0.52]), anxiety (pooled SMD = -0.18 favouring CBT; 95% CI = [-0.71, [0.34]), or functioning (pooled SMD = -0.15 favouring CBT; 95% CI = [-0.29, 0.59]).

To determine whether there was a difference between the two different control groups, we included TAU and ST as predictors of SMD in a meta-regression model. Because there was not a statistically significant difference between the different control groups for any outcome, we also computed a pooled estimate for all reports regardless of comparator. When TAU and ST were collapsed into a single comparator group, CBT remained more effective than the

Figure 3. Negative psychotic symptoms: meta-analysis summary plot (NB: follow-up times are measured from the end of the SMR [95% CI] Author(s) and Year Time N CBT vs TAU Morrison et al. (2004) post-intervention 29 0.29 [-0.46, 1.05] Morrison et al. (2004) 6 months post-intervention 35 0.09 [-0.63, 0.80] RE Model for Subgroup (Q = 4.79, df = 1, p = 0.03) 0.15 [-0.57, 0.88] CBT vs ST Addington et al. (2011) post-intervention 35 0.04 [-0.63, 0.70] Addington et al. (2011) 6 months post-intervention 31 0.05 [-0.65, 0.76] Addington et al. (2011) 12 months post-intervention 28 -0.10 [-0.84, 0.64] McGorry et al. (2013) post-intervention 0.19 [-0.39, 0.77] RE Model for Subgroup (Q = 2.97, df = 3, p = 0.40) 0.14 [-0.30, 0.57] RE Model for All Studies (Q = 7.85, df = 5, p = 0.16) 0.14 [-0.23, 0.52] favours CBT favours control -0.5 1.5 Standardized Mean Difference

CBT: cognitive behavioural therapy; TAU: treatment as usual; ST: supportive treatments.



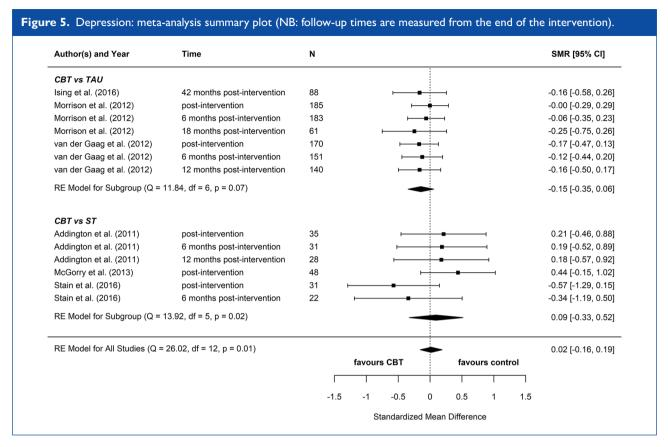
CBT: cognitive behavioural therapy; TAU: treatment as usual; ST: supportive treatments.

combined TAU/ST comparison groups at reducing distress (pooled SMD: -0.23 favouring CBT; 95% CI = [-0.36, -0.10]). There were no other statistically significant differences between CBT and controls.

Most of these meta-analyses suffered from high heterogeneity (Cochran's Q, p < 0.05). However, this measure is unreliable when the number of studies included is very low,

so although heterogeneity cannot be ruled out, it is hard to ascertain its extent.

Two reports found significant between-group differences in severity of psychotic symptoms in two distinct trials, in each instance favouring cognitive therapy (p = 0.049 and p = 0.018, respectively) (Morrison et al., 2004, 2012). A further two reports found significant between-group



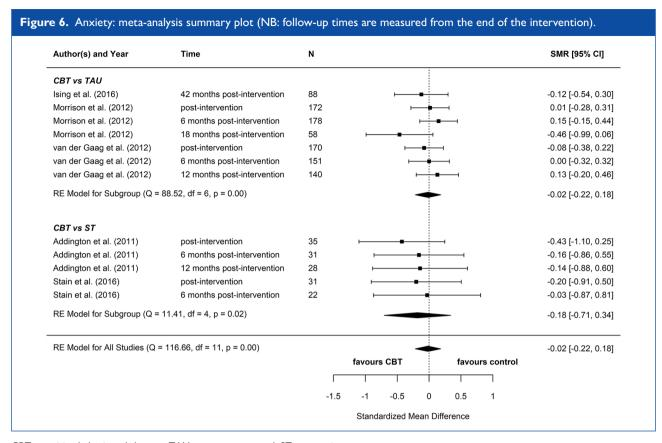
CBT: cognitive behavioural therapy; TAU: treatment as usual; ST: supportive treatments.

differences in distress, but in opposite directions: while one found lower distress among participants in the CBT group (p=0.012) (Van der Gaag et al., 2012), the other found lower distress among participants in the non-directive reflective listening (ST) group (p=0.029) (Stain et al., 2016). No RCT found any statistically significant betweengroup differences for depression, anxiety, functioning, or quality of life.

In addition, reports from three controlled (Addington et al., 2011; Bechdolf et al., 2007; McGorry et al., 2017) and four uncontrolled studies (Bechdolf et al., 2005; Evans et al., 2017; Matsumoto et al., 2018; Stafford et al., 2015) provided results of significance tests for within-group pre post changes for individuals receiving CBT (several more noted symptom improvement, but did not provide formal significance testing results). The three reports providing data on positive psychotic symptoms (Addington et al., 2011; Matsumoto et al., 2018; Stafford et al., 2015), and one of the three providing data on negative psychotic symptoms (McGorry et al., 2017) found significant improvement. Significant improvement was also noted in four of the five reports providing data on depression (Bechdolf et al., 2005; Evans et al., 2017; McGorry et al., 2017; Matsumoto et al., 2018) and functioning (Bechdolf et al.,

2005, 2007; McGorry et al., 2017; Matsumoto et al., 2018), all four reports providing data on anxiety (Addington et al., 2011; Bechdolf et al., 2005; Evans et al., 2017; Matsumoto et al., 2018), one of the two providing data on distress (Evans et al., 2017), and in the one report that provided data on quality of life (Matsumoto et al., 2018). No study found statistically significant decline in any domain.

Supportive treatments. Reports from five controlled studies (Addington et al., 2011; Bechdolf et al., 2007; Phillips et al., 2007; Ruhrmann et al., 2007; Shi et al., 2017) provided results from significance testing for within-group pre-post changes for individuals receiving supportive or needsfocused treatments. Two of four reports providing data on positive psychotic symptoms (Addington et al., 2011; Ruhrmann et al., 2007), but none of the four providing data on negative psychotic symptoms, found significant improvement. Significant improvement was noted in two of four reports providing data on depression (Addington et al., 2011; Ruhrmann et al., 2007), one of two providing data on anxiety (Addington et al., 2011), one of five providing data on functioning (Bechdolf et al., 2007), and in the one report providing data on in quality of life (Phillips et al., 2007). No study found statistically significant decline in any domain.



CBT: cognitive behavioural therapy; TAU: treatment as usual; ST: supportive treatments.

Other intervention frameworks. Four additional RCTs focused on systemic therapy (Shi et al., 2017), MBCT (Langer et al., 2010), FFT (O'Brien et al., 2015), and cognitive remediation therapy (CRT) (Piskulic et al., 2015). Only the MBCT trial showed any between-group differences in our outcomes of interest. In this study, MBCT was more effective than the control condition (a video viewing forum) at reducing anxiety from baseline to post-therapy (d=0.88, p=0.012) as well as baseline to 12-week follow-up (d=0.91, p=0.048). However, they found no other significant between-group differences for psychotic symptoms or distress (Langer et al., 2010).

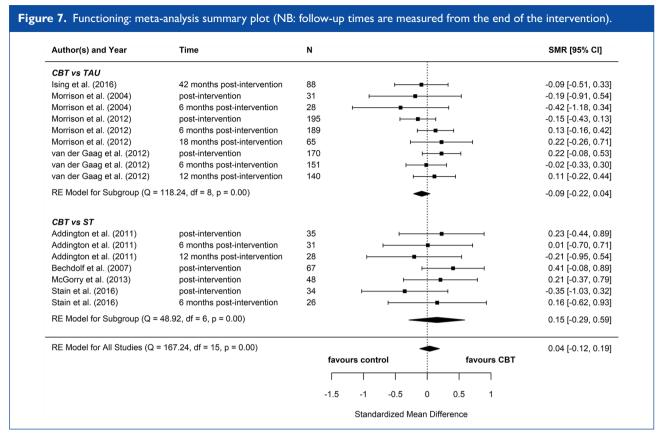
Systemic therapy, CRT and FFT were no more effective than their control treatments (supportive therapy, computer games, and family psychoeducation, respectively) (O'Brien et al., 2015; Piskulic et al., 2015; Shi et al., 2017). Although neither systemic therapy nor CRT was more effective than its control treatment, each showed within-group pre–post effects. Individuals who received systemic therapy showed significant reductions in positive symptoms (d=0.53, p=0.005) and depressive symptoms (d=0.75, p=0.010) from baseline to post-therapy, while no such changes were found for the supportive therapy group (Shi et al., 2017). Similarly, individuals assigned to CRT had significant improvements in social functioning (p<0.05) from baseline to 6 months post-intervention, while those assigned to

the computer games condition had no significant improvements (Piskulic et al., 2015).

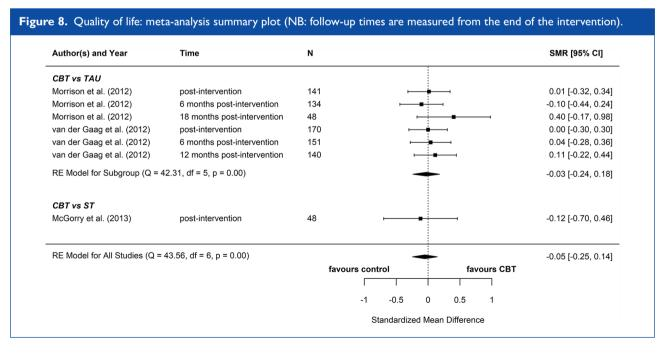
A further two uncontrolled studies examined withingroup pre–post effects of a strengths and mindfulness-based online social therapy (Alvarez-Jimenez et al., 2018) and a CBT intervention for sleep problems (Bradley et al., 2017). The former found significant improvements in social functioning (d=1.83, p<0.001) from baseline to post-intervention (Alvarez-Jimenez et al., 2018), and the latter found significant improvements in depression and quality of life (p<0.05; exact values not given). These improvements were maintained at 1 month post-therapy, at which time improvement in paranoia and hallucinations also reached significance (p<0.05; exact values not given) (Bradley et al., 2017).

Sub-group analyses

For sub-group analyses by quality, we were only able to perform two meta-analyses (for functioning and positive symptoms) due to the fact that in all other meta-analyses there was only one study without a high risk of bias in at least one category. We found no statistically significant difference between CBT and TAU in either sub-group analysis (see Supplemental Appendix E).



CBT: cognitive behavioural therapy; TAU: treatment as usual; ST: supportive treatments.



CBT: cognitive behavioural therapy; TAU: treatment as usual; ST: supportive treatments.

Components of effective interventions

We focused our components analysis on the five interventions that showed effectiveness for at least one outcome in controlled trials: three CBT (Morrison et al., 2004, 2012; Van der Gaag et al., 2012), one mindfulness-based cognitive therapy (Langer et al., 2010), and one non-directive reflective listening intervention (Stain et al., 2016) (intervention components in Supplemental Appendix D). Qualitative examination of the components of these five therapies revealed high heterogeneity: very few components were shared across the effective therapies, which is unsurprising given their differing frameworks. Furthermore, there were no 'key ingredients' that were particular to these five therapies: although there were some common components across the effective therapies (e.g. mode of delivery), these were also shared by the rapies that did not demonstrate effectiveness.

Economic studies

Four reports met inclusion criteria for the economic component of the review (summary of studies' characteristics in Supplemental Appendix F; quality assessment in Supplemental Appendix G; full economic analysis in Supplemental Appendix H). Two focused on CBT (Ising et al., 2015, 2017) and two on ST (Phillips et al., 2007, 2009).

CBT. Ising et al. (2015, 2017) reported the results of full economic evaluations in two reports, which were based on 18-month and 4-year post-baseline data, respectively, from a study conducted in the Netherlands between 2008 and 2010 comparing routine care plus CBT for the prevention of psychosis with routine care alone for individuals at ultrahigh risk aged 14 to 35 years (Rietdijk et al., 2010). At 18 months post-baseline, the authors concluded that CBT proved to be cost-saving; however, differences in costs between groups were not tested statistically. When combined with outcome data, there was some evidence to suggest that CBT plus routine care may be cost-effective compared to routine care alone, but differences were small and no assessment of uncertainty was carried out. Results were clearer at 4 years post-baseline, with evidence to suggest a high probability (>80%) of the CBT group being cost-effective compared with routine care alone.

Supportive treatments. Phillips et al. (2007, 2009) explored resource use and cost-savings in two reports, both based on data from an RCT conducted in Australia between 1996 and 1999, which compared a NBI with NBI plus a specific preventive intervention (SPI) including psychotherapy and neuroleptic medication for individuals aged 14 to 30 years at ultra-high risk (McGorry et al., 2002). Phillips et al. (2007) explored resource use from a mental health service perspective between 12 and 36 months post-randomisation.

Resource use was reported by group for some resource items and by those who did or did not develop psychosis for others. There was little difference in resource use with the exception of significantly higher mental health service use for those who did not develop psychosis in the control arm. However, sample sizes were small (total n=41) and cost differences were not tested statistically. In Phillips et al. (2009), a cost-savings analysis was undertaken for the full 36-month post-baseline follow-up period. There were no significant differences in total cost between the groups over the full follow-up. In terms of outcomes (Phillips et al., 2007), no differences in the rate of transition to psychotic disorder, level of symptomatology, or functioning between the groups were identified, therefore indicating there may be no cost-effectiveness advantage of the intervention.

Discussion

This systematic review and meta-analysis included 27 reports concerning 21 studies of psychological interventions for PEs and aimed to determine their effectiveness and cost-effectiveness for improving a range of clinical and functional outcomes. In terms of the proportion of participants remitting from PEs, we found preliminary evidence from one RCT and one uncontrolled study for the potential effectiveness of CBT. We did not find meta-analytic evidence that CBT improved PEs on a continuous scale, though it is likely that our analyses were underpowered to detect small effects. While two individual RCTs favoured CBT over TAU for reducing the severity of psychotic symptoms, this effect was not consistent across all controlled studies. CBT, sleep CBT, and systemic therapy – but not ST – also showed promise in terms of within-group pre-post improvements in psychotic symptoms.

For our other non-psychotic secondary outcomes (depression, anxiety, functioning, distress and quality of life), only the meta-analysis of distress outcomes revealed evidence of comparative effectiveness, by which CBT was more effective than comparators. However, a high degree of heterogeneity cannot be ruled out in this meta-analysis, meaning that CBT may not reduce distress in all implementation scenarios in this patient population. Two individual trials showed a significant effect on distress, but in opposite directions. The only other RCT evidence of effectiveness was for mindfulness CBT, which significantly reduced participants' anxiety symptoms. Low-quality evidence from uncontrolled studies showed that a number of therapies were effective for at least one non-psychotic clinical or functional outcome, including CBT, sleep CBT, systemic therapy, CRT, and mindfulness online social therapy. Supportive treatments were fairly effective at improving anxiety and depression, but not other outcomes.

The overall quality of studies included in the effectiveness component of the review was variable. While most reports (21 of the 27) focused on data from RCTs (the gold

standard study design for investigating intervention effect), all but four of these received a rating indicating high risk of bias in at least one of the rating categories. High rates of attrition were the predominant reason for lower ratings, followed by high chance of selection bias. The six non-randomised, uncontrolled studies, although prone to the significant biases associated with low-quality study design, did not receive any rating indicating high risk of bias in any other applicable category (these were not rated in terms of blinding or confounders).

Economic data meeting the inclusion criteria were only available in four publications, which used data from two RCTs, one focusing on CBT and the other focusing on an intervention that included psychotherapy and antipsychotic medication. Both interventions were targeted at young adults at ultra-high risk of psychosis. The included economic studies were methodologically strong, meeting most of the Drummond checklist quality assessment criteria (Drummond and Jefferson, 1996). The economic studies focusing on CBT indicate that the addition of CBT to routine care has a high probability of being cost-effective compared to routine care alone in this ultra-high risk group.

Several previous systematic reviews and meta-analyses have examined the effectiveness of psychological, pharmacological, and nutritional interventions for people with PEs. Although most reviews focused primarily on transition (and four focused exclusively on transition), seven (Davies et al., 2018b; Devoe et al., 2019; Hutton and Taylor, 2014; Marshall and Rathbone, 2011; Okuzawa et al., 2014; Stafford et al., 2013; Van der Gaag et al., 2013) also reported selected secondary outcomes that do correspond with the current review's focus, specifically psychotic symptoms (Davies et al., 2018b; Devoe et al., 2019; Marshall and Rathbone, 2011; Okuzawa et al., 2014; Stafford et al., 2013), distress (Hutton and Taylor, 2014; Okuzawa et al., 2014), depression (Marshall and Rathbone, 2011; Okuzawa et al., 2014; Stafford et al., 2013), anxiety (Marshall and Rathbone, 2011; Okuzawa et al., 2014), functioning (Hutton and Taylor, 2014; Marshall and Rathbone, 2011; Okuzawa et al., 2014; Van der Gaag et al., 2013), and quality of life (Hutton and Taylor, 2014; Marshall and Rathbone, 2011; Okuzawa et al., 2014; Stafford et al., 2013). Importantly, no prior review has included a consideration of remission from PEs. None of these reviews (including the review upon which current UK clinical guidelines are based) has found strong evidence to support the effectiveness of any particular psychological intervention for improving our outcomes of interest within this population. In general, these reviews reflect our own results. However, departing from previous findings, we found meta-analytic evidence that distress was significantly reduced after CBT as compared with control treatments (TAU/ST). It is possible that distress is a significant, under-measured, and under-reported outcome in the literature; indeed, only two previous reviews have reported distress as an outcome. Distress is an important factor to individuals with PEs as reductions can be interpreted as improvement, despite residual symptoms (Byrne and Morrison, 2014; Fowler et al., 2018; Law and Morrison, 2014); consequently, a broader consideration of this outcome is warranted.

Major treatment guidelines currently recommend CBT for the treatment of people at-risk for developing psychosis (Addington et al., 2017; Early Psychosis Guidelines Writing Group and EPPIC National Support Program, 2016; NICE, 2014; Schmidt et al., 2015). In the United Kingdom, NICE (2014) highlights the value of CBT for preventing transition to frank psychotic disorder. However, recent meta-analytic evidence published since the creation of these guidelines suggests that CBT for populations at-risk for developing psychosis may not be superior to other inventions in preventing transition (Davies et al., 2018a), although it is important to note that concerns have been raised about both the methodology and interpretation of results in this review (Nelson et al., 2018a). Our findings provide initial evidence that, while doubts remain about its effectiveness in terms of preventing transition to psychosis, CBT may nevertheless be more effective than other approaches at promoting remission from PEs and reduction of associated distress, and thus may still be considered as a potentially useful intervention for treating people with PEs. Conversely, when the aim of psychological intervention is to reduce other clinical symptoms (e.g. depression and anxiety) or functional impairment associated with PEs, CBT falls short in demonstrating effectiveness as compared with other treatments. This is an important shortcoming, as poor clinical and functional outcomes may serve to perpetuate mental ill health that may still require more than just monitoring for changes in post-CBT persistent symptoms, as currently recommended by NICE (2014).

Strengths and limitations

This review has a number of important strengths and addresses key gaps in the literature concerning psychological interventions for people with PEs. First, to our knowledge, we were the first to meta-analyse studies across such a broad range of clinical and functional outcomes. Second, we focus on remission from PEs, a new and important outcome that was developed in collaboration with our lived experience advisory panel. Third, we include economic outcomes, which again have not been reviewed previously. Fourth, we review a large number of studies not included in any other review, including, importantly, studies of newer, non-CBT frameworks.

These strengths notwithstanding, our review, and in particular our meta-analyses, has a number of limitations. First, each meta-analysis included a small number of reports, each of which had a limited number of participants (sometimes short of the recruitment target). This will have reduced our power to detect small, but potentially clinically

meaningful, treatment effects. We aimed to increase power by including multiple study follow-up points within each meta-analysis. Although we could also have combined outcomes to reduce the total number of meta-analyses (and also the probability of type I error), we chose not to do this as (1) sometimes outcomes changed in different directions following intervention (e.g. see Langer et al., 2010), and (2) Cochrane warns against combining heterogeneous outcomes (see section 9.1.4) (Higgins and Green, 2011). Second, the high number of meta-analyses performed will have increased the probability of false positive results, which is particularly important in our analyses due to the fact that we found only one significant effect. Third, we could not rule out high heterogeneity within our meta-analyses. Fourth, our decision to group several therapy types under 'supportive therapy' was not without limitations; for example, patients under TAU conditions may well receive CBT for other mental health problems outside of PEs (e.g. depression or anxiety). Fifth, our exclusion criteria regarding age range and antipsychotic use may limit the generalisability of our findings to younger populations or patients prescribed antipsychotic medication as part of their treatment plan. Sixth, in terms of the studies themselves, while many utilised randomised controlled designs, the overall methodological quality was not high; only four studies received a global rating of 'high' on the quality rating tool. Finally, we acknowledge that we were not able to fulfil all a priori review aims. While the review was ambitious, we contend that it was not possible to predict which aims could and could not be accomplished. Furthermore, we believe that highlighting gaps in the literature is an important step in moving the field forward.

Conclusion

This review has clear clinical relevance and will be central in the development of a new therapeutic framework for IAPT, as well as for other programmes aiming to address PEs in primary mental healthcare settings internationally. The broad aims, comprehensive outcomes, and specific selection criteria all reflect this purpose. The review will ensure any decisions concerning treatment development and treatment selection for people with PEs within primary care are supported by the most recent and high-quality evidence. Overall, our findings indicate that clinicians must consider a wider range of clinical and functional outcomes as well as interventions for people with PEs that go beyond strategies for preventing transition to psychotic disorders. Our systematic review and meta-analysis suggest that, despite its limited effectiveness in preventing transitions, CBT may be useful to reduce the distress associated with PEs and cost-effective in comparison with treatment as usual. However, the scarcity of studies focusing on remission from PEs and improvement of other non-psychotic

clinical and functional outcomes suggests a need for further research into psychological treatments for this population.

Acknowledgements

The authors are very grateful to medical librarians Veronica Phillips and Isla Kuhn at the University of Cambridge Clinical School, who helped design the search strategies for this review. The authors also thank the members of our Lived Experience Advisory Panel for their contributions to the design of this research.

Author Contributions

J.P., P.B.J., L.L., D.R., J.G., J.S. and E.S. conceived the review design. J.P. is the guarantor of the review. E.S., D.R., C.K., M.H., J.S., N.G., J.H., P.F., D.F., S.B., P.B.J and J.P. contributed to the design of the search strategy. E.S., D.R., J.S., M.H., S.B. and J.P. drafted the original manuscript draft. C.K., L.L., J.G., J.H., P.F., D.F., N.G., S.B. and P.B.J. contributed to the review of manuscript drafts. All authors approved the final version of the manuscript.

Declaration of Conflicting Interests

The author(s) declared the following potential conflicts of interest with respect to the research, authorship, and/or publication of this article: S.B., D.F., P.F., J.G., J.H., C.K., L.L., J.P., D.R. and E.S. declare no conflicts of interest. N.G. reports grants from Wellcome Trust and personal fees from book publishers and training events (outside the submitted work). P.B.J. reports personal fees from Lundbeck, Ricordati, and Janssen scientific advisory boards (outside the submitted work). J.S. reports personal fees from IESO Digital Health (outside the submitted work).

Funding

The author(s) disclosed receipt of the following financial support for the research, authorship, and/or publication of this article: This paper presents independent research funded by the National Institute for Health Research (NIHR) under its Programme Grant for Applied Research Programme (reference number RP-PG-0616-20003). The views expressed are those of the authors and not necessarily those of the NIHR or the Department of Health and Social Care. The funding body had no role in study design; collection, analysis, or interpretation of data; the writing of the report; or decision to submit the paper.

ORCID iD

Emma Soneson https://orcid.org/0000-0003-1666-3012

Supplemental Material

Supplemental material for this article is available online.

References

Addington J, Addington D, Abidi S, et al. (2017) Canadian treatment guidelines for individuals at clinical high risk of psychosis. *The Canadian Journal of Psychiatry* 62: 656–661.

Addington J, Epstein I, Liu L, et al. (2011) A randomized controlled trial of cognitive behavioral therapy for individuals at clinical high risk of psychosis. Schizophrenia Research 125: 54–61.

Alvarez-Jimenez M, Gleeson JF, Bendall S, et al. (2018) Enhancing social functioning in young people at Ultra High Risk (UHR) for psychosis: A pilot study of a novel strengths and mindfulness-based online social therapy. Schizophrenia Research 202: 369–377.

- Armijo-Olivo S, Stiles CR, Hagen NA, et al. (2012) Assessment of study quality for systematic reviews: A comparison of the Cochrane Collaboration Risk of Bias Tool and the Effective Public Health Practice Project Quality Assessment Tool: Methodological research. Journal of Evaluation in Clinical Practice 18: 12–18.
- Barlati S, Deste G, De Peri L, et al. (2013) Cognitive remediation in schizophrenia: Current status and future perspectives. Schizophrenia Research and Treatment 2013: 156084.
- Bechdolf A, Veith V, Schwarzer D, et al. (2005) Cognitive-behavioral therapy in the pre-psychotic phase: An exploratory study. *Psychiatry Research* 136: 251–255.
- Bechdolf A, Wagner M, Veith V, et al. (2007) Randomized controlled multicentre trial of cognitive behaviour therapy in the early initial prodromal state: Effects on social adjustment post treatment. *Early Intervention in Psychiatry* 1: 71–78.
- Bradley J, Freeman D, Chadwick E, et al. (2017) Treating sleep problems in young people at ultra-high risk of psychosis: A feasibility case series. *Behavioural and Cognitive Psychotherapy* 46: 276–291.
- Broome MR, Woolley JB, Johns LC, et al. (2005) Outreach and support in south London (OASIS): Implementation of a clinical service for prodromal psychosis and the at risk mental state. *European Psychiatry* 20: 372–378.
- Byrne RE and Morrison AP (2014) Young people at risk of psychosis: Their subjective experiences of monitoring and cognitive behaviour therapy in the early detection and intervention evaluation 2 trial. Psychology and Psychotherapy: Theory, Research and Practice 87: 357–371.
- Cannon TD, Cadenhead K, Cornblatt B, et al. (2008) Prediction of psychosis in youth at high clinical risk: A multisite longitudinal study in North America. Archives of General Psychiatry 65: 28–37.
- Cornblatt B, Lencz T and Obuchowski M (2002) The schizophrenia prodrome: Treatment and high-risk perspectives. Schizophrenia Research 54: 177–186.
- Davies C, Cipriani A, Ioannidis JPA, et al. (2018a) Lack of evidence to favor specific preventive interventions in psychosis: A network metaanalysis. World Psychiatry 17: 196–209.
- Davies C, Radua J, Cipriani A, et al. (2018b) Efficacy and acceptability of interventions for attenuated positive psychotic symptoms in individuals at clinical high risk of psychosis: A network meta-analysis. *Frontiers in Psychiatry* 9: 187.
- Deeks JJ, Higgins JPT, Altman DG, et al. (2018) Analysing data and undertaking meta-analyses (Draft version 13 September 2018). In: Higgins J, Thomas J, Chandler J, et al. (eds) Cochrane Handbook for Systematic Reviews of Interventions. London: Cochrane, pp. 243–296.
- Devoe DJ, Farris MS, Townes P, et al. (2019) Attenuated psychotic symptom interventions in youth at risk of psychosis: A systematic review and meta-analysis. *Early Intervention in Psychiatry* 13: 3–17.
- Drummond MF and Jefferson TO (1996) Guidelines for authors and peer reviewers of economic submissions to the BMJ: The BMJ Economic Evaluation Working Party. BMJ 313: 275–283.
- Drummond MF, Sculpher MJ, Claxton K, et al. (2015) Methods for the Economic Evaluation of Health Care Programmes. Oxford: Oxford university press.
- Early Psychosis Guidelines Writing Group and EPPIC National Support Program (2016) Australian Clinical Guidelines for Early Psychosis, 2nd Edition. Parkville, VIC, Australia: Orygen – The National Centre of Excellence in Youth Mental Health.
- Evans C, Forrester A, Jarrett M, et al. (2017) Early detection and early intervention in prison: Improving outcomes and reducing prison returns. The Journal of Forensic Psychiatry & Psychology 28: 91–107.

- Fernández-Castilla B, Beretvas SN, Onghena P, et al. (2019) *Multilevel Models in Meta-Analysis: A Systematic Review of Their Application and Suggestions*. Trier: ZPID (Leibniz Institute for Psychology Information).
- Flach C, French P, Dunn G, et al. (2015) Components of therapy as mechanisms of change in cognitive therapy for people at risk of psychosis: Analysis of the EDIE-2 trial. *The British Journal of Psychiatry* 207: 123–129.
- Fowler D, Hodgekins J, French P, et al. (2018) Social recovery therapy in combination with early intervention services for enhancement of social recovery in patients with first-episode psychosis (SUPEREDEN3): A single-blind, randomised controlled trial. *The Lancet Psychiatry* 5: 41–50.
- Fusar-Poli P, Nelson B, Valmaggia L, et al. (2012) Comorbid depressive and anxiety disorders in 509 individuals with an at-risk mental state: Impact on psychopathology and transition to psychosis. *Schizophrenia Bulletin* 40: 120–131.
- Granö N, Karjalainen M, Suominen K, et al. (2011) Poor functioning ability is associated with high risk of developing psychosis in adolescents. *Nordic Journal of Psychiatry* 65: 16–21.
- Higgins JPT and Green S (2011) Cochrane Handbook for Systematic Reviews of Interventions. New York: John Wiley & Sons.
- Hui C, Morcillo C, Russo DA, et al. (2013) Psychiatric morbidity, functioning and quality of life in young people at clinical high risk for psychosis. Schizophrenia Research 148: 175–180.
- Hutton P and Taylor PJ (2014) Cognitive behavioural therapy for psychosis prevention: A systematic review and meta-analysis. *Psychological Medicine* 44: 449–468.
- Hutton P, Bowe S, Parker S, et al. (2011) Prevalence of suicide risk factors in people at ultra-high risk of developing psychosis: A service audit. *Early Intervention in Psychiatry* 5: 375–380.
- Ising HK, Kraan TC, Rietdijk J, et al. (2016) Four-year follow-up of cognitive behavioral therapy in persons at ultra-high risk for developing psychosis: The Dutch Early Detection Intervention Evaluation (EDIE-NL) Trial. Schizophrenia Bulletin 42: 1243–1252.
- Ising HK, Lokkerbol J, Rietdijk J, et al. (2017) Four-year cost-effectiveness of cognitive behavior therapy for preventing first-episode psychosis: The Dutch Early Detection Intervention Evaluation (EDIE-NL) Trial. *Schizophrenia Bulletin* 43: 365–374.
- Ising HK, Smit F, Veling W, et al. (2015) Cost-effectiveness of preventing first-episode psychosis in ultra-high-risk subjects: Multi-centre randomized controlled trial. *Psychological Medicine* 45: 1435–1446.
- Kelleher I, Lynch F, Harley M, et al. (2012) Psychotic symptoms in adolescence index risk for suicidal behavior: Findings from 2 population-based case-control clinical interview studies. Archives of General Psychiatry 69: 1277–1283.
- Klosterkötter J, Hellmich M, Steinmeyer EM, et al. (2001) Diagnosing schizophrenia in the initial prodromal phase. Archives of General Psychiatry 58: 158–164.
- Kommescher M, Wagner M, Pützfeld V, et al. (2016) Coping as a predictor of treatment outcome in people at clinical high risk of psychosis. *Early Intervention in Psychiatry* 10: 17–27.
- Langer ÁI, Cangas AJ and Gallego J (2010) Mindfulness-based intervention on distressing hallucination-like experiences in a nonclinical sample. *Behaviour Change* 27: 176–183.
- Law H and Morrison AP (2014) Recovery in psychosis: A Delphi study with experts by experience. Schizophrenia Bulletin 40: 1347–1355.
- Liberati A, Altman DG, Tetzlaff J, et al. (2009) The PRISMA statement for reporting systematic reviews and meta-analyses of studies that evaluate healthcare interventions: Explanation and elaboration. PLoS Medicine 339: b2700.
- McGorry PD, Hartmann JA, Spooner R, et al. (2018) Beyond the 'at risk mental state' concept: Transitioning to transdiagnostic psychiatry. World Psychiatry 17: 133–142.
- McGorry PD, Nelson B, Markulev C, et al. (2017) Effect of ω-3 polyunsaturated fatty acids in young people at ultrahigh risk for psychotic

- disorders: The NEURAPRO randomized clinical trial. *JAMA Psychiatry* 74: 19–27.
- McGorry PD, Nelson B, Phillips LJ, et al. (2013) Randomized controlled trial of interventions for young people at ultra-high risk of psychosis: Twelve-month outcome. *The Journal of Clinical Psychiatry* 74: 349–356.
- McGorry PD, Yung AR, Phillips LJ, et al. (2002) Randomized controlled trial of interventions designed to reduce the risk of progression to first-episode psychosis in a clinical sample with subthreshold symptoms. Archives of General Psychiatry 59: 921–928.
- Marshall M and Rathbone J (2011) Early intervention for psychosis. Cochrane Database of Systematic Reviews 6: CD004718.
- Matsumoto K, Ohmuro N, Tsujino N, et al. (2018) Open-label study of cognitive behavioural therapy for individuals with at-risk mental state: Feasibility in the Japanese clinical setting. *Early Intervention in Psychiatry* 13: 137–141.
- Miller TJ, McGlashan TH, Rosen JL, et al. (2002) Prospective diagnosis of the initial prodrome for schizophrenia based on the structured interview for prodromal syndromes: Preliminary evidence of interrater reliability and predictive validity. *American Journal of Psychiatry* 159: 863–865.
- Miller TJ, McGlashan TH, Rosen JL, et al. (2003) Prodromal assessment with the structured interview for prodromal syndromes and the scale of prodromal symptoms: Predictive validity, interrater reliability, and training to reliability. *Schizophrenia Bulletin* 29: 703–715.
- Morrison AP and Barratt S (2009) What are the components of CBT for psychosis? A Delphi study. *Schizophrenia Bulletin* 36: 136–142.
- Morrison AP, French P, Stewart SLK, et al. (2012) Early detection and intervention evaluation for people at risk of psychosis: Multisite randomised controlled trial. *BMJ* 344: e2233.
- Morrison AP, French P, Walford L, et al. (2004) Cognitive therapy for the prevention of psychosis in people at ultra-high risk: Randomised controlled trial. *The British Journal of Psychiatry* 185: 291–297.
- National Institute for Health and Care Excellence (NICE) (2014) Psychosis and schizophrenia in adults: prevention and management: Clinical guideline (CG178). Available at: www.nice.org.uk/guidance/cg178/ chapter/recommendations#ftn.footnote_2 (accessed 3 September 2019)
- Nelson B, Amminger GP and McGorry PD (2018a) Recent meta-analyses in the clinical high risk for psychosis population: Clinical interpretation of findings and suggestions for future research. Frontiers in Psychiatry 9: 502.
- Nelson B, Amminger GP, Yuen HP, et al. (2018b) NEURAPRO: A multicentre RCT of omega-3 polyunsaturated fatty acids versus placebo in young people at ultra-high risk of psychotic disorders – Medium-term follow-up and clinical course. NPJ Schizophrenia 4: 11.
- Nelson B, Sass LA and Škodlar B (2009) The phenomenological model of psychotic vulnerability and its possible implications for psychological interventions in the ultra-high risk ('prodromal') population. *Psychopathology* 42: 283–292.
- O'Brien MP, Miklowitz DJ and Cannon TD (2015) Decreases in perceived maternal criticism predict improvement in subthreshold psychotic symptoms in a randomized trial of family-focused therapy for individuals at clinical high risk for psychosis. *Journal of Family Psychology* 29: 945–951.
- Okuzawa N, Kline E, Fuertes J, et al. (2014) Psychotherapy for adolescents and young adults at high risk for psychosis: A systematic review. *Early Intervention in Psychiatry* 8: 307–322.
- Perez J, Russo DA, Stochl J, et al. (2018) Common mental disorder including psychotic experiences: Trailblazing a new recovery pathway within the Improving Access to Psychological Therapies programme in England. Early Intervention in Psychiatry 12: 497–504.
- Perlis RH, Uher R, Ostacher M, et al. (2011) Association between bipolar spectrum features and treatment outcomes in outpatients with major depressive disorder. Archives of General Psychiatry 68: 351–360.
- Phillips LJ, Cotton S, Mihalopoulos C, et al. (2009) Cost implications of specific and non-specific treatment for young persons at ultra high

- risk of developing a first episode of psychosis. *Early Intervention in Psychiatry* 3: 28–34.
- Phillips LJ, McGorry PD, Yuen HP, et al. (2007) Medium term follow-up of a randomized controlled trial of interventions for young people at ultra high risk of psychosis. *Schizophrenia Research* 96: 25–33.
- Piskulic D, Barbato M, Liu L, et al. (2015) Pilot study of cognitive remediation therapy on cognition in young people at clinical high risk of psychosis. *Psychiatry Research* 225: 93–98.
- Popay J, Roberts H, Sowden A, et al. (2006) Guidance on the conduct of narrative synthesis in systematic reviews. A Product from the ESRC Methods Programme Version 1: b92.
- Rietdijk J, Dragt S, Klaassen R, et al. (2010) A single blind randomized controlled trial of cognitive behavioural therapy in a help-seeking population with an at risk mental state for psychosis: The Dutch Early Detection and Intervention Evaluation (EDIE-NL) trial. *Trials* 11: 30.
- Ruhrmann S, Bechdolf A, Kühn K-U, et al. (2007) Acute effects of treatment for prodromal symptoms for people putatively in a late initial prodromal state of psychosis. *The British Journal of Psychiatry* 191: s88–s95.
- Schmidt SJ, Schultze-Lutter F, Schimmelmann BG, et al. (2015) EPA guidance on the early intervention in clinical high risk states of psychoses. *European Psychiatry* 30: 388–404.
- Shi J, Wang L, Yao Y, et al. (2017) Systemic therapy for youth at clinical high risk for psychosis: A pilot study. Frontiers in Psychiatry 8: 211.
- Soneson E, Russo D, Knight C, et al. (2019) Psychological interventions for people with psychotic experiences: Protocol for a systematic review and meta-analysis. *Systematic Reviews* 8: 124.
- Stafford E, Hides L and Kavanagh DJ (2015) The acceptability, usability and short-term outcomes of get real: A web-based program for psychotic-like experiences (PLEs). *Internet Interventions* 2: 266–271.
- Stafford MR, Jackson H, Mayo-Wilson E, et al. (2013) Early interventions to prevent psychosis: Systematic review and meta-analysis. BMJ 346: f185.
- Stain HJ, Bucci S, Baker AL, et al. (2016) A randomised controlled trial of cognitive behaviour therapy versus non-directive reflective listening for young people at ultra high risk of developing psychosis: The detection and evaluation of psychological therapy (DEPTh) trial. Schizophrenia Research 176: 212–219.
- Valiji Bharmal A, Goodyer I and Wilkinson P (2015) Are psychotic features in adolescents with depression a predictor of severity? Paper presented at the congress of psychiatry medforum, Wisla.
- van der Gaag M, Nieman DH, Rietdijk J, et al. (2012) Cognitive behavioral therapy for subjects at ultrahigh risk for developing psychosis: A randomized controlled clinical trial. Schizophrenia Bulletin 38: 1180–1188.
- van der Gaag M, Smit F, Bechdolf A, et al. (2013) Preventing a first episode of psychosis: Meta-analysis of randomized controlled prevention trials of 12 month and longer-term follow-ups. *Schizophrenia Research* 149: 56–62.
- Viechtbauer W (2010) Conducting meta-analyses in R with the metafor package. J Stat Softw 36: 1–48.
- Wigman JTW, Van Os J, Abidi L, et al. (2014) Subclinical psychotic experiences and bipolar spectrum features in depression: Association with outcome of psychotherapy. *Psychological Medicine* 44: 325–336.
- Yates K, Lång U, Cederlöf M, et al. (2019) Association of psychotic experiences with subsequent risk of suicidal ideation, suicide attempts, and suicide deaths: A systematic review and meta-analysis of longitudinal population studies. *JAMA Psychiatry* 76: 180–189.
- Yung AR, McGorry PD, McFarlane CA, et al. (1996) Monitoring and care of young people at incipient risk of psychosis. *Schizophrenia Bulletin* 22: 283–303.
- Yung AR, Pan Yuen H, McGorry PD, et al. (2005) Mapping the onset of psychosis: The comprehensive assessment of at-risk mental states. Australian and New Zealand Journal of Psychiatry 39: 964–971.
- Yung AR, Phillips LJ, Yuen HP, et al. (2003) Psychosis prediction: 12-month follow up of a high-risk ('prodromal') group. Schizophrenia Research 60: 21–32.