The Integrated Proactive Surveillance System for Prostate Cancer

Haibin Wang^{*,1}, Mahendra Yatawara¹, Shao-Chi Huang¹, Kevin Dudley¹, Christine Szekely², Stuart Holden³ and Steven Piantadosi⁴

¹Research Informatics Core, Samuel Oschin Comprehensive Cancer Institute, Cedars-Sinai Medical Center, Los Angeles, CA 90048, USA

²Clinical Research Office, Samuel Oschin Comprehensive Cancer Institute, Cedars-Sinai Medical Center, Los Angeles, CA 90048, USA

³Louis Warschaw Prostate Cancer Center, Cedars-Sinai Medical Center, Los Angeles, CA 90048, USA

⁴Samuel Oschin Comprehensive Cancer Institute, Cedars-Sinai Medical Center, Los Angeles, CA 90048, USA

Abstract: In this paper, we present the design and implementation of the integrated proactive surveillance system for prostate cancer (PASS-PC). The integrated PASS-PC is a multi-institutional web-based system aimed at collecting a variety of data on prostate cancer patients in a standardized and efficient way. The integrated PASS-PC was commissioned by the Prostate Cancer Foundation (PCF) and built through the joint of efforts by a group of experts in medical oncology, genetics, pathology, nutrition, and cancer research informatics. Their main goal is facilitating the efficient and uniform collection of critical demographic, lifestyle, nutritional, dietary and clinical information to be used in developing new strategies in diagnosing, preventing and treating prostate cancer.

The integrated PASS-PC is designed based on common industry standards – a three tiered architecture and a Service-Oriented Architecture (SOA). It utilizes open source software and programming languages such as HTML, PHP, CSS, JQuery, Drupal and MySQL. We also use a commercial database management system – Oracle 11g. The integrated PASS-PC project uses a "confederation model" that encourages participation of any interested center, irrespective of its size or location. The integrated PASS-PC utilizes a standardized approach to data collection and reporting, and uses extensive validation procedures to prevent entering erroneous data. The integrated PASS-PC controlled vocabulary is harmonized with the National Cancer Institute (NCI) Thesaurus. Currently, two cancer centers in the USA are participating in the integrated PASS-PC project.

The final system has three main components: 1. National Prostate Surveillance Network (NPSN) website; 2. NPSN *myConnect* portal; 3. Proactive Surveillance System for Prostate Cancer (PASS-PC). PASS-PC is a cancer Biomedical Informatics Grid (caBIG) compatible product. The integrated PASS-PC provides a foundation for collaborative prostate cancer research. It has been built to meet the short term goal of gathering prostate cancer related data, but also with the prerequisites in place for future evolution into a cancer research informatics platform. In the future this will be vital for successful prostate cancer studies, care and treatment.

Keywords: Cancer research informatics, service-oriented architecture, prostate cancer, proactive surveillance, multi-center clinical data database, caBIG.

INTRODUCTION

Prostate cancer is a cancer that forms in tissues of the prostate (a gland in the male reproductive system found below the bladder and in front of the rectum). It is the most common cancer affecting men in the United States. More than 200,000 new cases are expected to be diagnosed in 2011 [1]. The majority of diagnosed men will not have disease that will result in prostate cancer specific mortality; however, nearly 30,000 men will die from prostate cancer this year. The introduction of serum prostate specific antigen (PSA) screening (around 1990) led to a transient increase in

prostate cancer diagnosis. Furthermore, the pattern of initial presentation of patients shifted to men with low volume disease. The long natural history of this disease has been characterized [2] and as a result has raised concerns that there may be excessive use of local intervention in men with low risk disease. This is accentuated by the recognized morbidity of the various forms of local therapy. In 2011, the initial report from the Veterans Administration sponsored PIVOT study [3] demonstrated a lack of mortality benefit for men with low-risk prostate cancer who underwent surgical intervention. Conversely, in ongoing active surveillance series, it has been shown that approximately one third of men deemed appropriate for active surveillance show evidence of progression that merits consideration of intervention while the remainder either remain stable and eventually terminate follow-up or, due to excessive anxiety,

^{*}Address correspondence to this author at the Research Informatics Core, Samuel Oschin Comprehensive Cancer Institute, Cedars-Sinai Medical Center, Los Angeles, CA, 90048, USA; Tel: (01)310-423-3315; Fax: (01)310-423-4020; E-mail: haibin.wang@cshs.org

elect to proceed with therapy despite a lack of evidence of progression [4].

These data together underscore the need for understanding the natural history and biology of low-risk disease and the impact of the practice patterns of active surveillance on men with low risk disease. Several academic institutions have programs of active surveillance in which men with low-risk cancers have undergone intense observation. Low-risk cancers are typically those which 1) are small volume prostate cancers that cannot be felt on a prostate examination (digital rectal exam) and 2) lack aggressive histological morphology (microscopic appearance). These active surveillance routines have been institution specific; as such, a more comprehensive active surveillance approach is necessary. Active surveillance that is accompanied with biospecimen collection represents a key need in prostate cancer research and an evolution of this process has been coined "pro-active surveillance".

Currently, there are many open source and commercial clinical data management systems available such as Research Electronic Data Capture (REDCap) [5], OpenClinica [6], and Medidata [7], etc. Here, we give a brief overview of REDCap and OpenClinica.

REDCap is a secure Web application for building and managing online surveys and databases. It employs a novel workflow methodology and the software solution is designed for rapid development and deployment of electronic data capture tools to support clinical and translational research [2]. It is built using PHP and MySQL.

OpenClinica is powerful software for collecting and managing clinical trial data. It allows you to build your own studies, design electronic Case Report Forms (eCRFs), and conduct a full range of Electronic Data Capture (EDC) and Clinical Data Management (CDM) functions. It is a Webbased system and is built using J2EE and Oracle or PostgreSQL.

The integrated PASS-PC is a Web-based distributed, heterogeneous clinical data system developed to support the research study entitled "Active Surveillance of Prostate Cancer" for multi-center clinical sites.

The study has two objectives:

Primary Objective

To carefully observe men (active surveillance) with screened detected low risk prostate cancer and manage them without immediate curative intervention.

Secondary Objective

To explore urine and serum collected in order to develop and evaluate new and existing biomarkers for prostate cancer, evaluate biomarker changes, study gene expression profiles, and evaluate nuclear proteins.

Web-based data management systems offer great potential for facilitating the conduct of large scale or multicenter clinical studies [8-11]. Investigators and researchers working across multiple sites with varying infrastructure can access data and analytical tools in these systems on a realtime basis, minimizing the logistical challenges in multicenter collaboration, providing improved monitoring capability, and facilitating new mechanisms for producing high quality validated data [10]. The integrated PASS-PC is a Health Insurance Portability and Accountability Act (HIPAA) compliant and caBIG [12] compatible Web-based clinical data management system incorporating three main components:

- 1. National Prostate Surveillance Network (NPSN) website an informational website for proactive surveillance of prostate cancer;
- 2. NPSN *myConnect* Portal A secure patient registration web portal;
- 3. PASS-PC Secure study management portal for researchers and study coordinators.

The integrated PASS-PC is based on a legacy stand-alone Microsoft Access database developed by John Hopkins University in 2006. After investigation of REDCap, OpenClinica, and Medidata, etc., we decided to design and implement an in-house system to 1) facilitate migration of data from the legacy Access database and 2) efficiently integrate with the NPSN *myConnect* database.

METHODS

The integrated PASS-PC team elected to use a "confederation model" [13], as opposed to traditional data repository or network models that assume control of an individual center's data. A confederation model assumes that each participating site retains all rights to the acquired data that can be used by other integrated PASS-PC participants only after obtaining required permissions and approved by its Institutional Review Board (IRB). It is essential to have a standardized approach to data collection and reporting for this model to be successful.

The integrated PASS-PC is designed and implemented based on common industry standards – a three tiered distributed architecture and a Service-Oriented Architecture (SOA).

Based on the legacy standalone MS Access database developed by John Hopkins, the integrated PASS-PC defines and establishes the criteria for standardization of collection forms and identified research questions that must be addressed. Baseline and followup questionnaires and a dietary food frequency questionnaire (FFQ) have been implemented in the integrated PASS-PC.

The integrated PASS-PC establishes a core data set of information to which all participating centers must contribute. The core data elements include the most common questions used in clinical, nutritional, and quality of life studies. Additionally, the core data set includes the following data elements: registering institution, staff member performing data entry, and patient identification code.

Patients will provide information on demographic, lifestyle, physical activity, dietary habits, family history, male and female relatives' health, and medical history; whereas information on diagnostic studies, pathology/ staging, treatment, surgeries, and biospeciments can only be provided by research coordinator.

The integrated PASS-PC controlled vocabulary is harmonized with NCI Thesaurus. The data elements have

been defined based on the NCI Cancer Data Standards Registry and Repository (caDSR) [14].

First, the data model is built using the open source data modeling software – ArgoUML [15], and metadata is created based on NCI's controlled vocabulary. Next, the Unified Modeling Language (UML) data model is loaded into the NCI's caDSR production server. Finally, the data definition language (DDL) script for Oracle database is generated from the data model. The process flow for the system model design is shown in Fig. (1).

According to step 1, we first need to create the object and data models for the underlying PASS-PC database. Here, we

use ArgoUML 0.28, a free open source application, to create the models. The output of this procedure is a UML (XML format) file. Screenshots of the partial object and data models in ArgoUML are shown in Figs. (2, 3), respectively.

The PASS-PC web application is developed using HTML, PHP, CSS and JQuery with an Oracle 11g backend database. The Apache web server and Oracle database server are running on the Red Hat Linux.

The NPSN website is developed using PHP and the Drupal content management framework, and runs on the Red Hat Linux Apache web server.

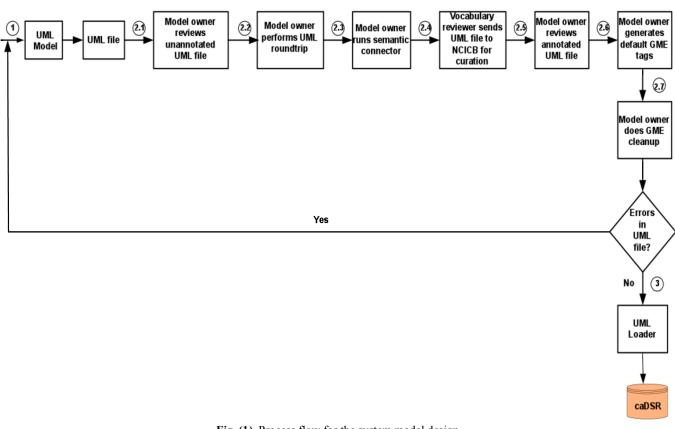


Fig. (1). Process flow for the system model design.

The algorithmic steps for the process flow are described as:

Begin

Step 1: Build the object and data models using UML modeling tool such as ArgoUML or Enterprise Architect [16].

Step 2: There are several separate steps in running Semantic Integration Workbench (SIW):

Step 2.1 (by Model Owner): Review unannotated XML Metadata Interchange (XMI) or UML file built in Step 1.

Step 2.2 (by Model Owner): Perform XMI or UML roundtrip.

Step 2.3 (by Model Owner): Run semantic connector.

If no errors such as invalid data types and "unbounded array" in model found in steps 2.1-2.3, then proceed to step 2.4; otherwise, go to step 1 to correct the errors and repeat steps 2.1-2.3.

Step 2.4 (by Vocabulary Reviewer): Send XMI or UML file via email to the NCICB to curate the file.

Step 2.5 (by Model Owner): Review annotated XMI or UML file.

Step 2.6 (by Model Owner): Generate default Global Model Exchange (GME) tags.

Step 2.7 (by Model Owner): GME cleanup.

If no errors found in steps 2.4-2.7, then proceed to step 3; otherwise, go to step 1 to correct the errors and repeat steps 2.1-2.7.

Step 3: Run UML Loader by the NCICB to load the approved annotated XMI or UML file into the caDSR.

End.

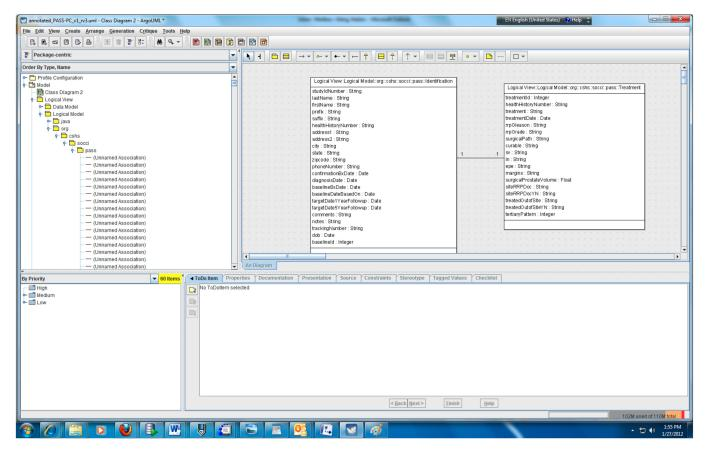


Fig. (2). Partial object model of the PASS-PC.

The patient's registration web portal (*myConnect*) has a login interface on the NPSN website and utilizes a MySQL backend database.

The MySQL and Oracle databases are located on the two different physical Red Hat Linux database servers at CSMC's Enterprise Information Services (EIS) data center. These two databases exchange stored patient health information (PHI) in an encrypted format *via* Web Service call. In current project's phase I stage, there is only unidirectional information flow – from *myConnect*'s MySQL database to PASS-PC's Oracle database *via* Web Service on hourly basis. In project's phase II stage, there will be bidirectional information flow between myConnect's MySQL database and PASS-PC's Oracle database *via* Web Service.

The high level system architecture is shown in Fig. (4).

Fig. (5) displays the procedure for determining patient's eligibility for the study. Fig. (6) shows the procedure of PASS-PC connectivity to NPSN and *myConnect* web portals.

Cedars-Sinai Medical Center is the Data Coordinating Center (DCC) for this Active Surveillance study. Multiple clinic sites will be able to simultaneously access and store PHI in the integrated PASS-PC. As such, security is the first priority in designing the system in order to meet HIPAA compliance.

In keeping with the CSMC's EIS standards, the web server is SSL encrypted and all browsers accessing the server will use https. This applies to both internal and external users.

User logins to databases associated with integrated PASS-PC is via 2-factor authentication utilizing username, password and control-ID.

Authenticated users will be presented with different web interfaces based on their respective user role such as Program Administrator, Research Coordinator orViewer which is assigned by a system administrator at the time of user registration. A program administrator can view, edit and add PHI records in the PASS-PC database. He/she can also add new users to its site. A program administrator can generate different types of reports based on various database queries and export reports in a format compatible with common statistical software packages such as SAS. A research coordinator can view, edit and add PHI records in the PASS-PC database. He/she can also generate reports based on various database queries and export reports in a format compatible with common statistical software packages such as SAS. A viewer can only view PHI records and generate reports.

All users belong to a clinical site and are restricted to accessing PHI associated with that site.

All PHI is stored in an encrypted format in both PASS-PC and *myConnect* databases.

Passwords are also encrypted and are set at a minimum of 12 characters and must include one number, one upper case letter, one lower case letter and one special character.

The Integrated Proactive Surveillance System for Prostate Cancer

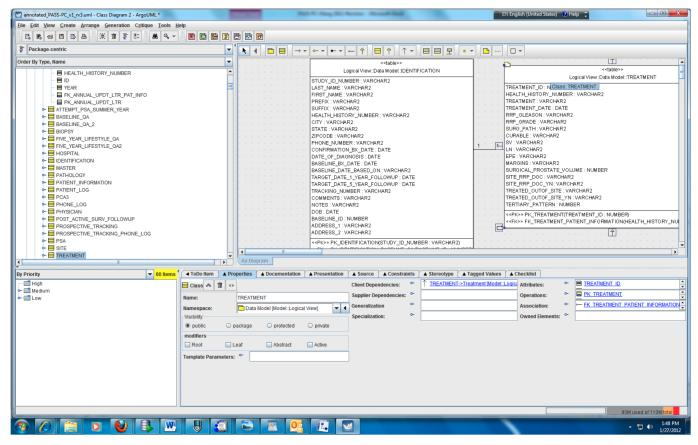


Fig. (3). Partial data model of the PASS-PC.

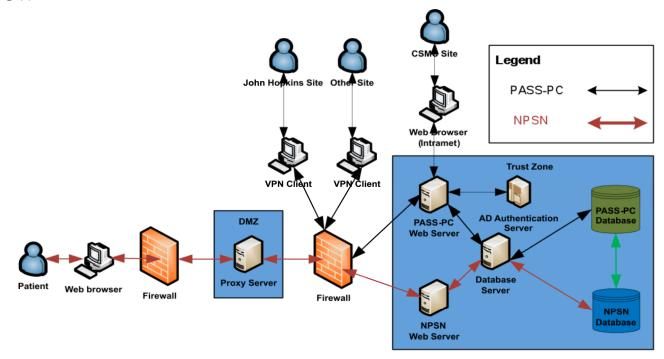


Fig. (4). The high level system architecture of the integrated PASS-PC.

All users will be forced to change their passwords on initial login and every six months thereafter.

All users will be automatically logged out after 10 minutes of inactivity.

RESULTS

The integrated PASS-PC is implemented as a cancer research informatics data repository to support the proactive surveillance for prostate cancer study. Fig. (7) presents the

screenshot of the query interface for generating various reports which can be downloaded and imported into standard statistics software.

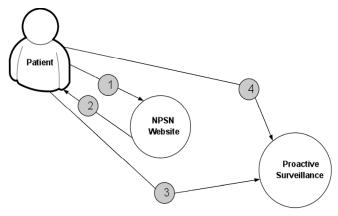


Fig. (5). The procedure for determining patient's elgibility for the study. 1. Patient calculates eligibility. 2. Site returns results and next steps. 3. Patient meets with physician for initial consultation. 4. Physician validates that patient is eligible.

The integrated PASS-PC uses a two-factor authentication methodology to prevent unauthorized access to the system. User of the system needs to provide the correct username and password to pass the first layer of authentication, and then he/she has to provide the correct control id to pass the second layer of authentication. The integrated PASS-PC maintains an audit trail of all data entries and user activities to protect the authenticity, integrity and confidentiality of all data entries.

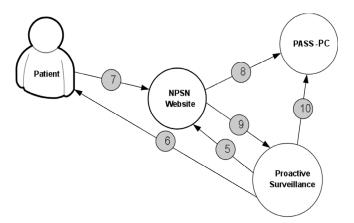


Fig. (6). The procedure of PASS-PC connectivity to NPSN and *myConnect* web portals. Coordinator logs into *myConnect* web portal and creates username, temporary password and control id. 5. Coordinator provides username, password and control id to patient. 6. Patient signs into *myConnect* web portal and completes online enrollment forms. 7. Baseline data sent to PASS-PC database when patient completesenrollment. 8. Coordinator receives auto email upon patient enrollment submission. 9. Coordinator logs into PASS-PC to access patient data (can only access own site data).

An entry is inserted into USER_AUDIT table whenever the following actions occur:

- a. User logs in to the PASS-PC database
- b. User logs out of the PASS-PC database

w.passpc.csmc.edu:443/reportHome.php?status=reportview&pass_pc_id=0	£ - 👩 - 🞯 - 🔯 -		רַז דע מין ביי אווע שיין פיין אווע מין איז	۹ م
(b-t			Report	
100		Pro-Active Surve	illance System for Prostate Cancer	
Welcome, David Wang			help Logout	
Recruitment 🕤 Lifestyle Re	search 😒 Patient Clinic Visits 😒	1 Yr Follow-up 😒 5 Yr Follow-up 😒	FFQ > Identification > Report > Profile > Administration >	
Home > Report				
		Report		
Tables				
Check ALL tables				
BASELINE_QA	BASELINE_QA_2	2 BIOPSY	☑ FFQ_ANALYSIS	
FFQ_RAW	FIVE_YEAR_LIFE		FESTYLE_QA2 IDENTIFICATION	
PATHOLOGY	PATIENT_INFOR			
PHONE_LOG		SURV_FOLLOWUP	_TRACKING PROSPECTIVE_TRACKING_PHONE_LOG	
E PSA	TREATMENT	TURP		
This is the contents of				
SUP_B1	SUP_B6	SUP_B12	SUP_FOL	
SUP_COP	SUP_SE	SUP_RIBO	SUP_MG	
SUP_NIAC	VEGSRV	E FRUITSRV	GRAINSRV	
MEATSRV	DAIRYSRV	E FATSRV	GLOBVEG	
CLOBFRT	GLOBCER	GINKGO	GINGSENG	
ST_JOHN_WORT	KAVAKAVA	ECHINACEA	MELATONIN	
DHEA	GLUCOSAMINE	OTHER_BOTANICALS	NO_NONVIT_SUPP	
OUTLBFOR	OUTLAFTR	N_SKIP	N_NOSERV	
N_FDSDAY	PCT_SMAL	PCT_MEDS	CT_LARG	
PCT_XLS	N_ONCES	PCT_COL1	PCT_COL9	
	N_HIGRUP	FIXYN	N_FIXES	
	N_ERRORS	H_EAT		
	GI_BREAD	GL_BREAD	WHOLEGRAIN	
GL_GLUC	FOL_FORT	FOL_DFE	GROUP_ID	

Fig. (7). Query interface for generating report in PASS-PC.

Variables included in entry of USER_AUDIT table are presented in Table 1.

 Table 1.
 Definition of Variables in the USER_AUDIT Table

Variable Name	Definition
USER_ID	Specific identification number of the database User
LOGIN_TIME	The system date and time when the user logged in and began a session
LOGOUT_TIME	The system date and time when the user logged out and ended a session
IP_ADDRESS	The IP address of the computer where the user accesses the database

An entry is inserted into OPERATION_AUDIT table whenever the following actions occur:

- a. User views a specific record
- b. User edits a specific record
- c. User creates a new record

Variables included in entry of OPERATION_AUDIT table are presented in Table 2.

Table 2.Definition of Variables in the OPERATION_AUDIT
Table

Variable Name	Definition	
USER_ID	Specific identification number of the database User	
TIME_STAMP	The system date and time that the action was performed	
TABLE	The specific table name where the action occurred	
COLUMN	The specific table column name where the action occurred	
OPERATION_TYPE	The specific action that was performed by the user	
OLD_VALUE	The original value that existed prior to the new action	
NEW_VALUE	The new value that exists subsequent to the action	

Currently, there are about 800 prior patients in John Hopkins site needed to be re-consented to transfer their legacy data into the integrated PASS-PC. Currently, Cedars-Sinai Medical Center and John Hopkins Hospital are two participating sites. As a cancer research informatics computing platform for proactive surveillance for prostate cancer study, the integrated PASS-PC would lead to a better understanding and treatment of men with low risk prostate cancer.

The integrated PASS-PC is a multi-disciplinary project. Its success is based on the collaborative efforts of multiple individuals and teams with expertise in medical oncology, genetics, pathology, prostate cancer, nutrition, and information technology. The NPSN website and myConnect web portal can be accessed at: http://www.npsn.net:443.

The PASS-PC can be accessed by participating clinic sites at: http://www.passpc.csmc.edu:443.

DISCUSSION

The integrated PASS-PC project, as a unique web-based, caBIG compatible and multi-center clinical data management system, has high reliability and extensibility. The integrated PASS-PC offers a number of benefits to its users, including: i) standardized data elements, vocabulary and forms for data collection; ii) high quality data validation for data entry; iii) highest level network and data security by firewall, vpn, two factor authentication, data encryption and audit trail; iv) generating various reports in spreadsheet format based on dynamic queries of data elements.

PCCR [13], a pancreatic cancer collaborative registry, is a multi-institutional Web-based system aimed to collect a variety of data on pancreatic cancer patients and high-risk subjects in a standard and efficient way. PCCR also utilized a "confederation model" as its architecture. Similar to the integrated PASS-PC, PCCR also adopted standardized data element, controlled vocabulary and forms for data collection. PCCR's controlled vocabulary is in harmonization with NCI Thesaurus, as the same resource used by the integrated PASS-PC. Both systems follow the NCI caBIG compatible standards. The differences between the integrated PASS-PC and PCCR are: i) the integrated PASS-PC is developed in HTML, PHP, CSS, JQuery, Drupal, MySQL and Oracle 11g. PCCR is developed in Java/JSP and Oracle 10g; ii) the integrated PASS-PC consists of three components: NPSN website, NPSN mvConnect portal and PASS-PC. It is based on the three-tier and service-oriented architecture. NPSN *myConnect* portal communicates with the PASS-PC through web service calls on an hourly basis. PCCR is a centralized registry.

BCCR [17], a breast cancer collaborative registry, is a multicenter Web-based system aimed to collect and manage a variety of data on breast cancer patients and breast cancer survivors. BCCR is developed by following the same methodology as PCCR, so it is similar to the integrated PASS-PC except that the differences we listed above between the integrated PASS-PC and PCCR.

Kong MY, *et al.* [18] described an ontology-based framework for clinical research databases. The Ontology-Based eXtensible data model (OBX) was developed to serve as a framework for clinical research data in the Immunology Database and Analysis Portal (ImmPort). Similar to the integrated PASS-PC, OBX is a relatively simple conceptual model. The difference between two systems is that the integrated PASS-PC is a specialized system for proactive surveillance for prostate cancer study; OBX is a general data model for an immunology database and analysis portal.

In the market, REDCap, OpenClinica and Medidata are good clinical data management systems. But these systems are not suitable for this project because we need to migrate the legacy data stored in the MS Access database and the inhouse software provides greater flexibility, control, extensibility and range of import/export options. The integrated PASS-PC has a user-friendly graphical user interface (GUI) to help access the patient health information in the database. The security is first priority in designing and implementing the system. The current system also has some limitations. For example, it does not support the storage and retrieval of biospecimen images, and it does not integrate with other EMR systems currently running at Cedars-Sinai Medical Center.

CONCLUSIONS

The integrated PASS-PC project utilizes open source software and industry standards-based technologies in order to design, develop and deploy an extensible and integrative clinical data management platform. The design of the system follows the NCI's caBIG paradigm to facilitate the integration among heterogeneous data systems and information sharing among these data systems.

The design principles of the integrated PASS-PC are generalized and should be informative to analogous efforts and programs.

Currently, the project is in phase I stage -unidirectional information flow from NPSN *myConnect* database to the PASS-PC database. Phase II is in the planning stage to implement bidirectional information flow between *myConnect* database and the PASS-PC database.

ACKNOWLEDGEMENTS

We thank the Prostate Cancer Foundation (PCF) for their donation in support of this project. We also thank Drs. Spencer Soohoo and Bob Varney for their support of providing the computing infrastructures in CSMC's EIS Data Center.

REFERENCES

[1] Jemal A, Bray F, Center MM, Ferlay J, Ward E, Forman D. Global cancer statistics. CA Cancer J Clin 2011; 61: 69-90.

Received: December 5, 2011

Revised: January 31, 2012

Accepted: February 16, 2012

© Wang et al.; Licensee Bentham Open.

- [2] Pound CR, Partin AW, Eisenberger MA, Chan DW, Pearson JD, Walsh PC. Natural history of progression after PSA elevation following radical prostatectomy. JAMA 1999; 281(17): 1591-7.
- [3] American Urological Association, PIVOT study. [cited 2012 Jan. 26]; Available from: http://clinicaltrials.gov/ct2/show/NCT00007 644.
- [4] Tosoian JJ, Trock BJ, Landis P, et al. Active surveillance program for prostate cancer: an update of the Johns Hopkins experience. J Clin Oncol 2011; 29: 2185-2190.
- [5] Harris P, Taylor R, Thielke R, Payne J, Gonzalez N, Conde J. Research electronic data capture (REDCap) – A metadata-driven methodology and workflow process for providing translational research informatics support. J Biomed Info 2009; 42: 377-81.
- [6] OpenClinica [cited 2011 July 20]; Available from: https: //www.openclinica.com/
- [7] Medidata [cited 2011 July 20]; Available from: http://www.mdsol. com/
- [8] Avidan A, Weissman C, Sprung CL. An internet web site as a data collection platform for multicenter research. Anesth Analg 2005; 100(2): 506-11.
- [9] Cooper CJ, Cooper SP, del Junco DJ, Shipp EM, Whitworth R, Cooper SR. Web-based data collection: detailed methods of a questionnaire and data gathering tool. Epidemiol Perspect Innov 2006; 3: 1.
- [10] Tran VA, Johnson N, Redline S, Zhang GQ. OnWARD: Ontologydriven web-based framework for multi-center clinical studies. J Biomed Inform 2011, doi: 10.1016/j.jbi.2011.08.019
- [11] Zhang GQ, Siegler T, Saxman P, et al. VISAGE: a query interface for clinical research. Proceedings of the 2010 AMIA clinical research informatics summit, San Francisco, March 12-13; 2010.
- [12] Eschenbach A, Buetow K. Cancer informatics vision: caBIG[™]. Caner Inform 2006; 2: 22-4.
- [13] Sherman S, Shats O, Ketcham MA, et al. PCCR: Pancreatic cancer collaborative registry. Cancer Informatics 2011; 10: 83-91.
- [14] Cancer Data Standards Registry and Repository (caDSR) [cited 2011 July 20]; Available from: https://cabig.nci.nih.gov/concepts /caDSR/
- [15] ArgoUML [cited 2011 July 20]; Available from: http://argouml .tigris.org/
- [16] Enterprise Architect [cited 2011 July 20]; Available from: http:// www.sparxsystems.com/
- [17] Sherman S, Shats O, Fleissner E, et al. Multicenter breast cancer collaborative registry. Cancer Inform 2011; 10: 217-26.
- [18] Kong MY, Dahlke C, Xiang Q, Qian Y, Karp D, Scheuermann RH. Toward an ontology-based framework for clinical research databases. J Biomed Info 2011; 44: 48-58.

This is an open access article licensed under the terms of the Creative Commons Attribution Non-Commercial License (http://creativecommons.org/licenses/by-nc /3.0/) which permits unrestricted, non-commercial use, distribution and reproduction in any medium, provided the work is properly cited.