## **RESEARCH**

# Morphometric Differentiation in *Cornops aquaticum* (Orthoptera: Acrididae): Associations With Sex, Chromosome, and Geographic Conditions

María Luciana Romero, 1,2,3 Pablo César Colombo, 1,2 and María Isabel Remis 1,2

<sup>1</sup>Laboratorio de Genética de la Estructura Poblacional, Departamento de Ecología, Genética y Evolución, Instituto IEGEBA (CONICET-UBA), Facultad de Ciencias, Exactas y Naturales, Universidad de Buenos Aires, Argentina

<sup>2</sup>Present address: Intendente Güiraldes 2160, Ciudad Universitaria, C1428EGA, Buenos Aires, Argentina

Subject Editor: Phillippe Usseglio-Polatera

J. Insect Sci. 14(164): 2014; DOI: 10.1093/jisesa/ieu026

ABSTRACT. The water-hyacinth grasshopper Cornops aquaticum (Bruner) (Orthoptera: Acrididae) is native to South America and inhabits lowlands from southern Mexico to central Argentina and Uruguay. This grasshopper feeds and lays eggs on species from the genera Eichhornia and Pontederia. Particularly, Eichhornia crassipes is considered "the world's worst water weed," and the release of C. aquaticum was proposed as a form of biological control. Morphometric variation on the chromosomally differentiated populations from the middle and lower Paraná River and its possible association with geographic, sex, and chromosomal conditions was analyzed. Significant phenotype variation in C. aquaticum population was detected. C. aquaticum presents body-size sexual dimorphism, females being bigger than males. Female-biased sexual size dimorphism for all five analyzed traits was detected. The assessment of variation in sexual size dimorphism for tegmen length showed that this trait scaled allometrically, indicating that males and females did not vary in a similar fashion. The detected allometry was consistent with Rensch's rule demonstrating greater evolutionary divergence in male size than in female size and suggests that males are more sensitive to environmental condition. The analysis of morphometric variation in the context of chromosome constitution showed that the presence of fusion 1/6 was related to body-size variation. Fusion carriers displayed bigger body size than standard homozygotes. Besides, a positive relationship between tegmen length and the number of fused chromosomes was detected, showing a chromosome dose effect. Because the highest frequency of fusions has been found in the lower Paraná River, a marginal environment for this species, the results found would support the hypothesis that some supergenes located in the fusions may be favored in the southern populations, thus contributing to the establishment and maintenance of the polymorphism.

Key Words: morphometric variation, semiaquatic grasshopper, sex dimorphism, chromosome rearrangement

The water-hyacinth grasshopper Cornops aquaticum (Bruner) (Orthoptera: Acrididae) is native to South America and inhabits lowlands from southern Mexico (23° N) to central Argentina and Uruguay (35° S; Adis et al. 2007). This grasshopper lives in close relationship to species from the genera *Eichhornia* and *Pontederia*, on which it feeds and lays eggs (Adis and Junk 2003, Adis et al. 2004). Particularly, the water hyacinth Eichhornia crassipes is considered "the world's worst water weed": being introduced elsewhere as an ornamental, this plant has become invasive especially as a result of the lack of natural enemies, obstructing canals, clogging ditches, overgrowing lakes and rivers, and preventing people from free access to water (Center et al. 2002, Aguilar et al. 2003). Attempts to control this weed have led to several control method proposals, expensive and with limited success (Oberholzer and Hill 2001, Aguilar et al. 2003, Albright et al. 2004). Because Perkins (1974) found that C. aquaticum was one of the most harmful insects associated with water hyacinths, its release was proposed as a form of biological control (Ferreira and Vasconcellos-Neto 2001, Oberholzer and Hill 2001, Aguilar et al. 2003). Although C. aquaticum can feed on a variety of aquatic plants, its life cycle is closely associated with the genus Eichhornia because other plant species are unsuitable for their endophytic oviposition (Capello et al. 2010).

Understanding the success of this semiaquatic species as a biological control requires detailed information about diversity and spatial structure of populations.

Recently, chromosome studies have revealed that in the middle and lower courses of the Paraná River, the southernmost part of its distribution, this grasshopper species exhibits karyotype variation. The chromosome number of *C. aquaticum* is modified by the occurrence of

three centric fusions, also called Robertsonian (Rb) translocations (Mesa 1956; Mesa et al. 1982; Colombo 2007, 2008, 2009). As many other chromosomal rearrangements, centric fusions are thought to cause reduction in fertility in structural heterozygotes due to meiotic irregularities (Hewitt 1979). As a matter of fact, proximal chiasma frequency in the trivalents of structural heterozygotes is correlated with malorientation of the trivalent, thus leading to aneuploid gametes (Colombo 2009). However, Colombo (2007, 2009) found that in these populations, chiasma redistribution occurs in both fusion homozygotes and heterozygotes, reducing proximal chiasma frequency and overall recombination due to the loss of independent segregation. Although areas in the middle and lower Paraná River are considered as ecologically marginal environments for this species, Rb translocations increase southward, showing a geographical cline (Colombo 2008).

Body size-related traits have been the center of many evolutionary studies describing intraspecific variability because they are easily observable characters on which natural selection may act. Many studies in insects have shown that body-size characters are usually associated with several adult fitness components in natural populations (Santos et al. 1988, 1992; Hasson et al. 1993; Norry et al. 1995; Remis et al. 2000; Colombo et al. 2001; Rosetti et al. 2007). Effects of natural selection shaping morphometric variation could differ over males and females, thus creating sexual size dimorphism (SSD) patterns (Slatkin 1984, Fairbairn 1997). Sexual dimorphism was defined as "any consistent difference between males and females beyond the basic functional portions of the sex organs" (Wilson 1975). There are several examples on which females display larger body sizes than males (Ridley 1983, Fairbairn 1997). Larger females would have higher fecundity, measured

<sup>&</sup>lt;sup>3</sup>Corresponding author, e-mail: mlucianar@hotmail.com

through ovariole number or laid egg number and egg size (Roff 1992, Blanckenhorn 2000, Akman and Whitman 2008).

Body size-related traits exhibit continuous variation as a consequence of polygenic segregation and environmental influence (Falconer and Mackay 1996). There is evidence of several chromosomal rearrangements, including Rb translocations, shaping the number and position of chiasmata and therefore affecting potentially genetic recombination (Bidau 1990, 1993; Bidau and Martí 2005; Colombo 2007, 2008). As a consequence, chromosomal rearrangement polymorphisms have been also associated with morphometric traits, introducing further variation on which natural selection may act (Butlin et al. 1982, Colombo 1989, Hasson et al. 1992, Remis 1997).

The aim of our study was to analyze morphometric variation on the chromosomally differentiated populations of *C. aquaticum* belonging to the middle and lower Paraná River and to evaluate its possible association with geographic, sex, and chromosomal conditions.

#### **Materials and Methods**

Biological Material and Morphometric Measurements. Adult males and females of *C. aquaticum* (Orthoptera: Leptysminae) were collected during March–April from six natural Argentine populations: "Laguna Pampín" located in the Corrientes Province; "Santa Fe" and "Rosario" belonging to the Santa Fe Province; and "San Pedro," "Tigre," and "Zarate" localized in the Buenos Aires Province. The first set of data includes 108 males sampled in five localities during 2005 (Table 1). The second dataset consists of 78 individuals (41 females and 37 males) from five localities sampled during 2011 (Table 1). Grasshoppers from the Laguna Pampin population were collected on *Eichhornia azurea*, whereas individuals from all other populations were collected on *E. crassipes*.

All specimens were measured for six morphometric traits: total length (length from the phastigium to the articulation between the third coxa and third femur), third femur length, third tibia length, thorax length, thorax height, and tegmen length. Morphometric traits were measured on the right side of the insect, and by the same observer (P.C.C.), with an ocular micrometer (1 mm = 48 ocular units).

## Data Analysis.

Morphometric Variation Among Populations. We tested the statistical significance of differences in morphometric traits among populations and between sexes using nonparametric multivariate analyses of variance (np-MANOVA). np-MANOVA evaluates differences between two or more groups based on any distance measure and does not require the assumption of multivariate normality (Anderson 2001). This technique was applied using the Euclidean distance.

We also used nonparametric Kruskal–Wallis (KW) tests considering "population" as the independent factor and each morphometric trait as a dependent variable to identify phenotype among-population differences within 2005 male, 2011 male, and 2011 female samples. In the same way, KW tests were applied to analyze temporal phenotype differences within each population considering "year" as the independent factor and each morphometric trait as a dependent variable, based on samples of males collected in 2005 and 2011.

We performed a nonparametric multidimensional scaling (np-MDS) to get a graphical representation of individuals based on morphometric

Table 1. Geographic data of natural populations of *C. aquaticum* collected in Argentina

Populations	Longitude (°)	Latitude ( $^{\circ}$ )	Sample year(s)
Laguna Pampín	58° 51′ W	27° 28′ S	2005-2011
Santa Fe	60° 43′ W	31° 65′ S	2005-2011
Rosario	60° 39′ W	32° 57′ S	2005
San Pedro	59° 41′ W	33° 39′ S	2005-2011
Zarate	59° 02′ W	34° 06′ S	2005-2011
Tigre	58° 35′ W	34° 25′ S	2011

Euclidean dissimilarities. np-MDS is a multivariate ordering technique that represents the relationships among objects in a reduced number of dimensions, taking into consideration their similarities and dissimilarities. The "stress" value was used as a measure of the model's fitting (Kruskal 1964): the higher the value of the stress, the worse the fitting of the model. According to Kruskal (1964), stress values of 0.1 are considered acceptable, while the optimal stress value is 0.

These nonparametric analyses were applied because variables including thorax measurements did not fit the normal distribution even after using different transformations.

Sexual Size Dimorphism. To study SSD, we considered tegmen length as a measure of body size because it allows us to extend our dataset by incorporating the data of natural South American populations of *C. aquaticum* previously collected on *E. crassipes* and measured by Adis et al. (2008). This trait was measured in both studies according to the same criteria (sensu Carbonell 2002). To graphically analyze sexual dimorphism, we estimated SSD as the ratio of the male mean value to the female mean value (Smith 1999).

As suggested by Fairbairn (1997), allometry for SSD was estimated from the log-log plot of male size against female size. We used reduced major axis (RMA) regression to estimate the slope (b) of the relationship between log10-transformed measurements for males and females (Fairbairn 1997). We tested the hypothesis that b=1 (no allometry for SSD) with the Clarke's T statistic with adjusted degrees of freedom (Clarke 1980).

Morphometric Variation Associated With Karyotype. The standard karyotype of *C. aquaticum* is composed of 22 acrocentric autosomes and an X0–XX sex determination system (Mesa 1956, Mesa et al. 1982, De França Rocha et al. 2004). Natural Argentine populations of this species are polymorphic for three centric fusions (Fig. 1). Previous cytogenetic studies showed that the Laguna Pampin population is monomorphic without fusions and the Santa Fe and Rosario populations have very low fusion frequencies, whereas in Tigre the opposite situation is found: almost all individuals are homozygous for the three centric fusions. Only the San Pedro and Zarate populations are polymorphic, the first with low fusion frequencies (Colombo 2008).

To assess the relationships between chromosome rearrangements and phenotypes, we scored body- size-related traits of individuals from polymorphic populations where different karyotype classes had been previously characterized at the chromosome level (Colombo 2008).

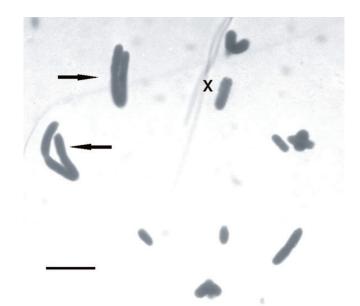


Fig. 1. Metaphase I plate of male *C. aquaticum* heterozygote for two fusions (full arrow). Scale bar =  $10 \, \mu m$ .

Statistical analyses were performed using datasets from Zárate and San Pedro populations sampled during 2005. Data were transformed to standardized deviations from the mean value for each trait in each population to avoid between-population variation. To analyze the effect of chromosome constitution on the morphometric traits, fusion dosage per individual was coded as "0" (unfused homozygote), "1" (heterozygote), or "2" (fusion homozygote). Variations in body size-related traits due to the fusion dosage were analyzed by nonparametric KW tests, considering "fusion dosage per individual" as the independent factor and each morphometric trait as the dependent variable, and by means of Kendall correlations.

np-MANOVA was performed to see overall differences among karyotypes for the group of morphometric traits. np-MDS was also performed to describe multivariate similarities among individuals with the same karyotype.

KW tests and correlation analyses were performed using STATISTICA (Statistica Statsoft Inc. 1996). RMA regression was performed with lmodel2 package for R version 2.15.1 software (Legendre 2012). np-MANOVA and np-MDS analyses were performed using PAST 2.16 software (PAST, 2012) and Vegan package for R version 2-16-32 software (Vegan, 2013).

## Results

Morphometric Variation Among Populations. Considerable bodysize variation was observed among natural populations of the grasshopper C. aquaticum (Table 2). MDS ordination of the Euclidean distance matrix based on the 2011 dataset has shown a clear spatial distribution between sexes, whereas weak differentiation among populations has been revealed within male and female groups (stress value = 0.038; Fig. 2). The np-MANOVA based on the first two coordinates of individuals in MDS clearly demonstrated highly significant differences between sexes (F = 175.89, P = 0.0005) and marginally significant differences among populations (F = 1.95, P = 0.07). No interaction (population  $\times$  sex) was found, with females exhibiting higher mean values for each trait measured (F = 1.99, P = 0.094). As males and females had shown differences in the mean value of each morphometric trait, both sexes were analyzed independently in further studies.

np-MANOVA using the complete male dataset (2005 and 2011) revealed highly significant differences among populations (F=5.47, P=0.0005) and between years (F=9.22, P=0.0009). Furthermore, significant interaction (population × year) was detected (F=2.86, P=0.0124).

Individual KW tests allowed gaining further insight about spatial phenotypic differences in males. We detected significant heterogeneity

among populations for thorax length in 2011 males and for total, femur, tibia, and tegmen lengths in 2005 males (Table 3). To analyze temporal phenotypic differences in males, only populations collected in both years were considered. Greater temporal heterogeneity was detected in the Santa Fe and Laguna Pampin populations, with four of the six analyzed traits exhibiting significant or highly significant differences. Minor temporal heterogeneity was detected (for thorax length) in the Zarate population, whereas the San Pedro population was temporally homogeneous (Table 3).

np-MANOVA applied to the female dataset (2011) showed significant differences among populations (F=497, P=0.0001), whereas KW tests detected significant differences for thorax length and thorax height (Table 3).

**Sexual Dimorphism.** Phenotypic variation was previously examined in nine natural South American populations of *C. aquaticum* (Brede et al. 2008). To evaluate SSD, we considered the tegmen length, i.e., the only trait analyzed simultaneously by Brede et al. (2008) and in this study.

To visualize directly differences, we have estimated SSD as the ratio of the arithmetic mean of each measured character of females to the corresponding mean of males, in the different populations (Table 4). The SSD values for tegmen length were higher than 1, confirming female-biased size dimorphism in all analyzed populations. Variations in SSD were not correlated with variations in latitude or longitude (P > 0.05 in both cases).

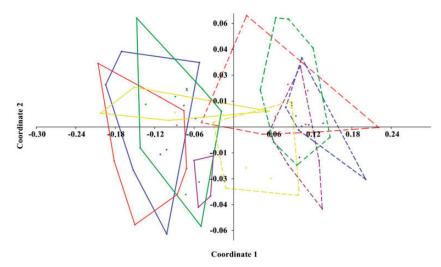
To test allometry for SSD among populations, regression between log (male size) and log (female size) was set up. The RMA slope for tegmen length was higher than 1.0 (b = 1.528, T = 3.57, P = 0.004), suggesting SSD allometry for this trait (Fig. 3). Similar results were obtained when the Laguna Pampin population of C. aquaticum collected in another host plant (E. azurae) was excluded (b = 1.533, T = 3.43, P = 0.005). Our results indicated that tegmen size increases relatively faster in males than in females.

Relationships Between Morphometric Traits and Karyotype (Chromosome Constitution). Populations of C aquaticum from Argentina are polymorphic for three centric fusions. To analyze the relationships between karyotype and phenotype, we considered population samples with a representative number of individuals within each karyotype class (Zarate 2005 and San Pedro 2005). Males with 1/6 fusion are bigger than standard males (Table 5; Fig. 4). When jointly analyzing standardized data of both populations, we detected significant relationship among 1/6 karyotypes for tegmen length (KW test, H=7.280, P=0.026).

Variation in body-size traits related to the fusion dosage was also evaluated by correlating chromosome constitution with morphometric

Table 2. Mean values (in cm) and standard errors (in brackets) for morphometric traits in males and females from the populations sampled

	TL	FL	TiL	TxL	TxH	TegL	Ν
Males 2005							
Laguna Pampin	1.052 (0.007)	1.399 (0.013)	1.127 (0.011)	0.474 (0.004)	0.482 (0.005)	2.221 (0.017)	43
Santa Fe	1.073 (0.010)	1.417 (0.018)	1.145 (0.015)	0.478 (0.006)	0.492 (0.007)	2.234 (0.024)	21
Rosario	0.989 (0.013)	1.409 (0.022)	1.123 (0.019)	0.471 (0.008)	0.474 (0.008)	2.027 (0.030)	14
San Pedro	1.003 (0.018)	1.417 (0.031)	1.149 (0.026)	0.480 (0.011)	0.486 (0.012)	2.146 (0.042)	7
Zarate	1.076 (0.010)	1.443 (0.017)	1.164 (0.015)	0.465 (0.006)	0.488 (0.006)	2.297 (0.023)	23
Males 2011							
Laguna Pampin	0.985 (0.034)	1.340 (0.032)	1.043 (0.033)	0.446 (0.008)	0.418 (0.015)	2.113 (0.051)	8
Santa Fe	1.004 (0.032)	1.333 (0.031)	1.062 (0.031)	0.480 (0.008)	0.469 (0.014)	2.107 (0.048)	9
Rosario	1.052 (0.030)	1.426 (0.029)	1.074 (0.029)	0.489 (0.007)	0.466 (0.013)	2.148 (0.045)	10
San Pedro	1.048 (0.043)	1.388 (0.041)	1.076 (0.041)	0.488 (0.010)	0.462 (0.019)	2.112 (0.064)	5
Zarate	1.044 (0.043)	1.420 (0.041)	1.080 (0.041)	0.500 (0.010)	0.448 (0.019)	2.320 (0.064)	5
Females 2011							
Laguna Pampin	1.266 (0.030)	1.622 (0.027)	1.274 (0.017)	0.567 (0.010)	0.555 (0.019)	2.494 (0.042)	10
Santa Fe	1.257 (0.036)	1.700 (0.032)	1.314 (0.021)	0.603 (0.012)	0.596 (0.022)	2.577 (0.050)	7
Rosario	1.260 (0.032)	1.629 (0.029)	1.307 (0.018)	0.603 (0.010)	0.579 (0.020)	2.489 (0.044)	9
San Pedro	1.209 (0.036)	1.674 (0.032)	1.251 (0.021)	0.600 (0.012)	0.561 (0.022)	2.560 (0.050)	7
Zarate	1.125 (0.034)	1.610 (0.030)	1.260 (0.019)	0.568 (0.011)	0.504 (0.021)	2.460 (0.047)	8



**Fig. 2.** MDS analysis applied to the Euclidean distance matrix describing similarities and dissimilarities among five populations of *C. aquaticum* males (full line) and females (dashed line), based on six morphometric traits. Convex polygons encompass the individuals from the Laguna Pampin (red), Santa Fe (blue), San Pedro (green), Zarate (violet), and Tigre (yellow) populations.

Table 3. *H* and *P* values from KW tests analyzing morphometric differences among sampled populations of 2005 males, 2011 males and 2011 females, and between 2005 and 2011 male sampled populations collected simultaneously in both years

	,,							
	TL	FL	TiL	TxL	TxH	TegL		
Among p Males	opulations 2005							
H P	31.232 <b>&lt;10</b> <sup>-4</sup>	13.680 <b>0.008</b>	13.028 <b>0.011</b>	4.961 0.291	4.047 0.400	36.927 <b>&lt;10</b> <sup>-4</sup>		
Males		0.000	0.011	0.231	0.400	<b>\10</b>		
Н	4.465	9.416	2.772	17.852	7.876	7.913		
Р	0.347	0.052	0.597	0.001	0.096	0.095		
Female	es 2011							
Н	8.783	6.787	6.771	13.59	12.212	5.976		
Р	0.067	0.148	0.149	0.009	0.016	0.201		
Between	years							
Laguna	a Pampín							
H	5.732	3.924	11.020	5.033	14.436	3.753		
P	0.017	0.048	0.001	0.025	0.000	0.053		
Santa	Fe							
Н	2.380	6.459	5.724	0.025	3.920	5.666		
P	0.123	0.011	0.017	0.874	0.048	0.017		
San Pe	edro							
Н	1.388	0.088	2.800	0.780	2.300	0.021		
P	0.239	0.767	0.094	0.377	0.129	0.885		
Zarate								
Н	1.847	1.621	3.086	5.103	2.046	0.030		
P	0.174	0.203	0.079	0.024	0.153	0.863		

TL, total length; FL, femur length; TiL, tibia length; TxL, thorax length; TxH, thorax height; TegL, tegmen length.

Significant values are in bold.

trait mean values. We found a positive nonparametric Kendall correlation between 1/6 fusion dosage and femur length (r = 0.259, P = 0.044), tibia length (r = 0.275, P = 0.033), and tegmen length (r = 0.257, P = 0.045; Fig. 4).

Two separated groups were highlighted by np-MSD analysis (stress value = 0.088): the first group clustered standard homozygotes and the second gathered fusion homozygotes. A bigger group containing heterozygotes occupied a larger area, including the two previous groups, revealing higher heterogeneity in heterozygotes when compared with the other karyotypes (Fig. 5). For fusions 2/5 and 3/4, the different dosages of fusion did not differ from one another with regard to the multivariate components extracted.

Table 4. SSD for tegmen length in 14 populations of C. aquaticum

Country	Population	SSD
Argentina	Laguna Pampin (LP)	1.181
	Santa Fe (SF)	1.223
	San Pedro (SP)	1.159
	Zarate (ZA)	1.060
	Tigre (TI)	1.212
	Rio Torrentoso (RT) <sup>a</sup>	1.195
	Las Cataratas (LC) <sup>a</sup>	1.220
	Laguna El Puesto (LEP) <sup>a</sup>	1.236
	Corrientes (CO) <sup>a</sup>	1.142
Brazil	Belém (BE) <sup>a</sup>	1.256
	Manaus (MA) <sup>a</sup>	1.141
	Pantanal (PA) <sup>a</sup>	1.230
Trinidad	Kernahan (KE) <sup>a</sup>	1.238
Uruguay	Piriapolis (PI) <sup>a</sup>	1.212
<sup>a</sup> SSD values were cal	culated with data from Adis et al. (200	8).

## Discussion

The water-hyacinth grasshopper C. aquaticum (Orthoptera: Acrididae) is a Neotropical grasshopper with a distribution extending from the south of Mexico up to Uruguay and the northeast of Argentina (Adis et al. 2007). South American populations have shown variability for voltinism. Northern populations are bivoltine, whereas southern populations are univoltine (Brede et al. 2007). In addition to studying the ecological consequences of the introduction of a new species as a biological control agent, due, for example, to its feeding and oviposition preferences (Ferreira and Vasconcellos-Neto 2001, Oberholzer and Hill 2001, Aguilar et al. 2003, Capello et al. 2010), examining natural variability of populations is useful for knowing which ones may be more successful when introduced in new environments, and thus improve weed control management programs. Like other introduced species, C. aquaticum will have to face not only similar constraints as those exhibiting isolated populations but also new selective pressures. Body-size variation among populations of arthropod species is a common phenomenon, and such variation has often been related to adaptation to different environmental conditions (Blanckenhorn and Demont 2004). Body size-related traits exhibit continuous variation as a consequence of polygenic segregation and environmental influence (Hedrick 1983, Falconer and Mackay 1996). Moreover, many examples have demonstrated, in natural populations, a close relationship between

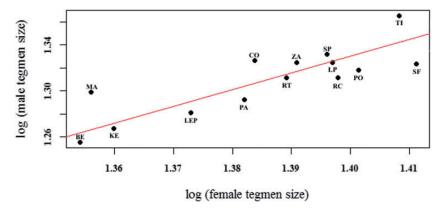


Fig. 3. RMA regression (red line) of log male tegmen size on log female tegmen size of *C. aquaticum* populations. Population abbreviations are available in Table 4.

Table 5. Mean values (in cm) and standard errors (in brackets) for morphometric traits in males of *C. aquaticum* sampled in San Pedro and Zárate and their karyotype composition

	TL	FL	TiL	TxL	TxH	TegL
San Pedro						
Fusion 2/5						
UU $(N=7)$	1.010 (0.071)	1.423 (0.065)	1.146 (0.046)	0.472 (0.032)	0.495 (0.029)	2.184 (0.155)
UF $(N=2)$	1.053 (0.001)	1.42 (0.001)	1.180 (0.028)	0.502 (0.012)	0.502 (0.012)	2.140 (0.084)
FF(N=0)			_		_	_ ` `
Fusion 1/6						
UU $(N = 5)$	0.983 (0.046)	1.392 (0.030)	1.132 (0.038)	0.460 (0.030)	0.496 (0.025)	2.125 (0.095)
UF $(N=3)$	1.083 (0.053)	1.473 (0.050)	1.193 (0.011)	0.501 (0.008)	0.512 (0.005)	2.250 (0.240)
FF(N=1)	1.010 (0.000)	_ ` `	_ ` `	0.500 (0.000)	0.450 (0.000)	2.200 (0.000)
Fusion 3/4	, ,			, ,	, ,	, ,
UU $(N = 5)$	1.042 (0.077)	1.444 (0.053)	1.176 (0.032)	0.482 (0.026)	0.505 (0.013)	2.200 (0.156)
UF $(N=4)$	0.991 (0.055)	1.386 (0.042)	1.120 (0.040)	0.474 (0.039)	0.486 (0.037)	2.133 (0.115)
FF(N=0)	_ ` ′	_ ` ′	_ ` ′	_ ` ′	_ ` ′	_ ` ´
Zarate						
Fusion 2/5						
UU ( $N = 5$ )	1.066 (0.079)	1.460 (0.082)	1.160 (0.071)	0.474 (0.049)	0.476 (0.041)	2.256 (0.172)
UF $(N=11)$	1.075 (0.042)	1.420 (0.107)	1.162 (0.059)	0.461 (0.033)	0.487 (0.033)	2.304 (0.119)
FF(N=7)	1.073 (0.022)	1.457 (0.064)	1.163 (0.051)	0.465 (0.027)	0.485 (0.030)	2.314 (0.106)
Fusion 1/6	, ,	` ,	` ,	, ,	, ,	, ,
UU $(N = 3)$	1.075 (0.042)	1.433 (0.012)	1.167 (0.083)	0.473 (0.009)	0.482 (0.048)	2.333 (0.103)
UF $(N = 15)$	1.066 (0.048)	1.427 (0.102)	1.147 (0.045)	0.458 (0.027)	0.479 (0.031)	2.245 (0.114)
FF $(N=5)$	1.098 (0.013)	1.490 (0.062)	1.215 (0.057)	0.481 (0.030)	0.502 (0.031)	2.428 (0.030)
Fusion 3/4	, ,	` ,	` ,	, ,	, ,	, ,
UU (N = 5)	1.037 (0.067)	1.436 (0.085)	1.116 (0.026)	0.451 (0.043)	0.468 (0.032)	2.212 (0.122)
UF $(N = 14)$	1.087 (0.028)	1.446 (0.102)	1.179 (0.061)	0.468 (0.03)	0.489 (0.036)	2.299 (0.114)
FF(N=4)	1.066 (0.023)	1.413 (0.042)	1.160 (0.020)	0.476 (0.024)	0.489 (0.020)	2.395 (0.104)

UU, unfused homozygotes; UF, heterozygotes; FF, fused homozygotes; TL, total length; FL, femur length; TiL, tibia length; TxL, thorax length; TxH, thorax height; TegL, tegmen length; N, number of individuals sampled.

variation in morphometric traits and fitness, a target of natural selection both in males and in females (Santos et al. 1988, Hasson et al. 1993, Norry et al. 1995, Akman and Whitman 2008). Knowing population body size-related patterns is relevant because it may provide information on the intensity of environmental constraints and the species adaptative responses (Stearns 1992, Berner and Blanckenhorn 2006, Huizenga et al. 2008), issues that may potentially influence species establishment success.

In this study, we have detected significant phenotype variation in the *C. aquaticum* population. np-MANOVA and KW tests have shown significant heterogeneity in most of the analyzed morphometric traits. Similar results were obtained by Adis et al. (2008) when analyzing 14 populations of this grasshopper species across South America. We have identified phenotypic variation across a more restricted geographic area (from Laguna Pampín to Tigre, Argentina) demonstrating the high phenotypic plasticity of this species in nature. np-MANOVA and np-MDS have pointed out that most of the phenotypic variation observed in the

studied area might be explained mainly by differences between sexes and, to a lesser extent, by among-population heterogeneity.

SSD is a widespread phenomenon in different groups of animals, including Orthoptera, whose females are larger than males (Colombo et al. 2004; Bidau and Martí 2005, 2008; Rosetti et al. 2007; Hochkirch and Gröning 2008; Remis 2008; Huizenga et al. 2008). A widely accepted hypothesis explaining the existence of intersexual variation is the "differential equilibrium hypothesis," which proposes that SSD would be the result of selective forces favoring larger body size (i.e., fecundity selection in females and sexual selection in males) and selective forces favoring smaller body size in both sexes (i.e., viability selection; Blanckenhorn 2000, Blanckenhorn et al. 2007, Stillwell et al. 2007). Organism growth and development might also be considered as factors affecting intraspecific body-size variation (Roff 1992). Males of Orthoptera are frequently associated with a lower number of nymphal instars than females, leading to earlier emergence (protandry; Esperk et al. 2007). The faster emergence of adult males might have adaptive

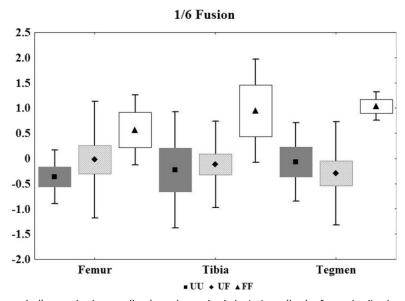


Fig. 4. Mean value (primary symbol), standard error (box), and standard deviations (bar) of standardized morphometric traits related to karyotype for standard homozygotes (UU), heterozygotes (UF), and fused homozygotes (FF) for fusion 1/6.

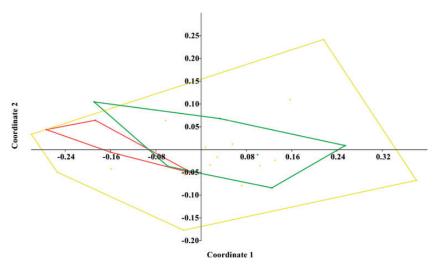


Fig. 5. MDS analysis applied to the Euclidean distance matrix describing similarities and dissimilarities among karyotypes for 1/6 centric fusion, based on six morphometric traits. Convex polygons encompass the fused homozygotes (FF) in red, heterozygotes (UF) in yellow, and unfused homozygotes (UU) in green.

significance ensuring higher quality of territory and higher probability to fertilize virgin females.

As seen for many insect species, *C. aquaticum* showed body-size sexual dimorphism, with females being bigger than males. We detected female-biased SSD for the five analyzed traits. Although population studies related to sexual selection, fecundity, and viability are rare, some interesting results are available about the development time in this species. The number of juvenile instars in *C. aquaticum* can vary from 5 to 7, and this variation might be related to photoperiod and temperature variation across the species distribution range (Adis et al. 2004). Laboratory studies have demonstrated that females from Argentina and Uruguay have five to six juvenile instars whereas males exhibit only five instars, suggesting the relative importance of development time in shaping SSD.

The SSD in Orthoptera may vary among populations following different patterns according to the relative importance of selective forces acting on phenotype evolution. SSD of the grasshoppers *Dichroplus vittatus* and *Dichroplus elongatus* increases with increasing body size following the converse Rensch's rule (Bidau and Martí 2008). On the

contrary, the bushcricket *Poecilimon thessalicus* and the grasshopper *Dichroplus pratensis* are examples illustrating Rensch's rule where SSD decreases when body size increases (Bidau and Martí 2008, Lehman and Lehman 2008).

Variation in SSD for tegmen length of *C. aquaticum* was assessed from a representative number of populations considering previous studies and this study. Tegmen length scaled allometrically, indicating that males and females do not vary in a similar fashion across the studied area. The between-sex allometric slope (*b*) for tegmen length is significantly higher than 1.0, indicating a greater change in male size than in female size. The detected allometry was consistent with Rensch's rule demonstrating greater evolutionary divergence in male size than in female size. This result suggests that males are more sensitive to environmental condition than females.

Several studies have demonstrated that arthropod populations can differ phenotypically. Such variation has been related to local adaptation, phenotypic plasticity, or both (Blanckenhorn and Demont, 2004, Stillwell et al. 2010). In this article, the multivariate and univariate analyses based on samples of males collected in both years have revealed

spatial and temporal phenotypic variation in C. aquaticum. Betweensample phenotypic differences within a short time period (this study) suggest a significant role of phenotypic plasticity to climatic variation, voltinism, and population density in shaping temporal phenotypic variation. The spatial phenotypic variation may also illustrate the local adaptation of populations to season length, along the latitudinal gradient even if we do not have strong arguments for rejecting an alternative scenario based again on plasticity mainly to explain phenotypic differences among populations. Moreover, we have detected significant population-year interaction in males. This effect may be also due to phenotype plasticity. Previous results analyzing nine populations of C. aquaticum from a wide range of South American areas (from Monte Dourada in northern Brazil to Santa Fe in Argentina) have demonstrated genetic homogeneity among populations (evaluated through microsatellite loci) and high heterogeneity at the phenotypic level (Brede et al. 2007). It was suggested that phenotypic plasticity with respect to the variable number of instars responding to different environmental conditions may explain the detected body-size variation.

Additionally, the *C. aquaticum* populations analyzed in this study exhibited chromosome variation in the lower course of the Paraná River: their karyotype includes three centric fusions (Mesa et al. 1982; Colombo 2007, 2008, 2009). The maintenance of these rearrangements in polymorphic state is associated with changes in the number and position of chiasmata, potentially affecting genetic recombination (White 1973; Bidau 1993; Colombo 2007, 2008). Furthermore, fusion frequencies in studied populations increase southward, showing a geographical cline (Colombo 2008). We found that, in polymorphic populations, the presence of fusion 1/6 was related to body size. Fusion carriers displayed bigger body size than standard homozygotes. KW tests demonstrated a chromosome component in the effect of karyomorph on tegmen length. Accordingly, we detected a positive relationship between tegmen length and the number of fused chromosomes with a chromosome dose effect.

Several studies on Orthoptera species have found that chromosomal rearrangements are associated with morphometric traits (Colombo 1989; Remis 1997, 2008; Colombo et al. 2001; Bidau and Martí 2005). Some examples have demonstrated similar effects as those detected in this article, i.e., heterozygotes for centric fusion or pericentric inversions in an intermediate position between both homozygote types for particular morphometric traits used as indices of body size (Colombo 1989, Remis 1997).

Colombo (2008) studied the behavior and geographical distribution of the Rb polymorphisms described for C. aquaticum. He found that chiasma redistribution occurs and affects both homozygotes and heterozygotes, reducing the amount of recombinations in the population with high frequency of metacentric chromosomes (Colombo 2008). Besides, the distribution pattern of the Rb translocations found in C. aquaticum seems to follow the opposite pattern observed for inversion polymorphisms in Drosophila, where higher levels of recombination are expected to occur in marginal areas (see Powell 1997 for a review). The lower Paraná River is a marginal environment for this species, and the highest frequency of fusions has been found in this river. C. aquaticum shows the lowest level of recombination in most marginal populations (Colombo 2008). Colombo (2008) has suggested that some supergenes may be favored in the southern populations, thus favoring the establishment of the polymorphism. In our case, we found a direct relationship between chromosome constitution and morphometric traits. Fusion carriers were larger than standard homozygotes, and a chromosome dose effect was found. Additionally, the MDS graph showed that the presence of 1/6 centric fusion is not only related to change in the mean morphometric values but also to phenotype variation, generating a greater number of phenotypes for heterozygotes. C. aquaticum maintains chromosome variability in their southernmost distribution, and this variation affects body size-related traits, leading to an increase in population phenotypic variation. Because C. aquaticum has been proposed in South Africa as a biological pest control (Oberholzer and Hill 2001),

it is tempting to consider that the levels of recombination and phenotype variation in the introduced samples may depend on the presence of centric fusions in the colonist populations.

This study increases our knowledge about the quantification and distribution of morphometric diversity in populations from the southernmost distribution area of *C. aquaticum*. We have confirmed the heterogeneous patterns observed in previous studies, and we have demonstrated chromosome constitution as a source of variability that needs to be taken into account. The adaptive significance of these effects remains an attractive question for further studies. Using molecular markers will certainly help to elucidate the sources of phenotype heterogeneity found in native populations of *C. aquaticum* in the middle and lower courses of the Paraná River.

#### **Acknowledgments**

We thank Dr. María Celeste Franceschini and Dr. Soledad Capello for assistance and collection of some populations. Funding provided by CONICET (PIP 0244) and Universidad de Buenos Aires (X-00412) through grants to M.I.R. is gratefully acknowledged.

#### **References Cited**

- Adis, J., and W. J. Junk. 2003. Feeding impact and bionomics of the grasshopper *Cornops aquaticum* on the water hyacinth *Eichhornia crassipes* in Central Amazonian floodplains. Stud. Neotrop. Fauna Environ. 38: 245–249.
- Adis, J., M. Lhano, M. Hill, W. J. Junk, M. I. Marques, and H. Oberholzer. 2004. What determines the number of juvenile instars in the tropical grass-hopper *Cornops aquaticum* (Leptysminae: Acrididae: Orthoptera)? Stud. Neotrop. Fauna Environ. 39: 127–132.
- Adis, J., E. Bustorf, M. G. Lhano, C. Amedegnato, and A. L. Nunes. 2007. Distribution of *Cornops* grasshoppers (Leptysminae: Acrididae: Orthoptera) in Latin America and the Caribbean Islands. Stud. Neotrop. Fauna Environ. 42: 11–24.
- Adis, J., C. F. Sperber, E. G. Brede, S. Capello, M. C. Franceschini, M. Hill, M. G. Lhano, M. M. Marques, A. L. Nunes, and P. Polar. 2008. Morphometric differences in the grasshopper *Cornops aquaticum* (Bruner, 1906) from South America and South Africa. J. Orthoptera Res. 17: 141–147.
- Aguilar, J. A., O. M. Camarena, T. D. Center, and G. Bojórquez. 2003. Biological control of waterhyacinth in Sinaloa, Mexico with the weevils *Neochetina eichhorniae* and *N. bruchi*. BioControl 48: 595–608.
- **Akman, O., and D. Whitman. 2008.** Analysis of body size and fecundity in a grasshopper. J. Orthoptera Res. 17: 249–257.
- Albright, T., T. Moorhouse, and T. McNabb. 2004. The rise and fall of water hyacinth in Lake Victoria and the Kagera river basin, 1989–2001. J. Aquat. Plant Manag. 42: 73–84.
- Anderson, M. J. 2001. A new method for non-parametric multivariate analysis of variance. Austral Ecol. 26: 32–46.
- Berner, D., and W. U. Blanckenhorn. 2006. Grasshopper ontogeny in relation to time constraints: adaptive divergence and stasis. J. Anim. Ecol. 75: 130–139.
- Bidau, C. J. 1990. The complex Robertsonian system of *Dichroplus pratensis* (Melanoplinae, Acrididae). II. Effects of the fusion polymorphisms on chiasma frequency and distribution. Heredity 64: 145–159.
- Bidau, C. J. 1993. Causes of chiasma repatterning due to centric fusions. Braz. J. Genet. 16: 283–296.
- Bidau, C. J., and D. A. Martí. 2005. Variability along a latitudinal gradient in the chiasma frequency and morphological characters of *Dichroplus pratensis* (Orthoptera: Acrididae). Eur. J. Entomol. 102: 1–12.
- Bidau, C. J., and D. A. Martí. 2008. Contrasting patterns of sexual size dimorphism in the grasshoppers *Dichroplus vittatus* and *D. pratensis* (Acrididae, Melanoplinae). J. Orthoptera Res. 17: 201–211.
- **Blanckenhorn, W. U. 2000.** The evolution of body size: what keeps organisms small? Q. Rev. Biol. 75: 385–407.
- **Blanckenhorn, W. U., and M. Demont. 2004.** Bergmann and converse Bergmann latitudinal clines in arthropods: two ends of a continuum? Integr. Comp. Biol. 44: 413–424.
- Blanckenhorn, W. U., A. F. G. Dixon, D. J. Fairbairn, M. W. Foellmer, P. Gibert, K. van der Linde, R. Meier, S. Nylin, S. Pitnick, C. Schoff, et al. 2007. Proximate causes of Rensch's rule: does sexual size dimorphism in arthropods result from sex differences in development time? Am. Nat. 169: 245–257.
- Brede, E. G., J. Adis, and P. Schmeider. 2007. What is responsible for the variance in life history traits of a South American semi-aquatic grasshopper (*Cornops aquaticum*)? A test of three possible hypotheses. Stud. Neotrop. Fauna Environ. 42: 225–233.

- Brede, E. G., J. Adis, and P. Schneider. 2008. Genetic diversity, population structure and gene flow in native populations of a proposed biological agent (*Cornops aquaticum*). Biol Journal Linnean Soc. 95: 666–676.
- Butlin, R. K., I. L. Read, and T. H. Day. 1982. The effects of a chromosomal inversion on adult size and male mating success in the seaweed fly *Coelopa* frigida. Heredity 49: 51–62.
- Capello, S., M. L. de Wysiecki, and M. Marchese. 2010. Feeding patterns of the aquatic grasshopper *Cornops aquaticum* (Bruner) (Orthoptera: Acrididae) in the middle Paraná River, Argentina. Neotrop. Entomol. 40: 170–175.
- Carbonell, C. S. 2002. The grasshopper tribe *Phaeoparini* (Acridoidea: Romaleidae). Publications on Orthopteran diversity. The Orthopterists' Society, Academy of Natural Sciences, Philadelphia. 148p.
- Center, T. D., M. P. Hill, H. Cordo, and M. H. Julien. 2002. Waterhyacinth. In R. van Driesche, B. Blossey, M. Hoddle, S. Lyon, and R. Reardon (eds.), Biological control of invasive plants in the Eastern United States. USDA Forest Service, Morgantown, WV, pp. 41–64.
- **Clarke, M. R. B. 1980.** The reduced major axis of a bivariate sample. Biometrika 67: 441–446.
- Colombo, P. C. 1989. Chromosome polymorphisms affecting recombination and exophenotypic traits in *Leptysma argentina* (Orthoptera): a populational survey. Heredity 62: 289–299.
- Colombo, P. C. 2007. Effects of Robertsonian rearrangements on the frequency and distribution of chiasmata in the water-hyacinth grasshopper *Cornops* aguaticum (Orthoptera). Eur. J. Entomol. 104: 653–659.
- Colombo, P. C. 2008. Cytogeography of three parallel Robertsonian polymorphisms in the water-hyacinth grasshopper, *Cornops aquaticum* (Orthoptera: Acrididae). Eur. J. Entomol. 105: 59–64.
- **Colombo, P. C. 2009.** Metaphase I orientation of Robertsonian trivalents in the water-hyacinth grasshopper, *Cornops aquaticum* (Acrididae, Orthoptera). Genet. Mol. Biol. 32: 91–95.
- Colombo, P. C., S. M. Pensel, and M. I. Remis. 2001. Chromosomal polymorphism, morphological traits and male mating success in *Leptysma argentina* (Orthoptera). Heredity 87: 480–484.
- Colombo, P. C., S. Pensel, and M. I. Remis. 2004. Chromosomal polymorphism, morphometric traits and mating success in *Leptysma argentina* Bruner (Orthoptera). Genetica 121: 25–31.
- De França Rocha, M., M. De Souza, and R. De Moura. 2004. Karyotypic analysis, constitutive heterochromatin and NOR distribution in five grasshopper species of the subfamily Leptysminae (Acrididae). Caryologia 57: 107–116.
- Esperk, T., T. Tammaru, S. Nylin, and T. Teder. 2007. Achieving high sexual size dimorphism in insects: females add instars. Ecol. Entomol. 32: 243–256.
- Fairbairn, D. J. 1997. Allometry for sexual size dimorphism. Patterns and processes in the coevolution of body size in males and females. Annu. Rev. Ecol. Syst. 28: 659–687.
- Falconer, D. S. and T. F. C. Mackay. 1996. Introduction to quantitative genetics, 4th ed. Longmans Green, Harlow, Essex, UK.
- **Ferreira, S. A., and J. Vasconcellos-Neto. 2001.** Host plants of the grasshopper *Cornops aquaticum* (Bruner) (Orthoptera: Acrididae) in the wetland of Poconé, MT, Brazil. Neotrop. Entomol. 30: 523–533.
- Hasson, E., J. J. Fanara, C. Rodríguez, J. C. Vilardi, O. A. Reig, and A. Fontdevila. 1992. The evolutionary history of *Drosophila buzzatii*. XXIV. Second chromosome inversions have different average effects on thorax length. Heredity 68: 557–563.
- Hasson, E., J. J. Fanara, C. Rodriguez, J. C. Vilardi, O. A. Reig, and A. Fontdevila. 1993. The evolutionary history of *Drosophila buzzatii*. XXVII. Thorax length is positively correlated with longevity in a natural population from Argentina. Genetica 92: 61–65.
- Hedrick, P. 1983. Genetics of populations. Jones & Bartlett, Boston, MA.
- Hewitt, G. M. 1979. Orthoptera: grasshoppers and crickets. Gerbruder Borntrager, Berlin, Germany.
- **Hochkirch, A., and J. Gröning. 2008.** Sexual size dimorphism in Orthoptera (sens. str.)—a review. J. Orthoptera Res. 17: 189–196.
- Huizenga, K. M., M. D. Shaidle, J. S. Brinton, L. N. A. Gore, M. A. Ebo, A. J. Solliday, P. J. Buguey, D. W. Whitman, and S. A. Juliano. 2008. Geographic differences in the body sizes of adult *Romalea microptera*. J. Orthoptera Res. 17: 135–139.
- Kruskal, J. B. 1964. Nonmetric multidimensional scaling: a numerical method. Psychometrika 2: 115–129.
- Legendre, P. 2012. Imodel2: Model II Regression. R package, version 2.15.1 (http://cran.r-project.org/web/packages/lmodel2).

- **Lehman, G. U. C., and W. Lehman. 2008.** Variation in body size among populations of the bushcricket *Poecilimon thessalicus* (Orthoptera: Phaneropteridae): an ecological adaptation. J. Orthoptera Res. 17: 165–169.
- Mesa, A. 1956. Los cromosomas de algunos Acridoideos uruguayos (Orth. Caelifera. Acridoidea). Agros (Montevideo) 141: 32–45.
- Mesa, A., A. Ferreira, and C. Carbonell. 1982. Cariología de los acrídidos Neotropicales: estado actual de su conocimiento y nuevas contribuciones. Ann. Soc. Entomol. Fr. 18: 507–526.
- Norry, F. M., J. C. Vilardi, E. R. Hasson, and J. J. Fanara. 1995. Courtship success and multivariate analysis of sexual selection on metric traits in *Drosophila buzzatii*. J. Insect Behav. 8: 219–229.
- Oberholzer, I. G., and M. P. Hill. 2001. How safe is the grasshopper, Cornops aquaticum for release on water hyacinth in South Africa?, pp. 82–88. In M. H. Julien, M. P. Hill, T. D. Center, and J. Ding (eds.), Biological and integrated control of water hyacinth, Eichhornia crassipes. Proceedings of the Second Meeting of the Global Working Group for the Biological and Integrated Control of Water Hyacinth, 9–12 October 2000, Beijing, China. ACIAR Proceedings No. 102: 82–88.
- PAST. (Paleontological Statistics software package for education and data analysis). 2012. PAST version 2.16; Paleontol Electron. (http://www.palaeoelectronica.org/2001\_1/past/issue1\_01.htm).
- Perkins, B. D. 1974. Arthropods that stress water hyacinth. Proc. Natl Acad. Sci. U. S. A. 20: 304–314.
- Powell, J. 1997. Progress and prospects in evolutionary biology: the Drosophila model, 576 pp. Oxford University Press, New York, NY.
- Remis, M. I. 1997. Cytogenetic studies in Sinipta dalmani (Acrididae). III. Pericentric M4 inversion affecting morphological traits. J. Genet. 76: 25–32.
- Remis, M. I. 2008. Population differentiation in the grasshopper *Sinipta dalmani*: body size varies in relation to karyotype and climatic conditions. J. Orthoptera Res. 17: 213–218.
- Remis, M. I., S. M. Pensel, and J. C. Vilardi. 2000. Multivariate analysis of male mating success on morphometric traits and chromosome dosage in the grasshopper *Sinipta dalmani*. Heredity 84: 548–554.
- **Ridley, M. 1983.** The explanation of organic diversity: the comparative method and adaptation for mating. Claredon Press, Oxford, United Kingdom.
- Roff, D. A. 1992. The evolution of life histories. Chapman and Hall, London, United Kingdom.
- Rosetti, N., J. C. Vilardi, and M. I. Remis. 2007. Effects of B chromosomes and supernumerary segments on morphometric traits and adult fitness components in the grasshopper *Dichroplus elongatus* (Acrididae). J. Evol. Biol. 20: 249–259.
- Santos, M., A. Ruiz, A. Barbadilla, J. E. Quezada-Diaz, E. Hasson, and A. Fontdevila. 1988. The evolutionary history of *Drosophila buzzatii*. XIV. Larger flies mate more often in nature. Heredity 61: 255–262.
- Santos, M., A. Ruiz, J. E. Quezada-Diaz, J. E. Barbadilla, and A. Fontdevila. 1992. The evolutionary history of *Drosophila buzzatii*. XX Positive phenotypic covariance between field adult fitness components and body size. J. Evol. Biol. 5: 403–422.
- Slatkin, M. 1984. Ecological causes of sexual size dimorphism. Evolution 38: 622–630
- Smith, R. J. 1999. Statistics of sexual size dimorphism. J. Hum. Evol. 36: 423–458.
- Statistica Statsoft Inc. 1996. Statistica 5 for Windows (Computer Program Manual). Statistica, Tulsa, OK.
- Stearns, S. C. 1992. The evolution of life histories. Oxford University Press, Oxford, United Kingdom.
- Stillwell, R. C., G. E. Morse, and C. W. Fox. 2007. Geographic variation in body size and sexual size dimorphism of a seed-feeding beetle. Am. Nat. 170: 358–369.
- Stillwell, R. C., W. U. Blanckenhorn, T. Teder, G. Davidowitz, and C. W. Fox. 2010. Plasticity affect variation in sexual size dimorphism in insects: from physiology to evolution. Annu. Rev. Entomol. 55: 227–245.
- Vegan. 2013. Community Ecology Package. R package version 2.0-9. (http://cran.r-project.org/package=vegan).
- White, M. J. D. 1973. Animal cytology and evolution, 3rd ed. Cambridge University Press, London, United Kingdom.
- Wilson, E. O. 1975. Sociobiology, the new synthesis. Harvard University Press, Cambridge, MA.

Received 21 January 2013; accepted 1 October 2013.