BMJ Open Operational strategies to manage non-elective orthopaedic surgical flows: a simulation modelling study

Marie Persson,¹ Helena Hvitfeldt-Forsberg,² Maria Unbeck,^{3,4} Olof Gustaf Sköldenberg,^{3,4} Andreas Stark,^{3,4} Paula Kelly-Pettersson,^{3,4} Pamela Mazzocato²

ABSTRACT

To cite: Persson M, Hvitfeldt-Forsberg H, Unbeck M, et al. Operational strategies to manage non-elective orthopaedic surgical flows: a simulation modelling study. BMJ Open 2017:7:e013303. doi:10.1136/bmjopen-2016-013303

Prepublication history and additional material is available. To view please visit the journal (http://dx.doi.org/ 10.1136/bmjopen-2016-013303).

Received 11 July 2016 Revised 17 January 2017 Accepted 13 February 2017



For numbered affiliations see end of article.

Correspondence to Dr Pamela Mazzocato; pamela.mazzocato@ki.se

Objectives: To explore the value of simulation modelling in evaluating the effects of strategies to plan and schedule operating room (OR) resources aimed at reducing time to surgery for non-elective orthopaedic inpatients at a Swedish hospital.

Methods: We applied discrete-event simulation modelling. The model was populated with real world data from a university hospital with a strong focus on reducing waiting time to surgery for patients with hip fracture. The system modelled concerned two patient groups that share the same OR resources: hip-fracture and other non-elective orthopaedic patients in need of surgical treatment. We simulated three scenarios based on the literature and interaction with staff and managers: (1) baseline; (2) reduced turnover time between surgeries by 20 min and (3) one extra OR during the day, Monday to Friday. The outcome variables were waiting time to surgery and the percentage of patients who waited longer than 24 hours for surgery.

Results: The mean waiting time in hours was significantly reduced from 16.2 hours in scenario 1 (baseline) to 13.3 hours in scenario 2 and 13.6 hours in scenario 3 for hip-fracture surgery and from 26.0 hours in baseline to 18.9 hours in scenario 2 and 18.5 hours in scenario 3 for other non-elective patients. The percentage of patients who were treated within 24 hours significantly increased from 86.4% (baseline) to 96.1% (scenario 2) and 95.1% (scenario 3) for hip-fracture patients and from 60.2% (baseline) to 79.8% (scenario 2) and 79.8% (scenario 3) for patients with other non-elective patients.

Conclusions: Healthcare managers who strive to improve the timelines of non-elective orthopaedic surgeries may benefit from using simulation modelling to analyse different strategies to support their decisions. In this specific case, the simulation results showed that the reduction of surgery turnover times could yield the same results as an extra OR.

INTRODUCTION

The planning and scheduling of activities in the operating room (OR) is a complex task

Strengths and limitations of this study

- The simulation experiment was conducted with real world data from a Swedish university hospital.
- This is one of the few studies applying simulation modelling to non-elective patient flows.
- The simulation study has been carried out in collaboration with hospital staff, and the model was continuously validated.
- The outcome variables were limited to waiting time and percentage of patients undergoing surgery within 24 hours.
- Unexpected incidents such as patient health status and employee sick leave were not included in the simulation model.

and if carried out inappropriately it can generate unnecessary costs and delays in patient treatment.¹ The negative consequences of poorly managed OR resources become evident for patients with hip fracture. Delay to surgery is associated with postoperative complications, prolonged recovery and length of stay, as well as increased mortality.²⁻⁵ Despite the positive effects of improvement efforts to reduce waiting time to surgery, the management of OR resources still represents a challenge for the timely delivery of surgical services for this vulner-able patient group.⁶ ⁷ Waiting time to surgery is consequently still one of the most important performance variables for managing non-elective patient flows in order to prevent unnecessary patient suffering.

One of the challenges in the management of OR resources relates to the management of multiple patient groups that compete for the same resources. A major issue is the trade-off between elective and non-elective cases.⁸ ⁹ In orthopaedics, non-elective surgical cases have historically been added to the elective schedules which resulted in several problems including disruptions to elective

cases and after-hour surgery.¹⁰ ¹¹ To overcome these problems, hospitals have introduced dedicated day-time orthopaedic ORs for non-elective orthopaedic patients. The use of dedicated orthopaedic ORs is associated with shorter after-hour surgeries for trauma cases and less disruptions to elective schedules,⁸ ¹² as well as improved patient care, for example, decreased rates of perioperative mortality, postoperative complications and length of stay.¹³ The management of non-elective orthopaedic patient flows is however still a challenge as it is often based on 'ad hoc' strategies,¹⁴ and limited research is applied to non-elective patient flows.¹

Non-elective patient flows are different from elective flows because patients can arrive at any time of the day or night, 7 days a week and this creates specific planning requirements. In this respect, there are two main approaches to manage healthcare demand: the unit and the process perspective.¹⁵ The unit perspective aims to maximise resource efficiency within a single unit or department whereas the process perspective focuses more on maximising the service level for specific patient groups. These two strategies are not in conflict with one another; in fact, it is claimed that a focus on creating efficient processes indirectly yields a more efficient use of resources.¹⁶ The challenge for healthcare organisations lies in developing operational strategies that are aligned with the perspective they chose to prioritise. In an OR, the adoption of a unit perspective would mean focusing on how to increase the usage of OR resources such as surgeons' time and OR-teams; a process perspective would instead emphasise the timeliness of care delivery for specific patient groups.

Simulation modelling is one approach that can help to develop effective operational strategies to plan non-elective surgeries. Stemming from Operations Research, simulation modelling allows for the development and testing of changes before they are implemented in reality.^{17 18} Simulation modelling can also function as a system analysis tool¹⁹ to identify processes in need of improvement in order to reach the goals of the organisation. Simulation modelling applied to OR departments and surgery often focuses on optimising capacity of flows, scheduling and resource utilisation.^{20–22} However, most research still focuses on elective patients despite the challenge non-elective patients represent when it comes to planning care.¹

RATIONALE AND AIM OF THE STUDY

In summary, there is a concrete need to develop operational strategies to plan and schedule OR resources and activities in order to improve the timeliness of care delivery. Simulation modelling can be a valuable approach to evaluate the effects of strategies that, while they may have been tested for elective patient flows, have not been explored for non-elective ones. Thus, in this study we explored the value of simulation modelling to evaluate the effects of strategies to plan and schedule OR resources aimed at reducing the time to surgery for non-elective orthopaedic inpatients. We specifically analysed the effects for patients with hip fracture and other non-elective orthopaedic inpatients who often share the same OR resources.

METHOD

The applied simulation method was discrete event simulation (DES). DES is often applied to healthcare for patient-flow management, resource allocation and scheduling²³ and is the predominant method used in surgical care.²⁴ DES represents the components of a system and their interactions and looks at specific events in a given process (eg, surgical procedure) and their chronological sequence.²⁵ The state of the system observed and simulated is updated as each event takes place making DES a suitable tool to evaluate and improve system performance.²⁶ The effects of OR planning and scheduling strategies were measured by waiting time to surgery and the percentage of patients undergoing surgery within 24 hours, a common improvement target for patients with hip fracture.⁷ The study has been granted ethical approval by the Regional Ethics Committee in Stockholm (ref no. 2009/1657-31).

Setting

This study was carried out at a Swedish university hospital with a catchment area of ~450 000 inhabitants. The 52-bed orthopaedic department has an annual admittance of ~ 3700 patients, mainly for non-elective care. Patients with hip fractures constitute the major non-elective group with an annual surgical rate of ~600 fractures. In Sweden, the National Board of Health and Welfare recommends that patients with hip fracture receive surgical treatment within 24 hours from admission.²⁷ When this study was conducted, the County Council requirement was that 80% of patients with a hip fracture should have surgery within 24 hours from admission. At the hospital, efforts have been made in recent years to reach this goal. Despite the improvement observed, variability in the process still exists.^{7 28} Staff and managers at the hospital expressed that further improvement could be achieved by improving the process at the OR, which subsequently became the focus of the simulation model.

There were 12 ORs at the current OR department and 5 (6 on Mondays) were dedicated for orthopaedic surgeries and the remainder were dedicated for general surgical and urological cases. Two ORs were dedicated during day shift to serve non-elective orthopaedic surgeries and one OR during night shift. At weekends there was one OR dedicated during the day and night shift. In 2014, a total of 10 574 surgeries were performed at the operating department; of these 4512 were orthopaedic surgeries, 2230 non-elective and 2282 elective surgeries. Normally, according to a regional guideline, multitrauma cases were treated at another hospital in the

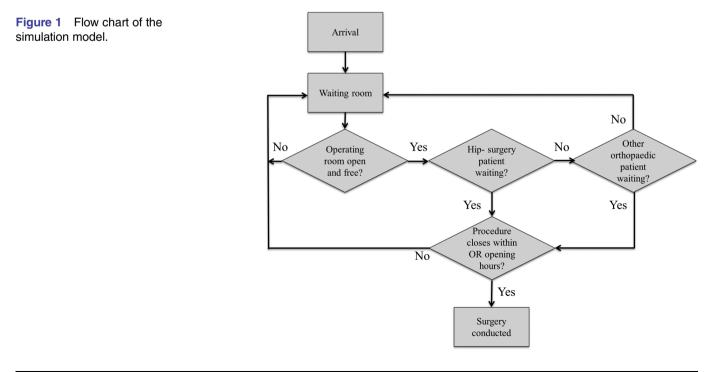
County Council and therefore very few underwent surgery at this hospital. Non-elective orthopaedic patients arrive 24 hours a day, 7 days a week. The patients arrive at ED and then pass several units preoperatively; different kind of assessments and procedures are carried out in order to prepare patients for surgery. An anaesthesiologist makes the final decision and decides when the patient is ready for surgery.

Simulation model

The system modelled used real patient data from 2013 and concerned hip-fracture patients and other non-elective patients arriving for orthopaedic surgery. In the model, we only considered patients who required surgery and hence were assumed to have already been assessed for surgical needs. However, in reality the time which elapses before surgery actually is scheduled, varies greatly, depending on patient condition, as some patients require other investigations and/or treatments prior to surgery, for example, stabilisation for several days. This variation was not added to the model, as it was not considered to be a hospital-related delay to surgery. Nonetheless, we did add a short time to each of the modelled patients waiting to undergo surgery as they were not very likely to be scheduled for surgery immediately after being assessed by an orthopaedic surgeon. This time was computed as the mean for the 20 patients with the shortest waiting time, for example, the patients who computed the fastest elapsed time from the time of admission to the hospital to the time the patient entered the OR.

Furthermore, we divided the patients into two separate groups (queues), one queue for hip-fracture surgery and one for the remaining orthopaedic non-elective surgical cases (figure 1). These two patient groups shared the same OR resources. Given the low number of multitrauma cases, a hip-surgery patient in general was considered to have a higher priority and therefore the hip-surgery queue was given higher priority than the other orthopaedic surgery queue. Both queues were modelled on the first-come-first-served processing rule. The number of ORs was dynamically modelled according to the authentic number of ORs open for a specific day in the week. In the same way, we modelled the opening hours of the ORs according to how long the specific OR was open for a specific weekday in reality.

First, the patients arrive according to an arrival process $\alpha(x)$ and are placed in one of the two queues according to the described rules above (figure 1). The process $\alpha(x)$ was assumed to be Poisson, that is, having exponential arrival intervals with a calculated arrival mean derived for each hour during the day and night.²⁹ If one of the ORs was available, that is, not occupied with another surgical procedure or was closed, the simulation model searched the queues for a patient ready to undergo surgery according to a prioritisation scheme (described in the experiment). If a patient's estimated surgical procedure time exceeded the remaining OR opening hours, the patient was forced to wait (remain in the queue) until the next day, and instead the next patient in line was processed. In the model, a distinction was made between the simulated *planned* surgical procedure time and the simulated actual surgical procedure time in order to capture the difference in what is known to the staff before the surgery starts and what really happens in terms of surgery duration. The simulation of the *planned* surgical procedure time was based on the mean procedure time for a particular procedure, whereas the simulation of the actual surgical procedure



time was drawn from a log-normal distribution with specified mean and variance³⁰ and was unknown before the simulated surgery started. This means that the opening hours of an OR may be exceeded and more time will be required in order to complete the surgical procedure already underway. After the surgery was completed, the patient was sent out of the system.

The data obtained from the hospital were preprocessed by use of Python script language, and the simulation model was developed in Java.

Simulation experiment with scenarios

The simulation experiment was set up to evaluate the effects of three scenarios on the mean waiting time and the percentage of patients waiting longer than 24 hours for surgery. These two variables were measured for hipfracture patients and other non-elective orthopaedic patients. The experiment was conducted by simulating three scenarios that were developed based on the literature and through interactions with staff and managers at the hospital. The first scenario represented the planning and scheduling of the non-elective orthopaedic cases using current practice (baseline scenario), the second scenario represented current practice but the turnover between surgeries was reduced by 20 min and the third scenario represented current practice with the exception of one extra OR in day time (Monday to Friday). Scenarios 2 and 3 represent potential areas for improvements discussed at the involved departments, that is, the operating department, the orthopaedic department and the anaesthesia and intensive care department. Each scenario was simulated 10 times using different random seeds.

Non-elective orthopaedic data from 2013 extracted from the hospital OR system was used as input to the simulation model. After visual inspection, incomplete case records were omitted from the data set. In table 1, the various parameters used for the simulation are listed. The prioritisation parameter at the bottom of the table describes the logical flow of how the priority between hip-fracture patients and other non-elective orthopaedic patients was simulated.

The turnover time including post-procedure and preprocedure of two subsequent surgical cases was estimated at the included hospital to be 60–90 min depending on the surgical cases. A reduction of 20 min turnover time altogether was deemed reasonable and well-motivated by the staff.

To ensure that the simulation model was a representation of, or as close to, the real orthopaedic surgical system as possible, the model was validated continuously throughout the study, that is, the baseline scenario was validated. Several meetings with orthopaedic surgeons, anaesthesiologists, OR nurses, OR coordinators and registered nurse anaesthetists were carried out along with intermittent observations at the operating

OR closing (day time) 16:00 Personal communication with sta	Table 1 Description of parameters used in the simulation model						
OR opening8:00Personal communication with staOR closing (day time)16:00Personal communication with sta			Distribution				
OR closing (day time) 16:00 Personal communication with sta	Parameter	er Value in baseline scenario	type	Data source			
	OR opening	ing 8:00		Personal communication with staff			
OR closing (Friday) 14:00 Personal communication with sta				Personal communication with staff			
				Personal communication with staff			
5 (5)	,			Personal communication with staff			
Number of ORs open per week2 OR day time and 1 OR evening shift.Expert opinionWeekends: 1 OR daytime and 1 OR eveningImage: Comparison of the second secon		Weekends: 1 OR daytime and 1 OR evening		Expert opinion			
shift			р.;				
Patient arrival Poisson OR scheduling system Time from Emergency 5 hours for hip-fracture patients and Patient records			Poisson	•••			
Time from Emergency5 hours for hip-fracture patients andPatient recordsDepartment to OR3.5 hours for other non-elective patientsPatient records				Patient records			
Simulated actual surgical All patient time included. Included surgical Lognormal OR scheduling system	•	•	Lognormal	OB scheduling system			
procedure time preparation as cleaning and anaesthesia, ie, preprocedure and postprocedure	0	e time preparation as cleaning and anaesthesia, ie,	Lognorman	or concading cyclon			
Simulated planned Mean (all patient time included) OR scheduling system	•	d planned Mean (all patient time included)		OR scheduling system			
Turnover time The turnover time including postprocedure Expert opinion and preprocedure of two subsequent surgical cases was estimated to be 60–90 min Expert opinion	Turnover time	and preprocedure of two subsequent surgical	I	Expert opinion			
Prioritisation (hip-fracture patients vs other(a) If hip <24 h and other <36 h then hipExpert opinionpatients vs otherpriority				Expert opinion			
non-elective patients) (b) If hip <24 h and other >36 h then other priority	non-elective patients)						
(c) If hip >24 h and other >36 h then hip priority							
(d) If other >36 h and postponed then other priority							

department. When comparing the baseline scenario with real world data, the simulated data showed slightly better results in terms of waiting time to surgery. This difference can be explained by design decisions in the simulation model that were taken due to limited data availability. For instance, we lacked data that could explain the variation in time from arrival at the Emergency Department to the time the patients are cleared for surgery. This variation could be due to the need for preoperative investigations for patients, which could delay the surgery. Since this delay was not deemed relevant for this study, we decided to build the simulation model based on the mean of the 20 fastest patients; the mean time between arrival at the Emergency Department and the start of surgery for these patients was 5 hours.

Statistical analysis

The arrival of patients was modelled by using Poisson process, and the uncertainty of surgical duration was modelled by log-normal distribution. A parametric approach using 95% CIs for waiting time in hours and percentage of cases treated within 24 hours was used to compare the three scenarios. Box-plot was used to graphically represent the data.

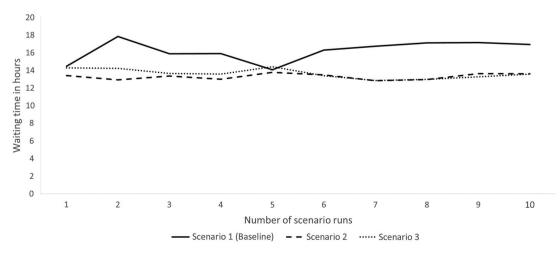
RESULTS

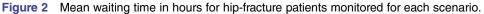
The reduction of the turnover time by 20 min (scenario 2) and the introduction of an extra OR during day time (scenario 3) contributed to a significant, as indicated by the lack of overlapping between the CIs, reduction in waiting time to surgery for both patient groups, compared to scenario 1 (baseline). For hip-fracture patients, the mean waiting time decreased from 16.2 hours in scenario 1 to 13.3 hours in scenario 2 and 13.6 hours in scenario 3. The corresponding change in the mean waiting time for the other non-elective patients was a reduction from 26.3 to 18.9 hours and from 26.3 to 18.5 hours, in scenarios 2 and 3, respectively (table 2).

The level of improvement achieved in scenario 2 and, compared with baseline, were similar for both scenarios. Scenarios 2 and 3 showed better results for all simulation runs compared with baseline except for one run in scenario 3 (figure 2). Figure 3 shows the same results, viewed as box plot.

Significant results were also observed for the percentage of patients who waited longer than 24 hours for surgical treatment, that is, similar levels of improvement were identified for scenarios 2 and 3 compared with baseline (table 2).

		O serveria O	O
	Scenario 1 (baseline)	Scenario 2	Scenario 3
Mean waiting time in hours wi	th 95% Cl		
Hip-fracture patients	16.2 hours	13.3 hours	13.6 hours
	(95% CI 15.4 to 17.1)	(95% CI 13.1 to 13.5)	(95% CI 13.4 to 13.9)
Other non-elective patients	26.3 hours	18.9 hours	18.5 hours
	(95% CI 24.3 to 27.6)	(95% CI 18.1 to 19.7)	(95% CI 18.1 to 19.0)
Percentage of patients treated	within 24 hours with 95% Cl		
Hip-fracture patients	86.4%	96.1%	95.1%
	(95% CI, 83.5% to 89.3%)	(95% CI 95.5 to 96.7)	(95% CI, 94.0% to 96.1%)
Other non-elective patients	60.2%	79.8%	79.8%
	(95% CI, 56.9% to 63.7%)	(95% CI 77.6% to 82.1%)	(95% CI, 78.5% to 81.1%)





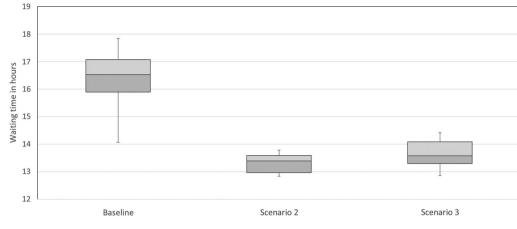


Figure 3 Box plots of the waiting time for hip-fracture patients for each of the three scenarios.

The percentage of hip-fracture patients who underwent surgery within 24 hours was simulated at 86.4% in the baseline scenario. In scenarios 2 and 3, however, simulated results showed that 96.1% and 95.1%, respectively, of the hip-fracture patients underwent surgery within 24 hours. Furthermore, in the other non-elective patient group a significant increase in percentage of patients who underwent surgery within 24 hours was simulated in scenarios 2 (79.8%) and 3 (79.8%) compared with baseline (60.2%) (table 2).

DISCUSSION

In this paper, we investigated how simulation modelling can be used to analyse different operational strategies to reduce waiting time to surgery for patients with hip fracture and other non-elective orthopaedic patients. In this specific hospital, we found that a reduction in turnover time by 20 min in an OR can yield the same level of improvement as adding an extra OR during daytime.

This study contributes to the literature on how to improve the planning and scheduling of non-elective patients flow using simulation, a field in which empirical research is limited.¹ The main contribution, in terms of simulation results, lies in showing how, in a hospital setting where non-elective orthopaedic surgeries are performed in dedicated ORs, the reduction of the turnover time may have the same effect as adding an extra OR. The latter strategy may yield higher costs as it would require investing in additional human resources, physical space and associated equipment. The experimental results can be explained by the pattern in patient arrival rate. An increase in OR resources during the daytime has limited effect on waiting time since non-elective patients typically arrive 24 hours a day, 7 days a week, although the arrival rate is likely to be less frequent during the night. The benefits of reduced turnover time^{31 32} for elective patients have been described earlier; this study clearly shows that such strategy is valuable to improve process efficiency while ensuring efficient resource usage at the OR also in the context of non-elective patients flows.

This study does not directly provide answers to how turnover time can be reduced, but the literature suggests parallel processing as a viable method.³¹ ³² Friedman and colleagues found that turnover time could be reduced through parallel processing in ORs designed for outpatient inguinal hernia repair. Parallel processing was achieved without additional resources by having the operating team of surgeon, nurses and scrub technicians working on two patients simultaneously. The maintenance of a constant team throughout the entire day also contributed to the observed improvement.³² Another approach to parallel processing is to start the preprocedure of the upcoming surgical case before the postprocedure of the current surgical case is completed. This approach however requires extra resources in terms of surgical teams. Holmgren and Persson present an optimisation model that sequences surgical cases in such a way that parallel processes are scheduled for many ORs subject to a limited number of surgical teams.³¹ Future studies can investigate how parallel processing, as well as other strategies, can be used to improve the efficiency of non-elective surgical flows.

As in our study, the specific operational strategies adopted should be tailored to the specific context of application and developed in collaboration with managers and professionals. While the results obtained in this study may be influenced by the setting of application, this study clearly shows the value of using simulation modelling when analysing management strategies that involve stochastic processes, such as patient arrival, case-mix and procedure duration. In the case organisation, the results of the simulation analysis were the starting point for two new research and development projects that aim to investigate how parallel processing can be implemented to increase patient throughput in the OR and how a 6-hour workday in the OR can be implemented.

Strengths and weaknesses of the study

The main strengths of this study are that it was based on real world data from a hospital and the development of the model was grounded on the real needs of hospital staff and managers who had worked for several years to reduce waiting time to surgery for patients with hip fracture.⁷ The model itself was developed and validated in collaboration with hospital staff and managers, a process that is of key importance.^{33 34}

The main limitations of the study are twofold. Firstly, the simulation model does not take into consideration unexpected incidents such as sudden change in patient health status (ie, not being well enough to undergo a surgical procedure) and the sick leave of employees. While one may expect these variables to influence the waiting time to surgery, we sought to overcome this limitation by considering the relative performance, that is, the difference in results between scenarios. In other words, we would expect a sudden change in patient health status and staff sick leave to have a similar effect on all scenarios and hence not crucial to this study. Second, the outcome variables included were limited to waiting time and percentage of patients undergoing surgery within 24 hours. A more comprehensive evaluation of performance, including measures of cost, usage rates of the OR and percentage of cancelled surgeries, can be a way forward to develop better strategies for the management of non-elective patient flows.

CONCLUSIONS

This study shows that simulation modelling can be used to understand system performance in the context of non-elective care. In the hospital studied, a reduction of 20 min in OR turnover time yielded almost the same effect in patient waiting time as the addition of one extra OR during the daytime. Future research can investigate how this reduction in turnover time can be accomplished for non-elective patient flows for instance through OR and staff scheduling. The economic effects of these strategies can also be explored in future research.

We suggest that simulation modelling can become an integral part of healthcare development to investigate improvement strategies with healthcare managers and professionals.

Author affiliations

¹Department of Computer Science and Engineering, Blekinge Institute of Technology, Karlskrona, Sweden

²Department of Learning, Informatics, Management and Ethics, Medical Management Centre (MMC), Karolinska Institutet, Stockholm, Sweden ³Department of Orthopaedics, Danderyd Hospital, Stockholm, Sweden ⁴Department of Clinical Sciences, Division of Orthopaedics, Danderyd Hospital, Karolinska Institutet, Stockholm, Sweden

Acknowledgements The authors thank Åsa af Jochnick and Sara Saltin for their help with collection of quantitative data, as well as staff and managers at the Danderyd Hospital for their contribution to the development of the model.

Contributors MP, HH-F, MU, OGS, AS, PK-P and PM designed the study. MP, MU, PK-P, OGS and PM collected the data. All authors contributed to the development of the model, and MP conducted the implementation of the model and result analysis. MP, HH-F, MU and PM drafted the manuscript.

OGS, AS, and PKP read and critically revised the manuscript. All authors approved the final manuscript and are accountable for all parts of the work.

Funding The authors thank the Regional agreement on medical training and clinical research (ALF) between Stockholm County Council and Karolinska Institutet for financial support.

Competing interests None declared.

Ethics approval Regional Ethics Committee in Stockholm (ref no. 2009/ 1657-31).

Provenance and peer review Not commissioned; externally peer reviewed.

Data sharing statement The Excel file with the input and output data from the simulation model (ie, key activities carried out in the care process and the time when they were carried out) is available on request by emailing marie.persson@bth.se or pamela.mazzocato@ki.se

Open Access This is an Open Access article distributed in accordance with the Creative Commons Attribution Non Commercial (CC BY-NC 4.0) license, which permits others to distribute, remix, adapt, build upon this work noncommercially, and license their derivative works on different terms, provided the original work is properly cited and the use is non-commercial. See: http:// creativecommons.org/licenses/by-nc/4.0/

REFERENCES

- Cardoen B, Demeulemeester E, Belien J. Operating room planning and scheduling: a literature review. *Eur J Oper Res* 2010;201:921–32.
- Trpeski S, Kaftandziev I, Kjaev A. The effects of time-to-surgery on mortality in elderly patients following hip fractures. Contribution to Macedonian Academy of Sciences and Arts, Section of Biological and Medical Sciences 2013;34:116–21.
- Daugaard CL, Jorgensen HL, Riis T, *et al.* Is mortality after hip fracture associated with surgical delay or admission during weekends and public holidays? A retrospective study of 38,020 patients. *Acta Ortho* 2012;83:609–13
- Moja L, Piatti A, Pecoraro V, *et al.* Timing matters in hip fracture surgery: patients operated within 48 hours have better outcomes. A meta-analysis and meta-regression of over 190,000 patients. *PLoS One* 2012;7:e46175
- Simunovic N, Devereaux PJ, Sprague S, et al. Effect of early surgery after hip fracture on mortality and complications: systematic review and meta-analysis. CMAJ 2010;182:1609–16.
- Hommel A, Ulander K, Bjorkelund KB, et al. Influence of optimised treatment of people with hip fracture on time to operation, length of hospital stay, reoperations and mortality within 1 year. *Injury* 2008;39:1164–4.
- Mazzocato P, Unbeck M, Elg M, *et al.* Unpacking the key components of a programme to improve the timeliness of hip-fracture care: a mixed-methods case study. *Scand J Trauma Resusc Emerg Med* 2015;23:93.
- Heng M, Wright JG. Dedicated operating room for emergency surgery improves access and efficiency. *Can J Surg* 2013;56:167–74
- Zonderland ME, Boucherie RJ, Litvak N, et al. Planning and scheduling of semi-urgent surgeries. *Health Care Manag Sci* 2010;13:256–67
- Wixted JJ, Reed M, Eskander MS, *et al.* The effect of an orthopedic trauma room on after-hours surgery at a level one trauma center. *J Orthop Trauma* 2008;22:234–6
- Elder GM, Harvey EJ, Vaidya R, *et al.* The effectiveness of orthopaedic trauma theatres in decreasing morbidity and mortality: a study of 701 displaced subcapital hip fractures in two trauma centres. *Injury* 2005;36:1060–6. doi: 10.1016/j.injury.2005.05.001.
- Bhattacharyya T, Vrahas MS, Morrison SM, et al. The value of the dedicated orthopaedic trauma operating room. J Trauma Acute Care Surg 2006;60:1336–41
- Roberts TT, Vanushkina M, Khasnavis S, *et al.* Dedicated orthopaedic operating rooms: beneficial to patients and providers alike. *J Orthop Trauma* 2015;29:e18–23
- Cox MR, Cook L, Dobson J, et al. Acute Surgical Unit: a new model of care. ANZ J Surg 2010;80:419–24
- Vissers J, Beech R, Health operations management: patient flow logistics in health care. Routledge health management series. London: Routledge, 2005.
- Modig N, Åhlström PR. *This is lean: resolving the efficiency paradox.* Stockholm: Rheologica publishing Bulls Graphics AB, 2012.

Open Access

- Slovensky DJ, Morin B. Learning through simulation: the next dimension in quality improvement. *Qual Manag Health Care* 1997;5:72.
- Colin R. Real World Research: a resource for social scientists and practitioner-researchers. Victoria: Blackwell Publishing, 2002.
- Reid PP, Compton WD, Grossman JH, et al. Building a better delivery system: a new engineering/health care partnership. Washington (DC): National Academies Press, 2005:35.
- Dexter F, Wachtel RE, Epstein RH, et al. Analysis of operating room allocations to optimize scheduling of specialty rotations for anesthesia trainees. Anesth Analg 2010;111:520–4.
- Van Essen JT, Hurink JL, Hartholt W, et al. Decision support system for the operating room rescheduling problem. *Health Care Manag* Sci 2012;15:355–72
- Van Houdenhoven M, van Oostrum JM, Hans EW, *et al.* Improving operating room efficiency by applying bin-packing and portfolio techniques to surgical case scheduling. *Anesth Analg* 2007;105:707–14.
- Günal M, Pidd M. Discrete event simulation for performance modelling in health care: a review of the literature. *J. Simulat* 2010;4:42–51.
- Sobolev BG, Sanchez V, Vasilakis C. Systematic review of the use of computer simulation modeling of patient flow in surgical care. *J Med Syst* 2011;35:1–16.

- Banks J. Handbook of simulation: principles, methodology, advances, applications, and practice. New York: Wiley Publications, 1998:659.
- Mustafee N, Katsaliaki K, Taylor SJ. Profiling literature in healthcare simulation. *Simulation* 2010;86(8-9):543–58.
- 27. Socialstyrelsen. *Guidelines for care and treatment of hip fractures* [In Swedish: Socialstyrelsens riktlinjer för vård och behandling av höftfrakturer]. Stockholm: Socialstyrelsen, 2003.
- Eriksson M, Kelly-Petterson P, Stark A, et al. "Straight to bed" for hip-fracture patients. *Injury* 2012;43:2126–31.
- 29. Law AM, Kelton WD. *Simulation modeling and analysis.* 5th edn. New York: McGraw Hill Education, 2014:389–93.
- Strum DP, May JH, Vargas LG. Modeling the Uncertainty of surgical procedure times comparison of log-normal and normal models. *J Am Soc Anesthesiol* 2000;92:1160–7.
- Holmgren J, Persson M. An optimization model for sequence dependent parallel operating room planning. Second international conference on Health Care Systems Engineering; Lyon, France, 2015. Springer Proceedings in Mathematics & Statistics.
- Friedman DM, Sokal SM, Chang Y, *et al.* Increasing operating room efficiency through parallel processing. *Ann Surg* 2006;243:10–4.
 Aharonson-Daniel L, Paul RJ, Hedley AJ. Management of queues in
- Aharonson-Daniel L, Paul RJ, Hedley AJ. Management of queues in out-patient departments: the use of computer simulation. *J Manag Med* 1996;10:50–8.
- 34. Cochran JK, Bharti A. Stochastic bed balancing of an obstetrics hospital. *Health Care Manag Sci* 2006;9:31–45.