CORRECTION

Correction to: Determinant roles of dendritic cell-expressed Notch Delta-like and Jagged ligands on anti-tumor T-cell immunity

Elena E. Tchekneva¹, Mounika U. L. Goruganthu^{1†}, Roman V. Uzhachenko^{2†}, Portia L. Thomas^{2,3,4†}, Anneliese Antonucci¹, Irina Chekneva⁵, Michael Koenig¹, Longzhu Piao¹, Anwari Akhter¹, Maria Teresa P. de Aquino², Parvathi Ranganathan⁶, Nicholas Long⁷, Thomas Magliery⁷, Anna Valujskikh⁸, Jason V. Evans⁹, Rajeswara R. Arasada¹, Pierre P. Massion¹⁰, David P. Carbone¹, Anil Shanker^{2,4,11,12*†} and Mikhail M. Dikov^{1*†}

Correction to: J Immunother (2019) 7:95 https://doi.org/10.1186/s40425-019-0566-4

Following publication of the original article [1], the author reported the wrong version of Figs. 5 and 7 have been published. The correct version of the figures can be found below:

The original article has been corrected as well.

Author details

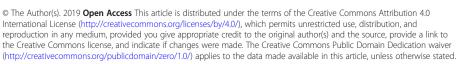
¹Division of Medical Oncology, Department of Internal Medicine, The Ohio State University Wexner Medical Center and The James Comprehensive Cancer Center, 460 W 12th Ave, 484 BRT, Columbus, OH 43210, USA. ²Department of Biochemistry, Cancer Biology, Neuroscience and Pharmacology, Meharry Medical College School of Medicine, 2005 Harold D. West Basic Sciences Building, 1023 21st Ave N, Nashville, TN 37208, USA. ³Department of Microbiology, Immunology and Physiology, Meharry Medical College School of Medicine, Nashville, USA. ⁴School of Graduate Studies and Research, Meharry Medical College, Nashville, TN, USA. ⁵Sechenov First Moscow State Medical University, Moscow, Russia. ⁶Division of Hematology, Department of Internal Medicine, The Ohio State University Wexner Medical Center, Columbus, OH, USA. ⁷Department of Chemistry and Biochemistry, The Ohio State University, Columbus, OH, USA. ⁸Department of Inflammation and Immunity, Cleveland Clinic, Cleveland, OH, USA. ⁹Department of Pathology, West Virginia University, Morgantown, WV, USA. ¹⁰Department of Medicine, Vanderbilt University, Nashville, TN, USA. ¹¹Host–Tumor Interactions Research Program, Vanderbilt-Ingram Comprehensive Cancer Center,

 * Correspondence: ashanker@mmc.edu; Mikhail.Dikov@OSUMC.edu
[†]Mounika U. L. Goruganthu, Roman V. Uzhachenko, Portia L. Thomas, Anil Shanker and Mikhail M. Dikov contributed equally to this work.
²Department of Biochemistry, Cancer Biology, Neuroscience and Pharmacology, Meharry Medical College School of Medicine, 2005 Harold D.
West Basic Sciences Building, 1023 21st Ave N, Nashville, TN 37208, USA
¹Division of Medical Oncology, Department of Internal Medicine, The Ohio State University Wexner Medical Center and The James Comprehensive Cancer Center, 460 W 12th Ave, 484 BRT, Columbus, OH 43210, USA
Full list of author information is available at the end of the article Vanderbilt University, Nashville, TN, USA. ¹²Vanderbilt Institute for Infection, Immunology and Inflammation, Vanderbilt University, Nashville, TN, USA.

Received: 9 April 2019 Accepted: 9 April 2019 Published online: 07 May 2019

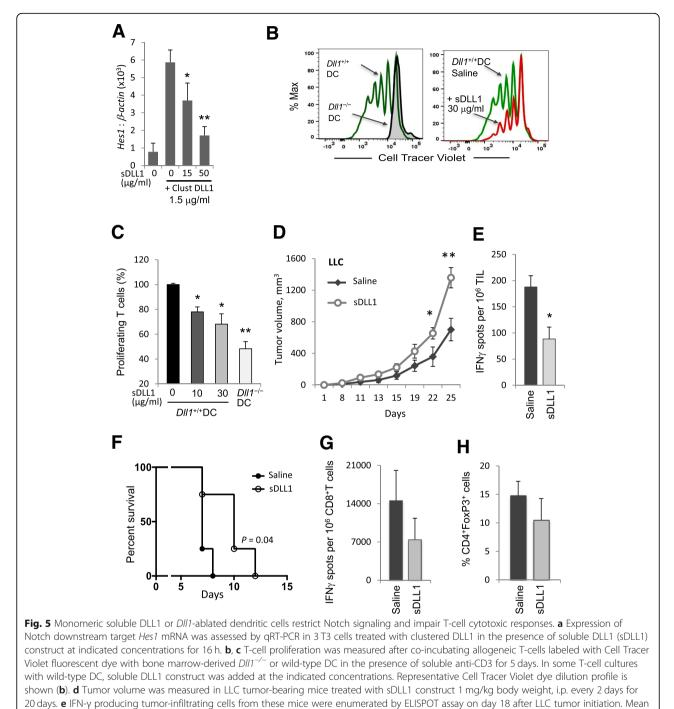
Reference

1. Tchekneva, et al. J ImmunoTherapy Cancer. 2019;7:95. https://doi.org/10. 1186/s40425-019-0566-4.

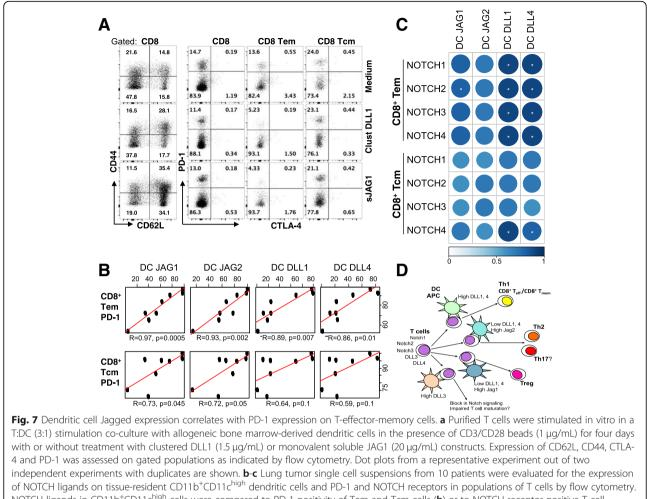








 \pm SEM, 8 mice per group; *, p < 0.05; **, p < 0.05; *****, p < 0.05; **f g** C57BL/6 mice were transplanted with BALB/c heart allografts on day 0 and treated with sDL1 construct (1 mg/kg) i.p. on days – 3, – 1, 1, 3, 5 and 7. **f** Heart allografted C57BL/6 mice log-rank survival. **g** IFN- γ ELISPOT assay on recipient CD8⁺T cells isolated after heart allograft and re-stimulated with mitomycin C-treated donor spleen cells in the presence of recipient C57BL/6 splenocytes. **h** Percentage of FoxP3⁺ cells among CD4⁺ splenocytes after heart allograft. Mean \pm SEM, 4–8 mice per group; *, p < 0.05



NOTCH ligands in CD11b⁺CD11c^{high} cells were compared to PD-1 positivity of Tem and Tcm cells (**b**) or to NOTCH receptor positive T cell subsets by Pearson's correlation (**c**). All *p*-values were corrected using the Benjamani- Hochberg procedure; n = 8; * p < 0.05. Color code indicates the strength of correlation. **d** Scheme summarizing available data on the regulation of T cell responses by Notch ligands