



# Iron(II)-Catalyzed Intermolecular Amino-Oxygenation of Olefins through the N–O Bond Cleavage of Functionalized Hydroxylamines

Deng-Fu Lu, Cheng-Liang Zhu, Zhen-Xin Jia, and Hao Xu\*

Department of Chemistry, Georgia State University, 100 Piedmont Avenue SE, Atlanta, Georgia 30303, United States

#### **Supporting Information**

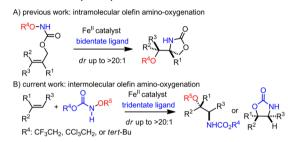
**ABSTRACT:** An iron-catalyzed diastereoselective *inter-molecular* olefin amino-oxygenation reaction is reported, which proceeds via an iron-nitrenoid generated by the N– O bond cleavage of a functionalized hydroxylamine. In this reaction, a bench-stable hydroxylamine derivative is used as the amination reagent and oxidant. This method tolerates a range of synthetically valuable substrates that have been all incompatible with existing amino-oxygenation methods. It can also provide amino alcohol derivatives with regio- and stereochemical arrays complementary to known amino-oxygenation methods.

C elective olefin difunctionalization with an amino- and an Oxygen-based group is an important transformation for organic synthesis because vicinal amino alcohol derivatives are widely present in synthetically valuable molecules. The osmiumbased Sharpless aminohydroxylation continues to be a prevalent stereospecific method for olefin amino-oxygenation.<sup>1</sup> This pioneering method has also inspired extensive efforts for the development of alternative approaches for a broader substrate scope and better regioselectivity.<sup>2,3</sup> Among these approaches, nonprecious metal-catalyzed processes emerge with increasing interest: Chemler developed Cu-catalyzed methods for olefin amino-oxygenation and other difunctionalizations;<sup>2a-d</sup> Yoon developed Cu- and Fe-catalyzed sulfonyl oxaziridine based methods.<sup>2e-h</sup> Despite these and other excellent discoveries, new nonprecious metal-catalyzed olefin amino-oxygenation methods which achieve a broader substrate scope and regio- and stereoselectivity complementary to known methods are greatly desirable. In particular, the intermolecular olefin amino-oxygenation mediated by an iron nitrenoid has not been reported.

Unlike the N-atom transfer mediated by a rhodium nitrenoid,<sup>3,4</sup> the iron nitrenoid mediated process is more prone to proceed through radical pathways.<sup>5</sup> Therefore, new strategies are required to control an iron nitrenoid's reactivity in an olefin amino-oxygenation reaction. We have previously discovered iron-catalyzed *intramolecular* olefin amino-oxygenation and amino-fluorination reactions (Scheme 1A).<sup>6</sup> Our studies suggested that an iron nitrenoid is a possible intermediate in these stereoconvergent transformations and that the stereoselectivity can be modulated by N-based bidentate ligands.<sup>7</sup>

Our initial attempts to develop an *intermolecular* olefin aminooxygenation with the catalyst previously identified to be effective for *intramolecular* amino-oxygenation failed due to the lack of reactivity. To modulate the reactivity of the iron nitrenoid to achieve a fine balance between reactivity, stability, and selectivity,

Scheme 1. Iron-Catalyzed Olefin Amino-Oxygenation with Functionalized Hydroxylamines



we explored a variety of new amination reagents, iron catalysts, and ligands. Herein, we disclose an iron-catalyzed intermolecular olefin amino-oxygenation that proceeds through the N–O bond cleavage of a functionalized hydroxylamine. In this transformation, a bench-stable hydroxylamine derivative is applied as the amination reagent and oxidant (Scheme 1B).

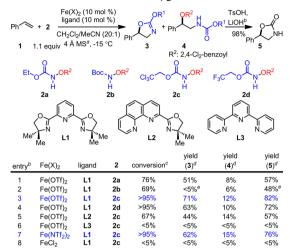
This method has a few unique features that complement the existing iron-catalyzed olefin amino-oxygenation method with sulfonyl oxaziridines.<sup>2g,h</sup> First, this method allows significant asymmetric induction with internal olefinic substrates, while the oxaziridine-based asymmetric approach is only effective for terminal olefins. Second, this method tolerates a broad range of synthetically valuable substrates, including allyl silanes, cyclopentadienes, enol ethers, glycals, indene, and silyl dienols, which are all incompatible with the iron-catalyzed olefin amino-oxygenation method with sulfonyl oxaziridines. Furthermore, this method can effectively afford amino alcohol derivatives with regio- and stereochemical arrays complementary to existing amino-oxygenation methods, especially osmium-based approaches. Therefore, we envision that this discovery will be a valuable tool for selective olefin amino-oxygenation.

Styrene 1 was selected as a model substrate for catalyst discovery (Table 1). Our initial attempts with  $Fe(OTf)_2-N,N'$ -bidentate ligands failed due to the lack of reactivity. Inspection of a range of ligands revealed that the N-based tridentate ligands are necessary for the proposed reactivity and that an achiral bisoxazoline PyBOX ligand L1 is uniquely effective:<sup>8</sup> the  $Fe(OTf)_2-L1$  complex catalyzes the styrene amino-oxygenation with a range of functionalized hydroxyl amines (2a-2d, entries 1-4), affording both an alkoxyl oxazoline 3 and a protected amino alcohol 4 with good to excellent combined yields and regioselectivity complementary to the osmium-based methods.<sup>1a</sup>

Received: August 6, 2014 Published: August 28, 2014

 Table 1. Catalyst Discovery for the Iron-Catalyzed

 Intermolecular Olefin Amino-Oxygenation



<sup>*a*</sup>Molecular sieves were used to remove deleterious moisture. <sup>*b*</sup>Reactions were carried out under N<sub>2</sub> in 1 h and then quenched with saturated NaHCO<sub>3</sub> solution, unless stated otherwise. The crude mixture was first subjected to acidic conditions with TsOH (1.0 equiv) and then to basic conditions with LiOH (2.0 equiv) to afford 5. <sup>*c*</sup>Conversion was measured by GC. <sup>*d*</sup>Isolated yield. <sup>*e*</sup>An oxazolidinone was isolated directly without the additional step (41% yield); see Supporting Information.

We also discovered that both 3 and 4 can be easily converted to oxazolidinone 5 with high yield through a same hydrolytic procedure. Furthermore, we noted that more electrophilic reagents lead to higher reactivity (entries 3-4 vs 1-2). Additionally, ligand screening revealed that an  $Fe(OTf)_2-L2$  complex<sup>8</sup> is less reactive and an  $Fe(OTf)_2-L3$  complex is inactive (entries 5-6). Since we have observed a strong counterion effect in the intramolecular olefin amino-oxygenation,<sup>6</sup> we also examined various iron salts and concluded that  $Fe(NTf_2)_2$  is equally reactive compared to  $Fe(OTf)_2$  and  $FeCl_2$  is inactive (entries 7-8).

To explore the scope and limitations of this method, a variety of olefins and dienes were evaluated under the optimized conditions (Table 2). We observed that  $\alpha$ -methylstyrene is an excellent substrate (entry 2, 75% yield). Subsequently, we examined olefins that have been problematic for the existing amino-oxygenation methods (entries 3-8). First, an allyl silane, a substrate that is incompatible with other iron-based methods, can be efficiently amino-oxygenated with 2d (entry 3, 78% yield). Further exploration revealed that cyclopentadiene with a labile C-H bond can smoothly participate in the iron-catalyzed reaction with 2b, directly affording an oxazolidinone with a decent yield and excellent dr (entry 4, dr > 20:1). We further observed that cyclohexadiene can be converted to an oxazolidinone with a complementary regioselectivity compared with the osmium-based method (entry 5).1a Although enol ethers have been challenging substrates for existing aminooxygenation methods, they are excellent substrates for the ironcatalyzed syn-amino-oxygenation which delivers protected amino alcohols with a good yield and dr (entries 6–7, yield up to 77% and dr up to >20:1).<sup>9</sup> Importantly, a protected glycal can also participate in the amino-oxygenation with 2b, affording a 2amino- $\alpha$ -sugar with a decent yield and excellent dr (entry 8, 63% yield, dr > 20:1 at both C1 and C2 positions).<sup>9,10</sup> Additionally, indene can be efficiently amino-oxygenated and this reaction

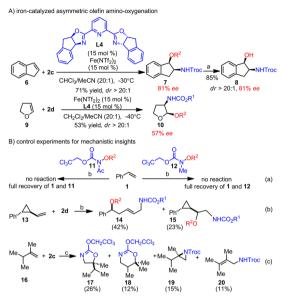
# Table 2. Substrate Scope for the Iron-Catalyzed Olefin Amino-Oxygenation

ole	efins + <b>2</b> 1.1 equ	Fe(X) <sub>2</sub> ( ligand (* CH <sub>2</sub> Cl <sub>2</sub> /M uiv 4 Å MS	10 mol %) 10 mol %) eCN (20: 5, -15 °C	•	olefin amino-oxygenation products R <sup>1</sup> : F <sub>3</sub> CCH <sub>2</sub> , Cl <sub>3</sub> CCH <sub>2</sub> , or <i>tert</i> -Bu R <sup>2</sup> : 2,4-Cl <sub>2</sub> -benzoyl	
entry <sup>a</sup>	olefin	х	ligand	2	product	yield <sup>b</sup>
<sup>1c,d</sup> Ph	~	OTf	L1	2c	Ph NH	82%
2 <sup>d,e</sup> Ph	Me	OTf	L1	2c	Me O Ph	75%
<sup>3</sup> TIF	⊳s∽∕∕	OTf	L1	2d	TIPS NHCO <sub>2</sub> R <sup>1</sup>	78%
4 <sup>f,g</sup> /	J	OTf	L2	2b	0 NH dr > 20:1	61%
5 <sup>f,g</sup>	ightarrow	OTf	L2	2b	$rac{r}{r} = 0$ $rac{r}{r} = 0$ $rac{r}{r} = 0$	62%
<sup>6°</sup> ζ	Ĺ	OTf	L1	2d	$\bigvee_{dr > 20:1}^{\text{NHCO}_2 \mathbb{R}^1}$	72%
<sup>7<sup>n</sup></sup>		OTf	L1	2d	$\bigcup_{\substack{n \neq 20.1\\ n \neq 20.1}} NHCO_2R^1$ $\bigcup_{\substack{n \neq 20.1\\ n \neq 20.1}} dr = 10:1$	77%
8 <sup>h,i</sup>	OTIPS O Me	NTf <sub>2</sub>	L1	2b	BocHN,,,,,,,,,,,,,,,,,,,,,,,,,,,,,,,,,,,,	63%
9 <sup>c,i</sup>	$\Sigma$	NTf <sub>2</sub>	L1	2c	dr > 20:1 $OR^{2}$ NHTroc dr > 20:1	71%
10 <sup>d.j</sup> Ph		OTf	L1	2c	Ph NH	62%
11 <sup>c,k</sup> Ph	~~	CI+OTf	L1	2c		84%
12 <sup>f,g</sup> C <sub>6</sub>	H <sub>13</sub>	OTf	L2	2b	C <sub>6</sub> H <sub>13</sub>	61%
13 <sup>f,g</sup> Me	Me	OTf	L2	2b		76%
14 <sup>f.g</sup>	✓∕∕ OTBS	OTf	L1	2b		63%
15 <sup>f.g</sup>	CO <sub>2</sub> Me	OTf	L1	2b	HN CO <sub>2</sub> Me	54%
16 <sup>f.g</sup> C <sub>6</sub>	Me H <sub>13</sub>	CIO <sub>4</sub>	L1	2b	C <sub>6</sub> H <sub>13</sub>	51%
17 <sup>d,/</sup> C <sub>5</sub>	H <sub>11</sub> ~~	OTf	L1	2c		48%

<sup>*a*</sup>Reactions were carried out under N<sub>2</sub> in 2 h, unless stated otherwise. <sup>*b*</sup>Isolated yield. <sup>*c*</sup>Reaction time: 1 h. <sup>*d*</sup>The crude mixture was treated with TsOH and then LiOH. <sup>*e*</sup>Reaction temp: -40 °C. <sup>*f*</sup>Catalyst loading: 20 mol %; reaction temp: 0 °C. <sup>*g*</sup>Reaction time: 12 h. <sup>*h*</sup>Reaction temp: -30 °C. <sup>*i*</sup>Fe(NTf<sub>2</sub>)<sub>2</sub> (15 mol %), L1 (15 mol %). <sup>*j*</sup>Catalyst loading: 15 mol %. <sup>*k*</sup>Fe(OTf)<sub>2</sub> (2.5 mol %) and FeCl<sub>2</sub> (2.5 mol %) were used. <sup>*i*</sup>Catalyst loading: 30 mol %; reaction temp: 0 °C; reaction time: 24 h.

affords a protected *cis*-2-amino indanol, a valuable building block that is difficult to obtain directly with existing amino-oxygenation methods (entry 9, 71% yield, dr > 20:1).<sup>11</sup>

We also explored conjugated ene-ynes and dienes (entries 10– 15). An ene-yne is an excellent substrate for the aminooxygenation (entry 10, 62% overall yield). Conjugated dienes Scheme 2. Iron-Catalyzed Asymmetric Olefin Amino-Oxygenation and Control Experiments To Probe Reaction Mechanisms



<sup>*a*</sup>LAH, THF, -20 °C, 85%. <sup>*b*</sup> Fe(OTf)<sub>2</sub> (10 mol %), L1 (10 mol %), CH<sub>2</sub>Cl<sub>2</sub>/MeCN (15:1), -15 °C, 1 h. <sup>*c*</sup> Fe(ClO<sub>4</sub>)<sub>2</sub> (20 mol %), L1 (20 mol %), CH<sub>2</sub>Cl<sub>2</sub>/MeCN (15:1), -15 °C, 2 h. <sup>*d*</sup> R<sup>1</sup>: CF<sub>3</sub>CH<sub>2</sub>; R<sup>2</sup>: 2,4-Cl<sub>2</sub>-benzoyl.

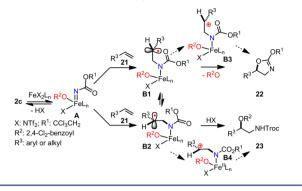
with either aliphatic or aromatic substituents can also be efficiently transformed into protected 1,2-amino alcohols with excellent regioselectivity (entries 11-13).<sup>12</sup> To our delight, this method is also compatible with a silyl dienol with a labile C–H bond (entry 14, 63% yield). Also, a dienoate proves to be an acceptable substrate for this transformation (entry 15, 54% yield).

Additionally, we applied this method to isolated olefins. The  $Fe(ClO_4)_2-L1$  complex can catalyze the amino-oxygenation of a 1,1-disubstituted olefin with **2b**, affording an oxazolidinone (entry 16, 51% yield).<sup>13</sup> We further observed that the  $Fe(OTf)_2-L1$  complex catalyzes the reaction of a monosubstituted olefin with **2c** to afford the oxazolidinone with a fair yield (entry 17, 48% yield).

The catalytic asymmetric amino-oxygenation of indene **6** has been a challenge in synthetic chemistry, and osmium-based protocols deliver a mixture of racemic 1- and 2-amino indanols.<sup>11</sup> In order to fill this gap, we have explored the asymmetric induction for the indene amino-oxygenation and discovered that an iron-chiral ligand  $L4^{14}$  complex is uniquely effective to deliver a 2-amino indanol derivative 7 with a significant *ee* (Scheme 2A, 81% *ee*, *dr* > 20:1). Facile transformation converts 7 to 8 without erosion of its *ee* and *dr*. The asymmetric enol ether amino-oxygenation has also been unprecedented, and we observed that L4 is effective for asymmetric induction with dihydrofuran 9 as well (57% *ee*, *dr* > 20:1).

In order to gather evidence for a mechanistic working hypothesis, we have carried out several control experiments (Scheme 2B). First, two analogues (11 and 12) of reagent 2c were prepared, such that the N-H group was masked by either an acetyl or a methyl group. Both were evaluated for the model reaction and neither was found to be reactive (eq a). These experiments suggest that the N-H group in 2c is critical for its activation. Next, we evaluated a cyclopropyl-substituted olefin 13

Scheme 3. Mechanistic Working Hypothesis for the Iron-Catalyzed Olefin Amino-Oxygenation



as a radical clock probe under the reaction conditions and observed the presence of both the ring-opening product 14 and the 1,2-amino-oxygenation product 15 (eq b). This result suggests that the reaction proceeds through a stepwise process that includes a radical amination step.

To probe the mechanism beyond the radical amination step, we further evaluated an isopropyl-substituted terminal olefin **16** (eq c). If a carbocation is generated after the radical amination, 1,2-hydride shift products may be observed. The amino-oxygenation with **16** afforded four products: in addition to the standard 1,2-amino-oxygenation product **17**, an 1,3-amino-oxygenation product **18**, aziridine **19**, and allylic amine **20** were isolated (eq c). Importantly, **19** cannot be converted to any of the three other products under the reaction conditions. These results suggest that a carbocation may be involved in the olefin amino-oxygenation and that the corresponding aziridine is unlikely an intermediate along this pathway.

Furthermore, we studied *cis/trans*  $\beta$ -methyl styrenes as mechanistic probes and the experimental results corroborate that the amino-oxygenation occurs in a stepwise fashion and they also suggest that the C–N bond formation is likely the rate-determining step.<sup>15</sup> Finally, we evaluated the electronic effect on styrene amino-oxygenation and concluded that amino alcohol formation is favored with substrates that can stabilize electrophilic radical species.<sup>15</sup>

Based upon the collective evidence, a mechanistic working hypothesis of olefin amino-oxygenation that best corroborates the experimental data is presented in Scheme 3. First, the ironligand complex may reductively cleave the N-O bond in 2c, possibly converting it to an iron-nitrenoid A. A may then initiate radical amination with olefin 21 to afford radical species B1 together with its conformer B2 in equilibrium. Presumably, B1 can be oxidized by the iron center to a carbocation B3,<sup>16,17</sup> which will be rapidly captured by the neighboring carbamate group, thereby affording 22. Alternatively, oxidative carboxylate ligand transfer<sup>16</sup> may directly occur with B2 to afford the protected amino alcohol 31. We still cannot completely rule out the possibility that electron transfer from B2 to the iron center occurs first and that the oxidation product B4 will then be captured by a carboxylate to deliver 23. When the substituent  $(R^3)$  has a less significant radical-stabilizing effect, **B1** and **B2** are relatively short-lived high energy species; therefore, the oxidative neighboring group participation through B1 may be favored to afford 22. However, when the substituent has a strong radicalstabilizing effect and both species are relatively long-lived, the ligand transfer from the iron center through B2 may become dominant to deliver 23.

In conclusion, we have discovered a new iron-catalyzed stereoselective olefin amino-oxygenation method. This method tolerates a broad range of synthetically valuable olefins including those that are incompatible with existing amino-oxygenation methods. Our preliminary mechanistic studies revealed that an iron nitrenoid is a possible intermediate and its enantioselectivity can be controlled by chiral ligands. This discovery demonstrates the feasibility of developing a unique approach for iron-catalyzed selective olefin difunctionalization. Our ongoing efforts focus on understanding the mechanism of this new reaction and its applications in organic synthesis.

### ASSOCIATED CONTENT

#### **S** Supporting Information

Experimental procedure, characterization data for all new compounds, selected NMR spectra, and HPLC traces. This material is available free of charge via the Internet at http://pubs. acs.org.

#### AUTHOR INFORMATION

#### **Corresponding Author**

hxu@gsu.edu

#### Notes

The authors declare no competing financial interest.

#### ACKNOWLEDGMENTS

This work was supported by the NIH (GM110382), Georgia State University, and the ACS Petroleum Research Fund (ACS PRF 51571-DNI1). We thank Jeffrey Sears for synthesis of a few substrates.

## REFERENCES

(1) (a) Sharpless, K. B.; Chong, A. O.; Oshima, K. J. Org. Chem. 1976, 41, 177. (b) Li, G. G.; Chang, H. T.; Sharpless, K. B. Angew. Chem., Int. Ed. 1996, 35, 451.

(2) For selected references of olefin amino-oxygenation and related transformations, see: (a) Fuller, P. H.; Kim, J.-W.; Chemler, S. R. J. Am. Chem. Soc. 2008, 130, 17638. (b) Paderes, M. C.; Chemler, S. R. Org. Lett. 2009, 11, 1915. (c) Sequeira, F. C.; Chemler, S. R. Org. Lett. 2012, 14, 4482. (d) Turnpenny, B. W.; Chemler, S. R. Chem. Sci. 2014, 5, 1786. (e) Michaelis, D. J.; Shaffer, C. J.; Yoon, T. P. J. Am. Chem. Soc. 2007, 129, 1866. (f) Benkovics, T.; Guzei, I. A.; Yoon, T. P. Angew. Chem., Int. Ed. 2010, 49, 9153. (g) Williamson, K. S.; Yoon, T. P. J. Am. Chem. Soc. 2010, 132, 4570. (h) Williamson, K. S.; Yoon, T. P. J. Am. Chem. Soc. 2012, 134, 12370. (i) Alexanian, E. J.; Lee, C.; Sorensen, E. J. J. Am. Chem. Soc. 2005, 127, 7690. (j) Liu, G.; Stahl, S. S. J. Am. Chem. Soc. 2006, 128, 7179. (k) Desai, L. V.; Sanford, M. S. Angew. Chem., Int. Ed. 2007, 46, 5737. (l) Weinstein, A. B.; Schuman, D. P.; Tan, Z. X.; Stahl, S. S. Angew. Chem., Int. Ed. 2013, 52, 11867. (m) Zhu, H.; Chen, P.; Liu, G. J. Am. Chem. Soc. 2014, 136, 1766. (n) Muñiz, K.; Iglesias, A.; Fang, Y. Chem. Commun. 2009, 5591. (o) de Haro, T.; Nevado, C. Angew. Chem., Int. Ed. 2011, 50, 906. (p) Wardrop, D. J.; Bowen, E. G.; Forslund, R. E.; Sussman, A. D.; Weerasekera, S. L. J. Am. Chem. Soc. 2010, 132, 1188. (q) Lovick, H. M.; Michael, F. E. J. Am. Chem. Soc. 2010, 132, 1249. (r) Schmidt, V. A.; Alexanian, E. J. J. Am. Chem. Soc. 2011, 133, 11402. (s) Xu, H.-C.; Moeller, K. D. J. Am. Chem. Soc. 2008, 130, 13542. (t) Donohoe, T. J.; Johnson, P. D.; Cowley, A.; Keenan, M. J. Am. Chem. Soc. 2002, 124, 12934. (u) Harris, L.; Mee, S. P. H.; Furneaux, R. H.; Gainsford, G. J.; Luxenburger, A. J. Org. Chem. 2011, 76, 358. (v) Farid, U.; Wirth, T. Angew. Chem., Int. Ed. 2012, 51, 3462. (w) Mahoney, J. M.; Smith, C. R.; Johnston, J. N. J. Am. Chem. Soc. 2005, 127, 1354. (x) Zhang, B.; Studer, A. Org. Lett. 2013, 15, 4548.

(3) For selected references of rhodium nitrenoid-mediated aminoacetoxylation, see: (a) Levites-Agababa, E.; Menhaji, E.; Perlson, L. N.; Rojas, C. M. Org. Lett. **2002**, *4*, 863. (b) Padwa, A.; Stengel, T. Org. Lett. **2002**, *4*, 2137. (c) Mulcahy, J. V.; Du Bois, J. J. Am. Chem. Soc. **2008**, *130*, 12630. (d) Beaumont, S.; Pons, V.; Retailleau, P.; Dodd, R. H.; Dauban, P. Angew. Chem., Int. Ed. **2010**, *49*, 1634. (e) Gigant, N.; Dequirez, G.; Retailleau, P.; Gillaizeau, I.; Dauban, P. Chem.—Eur. J. **2012**, *18*, 90. (f) Dequirez, G.; Ciesielski, J.; Retailleau, P.; Dauban, P. Chem.—Eur. J. **2014**, *20*, 8929. For a manganese-mediated stoichiometric method, see: (g) Du Bois, J.; Tomooka, C. S.; Hong, J.; Carreira, E. M. J. Am. Chem. Soc. **1997**, *119*, 3179.

(4) For selected references of rhodium nitrenoid-mediated sp<sup>3</sup> C-H amination, see: (a) Espino, C. G.; Du Bois, J. Angew. Chem., Int. Ed. 2001, 40, 598. (b) Zalatan, D. N.; Du Bois, J. J. Am. Chem. Soc. 2008, 130, 9220. (c) Nguyen, Q.; Sun, K.; Driver, T. G. J. Am. Chem. Soc. 2012, 134, 7262. For selected references of olefin aziridination through Cu and Rh metallonitrenes, see: (d) Li, Z.; Conser, K. R.; Jacobsen, E. N. J. Am. Chem. Soc. 1993, 115, 5326. (e) Evans, D. A.; Faul, M. M.; Bilodeau, M. T.; Anderson, B. A.; Barnes, D. M. J. Am. Chem. Soc. 1993, 115, 5328. (f) Guthikonda, K.; Du Bois, J. J. Am. Chem. Soc. 2002, 124, 13672. (g) Lebel, H.; Lectard, S.; Parmentier, M. Org. Lett. 2007, 9, 4797. (h) Jat, J. L.; Paudyal, M. P.; Gao, H.; Xu, Q.-L.; Yousufuddin, M.; Devarajan, D.; Ess, D. H.; Kürti, L.; Falck, J. R. Science 2014, 343, 61.

(5) For selected references of iron-nitrenoid mediated N-atom transfer, see: (a) Breslow, R.; Gellman, S. H. J. Chem. Soc., Chem. Commun. 1982, 1400. (b) Mahy, J. P.; Battioni, P.; Mansuy, D. J. Am. Chem. Soc. 1986, 108, 1079. (c) Nakanishi, M.; Salit, A. F.; Bolm, C. Adv. Synth. Catal. 2008, 350, 1835. (d) Paradine, S. M.; White, M. C. J. Am. Chem. Soc. 2012, 134, 2036. (e) Hennessy, E. T.; Betley, T. A. Science 2013, 340, 591. (f) Liu, Y.; Guan, X.; Wong, E. L.-M.; Liu, P.; Huang, J.-S.; Che, C.-M. J. Am. Chem. Soc. 2013, 135, 7194. (g) Bach, T.; Schlummer, B.; Harms, K. Chem. Commun. 2000, 287. (h) Churchill, D. G.; Rojas, C. M. Tetrahedron Lett. 2002, 43, 7225.

(6) (a) Liu, G.-S.; Zhang, Y.-Q.; Yuan, Y.-A.; Xu, H. J. Am. Chem. Soc. 2013, 135, 3343. (b) Zhang, Y.-Q.; Yuan, Y.-A.; Liu, G.-S.; Xu, H. Org. Lett. 2013, 15, 3910. (c) Lu, D.-F.; Liu, G.-S.; Zhu, C.-L.; Yuan, B.; Xu, H. Org. Lett. 2014, 16, 2912.

(7) For leading references of chiral BOX and relevant ligands, see: (a) Evans, D. A.; Woerpel, K. A.; Hinman, M. M.; Faul, M. M. J. Am. Chem. Soc. **1991**, 113, 726. (b) Nishiyama, H.; Itoh, Y.; Matsumoto, H.; Park, S.-B.; Itoh, K. J. Am. Chem. Soc. **1994**, 116, 2223. (c) Nishikawa, Y.; Yamamoto, H. J. Am. Chem. Soc. **2011**, 133, 8432.

(8) For details of ligand synthesis, see Supporting Information (SI).

(9) For stereochemistry determination, see SI.

(10) For a manganese-mediated glycal aziridination for 2-amino sugar synthesis, see: Reference 3g. For a selected indirect method for 2-amino sugar synthesis, see: Griffith, D. A.; Danishefsky, S. J. J. Am. Chem. Soc. **1990**, *112*, 5811.

(11) Osmium-based aminohydroxylation of indene affords racemic mixtures of 1- and 2-amino indanols; see: (a) Masruri; Willis, A. C.; McLeod, M. D. J. Org. Chem. 2012, 77, 8480. For an indirect method of 2-amino indanol synthesis, see: (b) Corey, E. J.; Roper, T. D.; Ishihara, K.; Sarakinos, G. Tetrahedron Lett. 1993, 34, 8399.

(12)  $Fe(OTf)_2/FeCl_2$  mixed salts were applied as the catalyst in entry 11.  $Fe(OTf)_2$  led to rapid decomposition of the diene;  $FeCl_2$  was inactive. See SI for details.

(13) Other Fe salts led to rapid allylic amination products. See SI for details.

(14) Davies, I. W.; Gerena, L.; Lu, N.; Larsen, R. D.; Reider, P. J. J. Org. Chem. **1996**, *61*, 9629.

(15) *Cis/trans* isomeric olefins have been observed to present different reactivity and selectivity in atom transfer reactions that proceed via a stepwise mechanism. For a selected reference, see: Lee, N. H.; Jacobsen, E. N. *Tetrahedron Lett.* **1991**, *32*, 6533. See SI for experimental details. (16) For the oxidation of a radical species by a high-valent metal through ligand transfer or electron transfer, see: (a) Kharasch, M. S.; Sosnovsky, G. J. Am. Chem. Soc. **1958**, *80*, 756. (b) Kochi, J. K. *Science* **1967**, *155*, 415.

(17) For evidence for involvement of a possible carbocation intermediate, see eq c in Scheme 2B. For control experiments that exclude the aziridine as a possible intermediate, see SI.