

Efficacy and tolerability of paroxetine in adults with social anxiety disorder

A meta-analysis of randomized controlled trials

Xinyuan Li, MD^a, Yanbo Hou, MD^a, Yingying Su, PhD^b, Hongping Liu, MD^a, Beilin Zhang, MD^{a,*}, Shaokuan Fang, PhD^{a,*}

Abstract

Objective: The present study aimed to estimate the comprehensive efficacy and tolerability of paroxetine in adult patients with social anxiety disorder (SAD).

Methods: We conducted a comprehensive literature review of the PubMed, Embase, Cochrane Central Register of Controlled Trials, Web of Science, and ClinicalTrials databases for eligible randomized controlled trials (RCTs). The efficacy outcome was the mean change of different kinds of scale scores as well as response and remission rates. The secondary outcome was tolerability, defined as the discontinuation rate and the incidence of adverse events (AEs).

Results: Our meta-analysis included 13 RCTs. Mean changes in the Liebowitz Social Anxiety Scale (LSAS) total score, fear and avoidance subscale of LSAS scores were all significantly greater in patients with SAD that received paroxetine compared to those received placebo (total: MD = 13.46, 95%Cl 10.59–16.32, P < .00001; fear: MD = 6.76, 95%Cl 4.89–8.62, P < .00001; avoidance: MD = 6.54, 95%Cl 4.63–8.45, P < .00001). Response and remission rates were both significantly greater in patients with SAD that received paroxetine compared to those received placebo (response: OR = 3.02, 95%Cl 2.30–3.97, P < .00001; remission: OR = 3.14, 95%Cl 2.25–4.39, P < .00001). There was no significant difference in discontinuation rate due to any reason between two groups (OR = 1.06, 95%Cl 0.81–1.39, P = .65). Discontinuation rate due to AEs was higher in paroxetine than placebo group (OR = 3.41, 95%Cl 2.45–4.72, P < .00001) whereas the rate due to lack of efficacy was higher in placebo as compared with paroxetine group (OR = 0.14, 95%Cl 0.09–0.22, P < .00001). The incidence of any AE was significantly increased in patients that received paroxetine (OR = 1.83, 95%Cl 1.43–2.35, P < .00001).

Conclusion: Paroxetine was an effective and well-tolerated treatment option for adult patients with SAD.

Abbreviations: AE = adverse event, CBT = cognitive behavioural therapy, CENTRAL = Cochrane Central Register of Controlled Trials, CGI-I = Clinical Global Impression Improvement, CGI-S = Clinical Global Impression Severity of Illness, CI = confidence interval, DSM-IV = Diagnosis and Statistical Manual of Mental Disorders, Fourth Edition, HAM-D = Hamilton Rating Scale for Depression, ITT = intent-to-treat, LSAS = Liebowitz Social Anxiety Scale, MD = mean difference, MOAIs = monoamine oxidase inhibitors, OR = odds ratio, PRISMA = Preferred Reporting Items for Systematic Review and Meta-Analyses, RCTs = randomized controlled trials, SAD = social anxiety disorder, SD = standard deviation, SE = standard error, SSRIs = selective serotonin reuptake inhibitors, TEAE = treatment-emergent adverse event.

Keywords: efficacy, paroxetine, randomized controlled trials, social anxiety disorder, tolerability

Editor: Wanqing Wu.

Copyright © 2020 the Author(s). Published by Wolters Kluwer Health, Inc.

Received: 11 November 2018 / Received in final form: 11 February 2020 / Accepted: 15 February 2020

http://dx.doi.org/10.1097/MD.000000000019573

All data generated or analyzed during this study are included in this published article [and its supplementary information files].

XYL and YBH contributed equally to this work.

This work was supported by the National Natural Science Foundation of China (81873794).

The authors have no conflict of interest to disclose.

Supplemental Digital Content is available for this article.

^a Department of Neurology, Neuroscience Centre, The First Teaching Hospital of Jilin University, Changchun, P.R. China, ^b School of Public Health, University of Saskatchewan, Saskatcon, Saskatchewan, Canada.

^{*} Correspondence: Shaokuan Fang and Beilin Zhang, Department of Neurology, Neuroscience Centre, the First Teaching Hospital of Jilin University, No 71 Xinmin Street, Changchun, Jilin, 130021, P.R. China (e-mails: fang20063536@sina.com; ceiceiliazbl@163.com)

This is an open access article distributed under the terms of the Creative Commons Attribution-Non Commercial License 4.0 (CCBY-NC), where it is permissible to download, share, remix, transform, and buildup the work provided it is properly cited. The work cannot be used commercially without permission from the journal.

How to cite this article: Li X, Hou Y, Su Y, Liu H, Zhang B, Fang S. Efficacy and tolerability of paroxetine in adults with social anxiety disorder: A meta-analysis of randomized controlled trials. Medicine 2020;99:14(e19573).

1. Introduction

Social anxiety disorder (SAD), also known as social phobia, is a common and persistent anxiety disorder with the lifetime prevalence of 13.0% and the 12-month prevalence of 8.0% in adults.^[1] The core symptomatology is characterized by an intense fear and avoidance of social and performance situations,^[2] leading to considerable functional impairment including occupational, academic, and social dysfunction.^[3] SAD is associated with alcohol use disorder, sleep difficulties, avoidant personality disorder, and other impairments.^[4] Additionally, it is also related to suicide due to the emotion dysregulation and impaired social function. Typically, it turns to be chronic if no treatment is sought. Considering the chronic and persistent course of SAD together with its adverse long-term consequences, early recognition and proper therapy are of utmost importance. Furthermore, it is critically necessary to develop potential predictors that could identify early symptoms without clinical evidence, classify subtypes and monitor the progression.^[5]

Presently, treatment for SAD involve monoamine oxidase inhibitors (MAOIs), benzodiazepines, pregabalin, selective serotonin reuptake inhibitors (SSRIs), and serotonin-norepinephrine reuptake inhibitors (e.g., duloxetine and venlafaxine), and cognitive behavioral therapy (CBT)^[6] and guidelines recommend SSRIs and CBT as first-line treatments. However, SSRIs tend to be the most widely pharmacological option.

Paroxetine, an SSRI, has been approved by the Food Administration as an effective agent for SAD.^[7] Several randomized controlled trials (RCTs) have also been conducted to examine its efficacy and tolerability, however, the results were inconsistent. Additionally, there was no meta-analysis available to investigate the comprehensive efficacy and tolerability of paroxetine in SAD patients. Thus, we systematically reviewed all published and unpublished RCTs and performed a meta-analysis to explore the efficacy and tolerability of paroxetine in adults with SAD.

2. Methods

This meta-analysis was performed according to the protocol provided as Appendix 1, http://links.lww.com/MD/E18 Supplemental Content and was reported as recommended by the Preferred Reporting Items for Systematic Reviews and Meta-Analyses (PRISMA) guidelines (see Reporting guidelines Checklist).^[8] All the included data were based on published studies, and therefore no ethical issues were involved.

2.1. Search strategy

Xinyuan Li and a second author independently searched the PubMed, Embase, Web of Science, and Cochrane Center Register of Controlled Trials (CENTRAL) from inception to December 4, 2017 using the search terms (paroxetine OR paxil OR BRL-29060 OR seroxat OR brisdelle OR LDMP OR pexeva) AND (SAD OR social phobia OR social anxiety). Searches were limited to RCTs and publications in the English language. See Appendix 2, http://links.lww.com/MD/E19 Supplemental Content for the detailed search strategy. Manual searches of the reference lists for all relevant articles were conducted, and corresponding authors of some trials were contacted for missing information. Additionally, we searched ClinicalTrials.gov to identify eligible trials that were registered but not yet published. However, conference abstracts or letters to editor were excluded. The search was updated on January 10, 2017 using the same search strategy.

2.2. Inclusion and exclusion criteria

Inclusion criteria were:

- population: ≥18 years of age with a diagnosis of SAD according to the Diagnosis and Statistical Manual of Mental Disorders, Fourth Edition (DSM-IV)^[9] or later edition;
- 2. study design: placebo-controlled RCTs;
- 3. intervention: paroxetine;
- 4. outcomes: efficacy and tolerability outcomes.

Trials were excluded if they included patients with:

- 1. primary diagnosis of Axis I disorders that was clinically predominant other than SAD or avoidant personality disorder within the past 6 months;
- 2. use of psychotherapy within 6 months or electroconvulsive therapy within the past 3 months of baseline;
- use of psychotropic medications or antidepressants within 14 days of baseline, MAOIs or fluoxetine within 4 weeks of baseline; depot neuroleptics within 12 weeks of baseline;
- 4. concomitant therapy with β-adrenergic blockers, MAOIs, benzodiazepines, or other psychoactive medications;
- 5. history of alcohol or any psychoactive substance abuse or dependence within the past 6 months;
- 6. risk of suicide;
- 7. previous treatment with paroxetine before randomization;
- 8. a history of seizures, schizophrenia, bipolar disorder, body dysmorphic disorder, or any serious medical illness that precluded paroxetine use.

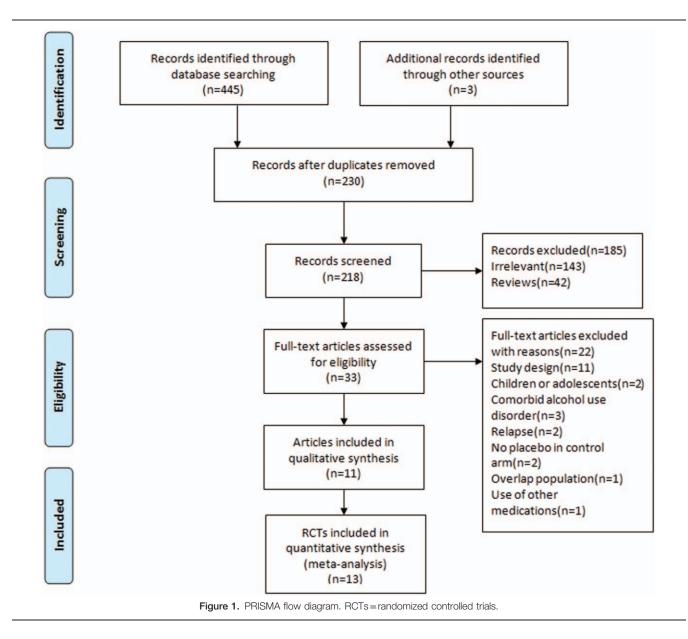
Trials were also excluded if Clinical Global Impression Improvement (CGI-I) scale score ≤ 2 or 17 items of Hamilton Rating Scale for Depression (HAM-D) score ≥ 15 .

2.3. Data extraction

Xinyuan Li and Yingying Su independently assessed eligible trials and disagreements were resolved by discussion with a third review author until consensus was reached. The following data were extracted: first author's name, year of publication, study design, patient population, sample, age, sex distribution, intervention, treatment duration, and efficacy and tolerability outcomes.

2.4. Outcomes and definitions

The primary efficacy outcomes were mean changes in the Liebowitz Social Anxiety Scale (LSAS) total score (a 24-question assessment of fear and avoidance of public and social situations), the fear and avoidance subscale of LSAS, Clinical Global Impression Severity of Illness (CGI-S) scale score, the Social Avoidance and Distress Scale (SADS) (a measure of social avoidance and discomfort) and the Sheehan Disability Scale (SDS) for work, social, and family items (a measure of quality of life) from baseline to endpoint. The key secondary efficacy parameters were response and remission rates. The response was defined as very much improved (score=1) or much improved (score=1) according to CGI-I scale. With regard to tolerability outcomes, the primary tolerability outcomes were rates of overall



discontinuation, discontinuation due to adverse events (AEs), and discontinuation due to lack of efficacy. The secondary tolerability outcome was the incidence of any AEs and most commonly treatment-emergent adverse events (TEAEs).

2.5. Quality assessment

Two authors independently assessed the risk of bias in included trials using the Cochrane Collaboration's Risk of Bias Tool^[10] and disagreements were resolved by discussion with Xinyuan Li until consensus was reached. Reviewers examined seven domains including random sequence generation, allocation concealment, blinding of outcome assessment, blinding of participants and personnel, incomplete outcome data, selective reporting, and other bias. Risk of bias was categorized as low, high, or unclear.

2.6. Statistical analysis

The statistical analysis was performed using Review Manager 5.3 (Cochrane Collaboration, London, UK). All analyses were

conducted on the intent-to-treat (ITT) populations. Mean differences (MDs) with 95% confidence intervals (CIs) were calculated for continuous variables, and odds ratios (ORs) with 95% CIs were calculated for dichotomous variables. The significance of the pooled estimates was determined by the Z statistic; statistical significance was set at P < .05.^[11] A random-effects model was used to pool studies with substantial heterogeneity, as determined by the chi-squared test (P < .05) and the inconsistency index ($I^2 \ge 50\%$).^[12,13] Publication bias was assessed with funnel plots and the Begg/Egger's test using Stata 12.0 software.^[14] We also conducted sensitivity analyses to evaluate the stability of the outcomes.

3. Results

3.1. Characteristics of included studies

The searches identified a total of 448 articles. The titles and abstracts were screened then 415 articles were excluded. Among these, 143

Table 1

Character	Characteristics of the included studies.	e inclu	ded stud	ies.												
		Sample					Fluvoxamine				Baseline LSAS	Baseline				
Study	Design	size (N [*])	female (N [*])	Primary diagnosis	Treatment/ control	Age years (mean \pm SD)	dose (mg/day)	(mg/day) (mean±SD)	Duration (weeks)	Entry score	total score (mean±SD)	CGI-S score (mean \pm SD)	SADS score (mean±SD)	Response Remission $(\%)^{\ddagger}$ $(\%)^{\$}$	Remission (%) [§]	Location
Stein 1998	Double-blind	1 187	81/106	SAD, DSM-IV	Paroxetine/ placebo	35.9/36.7	20-50	36.6±12.1/ 45±18	12	CGI-I>2	78±22.3/ 83.5±22.2	NA	22.5±4.8/ 22.3±4.8	54.9/23.9	NA	Multicentres in the United States and Canada
Allgulander 1 999	Double-blind	92	48/44	SAD, DSM-IV	Paroxetine/	NA	20-50	NA	12	NA	70.4/78.5	NA	NA	70.5/8.3	NA	Sweden
Baldwin 199:	Baldwin 1999 Double-blind	1 290	133/157	SAD, DSM-IV		34.7±11.6/ 37.3±11.4	20-50	34.7/NA	12	CGI-I>2	87.6/86.1	NA	22.9/22.6	65.7/32.4	26.3/9.0	39 centers in Bel- gium, France, Ger- many, Ireland, South Africa, Spain, and the United Kinordom
Liebowitz 2002a	Double-blind 192	1 192	106/86	106/86 GSAD, DSM-IV	Paroxetine/ placebo	39.2±10.2/ 34.7±10.4	20	NA	12	CGI-I>2	79.8±22.8/ 73.3±23.1	4.4±0.57/ 4.4±0.57	22.6±5.3/ 20.8±5.3	44.9/28.3	19.1/7.6	22 centers in the United States and Canada
Liebowitz 2002b	Double-blind	1 190	118/72	118/72 GSAD, DSM-IV	Paroxetine/ placebo	37.9±9.9/ 34.7±10.4	40	NA	12	CGI-I>2	77.5±22.7/ 73.3±23.1	4.4±0.56/ 4.4±0.57	21.2±5.3/ 20.8±5.3	46.6/28.3	20.5/7.6	22 centers in the United States and Canada
Liebowitz 2002c	Double-blind	I 192	111/81	GSAD, DSM-IV	Paroxetine/ placebo	36±9.7/ 34.7±10.4	60	NA	12	CGI-I>2	76.9±23/ 73.3±23.1	4.3±0.57/ 4.4±0.57	21.7±5.2/ 20.8±5.3	42.9/28.3	22/7.6	22 centers in the United States and Canada
Lepola 2004	Double-blind	1 370	185/185	185/185 SAD, DSM-IV F	Paroxetine CR/ placebo	38.7 ± 10.5/ 39±11.5	12.5–37.5	32.3/NA	12	CGI>2	78.3±24.7/ 78.6±23.4	4.5±0.8/ 4.5±0.8	21.6±5.7/ 21.8±5.3	57/30.4	28/20	35 academic centers and private clinics in Europe and South Africa
Allgulander 2004	Double-blind	1 260	113/147	113/147 GSAD, DSM-IV	Paroxetine/ placebo	38.8±12.3/ 38.9+10.6	20-50	44.2±9.5/NA	12	CGI-S≥4; LSAS>50	$83.9 \pm 17.5/$ 86.6 ± 19.9	NA	NA	66/36	NA	Sweden
Lader 2004	Double-blind	1 335	159/176	159/176 GSAD, DSM-IV	_	37.4±11.4/ 37.0±11.8	20	NA	24	LSAS_70	94.1/96	4.7/4.8	NA	80/66	NA	47 centres in 11 countries.
Liebowitz 2005	Double-blind	1 280	150/130	150/130 GSAD, DSM-IV	Paroxetine/ placebo	35.8±11.2/ 37.3±11.7	20-50	46.0 ± 7.9 /NA	12	CGI-S≥4; LSAS≥50	87.2±20/ 86.1±19.3	NA	NA	62.5/36.1	NA	26 centers in the United States
Tauscher 2010	Double-blind	l 112	NA	GSAD, DSM-IV-TR	Paroxetine/ placebo	NA	20	10	12	CGI-S⊇4	NA	NA	NA	NA	NA	17 centers in the United States
Giménez 2014	Double-blind	33	17/16	SAD, DSM-IV-TR	Paroxetine/ placebo	24/22	20	10	ω	LSAS≥50	$80.1 \pm 18.5/$ 79.1 ± 16.2	NA	NA	NA	NA	Spain
Nordahl 2016	Double-blind	I 52	26/26	SAD, DSM-IV	Paroxetine/ placebo	31/30.9	20-60	28±5.5/NA	12	NA	69.23 ± 23.98 / 63.19 ± 15.88	5.7/5.5	NA	NA	NA	Norway
		.														

4

CGH= Clinical Global Impression Improvement scale, CGI-S = Clinical Global Impressions Severity of Illness scale, CR = controlled-release, LSAS = Liebowitz Social Anxiety Scale, SADS = Social Avoidance and Distress Scale, SD = standard deviation.

[†] Mean doses of paroxetine/placebo at endpoint. [‡] Response defined as very much improved (score = 1) or much improved (score = 2) of CGI-I. [§] Remission defined as very much improved (score = 1) of CGI-I.

Medicine

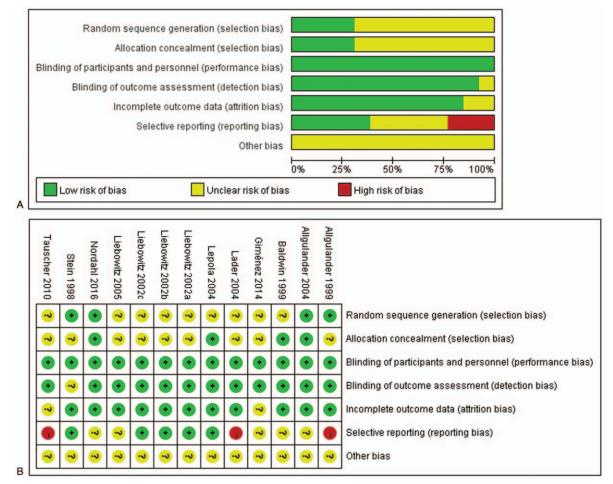
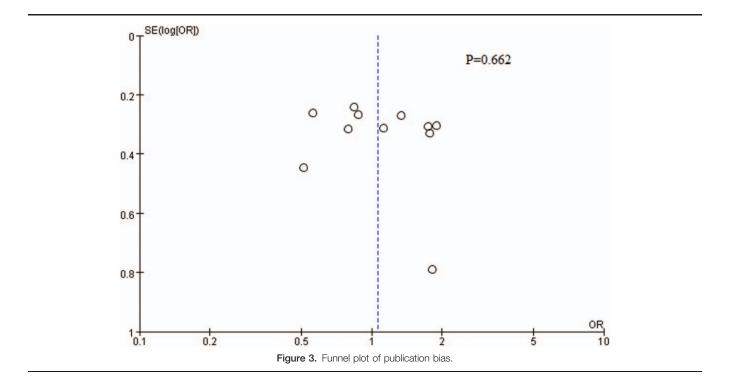
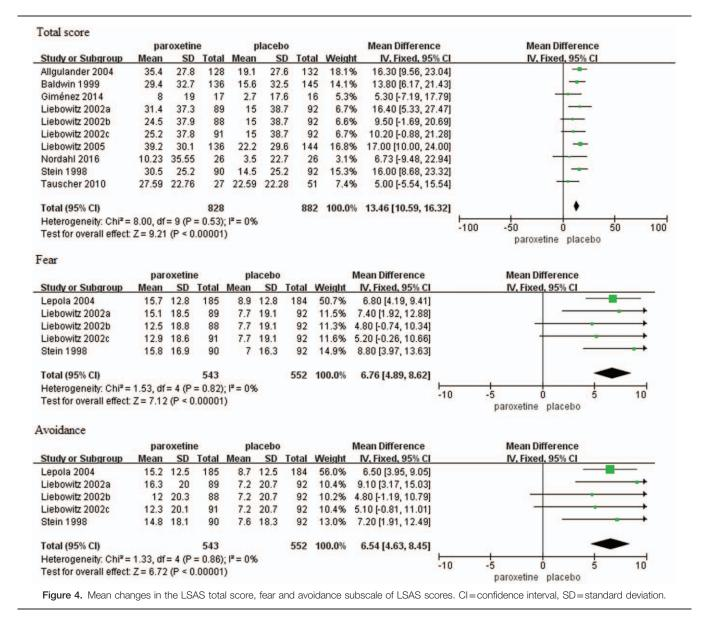


Figure 2. Risk of bias in the included RCTs. (A) risk of bias graph; (B) risk of bias summary. "-"=high risk, "?"=unclear risk, "+"=low risk.





were irrelevant, 230 were duplicates, and 42 were reviews. The full text of 33 articles was examined, and 22 articles were excluded due to inappropriate study design, study population, or other reasons. Finally, 11 articles that described 13 RCTs were considered eligible for inclusion in our meta-analysis (Fig. 1).

The characteristics of the included trials were shown in Table 1. The RCTs were conducted from 1998 to 2016. The trials included 2593 adult patients with SAD (paroxetine: 1281; placebo: 1312). Among the included trials, eleven trials lasted 12 weeks; one trial lasted 8 weeks, and one trial lasted 24 weeks. Six trials administered fixed doses of paroxetine at 20, 40, and 60 mg/day; five trials administered flexible doses of 20 to 50 mg/day; one trial administered a flexible dose of 12.5 to 37.5 mg/day.

3.2. Quality assessment

Overall, risk of bias in the included RCTs was shown in Figure 2. Risk of bias across studies was shown in

Figure 2A and risk of bias in individual studies was shown in Figure 2B.

3.3. Publication bias

Visual inspection of the funnel plot as well as the results of Egger's test both revealed there was no significant publication bias (P=.662) (Fig. 3).

3.4. Outcomes

3.4.1. Primary efficacy outcomes. Mean change in LSAS total score from baseline to endpoint was reported in 10 trials.^[15-22] There was no significant difference in baseline LSAS total score between paroxetine and placebo groups (MD = 0.63, 95% CI – 1.40 to 2.66, P = .54). However, change in the LSAS total score was significantly greater in patients with SAD that received duloxetine compared to those received placebo (MD = 13.46, 95% CI 10.59–16.32, P < .00001) (Fig. 4). No evidence of significant heterogeneity was found (P = .53, I^2 = 0%).

Total (95% CI)

Total (95% CI)

679

541

Heterogeneity: Chi² = 0.56, df = 4 (P = 0.97); l² = 0%

Test for overall effect: Z = 3.42 (P = 0.0006)

Heterogeneity: Chi² = 3.07, df = 5 (P = 0.69); l² = 0%

Test for overall effect: Z = 6.94 (P < 0.00001)

10

10

	pare	oxetin	e	pla	cebo		N	lean Difference	Mean Difference
Study or Subgroup	Mean	SD	Total	Mean	SD	Total	Weight	IV, Fixed, 95% CI	IV, Fixed, 95% CI
Baldwin 1999	1.4	1.2	137	0.7	1.2	145	24.9%	0.70 [0.42, 0.98]	
Lepola 2004	1.4	1.1	186	0.7	1.1	184	38.9%	0.70 [0.48, 0.92]	
Liebowitz 2002a	1.1	1.4	89	0.6	1.4	92	11.7%	0.50 [0.09, 0.91]	
Liebowitz 2002b	1.1	1.3	88	0.6	1.4	92	12.6%	0.50 [0.11, 0.89]	
Liebowitz 2002c	1	1.4	91	0.6	1.4	92	11.9%	0.40 [-0.01, 0.81]	
Total (95% CI)			591			605	100.0%	0.62 [0.48, 0.76]	•
Heterogeneity: Chi ² =	2.62, df	= 4 (P	= 0.62); $ ^2 = 0$	X			-	
					%			-1	-0.5 0 0.5 paroxetine placebo
Test for overall effect					%			-1	
Test for overall effect	: Z = 8.63		0.0000	1)	% lacebo	0		-1 Mean Difference	
Test for overall effect	: Z = 8.63	(P < 1	0.0000 [.] 1e	1)	lacebo		I Weight	Mean Difference	paroxetine placebo
Test for overall effect SADS Study or Subgroup	: Z = 8.63 par	(P <) oxetir	0.0000 ne <u>Total</u>	1) pl	lacebo SD	Tota		Mean Difference IV, Fixed, 95% CI	paroxetine placebo Mean Difference
Test for overall effect SADS <u>Study or Subgroup</u> Baldwin 1999	Z = 8.63 par Mean	oxetir SD	0.0000 ne <u>Total</u>	1) pi <u>Mean</u>	lacebo SD	Tota	21.9%	Mean Difference IV, Fixed, 95% CI 3.30 [1.36, 5.24]	paroxetine placebo Mean Difference
Test for overall effect SADS <u>Study or Subgroup</u> Baldwin 1999 Lepola 2004	: Z = 8.63 par <u>Mean</u> 7.2	oxetir SD 8.2	0.0000 ne <u>Total</u> 137	1) pl <u>Mean</u> 3.9	lacebo SD 8.4 7	Tota 144 180	21.9% 39.5%	Mean Difference IV, Fixed, 95% Cl 3.30 [1.36, 5.24] 2.50 [1.05, 3.95]	paroxetine placebo Mean Difference
Test for overall effect SADS <u>Study or Subgroup</u> Baldwin 1999 Lepola 2004 Liebowitz 2002a	Z = 8.63 par <u>Mean</u> 7.2 6.6	oxetir SD 8.2 7.1	0.0000 ne <u>Total</u> 137 185	1) <u>Mean</u> 3.9 4.1	lacebo SD 8.4 7 10.5	Tota 144 180 91	21.9% 39.5% 9.1%	Mean Difference IV, Fixed, 95% Cl 3.30 [1.36, 5.24] 2.50 [1.05, 3.95] 4.00 [0.99, 7.01]	paroxetine placebo Mean Difference
Heterogeneity: Chi [≥] = Test for overall effect SADS Study or Subgroup Baldwin 1999 Lepola 2004 Liebowitz 2002a Liebowitz 2002b Liebowitz 2002c	Z = 8.63 par <u>Mean</u> 7.2 6.6 7.8	oxetir SD 8.2 7.1 10.1	0.0000 ne <u>Total</u> 137 185 89	1) <u>Mean</u> 3.9 4.1 3.8	lacebo SD 8.4 7 10.5 10.5	<u>Tota</u> 144 180 91 91	21.9% 39.5% 9.1% 8.9%	Mean Difference IV, Fixed, 95% Cl 3.30 [1.36, 5.24] 2.50 [1.05, 3.95] 4.00 [0.99, 7.01] 2.70 [-0.35, 5.75]	paroxetine placebo Mean Difference



689 100.0% 3.22 [2.31, 4.13]

-10

-5

ń

paroxetine placebo

	pare	oxetir	ie	pla	acebo	0		Mean Difference		Mean Difference	
Study or Subgroup							Weight	IV, Fixed, 95% CI		IV, Fixed, 95% CI	
Lepola 2004	2.1	2.3	183	1	2.3	180	59.1%	1.10 [0.63, 1.57]		-	
Liebowitz 2002a	1.5	3.7	86	0.7	3.9	91	10.6%	0.80 [-0.32, 1.92]		+	
Liebowitz 2002b	1.3	3.8	87	0.7	3.9	91	10.3%	0.60 [-0.53, 1.73]			
Liebowitz 2002c	1.3	3.8	90	0.7	3.9	91	10.5%	0.60 [-0.52, 1.72]		+	
Stein 1998	1.4	4	89	0.7	4.1	92	9.5%	0.70 [-0.48, 1.88]			
Total (95% CI)			535			545	100.0%	0.93 [0.56, 1.29]		*	
Heterogeneity: Chi ² =	1.35, df	= 4 (F	P = 0.85	5); I ² = 0	%				-	-5 0	5 1
Test for overall effect	Z= 4.99) (P <	0.0000	11)					-10	-5 U paroxetine placebo	5 11
										paroxetine placebo	
Social											
	pare	oxetir	ie	pla	acebo	0		Mean Difference		Mean Difference	
Study or Subgroup	Mean	SD	Total	Mean	SD	Total	Weight	IV, Fixed, 95% CI		IV, Fixed, 95% CI	
Lepola 2004	2.7	2.3	185	1.6	2.3	182	57.3%	1.10 [0.63, 1.57]			
Liebowitz 2002a	2.7	3.8	89	1.3	3.9	91	10.0%	1.40 [0.28, 2.52]			
Liebowitz 2002b	2.1	3.8	88	1.3	3.9	91	10.0%	0.80 [-0.33, 1.93]		+	
Liebowitz 2002c	2.4	3.8	90	1.3	3.9	91	10.1%	1.10 [-0.02, 2.22]			
Stein 1998	2.7	3.4	89	1.4	3.5	92	12.6%	1.30 [0.29, 2.31]			
Total (95% CI)			541			547	100.0%	1.13 [0.77, 1.48]		•	
Heterogeneity: Chi ² =	0.68, df	= 4 (F	= 0.95	5); I ² = 0	%				10	-5 0	5 1
Test for overall effect	Z= 6.19	(P <	0.0000	11)					-10	•	5 1
		0.55								paroxetine placebo	
Family											
	par	oxtin	e	pla	cebo	2	1	Mean Difference		Mean Difference	
Study or Subgroup	-			Mean			Weight			IV, Fixed, 95% Cl	
Lepola 2004		1.8	185		1.8	182	66.9%	0.60 [0.23, 0.97]			
Liebowitz 2002a	1	3.5	89	0.5		91	8.2%	0.50 [-0.55, 1.55]			
Liebowitz 2002b	0.8	3.6	88		3.7	91	7.9%	0.30 [-0.77, 1.37]			
Liebowitz 2002c	0.8	3.6	90		3.7	91	8.0%	0.30 [-0.76, 1.36]			
Stein 1998	1	3.4	89		3.5	92	9.0%	0.40 [-0.61, 1.41]			

Figure 6. Mean changes in work, social and family items of SDS scores. CI=confidence interval, SD=standard deviation.

547 100.0% 0.53 [0.22, 0.83]

-10

-5

Ó

paroxetine placebo

	paroxe	tine	place	bo		Odds Ratio	Odds Ratio
Study or Subgroup	Events	Total	Events	Total	Weight	M-H, Random, 95% Cl	M-H, Random, 95% Cl
Allgulander 1999	31	44	4	48	4.0%	26.23 [7.81, 88.07]	
Allgulander 2004	84	128	48	132	11.2%	3.34 [2.01, 5.56]	
Baldwin 1999	90	137	47	145	11.4%	3.99 [2.43, 6.55]	
Lader 2004	133	166	108	164	11.4%	2.09 [1.27, 3.44]	
Lepola 2004	106	186	56	184	12.7%	3.03 [1.97, 4.64]	
Liebowitz 2002a	40	89	26	92	9.5%	2.07 [1.12, 3.84]	
Liebowitz 2002b	41	88	26	92	9.5%	2.21 [1.19, 4.11]	
Liebowitz 2002c	39	91	26	92	9.5%	1.90 [1.03, 3.52]	
Liebowitz 2005	85	136	52	144	11.6%	2.95 [1.81, 4.79]	
Stein 1998	50	91	22	92	9.3%	3.88 [2.06, 7.30]	
Total (95% CI)		1156		1185	100.0%	3.02 [2.30, 3.97]	•
the second second second second	699		415				11 I I I I I I I I I I I I I I I I I I
Total events Heterogeneity: Tau² = Test for overall effect	= 0.11; Chi		79, df = 9	(P = 0.	01); I² = 5	7%	0.01 0.1 1 10 10
Total events Heterogeneity: Tau² =	= 0.11; Chi		79, df = 9	(P = 0.	01); I² = 5	7%	0.01 0.1 1 10 11 paroxetine placebo
Total events Heterogeneity: Tau² = Test for overall effect	= 0.11; Chi : Z = 7.92 ((P < 0.0	79, df = 9		01); I² = 5	7% Odds Ratio	
Total events Heterogeneity: Tau ² = Test for overall effect Cemission	= 0.11; Chi	(P < 0.0	79, df = 9 0001) place	bo			paroxetine placebo
Total events Heterogeneity: Tau ² = Test for overall effect Remission Study or Subgroup	= 0.11; Chi : Z = 7.92 (paroxe	(P < 0.0	79, df = 9 0001) place	bo		Odds Ratio	paroxetine placebo Odds Ratio
Total events Heterogeneity: Tau ² = Test for overall effect Remission <u>Study or Subgroup</u> Baldwin 1999	= 0.11; Chi : Z = 7.92 (paroxe Events	(P < 0.0 tine <u>Total</u>	79, df = 9 0001) place <u>Events</u>	bo Total	Weight	Odds Ratio M-H, Fixed, 95% Cl	paroxetine placebo Odds Ratio
Total events Heterogeneity: Tau ² = Test for overall effect Remission Study or Subgroup Baldwin 1999 Lepola 2004	= 0.11; Chi : Z = 7.92 (paroxe <u>Events</u> 36	(P < 0.0 tine <u>Total</u> 136	79, df = 9 0001) place <u>Events</u> 13	bo <u>Total</u> 145	Weight 22.2%	Odds Ratio <u>M-H, Fixed, 95% Cl</u> 3.66 [1.84, 7.25] 2.86 [1.65, 4.95]	paroxetine placebo Odds Ratio
Total events Heterogeneity: Tau ² = Test for overall effect	= 0.11; Chi : Z = 7.92 (paroxe <u>Events</u> 36 52	(P < 0.0 etine <u>Total</u> 136 186	79, df = 9 0001) place <u>Events</u> 13 22	bo <u>Total</u> 145 184	Weight 22.2% 38.3%	Odds Ratio <u>M-H, Fixed, 95% Cl</u> 3.66 [1.84, 7.25] 2.86 [1.65, 4.95]	paroxetine placebo Odds Ratio
Total events Heterogeneity: Tau ² = Test for overall effect Remission Study or Subgroup Baldwin 1999 Lepola 2004 Liebowitz 2002a	= 0.11; Chi : Z = 7.92 (paroxe <u>Events</u> 36 52 17	(P < 0.0 etine <u>Total</u> 136 186 89	79, df = 9 0001) place Events 13 22 7	bo <u>Total</u> 145 184 92	Weight 22.2% 38.3% 13.4%	Odds Ratio <u>M-H, Fixed, 95% CI</u> 3.66 [1.84, 7.25] 2.86 [1.65, 4.95] 2.87 [1.13, 7.30]	paroxetine placebo Odds Ratio
Total events Heterogeneity: Tau ² = Test for overall effect Remission Study or Subgroup Baldwin 1999 Lepola 2004 Liebowitz 2002a Liebowitz 2002b	= 0.11; Chi : Z = 7.92 (paroxe <u>Events</u> 36 52 17 18	(P < 0.0 tine <u>Total</u> 136 186 89 88	79, df = 9 0001) place Events 13 22 7 7	bo Total 145 184 92 92	Weight 22.2% 38.3% 13.4% 13.1% 13.0%	Odds Ratio <u>M-H, Fixed, 95% Cl</u> 3.66 [1.84, 7.25] 2.86 [1.65, 4.95] 2.87 [1.13, 7.30] 3.12 [1.23, 7.90]	paroxetine placebo Odds Ratio
Total events Heterogeneity: Tau ² = Test for overall effect Cemission Study or Subgroup Baldwin 1999 Lepola 2004 Liebowitz 2002a Liebowitz 2002b Liebowitz 2002c	= 0.11; Chi : Z = 7.92 (paroxe <u>Events</u> 36 52 17 18	(P < 0.0 tine <u>Total</u> 136 186 89 88 91	79, df = 9 0001) place Events 13 22 7 7	bo <u>Total</u> 145 184 92 92 92	Weight 22.2% 38.3% 13.4% 13.1% 13.0%	Odds Ratio <u>M-H, Fixed, 95% CI</u> 3.66 [1.84, 7.25] 2.86 [1.65, 4.95] 2.87 [1.13, 7.30] 3.12 [1.23, 7.90] 3.42 [1.37, 8.55]	paroxetine placebo Odds Ratio
Total events Heterogeneity: Tau ² = Test for overall effect Remission Study or Subgroup Baldwin 1999 Lepola 2004 Liebowitz 2002a Liebowitz 2002b Liebowitz 2002c Total (95% CI)	= 0.11; Chi : Z = 7.92 (paroxe <u>Events</u> 36 52 17 18 20 143	(P < 0.0 tine <u>Total</u> 136 186 89 88 91 590	79, df = 9 0001) place <u>Events</u> 13 22 7 7 7 7 56	bo Total 145 184 92 92 92 92 605	Weight 22.2% 38.3% 13.4% 13.1% 13.0%	Odds Ratio M-H, Fixed, 95% CI 3.66 [1.84, 7.25] 2.86 [1.65, 4.95] 2.87 [1.13, 7.30] 3.12 [1.23, 7.90] 3.42 [1.37, 8.55] 3.14 [2.25, 4.39]	paroxetine placebo Odds Ratio

Figure 7. Forest plots of response and remission rates. CI=confidence interval.

Mean changes in the fear and avoidance subscale of LSAS score from baseline to endpoint were reported in five trials.^[18,22,23] The baseline scores had no significant difference between paroxetine and placebo groups (fear: MD=0.90, 95%CI -0.71 to 2.50, P=.27; avoidance: MD=1.32, 95%CI -1.77 to 4.41, P=.40). Changes in the fear and avoidance subscale of LSAS score were both significantly higher in the paroxetine group as compared with placebo group (fear: MD=6.76, 95%CI 4.89–8.62, P < .00001; avoidance: MD=6.54, 95%CI 4.63–8.45, P < .00001) (Fig. 4). However, there was no evidence of significant heterogeneity (fear: P=.82, $I^2=0\%$; avoidance: P=.86, $I^2=0\%$).

Mean change in CGI-S score from baseline to endpoint was reported in five trials.^[16,18,23] The baseline score had no significant difference (MD = -0.00, 95% CI -0.16 to 0.16, P = .99). Change in the CGI-S score was significantly greater in patients with SAD that received paroxetine compared to those received placebo (MD = 0.62, 95% CI 0.48-0.76, P < .00001) (Fig. 5). No significant heterogeneity was identified ($P = .62, I^2 = 0\%$).

Mean change in SADS total score from baseline to endpoint was reported in six trials.^[16,18,21,23] The baseline score had no significant difference (MD=0.49, 95%CI -0.14 to 1.11, P=.13). Change was significantly greater in patients with SAD that received paroxetine compared to those received placebo (MD=3.22, 95%CI 2.31-4.13, P<.00001) (Fig. 5). No significant heterogeneity was identified (P=.69, $I^2=0\%$).

Mean changes in work, social, and family items of SDS scores from baseline to endpoint were reported in six trials.^[18,21,23] The baseline scores had no significant difference, but changes in work, social, and family items of SDS scores were all significantly higher in the paroxetine group as compared with placebo group (work item: MD=0.93, 95%CI 0.56–1.29, P < .00001; social item: MD=1.13, 95%CI 0.77–1.48, P < .00001; family item: MD= 0.53, 95%CI 0.22–0.83, P=.0006) (Fig. 6).

3.4.2. Secondary efficacy outcomes. Response rate was reported in 10 trials^[15-16,18-19,21,23-25] and the result was significantly greater in patients with SAD that received paroxetine compared to those received placebo (OR=3.02, 95%CI 2.30–3.97, P < .00001) (Fig. 7). There was significant heterogeneity (P = .01, $I^2 = 57\%$).

Remission rate was reported in five trials^[16,18,23] and the result was significantly greater in patients with SAD that received paroxetine compared to those that received placebo (OR=3.14, 95%CI 2.25–4.39, P < .00001) (Fig. 7). There was no evidence of significant heterogeneity (P=.98, I^2 =0%).

3.4.3. Primary tolerability outcomes. Primary tolerability outcomes comprised the discontinuation rates due to any reason, AEs, and lack of efficacy. There was no significant difference in discontinuation rate due to any reason between two groups (OR = 1.06, 95% CI 0.81–1.39, P = .65) (Fig. 8). Heterogeneity

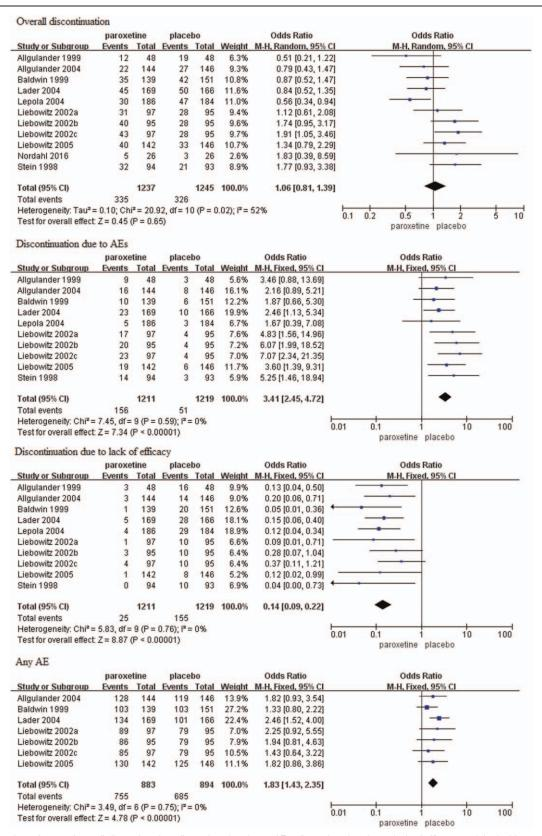


Figure 8. Forest plots of rates of overall discontinuation, discontinuation due to AEs, discontinuation due to lack of efficacy, and the incidence of any AE. AE = adverse event, CI = confidence interval.

Table 2

Meta-analysis of the most frequent treatment-emergent adverse events.

TEAEs	Included studies (N)	OR	Heterogeneity	Effect model	Merger value	95%CI
Nausea	10	3.90	P = .94, P = 0%	Fixed	P<.00001	3.07-4.96
Dry mouth	7	4.01	P = .34, P = 12%	Fixed	P<.00001	2.60-6.20
Dizziness	6	3.45	$P = .59, l^2 = 0\%$	Fixed	P<.00001	2.39-4.97
Insomnia	8	1.89	P = .70, P = 0%	Fixed	P<.00001	1.45-2.46
Somnolence	10	3.88	$P=.12, l^2=36\%$	Fixed	P<.00001	2.90-5.18
Sweating	9	5.39	P = .39, P = 6%	Fixed	P<.00001	3.60-8.06
Constipation	7	3.93	$P = .48, l^2 = 0\%$	Fixed	P<.00001	2.34-6.59
Headache	3	1.17	P = .20, P = .37%	Fixed	P = 0.47	0.76-1.81
Asthenia	8	2.64	P = .18, P = .31%	Fixed	P<.00001	2.02-3.44
Yawning	5	15.83	$P=.92, l^2=0\%$	Fixed	P<.00001	4.90-51.16
Tremor	5	6.60	P = .69, P = 0%	Fixed	P<.00001	3.10-14.04
Anorexia	3	4.00	P = .87, P = 0%	Fixed	P=.0003	1.88-8.49
Decreased appetite	5	6.71	P = .94, P = 0%	Fixed	P<.0001	2.70-16.70
Abnormal ejaculation*	8	16.10	P = .95, P = 0%	Fixed	P<.00001	8.42-30.80
Impotence	6	4.39	P = .79, f = 0%	Fixed	P=.0008	1.86-10.40
Decreased libido	9	5.96	P = .86, P = 0%	Fixed	P<.00001	3.72-9.54

CI = confidence interval, OR = odds ratio, TEAEs = treatment-emergent adverse events.

* Corrected for gender.

was detected (P=.02, $I^2=52\%$), thus, a random-effects model was used. Discontinuation rate due to AEs was higher in paroxetine group than placebo group (OR = 3.41, 95%CI 2.45– 4.72, P < .00001) whereas the rate due to lack of efficacy was higher in placebo group as compared with paroxetine group (OR=0.14, 95%CI 0.09–0.22, P < .00001) (Fig. 8). There was no substantial heterogeneity (AEs: P=.59, $I^2=0\%$; lack of efficacy: P=.76, $I^2=0\%$).

3.4.4. Secondary tolerability outcomes. The incidence of overall AEs (any AE) was reported in seven trials^[15–16,18–19,25] and the result was significantly higher in paroxetine than placebo group (OR=1.83, 95% CI 1.43–2.35, P < .00001) (Fig. 8). There was no substantial heterogeneity (P=.75, $I^2=0\%$). Among all the included studies, the most frequently reported TEAEs were nausea, dry mouth, dizziness, insomnia, somnolence, sweating, constipation, headache, asthenia, yawning, tremor, anorexia, decreased appetite, and sexual problems. See Table 2 for the analysis of all common frequently TEAEs and most were higher in patients that received paroxetine than those received placebo. However, it should be noted that there was no significant difference in the incidence of headache.

3.5. Sensitivity analysis

We conducted sensitivity analyses of the main outcomes and the results were robust and stable (see Appendix 3, http://links.lww. com/MD/E20 Supplemental Content).

4. Discussion

Our meta-analysis investigated the efficacy and tolerability of paroxetine in adults with SAD. We found that mean change in the LSAS total score, the fear and avoidance subscale of LSAS, CGI-S, SADS, and work, social and family items of SDS scores were all significantly greater in patients with SAD that received paroxetine compared to those received placebo. In addition, response and remission rates were both higher in paroxetine group as compared with placebo group. These results were consistent with previous reviews indicating that SSRIs were the most widely effective treatment choices in treating SAD.^[4,26–28] There was no significant difference in discontinuation rates due to any reason between two groups. Discontinuation rate due to AEs, most of commonly reported TEAEs were higher in paroxetine group as compared with placebo group, whereas discontinuation rate due to lack of efficacy was higher in placebo group as compared with paroxetine group. It was worth mentioning that the incidence of headache had no significant difference between paroxetine and placebo groups and it was considered probably to be unrelated to paroxetine. However, further studies were warranted to be conducted to explore this event.

To the best of our knowledge, this was the first meta-analysis which evaluated the efficacy and tolerability of paroxetine in adult patients with SAD. Although there were some metaanalyses for efficacies of pharmacotherapy including paroxetine in SAD, there has been no meta-analysis estimating the comprehensive efficacy and tolerability of paroxetine in SAD patients. In addition, evaluation of tolerability or safety of paroxetine in those mixed pharmacotherapy meta-analyses was not clear. However, selection of an effective pharmacologic agent is dependent on efficacy as well as tolerability or safety. Therefore, our meta-analysis provided more evidence for the SAD treatment landscape, showing that paroxetine was an effective and well-tolerated treatment option for adults with SAD.

Furthermore, cost-effectiveness is another aspect which should be taken into consideration when selecting a pharmacologic agent. A previous economic analysis suggested that paroxetine was more cost-effective than fluvoxamine, pregabalin, and venlafaxine while paroxetine was less cost-effective than escitalopram/citalopram and sertraline.^[29] Moreover, a mixed treatment meta-analysis showed that there was no significant difference in different drugs in terms of effectiveness.^[3,30] However, additional network meta-analyses were warranted to clearly contrast efficacies of different drugs.

The present analysis had some strength. First, the analysis of 13 RCTs owned large sample size of 2593 patients. Second, the trials included in this analysis that was all multicentered, randomized, double-blind, and placebo-controlled trials proved to be of high

quality. Third, we conducted manual searches of the reference lists and ClinicalTrials.gov to identify eligible trials that were registered for missing information.

Some limitations of this meta-analysis should be taken into account. First, no restriction was imposed on paroxetine dose or treatment duration, which may increase heterogeneity among the included trials. We attempted to overcome this limitation using sensitivity analyses that showed robust results. Secondly, some trials were excluded from several outcome analyses as data were not available (e.g., only three studies were included in the analysis of the incidence of headache). Finally, the severity (mild, moderate, or severe) of SAD was not predefined.

In conclusion, this was the first meta-analysis to evaluate the efficacy and tolerability of paroxetine in treating SAD. The results showed that paroxetine was effective in relieving the symptoms of fear and avoidance and improving social participation. In terms of tolerability or acceptance, paroxetine was proved to be generally well-tolerated despite higher discontinuation rate due to AEs in comparison with placebo, Besides, the incidence of serious AEs should be further assessed.

Acknowledgments

Xinyuan Li made the greatest contribution to this work in all aspects among all the authors. Besides, we would like to thank Dong An who assisted with the preparation of figures and tables.

Author contributions

Conceptualization: Xinyuan Li.

- Data curation: Xinyuan Li, Yanbo hou, Yingying Su, Beilin Zhang.
- Formal analysis: Xinyuan Li.
- Investigation: Xinyuan Li, Yanbo hou, Beilin Zhang.
- Methodology: Xinyuan Li, Yanbo hou, Yingying Su.
- Project administration: Xinyuan Li.
- Resources: Xinyuan Li, Hongping Liu.
- Software: Yanbo hou, Yingying Su, Beilin Zhang.
- Supervision: Xinyuan Li, Shaokuan fang.
- Validation: Xinyuan Li, Yanbo hou.
- Visualization: Xinyuan Li, Hongping Liu.
- Writing original draft: Xinyuan Li.

Writing - review & editing: Xinyuan Li, Shaokuan fang.

References

- Bandelow B, Michaelis S. Epidemiology of anxiety disorders in the 21st century. Dialogues Clin Neurosci 2015;17:327–35.
- [2] American Psychiatric AssociationDiagnostic and Statistical Manual of Mental Disorders. 5th ed. Washington, DC: American Psychiatric Association; 2013.
- [3] de Menezes GB, Coutinho ES, Fontenelle LF, et al. Second-generation antidepressants in social anxiety disorder: meta-analysis of controlled clinical trials. Psychopharmacology (Berl) 2011;215:1–1.
- [4] Davis ML, Smits JA, Hofmann SG. Update on the efficacy of pharmacotherapy for social anxiety disorder: a meta-analysis. Expert Opin Pharmacother 2014;15:2281–91.
- [5] Girardi P, Pompili M, Innamorati M, et al. Duloxetine in acute major depression: review of comparisons to placebo and standard antidepressants using dissimilar methods. Hum Psychopharmacol 2009;24:177–90.
- [6] Williams T, Hattingh CJ, Kariuki CM, et al. Pharmacotherapy for social anxiety disorder (SAnD). Cochrane Database Syst Rev 2017;10: CD001206.
- [7] Germann D, Ma G, Han F, et al. Paroxetine hydrochloride. Profiles Drug Subst Excip Relat Methodol 2013;38:367–406.

- [8] Moher D, Liberati A, Tetzlaff J, et al. Preferred reporting items for systematic reviews and meta-analyses: the PRISMA statement. BMJ 2009;339:b2535.
- [9] American Psychiatric AssociationDiagnostic and Statistical Manual of Mental Disorders. 4 ed.Washington, DC: American Psychiatric Association; 1994.
- [10] Higgins JP, Altman DG, Gøtzsche PC, et al. The Cochrane Collaboration's tool for assessing risk of bias in randomised trials. BMJ 2011;343:d5928.
- [11] Moraros J, Nwankwo C, Patten SB, et al. The association of antidepressant drug usage with cognitive impairment or dementia, including Alzheimer disease: a systematic review and meta-analysis. Depress Anxiety 2017;34:217–26.
- [12] Li X, Zhu L, Su Y, et al. Short-term efficacy and tolerability of venlafaxine extended release in adults with generalized anxiety disorder without depression: a meta-analysis. PLoS One 2017;12: e0185865.
- [13] Swartzman S, Booth JN, Munro A, et al. Posttraumatic stress disorder after cancer diagnosis in adults: a meta-analysis. Depress Anxiety 2017;34:327–39.
- [14] Begg CB, Mazumdar M. Operating characteristics of a rank correlation test for publication bias. Biometrics 1994;50:1088–101.
- [15] Allgulander C, Mangano R, Zhang J, et al. Efficacy of Venlafaxine ER in patients with social anxiety disorder: a double-blind, placebo-controlled, parallel-group comparison with paroxetine. Hum Psychopharmacol 2004;19:387–96.
- [16] Baldwin D, Bobes J, Stein DJ, et al. Paroxetine in social phobia/social anxiety disorder. Randomised, double-blind, placebo-controlled study. Paroxetine Study Group. Br J Psychiatry 1999;175:120–6.
- [17] Giménez M, Ortiz H, Soriano-Mas C, et al. Functional effects of chronic paroxetine versus placebo on the fear, stress and anxiety brain circuit in Social Anxiety Disorder: initial validation of an imaging protocol for drug discovery. Eur Neuropsychopharmacol 2014;24:105–16.
- [18] Liebowitz MR, Stein MB, Tancer M, et al. A randomized, double-blind, fixed-dose comparison of paroxetine and placebo in the treatment of generalized social anxiety disorder. J Clin Psychiatry 2002;63: 66–74.
- [19] Liebowitz MR, Gelenberg AJ, Munjack D. Venlafaxine extended release vs placebo and paroxetine in social anxiety disorder. Arch Gen Psychiatry 2005;62:190–8.
- [20] Nordahl HM, Vogel PA, Morken G, et al. Paroxetine, cognitive therapy or their combination in the treatment of social anxiety disorder with and without avoidant personality disorder: a randomized clinical trial. Psychother Psychosom 2016;85:346–56.
- [21] Stein MB, Liebowitz MR, Lydiard RB, et al. Paroxetine treatment of generalized social phobia (social anxiety disorder): a randomized controlled trial. JAMA 1998;280:708–13.
- [22] Tauscher J, Kielbasa W, Iyengar S, et al. Development of the 2nd generation neurokinin-1 receptor antagonist LY686017 for social anxiety disorder. Eur Neuropsychopharmacol 2010;20:80–7.
- [23] Lepola U, Bergtholdt B, St Lambert J, et al. Controlled-release paroxetine in the treatment of patients with social anxiety disorder. J Clin Psychiatry 2004;65:222–9.
- [24] Allgulander C. Paroxetine in social anxiety disorder: a randomized placebo-controlled study. Acta Psychiatr Scand 1999;100:193–8.
- [25] Lader M, Stender K, Bürger V, et al. Efficacy and tolerability of escitalopram in 12- and 24-week treatment of social anxiety disorder: randomised, double-blind, placebo-controlled, fixed-dose study. Depress Anxiety 2004;19:241–8.
- [26] Blanco C, Bragdon LB, Schneier FR, et al. The evidence-based pharmacotherapy of social anxiety disorder. Int J Neuropsychopharmacol 2013;16:235–49.
- [27] Curtiss J, Andrews L, Davis M, et al. A meta-analysis of pharmacotherapy for social anxiety disorder: an examination of efficacy, moderators, and mediators. Expert Opin Pharmacother 2017;18:243–51.
- [28] Stein DJ, Baldwin DS, Bandelow B, et al. A 2010 evidence-based algorithm for the pharmacotherapy of social anxiety disorder. Curr Psychiatry Rep 2010;12:471–7.
- [29] Mavranezouli I, Mayo-Wilson E, Dias S, et al. The cost effectiveness of psychological and pharmacological interventions for social anxiety disorder: a model-based economic analysis. PLoS One 2015;10: e0140704.
- [30] Hansen RA, Gaynes BN, Gartlehner G, et al. Efficacy and tolerability of second-generation antidepressants in social anxiety disorder. Int Clin Psychopharmacol 2008;23:170–9.