RESEARCH

Open Access

Enforced home-working under lockdown and its impact on employee wellbeing: a cross-sectional study



Katharine Platts^{1*}, Jeff Breckon² and Ellen Marshall³

Abstract

Background: The Covid-19 pandemic precipitated a shift in the working practices of millions of people. Nearly half the British workforce (47%) reported to be working at home under lockdown in April 2020. This study investigated the impact of enforced home-working under lockdown on employee wellbeing via markers of stress, burnout, depressive symptoms, and sleep. Moderating effects of factors including age, gender, number of dependants, mental health status and work status were examined alongside work-related factors including work-life conflict and leadership quality.

Method: Cross-sectional data were collected over a 12-week period from May to August 2020 using an online survey. Job-related and wellbeing factors were measured using items from the COPSOQIII. Stress, burnout, somatic stress, cognitive stress, and sleep trouble were tested together using MANOVA and MANCOVA to identify mediating effects. T-tests and one-way ANOVA identified differences in overall stress. Regression trees identified groups with highest and lowest levels of stress and depressive symptoms.

Results: 81% of respondents were working at home either full or part-time (*n* = 623, 62% female). Detrimental health impacts of home-working during lockdown were most acutely experienced by those with existing mental health conditions regardless of age, gender, or work status, and were exacerbated by working regular overtime. In those without mental health conditions, predictors of stress and depressive symptoms were being female, under 45 years, home-working part-time and two dependants, though men reported greater levels of work-life conflict. Place and pattern of work had a greater impact on women. Lower leadership quality was a significant predictor of stress and burnout for both men and women, and, for employees aged > 45 years, had significant impact on level of depressive symptoms experienced.

Conclusions: Experience of home-working under lockdown varies amongst groups. Knowledge of these differences provide employers with tools to better manage employee wellbeing during periods of crisis. While personal factors are not controllable, the quality of leadership provided to employees, and the 'place and pattern' of work, can be actively managed to positive effect. Innovative flexible working practices will help to build greater workforce resilience.

Keywords: Home-working, Mental health, Wellbeing, Stress, Work-life conflict, Leadership

Background

The Covid-19 pandemic, and subsequent public health lockdowns around the world, have precipitated a shift in the working practices of millions of people. An estimated 47% of the British workforce reported to be working at

*Correspondence: Katharine.Platts@shu.ac.uk ¹ Advanced Wellbeing Research Centre, Sheffield Hallam University, Olympic Legacy Park, Sheffield S9 3TU, UK Full list of author information is available at the end of the article



© The Author(s) 2022. **Open Access** This article is licensed under a Creative Commons Attribution 4.0 International License, which permits use, sharing, adaptation, distribution and reproduction in any medium or format, as long as you give appropriate credit to the original author(s) and the source, provide a link to the Creative Commons licence, and indicate if changes were made. The images or other third party material in this article are included in the article's Creative Commons licence, unless indicated otherwise in a credit line to the material. If material is not included in the article's Creative Commons licence and your intended use is not permitted by statutory regulation or exceeds the permitted use, you will need to obtain permission directly from the copyright holder. To view a copy of this licence, visit http://creativecommons.org/licenses/by/4.0/. The Creative Commons Public Domain Dedication waiver (http://creativecommons.org/publicdomain/zero/1.0/) applies to the data made available in this article, unless otherwise stated in a credit line to the data.

home in April 2020 (compared to 5% in 2019), with 86% of this number a direct result of the Covid-19 national lockdown [1].

Home-working, or 'home-based telework' as it is sometimes termed [2], has traditionally been undertaken by mutual agreement between employer and employee, typically in white-collar and professional occupations. Most of what is known about the impact of home-working on employees is in the context of voluntary and consensual arrangements, such as flexible working schedules and hybrid arrangements where time is shared between remote telework and office-based work. How a sudden and unexpected change in working circumstances impacts the psychological, emotional, and physiological wellbeing of workers is not well understood, and yet there is broad consensus that positive employee wellbeing is an important precursor to positive performance at work [3].

Conceptualization of wellbeing at work

Work-related wellbeing as characterised by Van Horn et al. [4] comprises the five interrelated dimensions of *affective wellbeing* (mood/affect, job satisfaction, organisational commitment, emotional exhaustion); *cognitive wellbeing* (cognitive weariness, concentration and taking up new information); *social wellbeing* (social functioning in relationships with colleagues); *professional wellbeing* (autonomy, aspiration, and competence); and *psychosomatic wellbeing* (physical health). This multi-dimensional approach provides a broader frame of reference to help understand the organisational and job-related factors that influence personal wellbeing. Though focused on the individual, these constructs are important to employers who must ensure that gains are not achieved at the cost of poor employee health outcomes [5].

Wellbeing in a home-working context

Experience of home-working will differ from population to population. While many studies have supported the view that home-working engenders positive health outcomes such as reduction in stress [6–9], burnout [10] and fatigue [11, 12], as well as increases in general happiness [11] and quality of life [8, 13], others have found detrimental impacts to general psychological wellbeing [14, 15], burnout [16], and work-life balance [17, 18]. Nevertheless, the mechanisms driving these effects are not always clear and are dependent upon a range of individual and environmental factors. Gender and parental status, for example, play key roles in the nature and experience of working at home, as this arrangement tends to promote a more traditional division of labour, with women often using home-working as a tool to maintain work capacity in periods of increased family demands, such as after childbirth [19].

Flexible working arrangements, including working at home, that increase employee autonomy and choice are generally found to be conducive to positive wellbeing [20] and may help improve work-life balance. Flexible working arrangements are more accommodating of individual needs and allow for greater employee independence, higher levels of work-time control and agency over work-related decisions (autonomy), yet are associated with significantly higher levels of work-life conflict [21], where work concerns distract from and disrupt home life (or vice versa) wherein stress is induced or increased and efforts at sleep and recovery are hampered [22, 23].

The elimination of choice – transitioning to a an 'enforced' home-working scenario

Inquiry into whether what is known about home-working under 'normal' circumstances holds true when the element of personal choice is removed, and the worker may have to share space and resources with other household members mandated to stay at home under lockdown.

Recent research suggests that mandated home-working environments may have negative impacts from a physical health perspective [24], that the persistent overuse of technology for communications is increasing levels of stress [25], and the social deficit created by lack of interpersonal contact while working at home under lockdown may be detrimental to emotional wellbeing [26]. Some have suggested that work-life conflict is exacerbated in an environment where the boundaries between work and home are permeable and ill-defined, in particular at a time when leaving the home for long periods of time is not possible, such as during lockdown [18]. For employees managing long-term mental health conditions, working at home during lockdown is likely to have had serious negative consequences, as routines are disrupted and access to critical support services and social contact are lost [27, 28].

Female employees may be more at risk of emotional exhaustion and physical health problems under lockdown circumstances than male employees [29, 30], and increased autonomy, such as the ability to adjust working times and work overtime to catch up on work at home, has a particularly detrimental impact on women due to increased work-life conflict [31]. Women, and those of both genders in younger age groups (<35 years), more often report high emotional demands at work and physical exhaustion during periods of mandated home-work-ing [32].

Quality of leadership, supervisory and collegial support all influence employee experience, yet in a time of crisis such as the Covid-19 pandemic lockdown, organisational leaders may not be properly equipped to manage their people from a distance, lacking the essential skills of effective 'virtual leaders' [33, 34].

Aims of this study

This study examined the combined impact of age, gender, dependants, mental health status and work status in relation to enforced home-working and the effects on wellbeing markers including stress, burnout, depressive symptoms, and sleep in UK employees. The study considered the following across public, private and third sector organisations; (i) which groups have the poorest wellbeing levels at a time of mandated home-working and (ii) which factors exert significant moderating and mediating influences; both in terms of personal and environmental factors such as gender, age and dependants, and workrelated factors such as quality of leadership and social support.

Methods

Participants and procedures

Ethical approval for the study was obtained via Sheffield Hallam University Research Ethics Committee (No. ER23891582). Private, public and third sector organisations operating in the United Kingdom were invited to participate in the study. Participating organisations were required to have a significant proportion of their workforce involuntarily working from home due to Covid-19 pandemic lockdown measures. Nine organisations volunteered to participate, with private (n=5), public (n=2)and third sector (n=2) organisations represented in the sample. A total of 623 adults from these organisations responded to an invitation to participate delivered via their employer. Individual participant inclusion criteria included being of working age (18 years +) and in either full-time or part-time employment. A summary of participant demographics can be found in Table 1.

Data collection and measures

Cross-sectional data were collected over a 12-week period from May 2020 to August 2020 during the first wave of Covid-19 pandemic lockdown measures in the UK. A 33-item questionnaire was developed for the purposes of the study and delivered online using Qualtrics secure web-survey (© Qualtrics LLC, 2021). Informed participant consent was collected on the Qualtrics platform prior to data collection, and those that did not consent were not able to access the survey.

Five demographic items were collected: age category, gender, number of dependants, mental health status (defined in two categories as presence or absence of

Table 1 Stress factor and mean values for depressive symptoms and work-life conflict by age, gender, mental health status and number of dependants

	Category		%	Stress factor (M,SD)	Depressive symptoms (M,SD)	Work-life conflict (M,SD)		
All participants		623	100%	0 (1)	29 (22.6)	30 (23)		
Age	16–24	30	5%	0.04 (0.9)	41 (21.4)	22 (15.8)		
	25–34	135	22%	0.21 (1)	36 (24.8)	33 (21.5)		
	35–44	149	24%	0.2 (1)	32 (22.6)	36 (24.6)		
	45–54	200	32%	-0.19 (0.9)	25 (21.2)	27 (23.1)		
	55+	109	17%	-0.21 (0.9)	24 (19)	27 (22.4)		
	ANOVA TS and p-value			F = 5.74, p < 0.001	F = 8.98, p < 0.001	F = 4.9, p = 0.001		
Gender	Male	234	38%	-0.16 (0.91)	24 (20.2)	33 (22.1)		
	Female	384	62%	0.1 (1.03)	32 (23)	29 (23.5)		
	Missing	5	1%					
	Independent t-test (TS, p-value)			t = -3.06, p = 0.002	t = -4.19, p < 0.002	t = 2.31, p = 0.021		
Diagnosed mental health condition	No	537	86%	-0.1 (0.93)	27 (20.8)	30 (22.8)		
	Yes	68	11%	0.83 (1.11)	47 (27.5)	34 (24.6)		
	Missing	18	3%					
	Independent t-test (TS, p-value)			t = -7.5, p < 0.001	t=-5.7, p<0.001	t = -1.29, p = 0.199		
No. of dependants	0	293	47%	-0.1 (1)	30 (23.9)	25 (22.3)		
	1	125	20%	-0.04 (1)	29 (22.6)	30 (21.1)		
	2	133	21%	0.27 (1)	31 (20.8)	42 (24.3)		
	3+	72	12%	-0.02 (0.9)	27 (20.4)	30 (19.5)		
	ANOVA TS and p-values			F = 4.24, p = 0.006	F = 0.4, p = 0.753	F = 15.8, p < 0.001		

M mean score 0-100, SD Standard Deviation

diagnosed mental health condition), and work status (defined in four categories as working at home full-time, working at home part-time, working in usual place of work, furloughed).

Job-related and health and wellbeing factors were measured using 28 items from the English version of the Third Copenhagen Psychosocial Risk Assessment Questionnaire (COPSOQIII) [35] comprising core items plus additional items from the middle and long version as appropriate. The COPSOQIII was deemed appropriate for the study due to its effectiveness across diverse industry sectors and in organisations of varying sizes, and for allowing analysis against different workplace wellbeing frameworks including the Five-Dimension Model [4].

Work-related factors in six domains were investigated by assessing to what extent respondents were able to exert control over breaks (1 item), extent of overtime worked (1 item), how they rated quality of organisational leadership (2 items), how they rated social support from their supervisor and colleagues (2 items) and level of work-life conflict experienced (4 items). Work-related items were measured on a 5-point rating scales using various statements appropriate to the question.

Wellbeing factors in six domains were investigated by assessing to what extent the respondent suffered from common symptoms. The domains were sleeping troubles (1 item), burnout (4 items), stress (3 items), somatic stress (3 items), cognitive stress (3 items) and depressive symptoms (4 items). Wellbeing items were measured on a 5-point rating scale (scored as 100 = all the time, 75 = a large part of the time, 50 = part of the time, 25 = a small part of the time, 0 = not at all). All wellbeing subscales showed good internal consistency (Cronbach's $\alpha > 0.8$) but the two items from the 'control over working time' subscale (control over breaks and extent of overtime worked) had poor consistency and were therefore used separately in analysis.

Data analysis

Statistical analyses of data were undertaken using IBM Statistical Package for the Social Sciences (SPSS Version No. 26) Stress, burnout, somatic stress, cognitive stress and sleep trouble were all at least moderately correlated and demonstrated similar impact so were tested together using MANOVA initially and then MANCOVA to test mediating effects, all with Tukey post-hoc tests; whereas group comparisons for depressive symptoms were not consistent and were tested separately for all analyses.

A standardised factor score to represent 'overall stress' (alpha = 0.87) was created from the stress-related subscales stress, burnout, somatic stress, cognitive stress, and sleep trouble, and used instead of the individual variables. Initial analysis used independent t-tests and one-way ANOVA to test differences in overall stress, for each of the key demographic variables. Regression trees were used to identify groups with higher levels of the stress factor score or depressive symptoms using the core demographic variables of interest and the key workrelated factors of quality of leadership, social support, and work-life conflict.

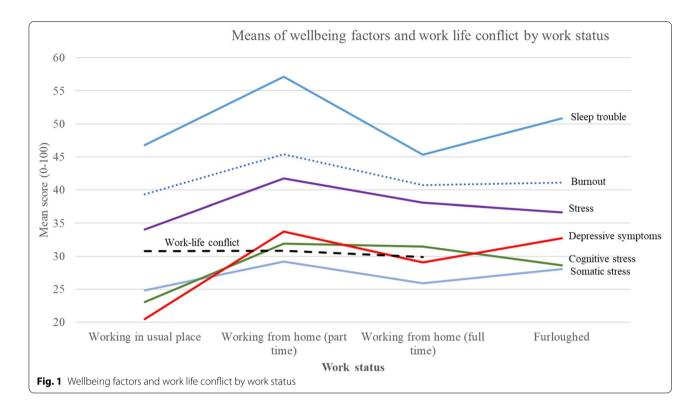
Results

A total of 623 people completed the survey (62% female). 53% of all participants had one or more dependants, while 11% reported a diagnosed mental health condition. The majority (81%) were working at home because of lockdown restrictions, either full-time or part-time, while 9% continued to work in their usual place. 5% of participants were furloughed and so did not complete all the questions from the work-related subscales. 5% of people defined their work status as 'other' and were removed from analyses where work status was considered.

Gender, age, mental health status, dependants and work status effects on wellbeing markers and work-life conflict

As shown in Table 1, women had significantly higher levels of stress and depressive symptoms (t = -3.06, p = 0.002; t = -4.19, p < 0.002), but men reported significantly higher levels of work-life conflict (t=2.31, p=0.021). Across both genders, those aged 25-44 years had significantly higher stress compared to those aged 45 + years (F = 8.98, p < 0.001). Depressive symptoms decreased with age, with those aged 16-24 years reporting the highest levels, and those aged 45 + years reporting lower levels than all other age groups. The 35-44 age group reported significantly higher levels of work-life conflict than those aged < 25 years or 45 + years of age (F=4.9, p=0.001). Those who reported a diagnosed mental health condition had significantly higher stress and depressive symptoms than those who did not (t = -7.5, p < 0.001; t = -5.7, p < 0.001), but no significant difference in work-life conflict was found between these two groups. The number of dependants did not impact on depressive symptoms, but stress variables were found to be consistently higher for those with two dependants (F = 4.24, p = 0.006). Levels of work-life conflict were significantly higher for those with two dependants when compared to the effects of 0, 1, or 3 +dependents (F = 15.8, p < 0.001).

As shown in Fig. 1, those working at home part-time generally had the highest levels of stress and depressive symptoms. There were significant work status differences for sleeping troubles (F=5.32, p=0.001), with those working at home part-time having significantly higher levels of sleep troubles than those working at home full-time. Those working at home full-time or part-time, and those furloughed, had significantly higher levels of



depressive symptoms than those working in their usual place of work (F=3.94, p=0.009).

Work status and mental health

There was a significant interaction between work status and mental health [Wilk's $\Lambda = 0.935$, p = 0.002, $\eta_p^2 = 0.022$] for the stress-related variables, and for depressive symptoms [F(3,534) = 3.35, p = 0.019, $\eta_p^2 = 0.018$]. Those with a diagnosed mental health condition had consistently higher levels of stress, cognitive stress, somatic stress, burnout, and sleep troubles when working at home or furloughed. Within this group, parttime home-workers and those who were furloughed experienced the highest levels stress and depressive symptoms (see Fig. 2 as a typical example), although the differences were not significant for depressive symptoms.

Combined effects of work status and gender

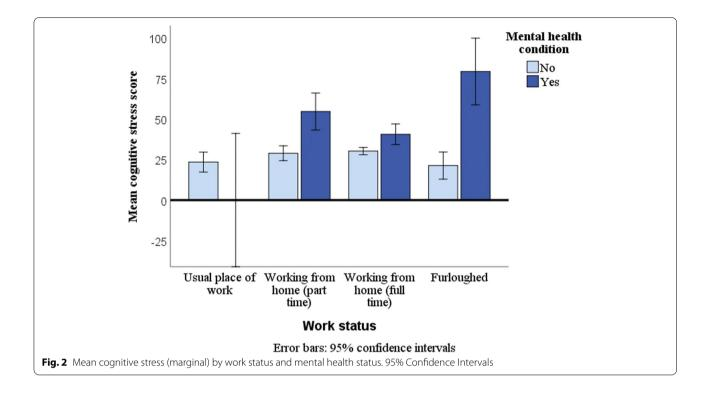
The combined effects of work status and gender were only examined for the group with no diagnosed mental health condition. The interaction was significant between work status and gender for stress [Wilk's Λ =0.935, p=0.007, η_p^2 = 0.022]. As shown in the example in Fig. 3, work status generally had more of an impact on women, with those working at home, particularly parttime, having consistently higher scores on the stress variables. For those in their usual place of work, men scored significantly higher than women for stress and burnout.

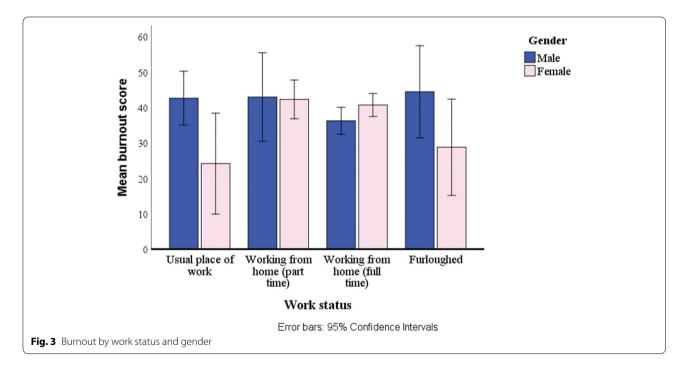
Quality of leadership was a significant negative predictor of stress, burnout, somatic and cognitive stress for both men and women [Wilk's Λ =0.959, p=0.003, $\eta_p^2 = 0.041$]. After controlling for quality of leadership, the interaction between gender and work status for stress was still significant [Wilk's Λ =0.951, p=0.015, $\eta_p^2 = 0.025$] but the place-of-work differences observed for women were reduced, so quality of leadership was not a mediating factor.

After controlling for work-life conflict, the interaction between gender and work status for stress was significant [Wilk's Λ =0.953, p=0.017, η_p^2 =0.024]], and gender differences increased as men had higher work-life conflict scores generally. For those working full-time at home, women had significantly higher stress, burnout, somatic stress, and sleep trouble than men after controlling for work-life conflict. Women working at home part-time had significantly higher stress scores than men, and women in their usual place of work had significantly higher levels of sleep troubles. No significant interactions were found between work status and gender for depressive symptoms.

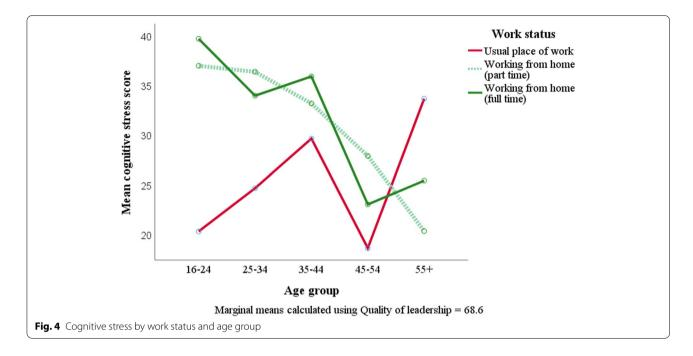
Combined effects of work status and age

The interaction between work status and age group for stress-related factors was significant (Wilk's lambda = 0.848, p = 0.037, $\eta_p^2 = 0.034$) for the group with no diagnosed mental health condition, with age





impacting most on part-time home-workers, and those in the 35–44-year age group most stressed. After controlling for quality of leadership, differences became more pronounced and a more general downward trend by age group was observed – particularly for somatic and cognitive stress (Fig. 4). No significant interactions were found between work status and age for depressive symptoms.



Combined effects of work status and number of dependants

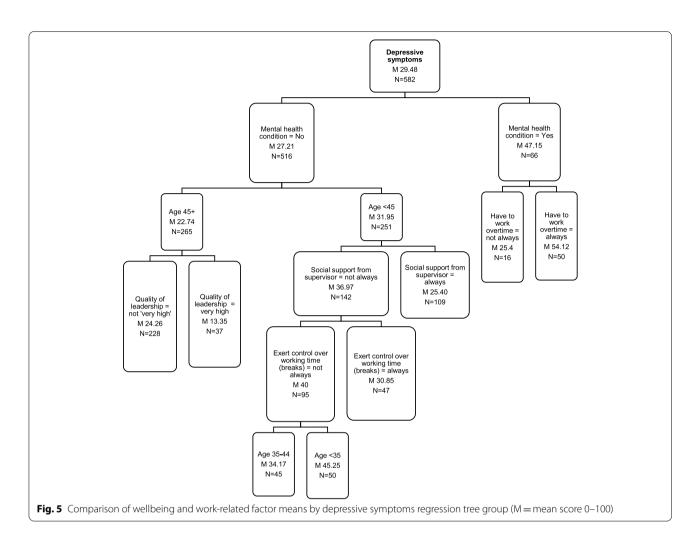
The interaction between work status and number of dependants for stress was not significant so was removed from the model. The interaction between work status and number of dependants for depressive symptoms was borderline significant [F(9,466) = 800.9, p = 0.054, $\eta_p^2 = 0.035$]. Those with one dependant whilst working at home full-time or part-time had significantly higher levels of depressive symptoms than those in their usual place of work. Those with 3 + dependants and on furlough leave experienced significantly more depressive symptoms than those in their usual place of work.

Identifying groups of workers with highest and lowest levels of depressive symptoms or stress.

Regression tree analysis enabled further groupings to be identified from a wider range of variables. Figure 5 shows the regression tree with depressive symptoms as the dependent variable and all key demographic and work-related factors included. The presence or absence of a mental health condition gave rise to the largest difference in mean level of depressive symptoms (20point difference), so the groups were separated first. Those with an existing mental health condition who occasionally or always worked overtime were the most depressed group (M 54.1, 95% CI 47,61). Those with a mental health condition who never worked overtime had a much lower score for depressive symptoms (M 25.4, 95% CI 14,37) which is more in line with the group with no mental health condition (M 27.2).

Amongst those with no mental health condition, the sub-group with the lowest depressive symptoms overall was the one aged over 45 years who rated quality of leadership highly (M13.35, 95% CI 9,18), and the sub-group with the highest levels of depressive symptoms overall were those aged under 35 years, who didn't always have social support from their supervisor and could not always exert control over taking breaks (M 45.3, 95% CI 39,52).

Ten sub-groups were identified using the standardised stress factor score as the dependent variable which has a mean of zero; thus, positive scores were above average and negative scores were below average. Table 3 shows the group means for each of the stress variables as well as the standardised score for each group. The presence or absence of a mental health condition gave rise to the largest difference in mean level of stress, so those groups were separated first. Mean stress levels were highest overall in the sub-group with diagnosed mental health conditions that always had to work overtime (M 1.16, 94% CI 0.89,1.42). For the group with no mental health condition, the key variables selected to separate groups were quality of leadership, age, control over breaks, number of dependants and gender. Where quality of leadership was low (M < 69), the group with the highest mean levels of stress were those aged 25-44 (M 0.41, 95% CI: 0.21,0.62). Where quality of leadership was high (M 69+) the group with the highest levels of stress had 2+dependants and were less able to exert control over breaks (M 0.57, 95% CI: 0.15,1). This sub-group also had the highest levels of



burnout, somatic stress, and sleep trouble. The sub-group with the lowest levels of stress were those aged under 25 or 45 + who had high levels of control over their breaks and zero dependants (M -0.97, 95% CI: -1.3,-0.64). This group also had the lowest levels of burnout, somatic stress, cognitive stress and depressive symptoms and relatively high levels of social support.

Discussion

Employee wellbeing has been impacted by the recent global pandemic, typically resulting from increased levels of enforced home-working. This study set out to examine the impact of age, gender, dependants, mental health status and work status on employee wellbeing under enforced home-working conditions, as well as the influence of work-related factors such as work-life conflict, quality of leadership and social support from supervisors and colleagues.

The findings suggest that detrimental wellbeing impacts of enforced home-working are most acutely experienced by those with existing mental health conditions, regardless of age, gender, or work status, and that home-working and having to work regular overtime strongly exacerbate issues of poor sleep, stress, and depression in those who are suffering with mental health issues. In healthy individuals, both age and gender appear to play moderating roles in feelings of stress and depression at times of enforced homeworking, with women and younger age groups generally faring worse than others.

Working pattern and place ('work status') has emerged [36], alongside the presence of a mental health condition, as a key factor in determining wellbeing impacts of enforced home-working, with place and pattern of work having a greater impact on women. Those working at home full- or part-time reported significantly higher levels of stress and depression than those who continued to work in their usual place during lockdown, indicating that abrupt disruption to routine and unfamiliarity of working practices and environment, potentially coupled with job insecurity and concerns about the pandemic

Table 3 Comparison of wellbeing and work-related factor means by overall stress regression tree group

Presence of mental health condition Must work overtime Quality of leadership Age group			Yes		No mental health condition							
			Any									
				< 69			Quality of leadership 69+					
				25-44	< 25, 45 +							
Control over working time (breaks)					Not always	Always		0, 1	Never/ Sometimes 2+	Often/always		
No. of dependants						0	1+					
Gender										Male	Female	
Size of group (N)	582	16	50	96	84	20	23	195	16	40	42	
	<u>Overall mean</u>	Group means										
Overall stress and sleep factor	0	-0.21	1.16	0.41	0.08	-0.97	-0.12	-0.41	0.57	-0.33	0.12	
Burnout	42	36	65	51	44	17	42	33	53	35	42	
Stress	39	30	59	49	42	19	36	29	49	33	41	
Somatic Stress	26	24	47	31	28	13	22	20	35	21	30	
Cognitive Stress	31	20	52	38	30	11	29	24	36	27	33	
Sleep trouble	48	59	73	54	47	35	46	40	69	38	49	
Depressive symptoms	29	25	54	38	31	8	20	23	31	19	33	
Work-Life conflict	30	18	39	39	37	14	30	22	47	29	33	
Social support—supervisor	79	83	78	62	64	70	61	90	91	92	90	
Social support—colleagues	79	89	76	73	74	76	68	83	84	83	89	
Quality of leadership	68	68	67	47	47	44	47	84	81	86	86	
Control over working time (breaks) 80		89	80	78	66	100	100	82	38	87	90	
Must work overtime	40	0	48	43	39	18	36	39	57	47	37	

in general, has a broadly negative effect on emotional wellbeing.

Quality of leadership and social support from colleagues also play key roles in moderating wellbeing outcomes, with leadership quality particularly influential in mental health outcomes for younger age groups. Poor organisational leadership and the requirement to work after hours are known to be significantly associated with occupational stress, anxiety, and depression [37, 38] and for those with mental health issues these factors appear amplified; indeed, where regular overtime is not required, the positive impact on depressive symptoms in this cohort is considerable. Where leadership quality was rated highly in the present study, it had a positive impact by reducing stress and depressive symptoms in those working at home full-time with a diagnosed mental health condition. This reinforces the critical role organisational leaders play in mitigating any damaging effects of home-working in those suffering poor mental health, and thus should be a priority for organisations.

Any individual may suffer altered mood states on a short-, medium- or long-term basis which are experienced as depressive symptoms, stress, and poor sleep, as has been the case for much of the global population during the Covid-19 pandemic [39]. In the UK, around 1 in 5 adults reported feelings of depression in early 2021 - over double pre-pandemic levels [40]. In the present study, leadership quality impacted across several healthy groups and influenced the extent to which employees experienced stress, depressive symptoms and trouble sleeping. For example, leadership quality strongly influenced experience of depressive symptoms in employees aged 45 +, with those experiencing 'very high' leadership quality suffering virtually no depressive symptoms at all, compared to those who were not. This evidence suggests that the most important protective factors against stress and depressive symptoms were not having an existing mental health condition and high quality of leadership, the latter of which may act, for example, as a buffer against the stresses of a lack of work resources [41].

The role of gender and work status on mental health

Women's psychological health appears to have been deeply affected by the pandemic [42]. Women have suffered significant and clinically relevant declines in mental wellbeing [39] alongside generally higher levels of health anxiety [43]. Evidence from this study shows that women suffered higher levels of stress, burnout, somatic stress, sleep trouble and depressive symptoms than their male counterparts during lockdown, particularly when homeworking on a part-time basis, while men reported higher levels of work-life conflict.

As many organisations consider a move to permanent remote-working or 'hybrid' working models in the wake of the pandemic, they must be appropriately sensitive to the mental health challenges this may bring about for working women. Approximately 70% of the British national part-time workforce are women (some 5.67 million women in Q1 2021) [44] and the choice of many women to work part-time appears to be connected to childcare responsibilities [45]. Childcare and housework responsibilities remain predominantly within the remit of the mother (in households with children), with women in part-time work spending more time on house-work and childcare than those in full-time work [46]. Women working from home during lockdown with no access to supportive childcare are especially exhausted [42]. It is feasible that long periods of involuntary part-time home-working, such as that which could be imposed via a 'hybrid' model, could results in increased poor health outcomes for women as they struggle to balance domestic and professional responsibilities.

The impacts of enforced (often abrupt) new working patterns and practices appear to be equally felt by men. Working parents in general have higher levels of stress [47] and work-life conflict [48], and this study found that overall stress was significantly higher for individuals of either gender with two dependants (compared to 0,1, or 3+dependants), although no impacts on depressive symptoms were found. Therefore, while women report more negative psychosomatic wellbeing effects, men appear to experience the greatest disruption under lockdown, reporting the highest levels of work-life conflict while home-working - which was itself observed to have a strong positive relationship with stress. This finding is somewhat unexpected and suggests that women are in some way better prepared to manage disruptions to their working life than men, which may be due to persisting traditional gender and parenting roles. The presence of dependants at home and age of dependants will influence stress-related issues [48], so in the absence of physical or temporal boundaries between work and home life, how effective an individual is at managing their transition between work and non-work activity whilst home-working may strongly influence the level of work-life conflict they experience [49], regardless of gender.

The influence of age and work status on mental health

For young adults in the UK, experience of depressive symptoms more than doubled during the pandemic, with 29% of those aged 16–39 reporting symptoms in early 2021 [40]. The reasons underpinning this wave of poor mental health are complex, but loneliness, work uncertainty, and financial insecurity are all indicated as factors that have amplified feelings of depression and sadness in young people during the pandemic [49–51].

For individuals without diagnosed mental health conditions, age emerges in this study as the key variable in determining level of depression and stress during periods of enforced home-working, with symptoms of both decreasing with age. After controlling for quality of leadership, differences between age groups became more pronounced and a downward trend by age was observed – particularly for somatic and cognitive stress. With poor '*cognitive wellbeing*' [4] comes lack of concentration, weariness, and burnout [52], yet a simple change in schedule may decrease the likelihood of job stress by 20% and increase job satisfaction [53] providing further evidence of the importance of competent and 'health promoting' leadership to maintain both positive wellbeing [54] and work engagement.

Professional isolation and lack of contact and communication with colleagues will negatively affect mental wellbeing in times of home-working during a crisis [55, 56]. In this study, those under 35 without a preexisting mental health condition who had low levels of support from supervisors (and no control over breaks) were found to have the highest levels of depressive symptoms, while those aged over 45 who rated leadership quality highly were the least depressed group in this study. While older age groups may be suffering less, they appear more willing to seek help and support with serious illness than their younger counterparts [57], which may make identification of arising issues more difficult. These findings further emphasize the importance of factors such as autonomy and relationships associated with the 'social' and 'professional' dimensions of wellbeing [4], and directs organisations to encourage employees to develop regular, meaningful social contact with peers and supervisors; but equally be supported to psychologically detach from work and draw firm boundaries between their work and domestic domains.

Implications for practice

There is a need to adapt approaches to leadership (and its training) that embrace the differences between homeworking and traditional office-based environments and the challenges of 'virtual' leadership. It does not seem viable to rely on typical approaches to leadership and management that do not have currency and flexibility in the future work context. Organisations must invest in manager training and adopt a style of virtual leadership that is supportive and empowering (not intrusive or exploitative) alongside clear referral pathways for those needing more professional mental health support. This also raises the opportunity of increasing managers awareness of wellbeing in the workplace, its impact, and strategies for alleviating ill-health and enhancing wellbeing.

Limitations and future research

Working practices, especially for office-based individuals, are forever-changed. There is a need for research to consider the unique and varied contexts within which employees now work and to apply a range of quantitative and qualitative methods to understand both the 'what' and 'why' of home-working and its impact on individuals using validated tools [58].

A cross-sectional survey design was chosen for this study due to the ease and speed of implementation in a pandemic context, however the limitations of this design are acknowledged, as is the risk of sampling and survey bias. Though efforts were made to limit this, the analysis is susceptible to random statistical error due to sample size. Equally, the homogenous geographical location of participants must be considered. Nevertheless, this study provides critical insights and direction for future research, which must consider the mediators and moderators of employee wellbeing across larger and geographically diverse groups and provide frameworks for organisations to monitor and evaluate the effect of the workplace, be that office-based, or a blend of both.

Conclusions

Employee experiences of enforced home-working are influenced by factors such as personality, home environment, access to social support, physical and mental health issues, employment support structures and financial status. Yet, perhaps the most important factor that can be controlled and better managed by organisations is the quality of leadership provided to employees. The Covid-19 pandemic has forced employers to rethink their approach to how, where and when their employees work but the awareness of the need for adapting leadership styles, processes and mechanisms appears to be lagging. There is a need to better understand the factors that positively and negatively influence employee wellbeing and take a more proactive and preventative approach to improving employee outcomes through policy development, manager training and creative health interventions. While the pandemic will pass in time, organisations must consider the impact of future crises on their flexible working practices to build greater resilience in systems and employees. While personal employee factors are not controllable, organisations must develop a greater understanding of the role they play in reducing the likelihood

of ill-health and promoting increased wellbeing and subsequently morale and productivity.

Acknowledgements

The authors wish to thank all participating organisations for their role in facilitating this study. The authors wish to thank Will Gould for providing additional support with data analysis.

Authors' contributions

KP conceived and designed the study, collected the data, and drafted the majority of the manuscript in consultation with the other authors. JB provided scientific support with study planning and provided content contributions and editorial feedback throughout the writing process. EM advised on data analysis methods, conducted all statistical analyses, and contributed to the writing of the results section. All authors read and approved the final manuscript.

Authors' information

KP is a Research Associate at the Advanced Wellbeing Research Centre at Sheffield Hallam University studying workplace health and wellbeing interventions. JB is Head of Research for the Academy of Sport and Physical Activity at Sheffield Hallam University with expertise in the clinical application of behaviour change counselling using integrative therapies such as Motivational Interviewing. EM is a Senior Lecturer in mathematics and statistics at Sheffield Hallam University.

Funding

This research was part-funded by Innovate UK and part-funded by Westfield Health Ltd. as part of a Knowledge Transfer Partnership (KTP) project.

Availability of data and materials

The datasets generated during and/or analysed during the current study are held within Sheffield Hallam University Research Store and are available from the corresponding author on reasonable request.

Declarations

Ethics approval and consent to participate

Ethics approval for this study was obtained via Sheffield Hallam University Research Ethics Committee (No. ER23891582). All methods were performed in accordance with the guidelines and regulations set out by Sheffield Hallam University Research Ethics Committee. Each participating organisation gave consent for its workforce to be surveyed. Individual participants were provided with full information regarding the study in advance of the survey. Consent to participate was collected on the Qualtrics survey platform prior to data collection, and those that did not consent were not able to access the survey.

Consent for publication

Not applicable

Competing interests

The authors declare that they have no competing interests.

Author details

¹Advanced Wellbeing Research Centre, Sheffield Hallam University, Olympic Legacy Park, Sheffield S9 3TU, UK. ²Academy of Sport & Physical Activity, Sheffield Hallam University, Collegiate Campus, Sheffield S10 2BP, UK. ³Department of Engineering and Maths, Sheffield Hallam University, City Campus, Sheffield S1 1WB, UK.

Received: 11 August 2021 Accepted: 19 January 2022 Published online: 29 January 2022

References

1. ONS: Coronavirus and homeworking in the UK: April 2020. https://www. ons.gov.uk/employmentandlabourmarket/peopleinwork/employment andemployeetypes/bulletins/coronavirusandhomeworkingintheuk/april 2020 (2020). Accessed 1 March 2021.

- Eurofound and the International Labour Office: working anytime, anywhere: the effects on the world of work. Publications Office of the European Union, Luxembourg and the International Labour Office, Geneva. 2017. https://www.eurofound.europa.eu/sites/default/files/ef_ publication/field_ef_document/ef1658en.pdf. Accessed 1 March 2021.
- Taris TW, Schaufeli WB. Individual well-being and performance at work: a conceptual and theoretical overview. In: van Veldhoven M, Peccei R, editors. Well-being and performance at work: the role of context. London: Psychology Press; 2015. p. 24–43.
- Van Horn JE, Taris TW, Schaufeli WB, Schreurs PJG. The structure of occupational well-being: a study among Dutch teachers. J Occup Organ Psychol. 2004;77(3):365–75. https://doi.org/10.1348/0963179041752718.
- Health and Safety Executive: health and safety at work: criminal and civil law. https://www.hse.gov.uk/simple-health-safety/law/index.htm Accessed 1 March 2021.
- Bosua R, Gloet M, Kurnia S, Mendoza A, Yong J. Telework productivity and wellbeing: an Australian perspective. Telecom J Aust. 2013;63(1):11.1-11.12. https://doi.org/10.7790/tja.v63i1.390.
- Delanoeije J, Verbruggen M. Between-person and within-person effects of telework: a quasi-field experiment. Eur J Work Organ Psy. 2020;29(6):795–808. https://doi.org/10.1080/1359432X.2020.1774557.
- Fílardí F, de Mercedes PenhaCastro R, Zaníní MTF. Advantages and disadvantages of teleworking in Brazilian public administration: analysis of SERPRO and Federal Revenue experiences. Cad EBAPEBR. 2020;18(1):28– 46. https://doi.org/10.1590/1679-395174605x.
- Hayman J. Flexible work schedules and employee wellbeing. NZ J Empl Relat. 2010;35(2):76https://www.nzjournal.org/NZJER35%282%29.pdf.
- Sardeshmukh SR, Sharma D, Golden TD. Impact of telework on exhaustion and job engagement: a job demands and job resources model. New Tech Work Employ. 2012;27(3):193–207. https://doi.org/10.1111/j.1468-005X.2012.00284.x.
- Giménez-Nadal JI, Molina JA, Velilla J. Work time and well-being for workers at home: evidence from the American time use survey. Int J Manpower. 2020;41(2):184–206. https://doi.org/10.1108/IJM-04-2018-0134.
- 12. Tustin DH. Telecommuting academics within an open distance education environment of South Africa: more content, productive, and healthy? Int Rev Res Open Dis. 2014;15(3):185–214. https://doi.org/10.19173/irrodl. v15i3.1770.
- Hornung S, Glaser J. Home-based telecommuting and quality of life: further evidence on an employee-oriented human resource practice. Psychol Rep. 2009;104(2):395–402. https://doi.org/10.2466/PR0.104.2. 395-402.
- Mohapatra M, Madan, P, Srivastava S. Loneliness at work: its consequences and role of moderators. Glob Bus Rev. 2020. https://doi.org/10. 1177/0972150919892714
- Song Y, Gao J. Does telework stress employees out? a study on working at home and subjective well-being for wage/salary workers. J Happiness Stud. 2020;21(7):2649–68. https://doi.org/10.1007/s10902-019-00196-6.
- Windeler JB, Chudoba KM, Sundrup RZ. Getting away from them all: managing exhaustion from social interaction with telework. J Organ Behav. 2017;38(7):977–95. https://doi.org/10.1002/job.2176.
- Bellmann L, Hübler O. Working from home, job satisfaction and work–life balance – robust or heterogeneous links? Int J Manpower. 2020;42(3):424–41. https://doi.org/10.1108/JJM-10-2019-0458.
- Palumbo R. Let me go to the office! an investigation into the side effects of working from home on work-life balance. Int J Public Sect Manag. 2020;33(6–7):771–90. https://doi.org/10.1108/JJPSM-06-2020-0150.
- Chung H, van der Horst M. Women's employment patterns after childbirth and the perceived access to and use of flexitime and teleworking. Hum Relat. 2019;71(1):47–72. https://doi.org/10.1177/0018726717 713828.
- Joyce K, Pabayo R, Critchley JA, Bambra C. Flexible working conditions and their effects on employee health and wellbeing. Cochrane Database Syst Rev. 2010;(2). https://doi.org/10.1002/14651858.CD008009.pub2
- Higgins C, Duxbury L, Julien M. The relationship between work arrangements and work-family conflict. Work. 2014;48(1):69–81. https://doi.org/ 10.3233/wor-141859.
- 22. Bowen P, Govender R, Edwards P, Cattell K. Work-related contact, workfamily conflict, psychological distress and sleep problems experienced

by construction professionals: an integrated explanatory model. Constr Manag Econ. 2018;36(3):153–74. https://doi.org/10.1080/01446193.2017. 1341638.

- Schieman S, Young MC. Are communications about work outside regular working hours associated with work-to-family conflict, psychological distress and sleep problems? Work Stress. 2013;27(3):244–61. https://doi. org/10.1080/02678373.2013.817090.
- Moretti A, Menna F, Aulicino M, Paoletta M, Liguori S, Iolascon G. Characterization of home working population during covid-19 emergency: a cross-sectional analysis. Int J Env Res Pub He. 2020;17(17):1–13. https:// doi.org/10.3390/ijerph17176284.
- Molino M, Ingusci E, Signore F, Manuti A, Giancaspro ML, Russo V, Zito M, Cortese CG. Wellbeing costs of technology use during covid-19 remote working: an investigation using the Italian translation of the technostress creators scale. Sustainability-Basel. 2020;12(15):5911. https://doi.org/10. 3390/su12155911.
- Parry J, Young Z, Bevan S, Veliziotis M, Baruch Y, Beigi M, Bajorek Z, Salter E, Tochia C. Working from home under COVID-19 lockdown: transitions and tensions. 2021. https://static1.squarespace.com/static/5f5654b537cea05 7c500f59e/t/60143f05a2117e3eec3c3243/1611939604505/Wal+Bulle tin+1.pdf Accessed 1 June 2021
- 27. Bakolis I, Stewart R, Baldwin D, Beenstock J, Bibby P, Broadbent M, Cardinal R, Shanquan C, Chinnasamy K, Cipriani A, Douglas S, Horner P, Jackson CA, John A, Joyce DW, Lee SC, Lewis J, McIntosh A, Nixon N, Osborn D, Phiri P, Rathod S, Smith T, Sokal R, Waller R, Landau S. Changes in daily mental health service use and mortality at the commencement and lifting of COVID-19 'lockdown' policy in 10 UK sites: a regression discontinuity in time design. BMJ Open. 2021;11.
- Chaturvedi SK. Covid-19, coronavirus and mental health rehabilitation at times of crisis. J Psychosoc Rehab Ment He. 2020;7(1):1–2. https://doi.org/ 10.1007/s40737-020-00162-z.
- Bhumika B. Challenges for work–life balance during COVID-19 induced nationwide lockdown: exploring gender difference in emotional exhaustion in the Indian setting. Gend Manag. 2020;35(7–8):705–18. https://doi. org/10.1108/GM-06-2020-0163.
- Sharma N, Vaish H. Impact of COVID–19 on mental health and physical load on women professionals: an online cross-sectional survey. Health Care Women In. 2020;41(11–12):1255–72. https://doi.org/10.1080/07399 332.2020.1825441.
- Kim J, Henly JR, Golden LM, Lambert SJ. Workplace flexibility and worker well-being by gender. J Marriage Fam. 2020;82(3):892–910. https://doi. org/10.1111/jomf.12633.
- Eurofound: living, working and COVID-19. Publications office of the European Union. 2020. https://www.eurofound.europa.eu/sites/default/files/ ef_publication/field_ef_document/ef20059en.pdf. Accessed 1 March 2021
- Contreras F, Baykal E, Abid G. E-leadership and teleworking in times of COVID-19 and beyond: what we know and where do we go. Front Psychol. 2020;11:590271. https://doi.org/10.3389/fpsyg.2020.590271.
- Dolce V, Vayre E, Molino M, Ghislieri C. Far away, so close? the role of destructive leadership in the job demands–resources and recovery model in emergency telework. Soc Sci. 2020;9(11):1–22. https://doi.org/ 10.3390/socsci9110196.
- Burr H, Berthelsen H, Moncada S, Nübling M, Dupret E, Demiral Y, Oudyk J, Kristensen TS, Llorens C, Navarro A, Lincke HJ, Bocéréan C, Sahan C, Smith P, Pohrt A. The third version of the Copenhagen psychosocial questionnaire. Saf Health Work. 2019;10(4):482–503. https://doi.org/10.1016/j. shaw.2019.10.002.
- Delanoeije J, Verbruggen M, Germeys L. Boundary role transitions: a day-to-day approach to explain the effects of home-based telework on work-to-home conflict and home-to-work conflict. Hum Relat. 2019;72(12):1843–68. https://doi.org/10.1177/0018726718823071.
- Ingusci E, Signore F, Giancaspro ML, Manuti A, Molino M, Russo V, Zito M, Cortese CG. Workload techno overload and behavioral stress during COVID-19 emergency: the role of job crafting in remote workers. Front Psychol. 2021;12:655148. https://doi.org/10.3389/fpsyg.2021.655148.
- Magnavita N, Tripepi G, Chiorri C. Telecommuting, off-time work, and intrusive leadership in workers' well-being. Int J Env Res Pub He. 2021;18(7):3330. https://doi.org/10.3390/ijerph18073330.
- Wilke J, Hollander K, Mohr L, Edouard P, Fossati C, González-Gross M, Sánchez Ramírez C, Laiño F, Tan B, Pillay JD, Pigozzi F, Jimenez-Pavon D,

Sattler MC, Jaunig J, Zhang M, van Poppel M, Heidt C, Willwacher S, Vogt L, Verhagen E, Hespanhol L, Tenforde AS. Drastic reductions in mental well-being observed globally during the COVID-19 pandemic: results from the ASAP survey. Front Med. 2021;8:578959. https://doi.org/10.3389/fmed.2021.578959.

- 40. ONS: coronavirus and depression in adults, Great Britain: January to March 2021. https://www.ons.gov.uk/peoplepopulationandcommunity/ wellbeing/articles/coronavirusanddepressioninadultsgreatbritain/janua rytomarch2021 (2021) Accessed 1 June 2021.
- Bregenzer A, Jimenez P. Risk factors and leadership in a digitalized working world and their effects on employees' stress and resources: webbased questionnaire study. J Med Int Res. 2021;23(3):e24906. https://doi. org/10.2196/24906.
- Meyer B, Zill A, Dilba D, Gerlach R, Schumann S. Employee psychological well-being during the COVID-19 pandemic in Germany: a longitudinal study of demands, resources, and exhaustion. Int J Psychol. 2021. https:// doi.org/10.1002/ijop.12743.
- Kirmizi M, Yalcinkaya G, Sengul YS. Gender differences in health anxiety and musculoskeletal symptoms during the COVID-19 pandemic. J Back Musculoskelet. 2012;34(2):161–7. https://doi.org/10.3233/bmr-200301.
- ONS: part-time workers: UK: female. https://www.ons.gov.uk/emplo ymentandlabourmarket/peopleinwork/employmentandemployeetypes/ timeseries/yccw/lms (2021) Accessed 1 June 2021.
- Roantree B, Vira K. The rise and rise of women's employment in the UK (IFS Briefing Note BN234). Institute for fiscal studies. 2018. https://ifs.org. uk/uploads/BN234.pdf Accessed 1 March 2021.
- Wishart R, Dunatchik A, Speight S, Mayer M. Changing patterns in parental time use in the UK. NatCen. 2019. https://natcen.ac.uk/media/17224 08/Parental_time_use_report.pdf Accessed 1 March 2021.
- Davidsen AH, Petersen MS. The impact of covid-19 restrictions on mental well-being and working life among Faroese employees. Int J Env Res Pub He. 2021;18(9):4775. https://doi.org/10.3390/ijerph18094775.
- Schieman S, Badawy PJA, Milkie M, Bierman A. Work-life conflict during the COVID-19 pandemic. Socius. 2021;7(1):19. https://doi.org/10.1177/ 2378023120982856.
- Mental health foundation: wave 4: late may, 2 months into lockdown. https://www.mentalhealth.org.uk/our-work/research/coronavirus-mental-health-pandemic/key-statistics-wave-4 (2021) Accessed 1 March 2021.
- Ipsen C, van Veldhoven M, Kirchner K, Hansen JP. Six key advantages and disadvantages of working from home in Europe during Covid-19. Int J Env Res Pub He. 2021;18(4):1–19. https://doi.org/10.3390/ijerph18041826.
- ONS: personal and economic well-being in Great Britain: May 2021. https://www.ons.gov.uk/peoplepopulationandcommunity/wellbeing/ bulletins/personalandeconomicwellbeingintheuk/may2021 (2021). Accessed 1 June 2021.
- van Dijk DM, van Rhenen W, Murre J, Verwijk E. Cognitive functioning, sleep quality, and work performance in non-clinical burnout: the role of working memory. PLoS One. 2020;15(4).
- Ray TK, Pana-Cryan R. Work flexibility and work-related well-being. Int J Env Res Pub He. 2021;18(6):1–17. https://doi.org/10.3390/ijerph18063254.
- Lengen JC, Kordsmeyer AC, Rohwer E, Harth V, Mache S. Social isolation among teleworkers in the context of the COVID-19 pandemic: indications for organising telework with respect to social needs. Zentralblatt für Arbeitsmedizin, Arbeitsschutz und Ergon. 2021;71(2):63–8. https://doi. org/10.1007/s40664-020-00410-w.
- Jamal MT, Anwar I, Khan NA, Saleem I. Work during COVID-19: assessing the influence of job demands and resources on practical and psychological outcomes for employees. Asia Pac J Bus Adm. 2021;13(3):293–319. https://doi.org/10.1108/APJBA-05-2020-0149.
- Xiao Y, Becerik-Gerber B, Lucas G, Roll SC. Impacts of working from home during COVID-19 pandemic on physical and mental well-being of office workstation users. J Occup Environ Med. 2021;63(3):181–90. https://doi. org/10.1097/jom.0000000002097.
- Latzman NE, Ringeisen H, Forman-Hoffman VL, Munoz B, Miller S, Hedden SL. Trends in mental health service use by age among adults with serious mental illness. Ann Epidemiol. 2019;30(71):73. https://doi.org/10.1016/j. annepidem.2018.11.011.
- Johnson S, Regnaux J-P, Marck A, Berthelot G, Ungureanu J, Toussaint J-F. Understanding how outcomes are measured in workplace physical activity interventions: a scoping review. BMC Public Health. 2018;18. https:// doi.org/10.1186/s12889-018-5980-x

Publisher's Note

Springer Nature remains neutral with regard to jurisdictional claims in published maps and institutional affiliations.

Ready to submit your research? Choose BMC and benefit from:

- fast, convenient online submission
- thorough peer review by experienced researchers in your field
- rapid publication on acceptance
- support for research data, including large and complex data types
- gold Open Access which fosters wider collaboration and increased citations
- maximum visibility for your research: over 100M website views per year

At BMC, research is always in progress.

Learn more biomedcentral.com/submissions

