Survey of the Impact of COVID-19 on Oncologists' Decision Making in Cancer

Yüksel Ürün, MD^{1,2}; Syed A. Hussain, MD³; Ziad Bakouny, MD, MSc⁴; Daniel Castellano, MD⁵; Saadettin Kılıçkap, MD⁶; Gilberto Morgan, MD⁷; Rana R. Mckay, MD⁸; Kevin Pels, PhD⁴; Andrew Schmidt, MBBS, BPharm⁴; Deborah B. Doroshow, MD, PhD⁹; Fábio Schütz, MD¹⁰; Laurence Albiges, MD, PhD¹¹; Gilberto Lopes, MD¹²; James W. F. Catto, MBChB, PhD¹³; Solange Peters, MD, PhD¹⁴; and Toni K. Choueiri, MD⁴

abstract

PURPOSE To understand readiness measures taken by oncologists to protect patients and health care workers from the novel coronavirus (COVID-19) and how their clinical decision making was influenced by the pandemic.

METHODS An online survey was conducted between March 24 and April 29, 2020.

RESULTS A total of 343 oncologists from 28 countries participated. The median age was 43 years (range, 29-68 years), and the majority were male (62%). At the time of the survey, nearly all participants self-reported an outbreak in their country (99.7%). Personal protective equipment was available to all participants, of which surgical mask was the most common (n = 308; 90%). Telemedicine, in the form of phone or video encounters, was common and implemented by 80% (n = 273). Testing patients with cancer for COVID-19 via reverse transcriptase polymerase chain reaction before systemic treatment was not routinely implemented: 58% reported no routine testing, 39% performed testing in selected patients, and 3% performed systematic testing in all patients. The most significant factors influencing an oncologist's decision making regarding choice of systemic therapy included patient age and comorbidities (81% and 92%, respectively). Although hormonal treatments and tyrosine kinase inhibitors were considered to be relatively safe, cytotoxic chemotherapy and immune therapies were perceived as being less safe or unsafe by participants. The vast majority of participants stated that during the pandemic they would use less chemotherapy, immune checkpoint inhibitors, and steroids. Although treatment in neoadjuvant, adjuvant, and first-line metastatic disease was less affected, most of the participants stated that they would be more hesitant to recommend second- or third-line therapies in metastatic disease.

CONCLUSION Decision making by oncologists has been significantly influenced by the ongoing COVID-19 pandemic.

JCO Global Oncol 6:1248-1257. © 2020 by American Society of Clinical Oncology

Licensed under the Creative Commons Attribution 4.0 License

INTRODUCTION

The severe acute respiratory syndrome coronavirus 2 (SARS-CoV-2) viral pandemic has affected nearly all sectors of health care globally.^{1,2} As of June 17, 2020, > 8.2 million people have been diagnosed with the novel coronavirus (COVID-19), and 430,000 have died as a result of the disease worldwide.³

Author affiliations and support information (if applicable) appear at the end of this article.

Accepted on July 17, 2020 and published at ascopubs.org/journal/ go on August 5, 2020: D01 https://doi.org/10. 1200/G0.20.00300

ASCO

COVID-19 has had a large and negative impact on cancer treatment and research.^{5,6} There is significant concern that the pandemic could lead to adverse outcomes related to other preexisting conditions, including cancer. This concern is driven by the potential for delayed presentation, diagnosis, and/or treatment that could emanate from patient avoidance of hospital visits, doctors' assumptions about the risk/benefit ratio of every intervention, as well as health care resource reallocation to patients with COVID-19.⁶⁻¹² In addition,

COVID-19 has already had an impact on cancer research.

Patients with cancer are considered to be at increased risk from COVID-19-related complications because of treatment-related immunosuppression, increased comorbidities, and the underlying malignancy itself.9,13-19 In addition, they may be more likely to contract COVID-19 secondary to frequent contact with the health system and a high-risk environment for COVID transmission.^{20,21} Organizations such as the European Society for Medical Oncology (ESMO), ASCO, The National Comprehensive Cancer Network, and the American Association for Cancer Research (AACR) have published guidelines regarding the precautions and treatment modifications during the pandemic.²²⁻²⁶ We must carefully weigh the uncertainty from the additional risk of infection versus benefit from treatment. Although we still ignore the specific vulnerability



CONTEXT

Key Objective

Does COVID-19 influence the decision-making process of oncologists?

Knowledge Generated

In this international survey including 343 oncologists from 28 countries, the most commonly used personal protective equipment was the surgical mask. Telemedicine is being increasingly used. The most significant factors influencing an oncologist's decision making regarding the determination of treatment were patient age and comorbidities. Hormonal treatments and tyrosine kinase inhibitors were considered to be relatively safe, but cytotoxic and immune therapies were perceived as being less safe or unsafe by respondents. Likewise, neoadjuvant, adjuvant, and first-line metastatic disease was less affected, but most of the participants stated that they would be more reluctant to recommend second- or third-line therapies in the metastatic setting

Relevance

During the pandemic, the decision-making process of oncologists is significantly affected. International collaboration and prospective studies are critical in providing a stronger evidentiary basis for making these decisions.

resulting from various oncological scenarios as well as the variety of anticancer strategies, we do not have adequate knowledge on the long-term impact of current changes in oncologic practice.²⁶⁻²⁸

In this international, web-based survey, oncologists were asked about pandemic-related changes in their clinical practices and personal measures taken to protect their own physical well-being in response to the COVID-19 pandemic.

METHODS

Study Design

We conducted a global survey of medical oncologists. Respondents were contacted through differing distribution channels, including direct e-mail and social media networks such as Twitter and oncology-specific groups on Facebook. The survey was conducted between March 24 and April 29, 2020. Data collected included demographics, country, practice setting, and years of experience. In addition, the survey tool included questions regarding attitudes of medical oncologists around patient risk factors (age, performance status, comorbidities), administration of types of antineoplastic therapy (cytotoxic therapy, targeted therapy, immunotherapy), and use of therapy in differing settings (neoadjuvant, adjuvant *v* metastatic). The question "Do you perform COVID-19 RT-PCR test before the treatment" was added to the questionnaire on April 11, 2020.

All the data in this survey are collected anonymously, with no personal information (apart from their name and publicly available contact details). The full survey can be accessed at: https://docs.google.com/forms/d/e/1FAIpQLSerbTv8Bi6ml w6Cfuh9cJTLJWgPP9jP4jBp4s4qc5hfz9F9SA/viewform.

Statistical Analysis

The frequencies of all categorical data were calculated. Bar plots and stacked bar plots were used to visualize the data. All statistical analyses were carried out using SPSS version 21.0 (SSPS, Chicago, IL).

RESULTS

Participant Demographics

A total of 343 oncologists from 28 countries participated in the survey, and 95% of responses were received between April 1 and April 29, 2020. The median age of the participants was 43 years (range, 29-68 years), and the majority were male (62%). At the time of the survey, almost all participants stated that there was an outbreak in their country (99.7%). Most of the participants practiced at a university or academic center (71%) and have > 10 years of experience in practice (65%; Tables 1 and 2).

Readiness Measures

Overall, 43% of participants cared for \geq 20 patients daily during the pandemic, and 16% saw \geq 35 patients. The use of telemedicine among the participants was quite common (80%). All participants stated that they were consistently using personal protective equipment (PPE), of which surgical mask (90%), gloves (52%), and glasses (39%) were most frequently used. N95 mask usage rate was found to be 33% (Fig 1). Because the question "Do you perform COVID-19 RT-PCR test before the treatment" was added to the questionnaire after the initial inception of the questionnaire, only 266 answers were received. Although 58% stated that they did not perform routine testing, 39% stated that they performed reverse-transcriptase polymerase chain reaction (RT-PCR) tests in selected patients and 3% in all patients.

Participant Attitudes

When asked about factors affecting treatment decision making, participants stated patient age and concomitant diseases were influential factors (81% and 92%, respectively; Fig 2). Regarding perceptions about the safety of antineoplastic therapy, hormonal treatments and tyrosine kinase inhibitors (TKIs) were considered to be relatively safe, but cytotoxic chemotherapy and immune therapies

TABLE 1. Baseline Characteristics (N = 343)

Characteristic	Measure
Age, years	43 (29-68)
Sex	
Female	37 (127)
Male	62 (213)
Prefer to self-describe/Prefer not to say	1 (3)
Primary place of work?	
General hospital	16 (55)
University hospital/academic center	71 (244)
Private practice	13 (43)
Clinic in a rural setting	< 1 (1)
Years in practice	
< 10	35 (119)
11-20	44 (152)
> 20	21 (72)
No. of patients with cancer seen daily	
< 10	16 (56)
11-20	41 (142)
21-35	27 (92)
> 35	16 (53)
Telehealth use	
Yes	80 (273)
No	20 (70)
Does COVID-19 outbreak affect your treatment decisions?	
Definitely	61 (208)
Probably	24 (81)
Possibly	12 (42)
Probably not	3 (9)
Definitely not	1 (1)
COVID-19 RT-PCR test before treatment ^a	
No	58 (155)
Yes, selected patients	39 (104)
Yes, all patients	3 (7)
Use of G-CSF	
More than before	78 (267)
No change	22 (76)

NOTE. Data are presented as % (No.) or median (range).

Abbreviations: G-CSF, granulocyte colony-stimulating factor; RT-PCR, reversetranscriptase polymerase chain reaction.

an = 266 responses available for this variable.

were considered less safe or unsafe (Fig 3). Most participants stated that during the pandemic they would use less chemotherapy, anti–CTLA-4 antibody, anti–PD-1 or PD-L1 antibodies, and corticosteroids. However, participants did not express alterations in prescribing patterns for hormonal therapies, TKIs, and bone-modifying agents (Fig 4). A total of 78% of the participants stated that they would use

granulocyte colony-stimulating factor (G-CSF) more frequently.

In general, the decision to reduce use across all therapy categories was expressed by participants. The degree of therapy reductions was less pronounced for use of therapy in the neoadjuvant and adjuvant setting. Second- and third-line treatment use for metastatic disease was dramatically reduced across survey participants (Fig 5).

We asked participants whether they would modify systemic treatment dosing, schedules, and context of use (Figs 6 and 7). No significant differences in demographic, preventive, or practice-related data were seen among participants of different nationalities.

DISCUSSION

The COVID-19 pandemic has resulted in changes in the delivery of cancer care.^{16,17,24,26,27,29-31} Since its emergence, COVID-19 has rapidly crossed all borders and affected health care networks globally. Health care systems and medical professionals have been propelled to respond to the evolving and complex situation, with some of them being rapidly overwhelmed by a sudden high number of cases requiring health care resource reallocation. Given early data suggesting that patients with cancer may be at substantially higher risk of COVID-19-related complications, medical oncologists face unique challenges in continuing to meet the needs of both patients and staff during this unprecedented pandemic. This survey provides important context of the readiness measures and perceptions of medical oncologists during the initial stages of the pandemic.

Our results demonstrate that, although oncologists are trying to continue treating their patients on the basis of guidelines, despite the lack of evidence regarding COVID-19-related risk at the time of this study, they have made important modifications in usual practice. Although neoadjuvant and adjuvant treatments in curative settings are less affected, a decrease in treatment of metastatic disease is expected based on our survey. Hormonal treatments are generally considered safer, and there is no anticipated change in delivery of these therapies. On the other hand, there is no consensus about the safety of monoclonal antibodies and immunotherapies among oncologists surveyed. Although most recent data suggest that giving immune checkpoint inhibitors (ICIs) to COVID-19-positive patients with cancer is safe,^{8,18,32} it is highly probable that the oncological community has acted with caution and reserve regarding initiation or maintenance of such treatments during the last months, potentially affecting patient outcomes.

Telemedicine has been implemented at a low rate over the decade, but it has become increasingly useful while mobility is reduced and social distancing is mandated for pandemic control.^{33,34} In our survey, 80% of the participants stated that they used telemedicine in some form

Participant Countries	No.	%
Argentina	4	1.17
Bahrain	1	0.29
Brazil	17	4.96
Canada	3	0.87
Chile	2	0.58
Colombia	2	0.58
Costa Rica	1	0.29
France	5	1.46
Germany	1	0.29
Guatemala	2	0.58
Guernsey	1	0.29
Italy	5	1.46
Lebanon	2	0.58
Mexico	2	0.58
North Macedonia	1	0.29
Pakistan	2	0.58
Perú	1	0.29
Philippines	1	0.29
Saudi Arabia	6	1.75
Serbia	2	0.58
Singapore	2	0.58
Spain	37	10.79
Sweden	1	0.29
Syria	2	0.58
Turkey	169	49.27
United Arab Emirates	2	0.58
United Kingdom	33	9.62
United States	36	10.50

TABLE 2. Participant Countries

during this pandemic. However, the adaptation of the legal infrastructure and reimbursement systems for telemedicine are still ongoing. In addition, it is necessary to keep in mind some difficulties. Limited use of phones, smartphones, or internet access may be a barrier, especially in rural areas, as well as for elderly patients. We will need to develop strategies to overcome these issues with care delivery.

SARS-CoV-2 is a highly transmissible virus, and health care professionals have been at the forefront of workers with the highest risk of infection. Recently, the Infectious Diseases Society of America published a guideline on PPE that should be used for the protection of health care workers.³⁵ The vast majority of survey participants stated that they used surgical masks. Although only 32% of respondents described using N95 masks, the survey did not capture the proportion of respondents who had access to N95 masks while caring for patients known to have COVID-19, which is recommended, especially while doing invasive procedures such as intubation, bronchoscopy, and any airway-related

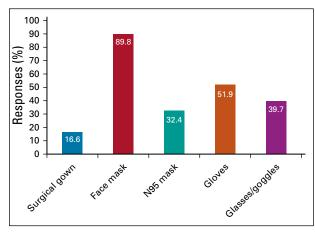


FIG 1. Respondent answers to "What precautions are you taking for yourself during clinical practice?"

manipulations.³⁶ Unfortunately, severe shortages of PPE globally have created significant challenges.^{35,37}

A significant proportion of patients with COVID-19 are asymptomatic, increasing the risk of recommending active cancer treatment during the pandemic.³⁸⁻⁴⁰ Furthermore, the PCR-based test used for the diagnosis of COVID-19 is currently of suboptimal accuracy; in some cases where radiologic COVID-19 is considered, the PCR test may be negative.⁴¹ However, there is no recommendation as to whether routine PCR testing should be required. Testing availability and defining populations in which screening tests should be performed for asymptomatic patients and diagnostic tests for symptomatic patients remains a challenge globally. Also, developing workflows to operationalize testing in a safe manner for patients and health care works will be critical in mitigating viral spread.

The case fatality rate increases in the elderly population and in patients with comorbidities such as diabetes mellitus, hypertension, and cancer.^{2,10,13,20,27,42-44} However, current data regarding cancer and COVID-19 remain elusive. In a recent meta-analysis by Desai et al,⁴⁵ the overall pooled prevalence of cancer in patients with COVID-19 was 2.0%, suggesting at least a doubling of the risk compared with the general population. Given the heterogeneity present among oncology patients, population-based estimates may not estimate an individual's risk. When making treatment decisions in patients with cancer, oncologists consider a patient's age, performance status, and concomitant diseases, among many factors. This individualized approach will be central to carefully evaluating the risk/benefit profile of anticancer treatments during the pandemic. In our study, 80% of participants stated that age would affect their treatment decisions, and 90% stated that the presence of concomitant diseases would do so. Considered together, age, Eastern Cooperative Oncology Group (ECOG) performance status \geq 2, or the presence of chronic obstructive pulmonary disease (COPD) influenced > 80% of the participants' treatment decisions.

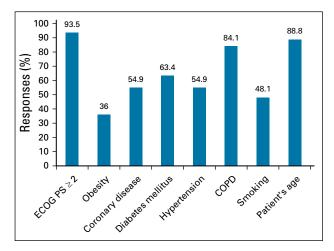


FIG 2. Respondent answers to "Which comorbidities do you think affect your treatment decisions?" COPD, chronic obstructive pulmonary disease; ECOG PS, Eastern Cooperative Oncology Group performance status.

Conventionally, curative cancer treatment often involves neoadjuvant and/or adjuvant systemic treatment. Although there is a modest decrease in the use of neoadjuvant therapy compared with the prepandemic period—which may correspond to a delay from some surgical interventions during the pandemic—and a marked 50% reduction in adjuvant treatment use, treatment practices are being carried out with relative preservation of dose density and intensity in the curative setting. For patients with metastatic

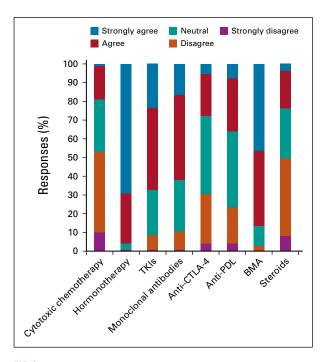


FIG 3. Respondent answers to "During the COVID-19 outbreak, do you think the following treatments are safe?" BMA, bone-modifying agents; TKI, tyrosine kinase inhibitor.

disease, 60% of the participants stated that they would offer first-line treatment less frequently, and in case of systemic treatments, 80% of the participants stated that they would decrease the number of cycles of chemotherapy to be given.

During the pandemic, it is perceived as essential to administer curative treatments as much as possible. However, in the case of treatment regimens for which the incremental benefits are low and the risk of infection is high, such as second- and third-line therapy for metastatic disease, it sounds more reasonable to colleagues to curtail use to maximize survival in a patient population that may be more debilitated at baseline. Largely, these decisions are highly individualizing. It has become a priority to discuss and refine the multiplicity of parameters for decision making within our community as well as with the patients. The magnitude of expected clinical benefit should be evaluated for each intervention. Although some groups have attempted to develop standardized guidelines, these are not evidence based, given the unprecedented nature of the pandemic. Such evidence-based statements will need multivariable analyses of extremely large numbers of patients with cancer.

Interestingly, hormonal treatments are generally considered safe. Because there are sex differences in susceptibility and vulnerability to COVID-19, several hypotheses related to the androgen pathway have been proposed. Two different studies suggest that the use of antiandrogens may be protective for COVID-19 in patients with prostate cancer.^{46,47} In this survey, a significant part of the participants (96%) stated that they considered hormonal treatments safe.

Immunotherapy has rapidly become part of the standard treatment protocols for many cancers, including melanoma, lung, kidney, and bladder. However, ICIs can cause severe immune-mediated toxicity, such as pneumonitis, colitis, hepatitis, and endocrine disorders.48 Because management of ICI toxicity rarely requires the use of immunosuppressive steroids, we see some reluctance among clinicians to prescribe ICIs during the COVID-19 pandemic. There is concern that ICIs can increase the severity of the disease because of their immunomodulatory properties.⁴² Although almost half of the participants were reticent about whether they were safe or not, one-third of them stated that they did not think it was safe. However, there is currently paucity of data regarding ICIs and COVID-19. The 2020 AACR national meeting featured COVID-19 and cancer special sessions. Data presented by Barlesi et al¹⁹ from 137 patients with cancer and COVID-19 who were treated at Gustave Roussy showed that an ECOG performance status > 1, hematologic malignancies, and chemotherapy within the past 3 months were associated with worse outcomes; however, immunotherapy or targeted agents in the past 3 months did not associate with the deterioration of the COVID-19 clinical course.¹⁹ In contrast to this study,

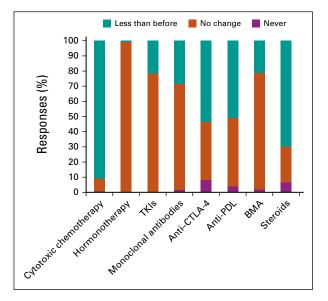


FIG 4. Respondent answers to "Comparing with your previous practice would you recommend the following treatments during the COVID-19 outbreak?" BMA, bone-modifying agents; TKI, tyrosine kinase inhibitor.

Robilotti et al⁴⁹ recently presented results of 423 patients with cancer and COVID-19 disease from Memorial Sloan Kettering Cancer Center (MSKCC). In the study, being > 65 years of age and undergoing treatment with ICIs within 90 days were predictors for hospitalization and severe disease. However, in a recent study, which was also from MSKCC, including 69 patients with COVID-19 and lung cancer, PD-1 blockade was not associated with the severity of COVID-19.32 The US Food and Drug Administration has approved doses of nivolumab administered every 4 weeks and pembrolizumab every 6 weeks. This will be more convenient in terms of reducing the frequency of patients coming to the hospital. In the study presented by Zhang et al.¹⁴ having cancer treatment in the last 14 days was found to be associated with a more serious clinical course of COVID-19. In the follow-up of 124 patients who received ICIs, only 1 patient had COVID-19, and their clinical course was mild. In another recently published large cohort study from China, hematologic malignancy, lung cancer, or metastatic cancer (stage IV) were associated with increased frequency of severe events. There were no differences regarding the severity of COVID-19 between patients with nonmetastatic cancer and patients without cancer.¹⁷ The first results of the TERAVOLT (Thoracic Cancers International COVID-19 Collaboration) were also presented during AACR 2020. Data from 200 patients with thoracic cancer were examined, revealing that the presence of COPD was associated with hospitalization and multiple comorbidities associated with hospitalization and death risk. However, tumor type and cancer therapy did not affect survival.¹⁵

In our survey, 80% of oncologists stated that they used more G-CSF than before. Using G-CSF can protect patients from hospitalization through reducing the risk of neutropenic fever. Patients who required intensive care unit admission because of COVID-19 showed a higher percentage of GM-CSF+ CD4+ T cells, suggesting excessive activation of the immune response by G-CSF may promote

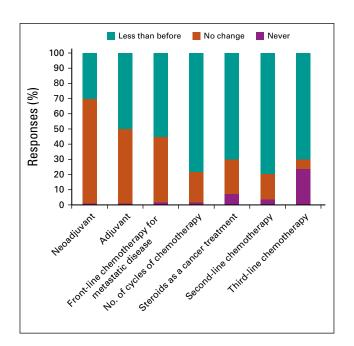


FIG 5. Respondent answers to "Comparing with your previous practice would you change your treatment algorithms for the following settings during the COVID-19 outbreak?"

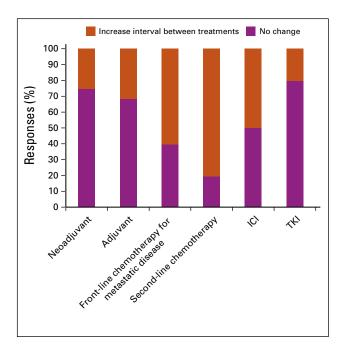


FIG 6. Respondent answers to "Comparing with your previous practice would you change dose density for the following settings during the COVID-19 outbreak?" ICI, immune checkpoint inhibitor; TKI, tyrosine kinase inhibitor.

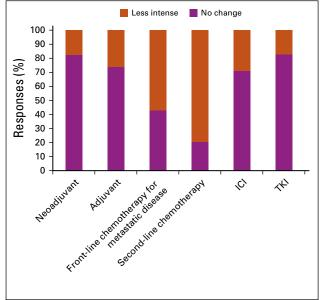


FIG 7. Respondent answers to "Comparing with your previous practice would you change dose intensity for the following settings during the COVID-19 outbreak?" ICI, immune checkpoint inhibitor; TKI, tyrosine kinase inhibitor.

the development of lung injury.⁵⁰ Therefore, although G-CSF may reduce hospitalization from neutropenic complications, it carries a theoretical risk of promoting pulmonary injury and aggravating the COVID-19 course.^{22,50} Given the absence of clinical data to resolve this, evidence is needed to clarify how GM-CSF modulates the global risk of patients.

Our study has several limitations. The limited number and format of questions does not provide an in-depth quantitative analysis of some common clinical practices. However, we expected the brevity would increase response rate and reliability. In addition, we cannot confirm that all participants were medical oncologists, and although conducted globally, the survey does not evenly represent all countries This report serves as a pilot study to learn general approaches and immediate reactions of oncologists at this point in the COVID-19 pandemic and to

AFFILIATIONS

¹Department of Medical Oncology, Ankara University School of Medicine, Ankara, Turkey

²Ankara University Cancer Research Institute, Ankara, Turkey

³Academic Unit of Oncology, University of Sheffield, Sheffield, United Kingdom

⁴Department of Medical Oncology, Lank Center for Genitourinary Oncology, Dana-Farber Cancer Institute, Harvard Medical School, Boston, MA

⁵Medical Oncology Department, Hospital Universitario 12 de Octubre, Madrid, Spain

⁶Hacettepe University Cancer Institute, Ankara, Turkey

⁷Department of Medical and Radiation Oncology, Skåne University Hospital, Lund, Sweden

⁸Moores Cancer Center, University of California San Diego, La Jolla, CA

identify difficulties and uncertainties in clinical decision making that would benefit from clearer guidance on the basis of reliable data.

Many uncertainties exist with regard to COVID-19 and infection in patients with cancer. The risk/benefit ratio of the decisions we make and the expected benefit of everything we do have become essential arguments and limiting factors at the time of COVID-19. Counterintuitively, the absolute benefit of an adjuvant therapy can sometimes be modest in a curative setting, while it can be major in some metastatic cancers where the palliative versus curative impact of immunotherapy can be disputed. Ongoing research is essential to improve our understanding of the disease and optimize health care delivery strategies for patients with cancer. This survey provides an important context to assess current physician readiness and attitudes about care delivery during the pandemic. The COVID-19 pandemic has affected, and continues to affect, both patients and oncologists in a variety of ways. As in all oncological practice, it is critical that each patient be evaluated on an individual basis, and the risk/benefit ratio of any proposed therapy must be evaluated by a patient's treating oncologist.²⁸ Although ESMO and ASCO have published general guidelines to oncological practice, it is impossible to provide recommendations for each clinical scenario.⁵¹ For this reason, it is more important than ever that colleagues continue to systematically discuss their patients in tumor board settings. In addition, it is essential that the oncology community gather comprehensive, rigorous data to further improve the clinical decision-making process during this unprecedented moment.⁵² The COVID-19 and Cancer Consortium, a multicenter, voluntary registry collecting and examining data on risk factors and outcomes of patients with cancer who develop COVID-19, will play an important role in understanding how baseline characteristics and systemic treatment modalities affect the risk of severe COVID-19.^{29,30} We hope, as our experience, collaboration, and knowledge sharing improve, that we will be able to more effectively manage this outbreak with more evidencebased interventions and treatments.

 $^{9}\mathrm{Tisch}$ Cancer Institute, Icahn School of Medicine at Mount Sinai, New York, NY

¹⁰Clinical Oncology Department, BP - A Beneficência Portuguesa de São Paulo, São Paulo, Brazil

¹¹Department of Medical Oncology, Gustave Roussy Cancer Campus, Villejuif, France

¹²Division of Hematology and Medical Oncology, Department of Medicine, Miller School of Medicine, University of Miami, Sylvester Comprehensive Cancer Center, Miami, FL

¹³Academic Urology Unit, University of Sheffield, Sheffield, United Kingdom

¹⁴Oncology Department, Centre Hospitalier Universitaire Vaudois, Lausanne University, Lausanne, Switzerland

CORRESPONDING AUTHOR

Yüksel Ürün, MD, Ankara Üniversitesi Tıp Fakültesi, Tıbbi Onkoloji Bilim Dalı Cebeci Hastanesi 06590 Cebeci, Ankara, Turkey; @DrYukselUrun; e-mail: yuksel.urun@ankara.edu.tr.

AUTHOR CONTRIBUTIONS

Conception and design: Yüksel Ürün, Syed A. Hussain, Ziad Bakouny, Daniel Castellano, Saadettin Kılıçkap,Toni K. Choueiri

Administrative support: Yüksel Ürün, Syed A. Hussain, Daniel Castellano, Saadettin Kılıçkap, Gilberto Morgan, Toni K. Choueiri

Provision of study material or patients: Yüksel Ürün, Syed A. Hussain, Daniel Castellano, Saadettin Kılıçkap, Gilberto Morgan, Toni K. Choueiri Collection and assembly of data: Yüksel Ürün, Syed A. Hussain, Daniel Castellano, Saadettin Kılıçkap, Gilberto Morgan, Toni K. Choueiri

Data analysis and interpretation: All authors

Manuscript writing: All authors

Final approval of manuscripts; All authors

Accountable for all aspects of the work: All authors

AUTHORS' DISCLOSURES OF POTENTIAL CONFLICTS OF INTEREST

The following represents disclosure information provided by authors of this manuscript. All relationships are considered compensated unless otherwise noted. Relationships are self-held unless noted. I = Immediate Family Member, Inst = My Institution. Relationships may not relate to the subject matter of this manuscript. For more information about ASCO's conflict of interest policy, please refer to www.asco.org/rwc or ascopubs. org/go/site/misc/authors.html.

Open Payments is a public database containing information reported by companies about payments made to US-licensed physicians (Open Payments).

Yüksel Ürün

Honoraria: Astellas, Bristol Myers Squibb, Janssen, Novartis, Pfizer, Roche

Consulting or Advisory Role: Astellas, Bristol Myers Squibb, Janssen, Pfizer, Roche

Speakers' Bureau: Astellas, Bristol Myers Squibb, Janssen, Novartis, Pfizer, Roche

Travel, Accommodations, Expenses: Astellas, Bristol Myers Squibb, EMD Serono, Pfizer, Roche

Syed A. Hussain

Consulting or Advisory Role: Pierre Fabre, Bayer, Janssen Oncology, Roche, Merck, Bristol Myers Squibb, AstraZeneca, Sotio, Pfizer, GSK Research Funding: Boehringer Ingelheim, Janssen-Cilag, Pierre Fabre Travel, Accommodations, Expenses: Janssen-Cilag, Bayer, Boehringer Ingelheim, Pierre Fabre, Pfizer, Roche, MSD Oncology

Ziad Bakouny

Research Funding: Bristol Myers Squibb (Inst)

Daniel Castellano

Consulting or Advisory Role: Janssen Oncology, Roche/Genentech, Astellas Pharma, AstraZeneca, Pfizer, Novartis, Ipsen, Bristol Myers Squibb, MSD Oncology, Bayer, Eli Lilly, Sanofi, Pierre Fabre, Boehringer Ingelheim

Research Funding: Janssen Oncology (Inst)

Travel, Accommodations, Expenses: Pfizer, Roche, Bristol Myers Squibb, AstraZeneca Spain

Saadettin Kılıçkap

Consulting or Advisory Role: Roche (Inst), Pfizer (Inst), Takeda (Inst), MSD Oncology (Inst)

Speakers' Bureau: Roche (Inst), Pfizer (Inst), MSD Oncology (Inst)

Rana R. McKay

Consulting or Advisory Role: Janssen, Novartis, Tempus, Exelixis, Pfizer, Bristol Myers Squibb, Astellas Medivation, Dendreon, Vividion, Bayer, Sanofi, Merck

Research Funding: Pfizer (Inst), Bayer (Inst)

Andrew Schmidt

Travel, Accommodations, Expenses: Pfizer, Astellas Pharma

Deborah B. Doroshow

Consulting or Advisory Role: Ipsen

Research Funding: Janssen Oncology (Inst), Dendreon (Inst), Novartis (Inst), Bristol Myers Squibb (Inst), Merck (Inst), AstraZeneca (Inst), Genentech/Roche (Inst)

Travel, Accommodations, Expenses: Ipsen

Fábio Schütz

Employment: Ipsen (I)

Consulting or Advisory Role: Bayer, Janssen Oncology, Roche, Merck Sharp & Dohme, Bristol Myers Squibb, Pfizer, Astellas Pharma, AstraZeneca

Speakers' Bureau: Janssen Oncology, Astellas Pharma, Bayer, Pfizer, Bristol Myers Squibb, AstraZeneca, Merck Sharp & Dohme, Roche Research Funding: Janssen Oncology

Travel, Accommodations, Expenses: Merck Sharp & Dohme, Roche, Bristol Myers Squibb, Astellas Pharma, Janssen-Cilag

Laurence Albiges

Consulting or Advisory Role: Novartis (Inst), Amgen (Inst), Bristol Myers Squibb (Inst), Ipsen (Inst), Roche (Inst), Novartis (Inst), Pfizer (Inst), Astellas Pharma (Inst), Merck (Inst), MSD (Inst), AstraZeneca (Inst), Exelixis (Inst), Corvus Pharmaceuticals (Inst), Peloton therapeutics (Inst) **Research Funding:** Bristol Myers Squibb (Inst)

Travel, Accommodations, Expenses: BMS, MSD

Gilberto Lopes

Honoraria: Boehringer Ingelheim

Consulting or Advisory Role: Pfizer, AstraZeneca, Merck Sharp & Dohme (Inst), EMD Serono (Inst), AstraZeneca (Inst), AstraZeneca, Blueprint Medicines (Inst), Tesaro (Inst), Bavarian Nordic (Inst), Novartis (Inst), G1 Therapeutics (Inst), Adaptimmune (Inst), BMS (Inst), GSK (Inst), AbbVie (Inst), Rgenix (Inst), Pfizer (Inst), Roche (Inst), Genentech (Inst), Eli Lilly (Inst), Janssen (Inst)

Travel, Accommodations, Expenses: Boehringer Ingelheim, Pfizer, ER Squibb & Sons, Janssen

James W. F. Catto

Honoraria: Abbott Laboratories

Consulting or Advisory Role: AstraZeneca/MedImmune, Janssen, Ferring Pharmaceuticals

Speakers' Bureau: ASCO, Roche, AstraZeneca/MedImmune, MSD Oncology, Nucleix

Travel, Accommodations, Expenses: EAU

Solange Peters

Honoraria: Roche (Inst), Bristol Myers Squibb (Inst), Novartis (Inst), Pfizer (Inst), MSD (Inst), AstraZeneca (Inst), Takeda (Inst), Illumina (Inst) Consulting or Advisory Role: Roche/Genentech (Inst), Novartis (Inst), Bristol Myers Squibb (Inst), Pfizer (Inst), MSD (Inst), Amgen (Inst), AstraZeneca (Inst), Janssen (Inst), Regeneron (Inst), Merck Serono (Inst), Boehringer Ingelheim (Inst), Takeda (Inst), Eli Lilly (Inst), AbbVie (Inst), Bayer (Inst), Biocartis (Inst), Debiopharm (Inst), Illumina (Inst), Pharma Mar (Inst), Sanofi (Inst), Seattle Genetics (Inst), Blueprint Medicines (Inst), Daiichi Sankyo (Inst), Incyte (Inst), Bioinvent (Inst), Clovis Oncology (Inst), Vaccibody (Inst)

Research Funding: Roche (Inst), BMS (Inst), MSD (Inst), Amgen (Inst), Eli Lilly (Inst), Astra Zeneca (Inst), Pfizer (Inst), Illumina (Inst), Merck Serono (Inst), Novartis (Inst), Biodesix (Inst), Boehringer Ingelheim (Inst), Iovance (Inst) Travel, Accommodations, Expenses: Roche, Bristol Myers Squibb, MSD, Sanofi, Incyte

Uncompensated Relationships: JTO Deputy Editor, ESMO President 20/ 21, ETOP Scientific Coordinator, Annals of Oncology associate editor (I)

Toni K. Choueiri

Employment: Dana-Farber Cancer Hospital

Leadership: Dana-Farber Cancer Hospital, NCCN, KidneyCan, ASCO Stock and Other Ownership Interests: Pionyr Immunotherapeutics, Tempest Therapeutics

Honoraria: NCCN, UpToDate, Michael J. Hennessy Associates, ASCO, Harborside Press, Analysis Group, AstraZeneca, Alexion Pharmaceuticals, Sanofi/Aventis, Bayer, Bristol Myers Squibb, Genentech/Roche, GlaxoSmithKline, Merck, Novartis, Peloton Therapeutics, Pfizer, Corvus Pharmaceuticals, Ipsen, Foundation Medicine, Eisai, PlatformQ Health, Clinical Care Options, Navinata Healthcare, Kidney Cancer Journal, Exelixis, Prometheus, Lpath, NEJM, Lancet Oncology, Cerulean Pharma, Alligent, EMD Serono, Heron Therapeutics, Lilly

Consulting or Advisory Role: Pfizer, Bayer, Novartis, GlaxoSmithKline, Merck, Bristol Myers Squibb, Roche/Genentech, Eisai, Foundation Medicine, Cerulean Pharma, AstraZeneca, Exelixis, Prometheus Laboratories, Alligent, Ipsen, Corvus Pharmaceuticals, Lpath, Alexion Pharmaceuticals, Sanofi/Aventis, Peloton Therapeutics, UpToDate, NCCN, Michael J. Hennessy Associates, Analysis Group, Kidney Cancer Journal, Clinical Care Options, Paltform Q, Navinata Healthcare,

Harborside Press, ASCO, NEJM, Lancet Oncology, EMD Serono, Heron Therapeutics, Eli Lilly, ESMO

Research Funding: Pfizer (Inst), Novartis (Inst), Merck (Inst), Exelixis (Inst), TRACON Pharmaceuticals (Inst), GlaxoSmithKline (Inst), Bristol Myers Squibb (Inst), AstraZeneca (Inst), Peloton Therapeutics (Inst), Roche/Genentech (Inst), Celldex (Inst), Agensys (Inst), Eisai (Inst), Takeda (Inst), Prometheus (Inst), Ipsen (Inst), Corvus Pharmaceuticals

(Inst), Cerulean Pharma (Inst), Seattle Genetics/Astellas (Inst), Bayer
(Inst), Foundation Medicine (Inst), Roche (Inst), Calithera Biosciences
(Inst), Analysis Group (Inst), NCI (Inst), Gateway for Cancer Research
(Inst), Congressionally Directed Medical Research Programs (DOD) (Inst)
Patents, Royalties, Other Intellectual Property: International Patent
Application No. PCT/US2018/058430, entitled "Biomarkers of Clinical
Response and Benefit to Immune Checkpoint Inhibitor Therapy";
International Patent Application No. PCT/US2018/12209, entitled
"PBRM1 Biomarkers Predictive of Anti-Immune Checkpoint Response"
Travel, Accommodations, Expenses: Pfizer, Bayer, Novartis,
GlaxoSmithKline, Merck, Bristol Myers Squibb, Roche/Genentech, Eisai,
Foundation Medicine, Cerulean Pharma, AstraZeneca, Exelixis,
Prometheus, Alligent, Ipsen, Corvus Pharmaceuticals, Lpath, Alexion
Pharmaceuticals, Sanofi/Aventis, UpToDate, Peloton Therapeutics,
NCCN, Michael J. Hennessy Associates, Analysis Group, Kidney Cancer

Journal, Clinical Care Options, PlatformQ Health, Harborside Press, Navinata Healthcare, NEJM, Lancet Oncology, EMD Serono, Heron Therapeutics, Eli Lilly, ESMO

Other Relationship: Medical writing and editorial assistance support may have been funded by communications companies funded by pharmaceutical companies such as ClinicalThinking, Health Interactions, Envision Pharma Group, Fishawack Group of Companies, Parexel

No other potential conflicts of interest were reported.

ACKNOWLEDGMENT

We thank all health care professionals working in this difficult pandemic period, risking their own lives. We also thank all the physicians who participated in the global survey and shared their opinions about their daily practices.

REFERENCES

- 1. Guan W, Ni Z, Hu Y, et al: Clinical characteristics of coronavirus disease 2019 in China. N Engl J Med 382:1708-1720, 2020 .
- 2. Huang C, Wang Y, Li X, et al: Clinical features of patients infected with 2019 novel coronavirus in Wuhan, China. Lancet 395:497-506, 2020
- 3. STAT: The Covid-19 Tracker. https://www.statnews.com/feature/coronavirus/covid-19-tracker/
- 4. Reference deleted
- 5. Saini KS, de Las Heras B, de Castro J, et al: Effect of the COVID-19 pandemic on cancer treatment and research. Lancet Haematol 7:e432-e435, 2020
- 6. Dinmohamed AG, Visser O, Verhoeven RHA, et al: Fewer cancer diagnoses during the COVID-19 epidemic in the Netherlands. Lancet Oncol 21:750-751, 2020
- 7. Sud A, Jones ME, Broggio J, et al: Collateral damage: the impact on cancer outcomes of the COVID-19 pandemic. medRxiv 2020.04.21.20073833, 2020
- 8. Liang W, Guan W, Chen R, et al: Cancer patients in SARS-CoV-2 infection: A nationwide analysis in China. Lancet Oncol 21:335-337, 2020
- Miyashita H, Mikami T, Chopra N, et al: Do patients with cancer have a poorer prognosis of COVID-19? An experience in New York City. Ann Oncol 10.1016/j. annonc.2020.04.006 [epub ahead of print on April 21, 2020]
- 10. Richardson S, Hirsch JS, Narasimhan M, et al: Presenting characteristics, comorbidities, and outcomes among 5700 patients hospitalized with COVID-19 in the New York City area. JAMA 323:2052-2059, 2020
- 11. Oderda M, Roupret M, Marra G, et al: The impact of COVID-19 outbreak on uro-oncological practice across Europe: Which burden of activity are we facing ahead? Eur Urol 78:124-126, 2020
- 12. Wallis CJD, Novara G, Marandino L, et al: Risks from deferring treatment for genitourinary cancers: A collaborative review to aid triage and management during the COVID-19 pandemic. Eur Urol 78:29-42, 2020
- 13. Mehta V, Goel S, Kabarriti R, et al: Case fatality rate of cancer patients with COVID-19 in a New York hospital system. Cancer Discov 10:935-941, 2020
- 14. Zhang L, Zhu F, Xie L, et al: The experience of treating patients with cancer during the COVID-19 pandemic in China. Presented at American Association for Cancer Research Virtual Annual Meeting, April 24-29, 2020
- 15. Garassino MC: TERAVOLT (Thoracic cancERs international coVid 19 coLlaboraTion): First results of a global collaboration to address the impact of COVID-19 in patients with thoracic malignancies. Presented at American Association for Cancer Research Virtual Annual Meeting, April 24-29, 2020
- 16. Mei H, Dong X, Wang Y, et al: Managing patients with cancer during the COVID-19 pandemic: Frontline experience from Wuhan. Lancet Oncol 21:634-636, 2020
- 17. Dai M, Liu D, Liu M, et al: Patients with cancer appear more vulnerable to SARS-COV-2: A multicenter study during the COVID-19 outbreak. Cancer Discov 10:783-791, 2020
- Zhang L, Zhu F, Xie L, et al: Clinical characteristics of COVID-19-infected cancer patients: A retrospective case study in three hospitals within Wuhan, China. Ann Oncol 31:894-901, 2020
- 19. Barlesi F, Foulon S, Bayle A, et al: Outcome of cancer patients infected with COVID-19, including toxicity of cancer treatments. Presented at American Association for Cancer Research Virtual Annual Meeting, April 24-29, 2020

- 20. Yu J, Ouyang W, Chua MLK, et al: SARS-CoV-2 transmission in patients with cancer at a tertiary care hospital in Wuhan, China. JAMA Oncol 6:1108, 2020
- 21. Wang D, Hu B, Hu C, et al: Clinical characteristics of 138 hospitalized patients with 2019 novel coronavirus-infected pneumonia in Wuhan, China. JAMA 323:1061-1069, 2020
- 22. van de Haar J, Hoes LR, Coles CE, et al: Caring for patients with cancer in the COVID-19 era. Nat Med 26:665-671, 2020
- Ribal MJ, Cornford P, Briganti A, et al: European Association of Urology Guidelines Office Rapid Reaction Group: An organisation-wide collaborative effort to adapt the European Association of Urology Guidelines recommendations to the coronavirus disease 2019 era. Eur Urol 78:21-28, 2020
- 24. Gillessen S, Powles T: Advice regarding systemic therapy in patients with urological cancers during the COVID-19 pandemic. Eur Urol 77:667-668, 2020
- 25. Stensland KD, Morgan TM, Moinzadeh A, et al: Considerations in the triage of urologic surgeries during the COVID-19 pandemic. Eur Urol 77:663-666, 2020
- Marandino L, Di Maio M, Procopio G, et al: The shifting landscape of genitourinary oncology during the COVID-19 pandemic and how Italian oncologists reacted: Results from a national survey. Eur Urol 78:e27-e35, 2020
- 27. Curigliano G: How to guarantee the best of care to patients with cancer during the COVID-19 epidemic: The Italian experience. Oncologist 25:463-467, 2020
- 28. Schrag D, Hershman DL, Basch E: Oncology practice during the COVID-19 pandemic. JAMA 10.1001/jama.2020.6236 [epub ahead of print on April 13, 2020]
- 29. Rubinstein S, Steinharter JA, Warner J, et al: The COVID-19 and Cancer Consortium (CCC19): A collaborative effort to understand the effects of COVID-19 on patients with cancer. Cancer Cell 37:738-741, 2020
- Jones D, Neal RD, Duffy SRG, et al: Impact of the COVID-19 pandemic on the symptomatic diagnosis of cancer: The view from primary care. Lancet Oncol 21:748-750, 2020
- 31. You B, Ravaud A, Canivet A, et al: The official French guidelines to protect patients with cancer against SARS-CoV-2 infection. Lancet Oncol 21:619-621, 2020
- 32. Luo J, Rizvi H, Egger J V, et al: Impact of PD-1 blockade on severity of COVID-19 in patients with lung cancers. Cancer Discov 10.1158/2159-8290.CD-20-0596 [epub ahead of print on May 12, 2020]
- 33. Keesara S, Jonas A, Schulman K: Covid-19 and health care's digital revolution. N Engl J Med 382:e82, 2020
- 34. Hollander JE, Carr BG: Virtually perfect? Telemedicine for Covid-19. N Engl J Med 382:1679-1681, 2020 .
- 35. Infectious Diseases Society of America: Infectious Diseases Society of America Guidelines on Infection Prevention in Patients with Suspected or Known COVID-19: https://www.idsociety.org/practice-guideline/covid-19-guideline-infection-prevention/
- 36. Bahl P, Doolan C, de Silva C, et al: Airborne or droplet precautions for health workers treating COVID-19? J Infect Dis 10.1093/infdis/jiaa189 [epub ahead of print on April 16, 2020]
- Folgueira MD, Munoz-Ruiperez C, Alonso-Lopez MA, et al: SARS-CoV-2 infection in health care workers in a large public hospital in Madrid, Spain, during March 2020. medRxiv 10.1101/2020.04.07.20055723, 2020
- 38. Song J-Y, Yun J-G, Noh J-Y, et al: Covid-19 in South Korea—Challenges of subclinical manifestations. N Engl J Med 382:1858-1859, 2020
- Rothe C, Schunk M, Sothmann P, et al: Transmission of 2019-NCOV infection from an asymptomatic contact in Germany. N Engl J Med 382:970-971, 2020
 Li R. Pei S, Chen B, et al: Substantial undocumented infection facilitates the rapid dissemination of novel coronavirus (SARS-CoV-2). Science 368:489-493.
- Xiao AT, Tong YX, Zhang S: False-negative of RT-PCR and prolonged nucleic acid conversion in COVID-19: Rather than recurrence. J Med Virol 10.1002/jmv. 25855 [epub ahead of print April 9, 2020]
- 42. Bersanelli M: Controversies about COVID-19 and anticancer treatment with immune checkpoint inhibitors. Immunotherapy 12:269-273, 2020 .
- 43. Xie J, Tong Z, Guan X, et al: Clinical characteristics of patients who died of coronavirus disease 2019 in China. JAMA Netw Open 3:e205619, 2020
- 44. Wallis CJ, Novara G, Marandino L, et al: Risks from deferring treatment for genitourinary cancers: A collaborative review to aid triage and management during the COVID-19 pandemic. Eur Urol 78:29-42, 2020
- 45. Desai A, Sachdeva S, Parekh T, et al: COVID-19 and cancer: Lessons from a pooled meta-analysis. JCO Glob Oncol 6:557-559, 2020
- 46. Montopoli M, Zumerle S, Vettor R, et al: Androgen-deprivation therapies for prostate cancer and risk of infection by SARS-CoV-2: A population-based study (N = 4532). Ann Oncol 10.1016/j.annonc.2020.04.479
- Duga S, Asselta R, Lazzeri M, et al: Impact of anti-androgenic therapies on COVID-19: An observational study in male population from a COVID-19 regional centre of Lombardy (Italy). medRxiv 2020.04.20.20068056, 2020
- 48. Friedman CF, Proverbs-Singh TA, Postow MA: Treatment of the immune-related adverse effects of immune checkpoint inhibitors: A review. JAMA Oncol 2:1346-1353, 2016
- 49. Robilotti EV, Babady NE, Mead PA, et al: Determinants of severity in cancer patients with COVID-19 illness. medRxiv 2020.05.04.20086322, 2020
- 50. Zhou Y, Fu B, Zheng X, et al: Pathogenic T cells and inflammatory monocytes incite inflammatory storm in severe COVID-19 patients. Natl Sci Rev 10.1093/nsr/ nwaa041
- 51. Marron JM, Joffe S, Jagsi R et al: Ethics and resource scarcity: ASCO recommendations for the oncology community during the COVID19 pandemic. J Clin Oncol 38:2201-2205, 2020
- Desai A, Warner J, Kuderer N, et al: Crowdsourcing a crisis response for COVID-19 in oncology. Nat Cancer 10.1038/s43018-020-0065-z [epub ahead of print on April 21, 2020]