Open Access Research

BMJ Open A randomised controlled trial of a facilitated home-based rehabilitation intervention in patients with heart failure with preserved ejection fraction and their caregivers: the REACH-HFpEF **Pilot Study**

> Chim C Lang, ¹ Karen Smith, ^{1,2} Jennifer Wingham, ^{3,4} Victoria Eyre, ⁵ Colin J Greaves, ³ Fiona C Warren, ³ Colin Green, ³ Kate Jolly, ⁶ Russell C Davis, ⁷ Patrick Joseph Doherty, ⁸ Jackie Miles, ⁹ Nicky Britten, ³ Charles Abraham, ³ Robin Van Lingen, ¹⁰ Sally J Singh, ¹¹ Kevin Paul, ¹² Melvyn Hillsdon, ¹³ Susannah Sadler, ³ Christopher Hayward, ¹⁴ Hayes M Dalal, ^{3,4} Rod S Taylor, ³ and on behalf of the REACH-HF investigators.

To cite: Lang CC, Smith K, Wingham J, et al. A randomised controlled trial of a facilitated home-based rehabilitation intervention in patients with heart failure with preserved ejection fraction and their caregivers: the REACH-HFpEF Pilot Study. BMJ Open 2018;8:e019649. doi:10.1136/ bmjopen-2017-019649

Prepublication history and additional material for this paper are available online. To view these files, please visit the journal online (http://dx.doi. org/10.1136/bmjopen-2017-019649).

Received 22 September 2017 Revised 6 February 2018 Accepted 14 March 2018



For numbered affiliations see end of article.

Correspondence to

Professor Chim C Lang; c.c.lang@dundee.ac.uk

ABSTRACT

Introduction Home-based cardiac rehabilitation may overcome suboptimal rates of participation. The overarching aim of this study was to assess the feasibility and acceptability of the novel Rehabilitation EnAblement in CHronic Hear Failure (REACH-HF) rehabilitation intervention for patients with heart failure with preserved ejection fraction (HFpEF) and their caregivers.

Methods and results Patients were randomised 1:1 to REACH-HF intervention plus usual care (intervention group) or usual care alone (control group). REACH-HF is a homebased comprehensive self-management rehabilitation programme that comprises patient and carer manuals with supplementary tools, delivered by trained healthcare facilitators over a 12 week period. Patient outcomes were collected by blinded assessors at baseline, 3 months and 6 months postrandomisation and included healthrelated quality of life (primary) and psychological wellbeing, exercise capacity, physical activity and HF-related hospitalisation (secondary). Outcomes were also collected in caregivers. We enrolled 50 symptomatic patients with HF from Tayside, Scotland with a left ventricular ejection fraction ≥45% (mean age 73.9 years, 54% female, 100% white British) and 21 caregivers. Study retention (90%) and intervention uptake (92%) were excellent. At 6 months, data from 45 patients showed a potential direction of effect in favour of the intervention group, including the primary outcome of Minnesota Living with Heart Failure Questionnaire total score (between-group mean difference -11.5, 95% CI -22.8 to 0.3). A total of 11 (4 intervention, 7 control) patients experienced a hospital admission over the 6 months of follow-up with 4 (control patients) of these admissions being HF-related. Improvements were seen in a number intervention caregivers' mental health and burden compared with control.

Strengths and limitations of this study

- Rehabilitation EnAblement in CHronic Heart Failure (REACH-HF) is the first comprehensive home-based, self-management cardiac rehabilitation intervention for patients with heart failure with preserved ejection fraction (HFpEF) and their caregivers.
- The findings of this pilot study support the feasibility and acceptability of the home-based REACH-HF rehabilitation intervention in patients with HFpEF and their caregivers and indicate that it is feasible to recruit and retain participants in a randomised trial
- Potential favourable impacts of the REACH-HF intervention on caregiver mental health and measures of burden were observed in this pilot study.
- ► This study was not designed or powered to definitively assess the efficacy or safety of the REACH-HF intervention in HFpEF.
- Generalisability of this study's findings is limited, given it was based in a single centre.

Conclusions Our findings support the feasibility and rationale for delivering the REACH-HF facilitated homebased rehabilitation intervention for patients with HFpEF and their caregivers and progression to a full multicentre randomised clinical trial to test its clinical effectiveness and cost-effectiveness.

Trial registration number ISRCTN78539530.

INTRODUCTION

Epidemiological data show that approximately half of those patients with clinical features of heart failure (HF) have preserved ejection fraction (HFpEF). In contrast to HF with reduced ejection fraction (HFrEF), the prevalence of HFpEF is increasing. Importantly, the substantial burden from HFpEF appears to be similar to HFrEF, measured by exercise intolerance, poor health-related quality of life (HRQoL), mortality, increased hospital admissions and higher healthcare costs.³ Although drug and device therapy have helped to improve outcomes in HFrEF, prognosis in HFpEF remains unchanged, with no large-scale randomised trial demonstrating significant treatment benefits that alter the natural course of HFpEF or lower mortality. 4 5 However, systematic reviews and meta-analyses have shown promising evidence for the benefit of exercise-based cardiac rehabilitation (CR) in HFpEF.⁶ ⁷ A recent meta-analysis of eight randomised trials in 317 patients with HFpEF found exercise-based CR significantly improved exercise capacity and HRQoL compared with usual care.⁷ The CR programmes undertaken in these trials were predominantly group-based, supervised and delivered in centre-based settings.

Participation of patients with HF in CR remains suboptimal. ^{8 9} A UK survey found that only 16% of CR centres provided an HF programme; commonly cited reasons for the lack of CR provision were a lack of resources and exclusion from commissioning agreements. ⁹ Two main reasons given by patients for failing to take part in CR are difficulties with regular attendance at their local hospital centre and reluctance to join group-based classes. ⁹

There is increasing recognition of the possibility of alternative delivery models of CR, such as home-based programmes, in order to overcome suboptimal rates of CR uptake seen with HF.¹⁰ ¹¹ Facilitated home-based CR has been shown to provide similar benefits to centre-based CR in terms of clinical and HRQoL outcomes at equivalent cost for those with HF and following myocardial infarction and revascularisation.¹¹ ¹²

The Rehabilitation EnAblement in CHronic Heart Failure (REACH-HF) programme of research was designed to develop and evaluate a home-based comprehensive self-management rehabilitation intervention, including a self-care manual, an exercise programme, and facilitation by health professionals designed to improve self-management and HRQoL in people with HF. ¹³ ¹⁴ In addition to REACH-HF, the intervention includes a 'Family and Friends Resource' designed to support caregivers.

The overarching aim of this study was to assess the feasibility of undertaking a definitive randomised trial to assess the clinical effectiveness and cost-effectiveness of the REACH-HF intervention in patients with HFpEF and their caregivers. Specific objectives of the study were to: (1) Assess the acceptability of the study design and procedures to participants (patients and caregivers). (2) Assess feasibility and experience of the delivery of intervention for participants and healthcare professional facilitators. (3) Identify barriers to participation in the intervention and study procedures. (4) Inform a definitive study sample size. (5) Assess methods for the collection of data including resource use and costs. (6) Assess the fidelity of

the delivery of the REACH-HF intervention by healthcare professional facilitators.

METHODS

The study design and methods have been described in the published study protocol. ¹⁴ The study is reported in accordance with the Consolidated Standards of Reporting Trials (CONSORT) extension for pilot trials. ¹⁵

Design

The REACH-HFpEF pilot study was a single-centre (Tayside, Scotland) two-group randomised controlled trial with parallel mixed-methods feasibility evaluation and assessment of costs. Participants were individually randomised in a 1:1 ratio to the REACH-HF intervention plus usual care (intervention group) or usual care alone (control group). Given the nature of the REACH-HF intervention, it was not possible to blind participants or those involved in the provision of care. However, the statistician (FCW) undertaking the data analysis was blinded to treatment allocation and we also blinded researchers undertaking collection of outcome data to minimise potential bias. We assessed the fidelity of blinding by asking outcome assessors at each follow-up visit to guess patient group allocation. Unblinding of groups did not take place until after data analysis and the blinded results had been presented to the Trial Management Group and interpretation of results was agreed.

Study population

The study population included patients and their caregivers. Participating patients were aged 18 years or older and had a confirmed diagnosis of HFpEF on echocardiography, radionuclide ventriculography or angiography (ie, left ventricular ejection fraction ≥45% within the last 6 months prior to randomisation). Patients who had undertaken CR within 6 months prior to enrolment were excluded, as were patients with a contraindication to exercise testing or exercise training (with consideration of adapted European Society of Cardiology guidelines for HF). ^{14 16} Participating caregivers were aged 18 years or older and provided unpaid support to participating. Patients who did not have an identified caregiver were able to participate, as were those whose caregiver was not willing to participate in the study.

Intervention

The REACH-HF intervention is described in detail elsewhere. ¹⁷ In summary, REACH-HF is a comprehensive self-management programme informed by evidence, theory and service user perspective. It comprises the 'Heart Failure Manual' (REACH-HF manual), relaxation compact disc (CD), chair-based exercise digital versatile disc (DVD), a 'Progress Tracker' tool for patients and a 'Family and Friends Resource' for caregivers. Participating patients and caregivers worked through the REACH-HF manual over a 12-week period with facilitation

by two trained cardiac nurses. The facilitators provided support as needed of which at least one was face to face and two were by telephone contacts. The REACH-HF manual incorporates five core informative and interactive elements covering a wide range of topics relating to living with/adapting to living with HF, and includes:

- 1. A progressive exercise training programme, tailored according to initial fitness assessments, delivered as a walking programme or a chair-based exercise DVD, or a combination of the two (as selected by the patient).
- 2. Managing stress/breathlessness/anxiety.
- 3. HF symptom monitoring.
- 4. Taking medication.
- 5. Understanding HF (and why self-management helps). The REACH-HF manual was designed for patients with HFrEF (in terms of coverage of medication and explanations of condition). There was limited evidence to guide the development of the REACH-HF manual for patients with HFpEF. Thus it was adapted for this pilot study to allow evaluation in patients with HFpEF. The majority of the self-management advice in all other sections of the REACH-HF manual is relevant to all patients with HF and corresponds to national HF guidelines. ¹⁸ ¹⁹ The core priorities for caregiver elements of the intervention were:
- 1. To facilitate improvement in patient HRQoL by helping them to achieve the core priorities for change.
- 2. To improve HRQoL for caregivers by acting to maintain their own health and well-being.

Usual care

Both intervention and control group patients received usual medical management for HF according to current guidelines. ¹⁸ ¹⁹

Outcome measures and follow-up

We collected the following pilot study outcomes: recruitment rate for participants (patients and caregivers) across the various recruitment pathways; attrition and loss to follow-up; completeness of participant outcome measures at follow-up; fidelity of the REACH-HF manual delivery by intervention facilitators (sample of patient-facilitator contacts for a sample of six patients were audio recorded and independently reviewed using a 13-item checklist (developed by CJG and JW) by two researchers (KS and Karen Coyle)); acceptability of the intervention (via face-to-face semistructured interviews with a purposive sample of 15 patients, 7 caregivers and both facilitators at the end of the intervention delivery period); and acceptability of study participation to participants (via interviews and questionnaires).

The following participant outcomes proposed for a future definitive trial were collected at baseline (prerandomisation) and follow-up at 4 months and 6 months postrandomisation:

Patients: disease-specific HRQoL (Minnesota Living with Heart Failure Questionnaire (MLHFQ) (primary outcome)²⁰ and Heart Related Quality of Life (HeartQoL) Questionnaire);²¹ clinical events (all-cause

mortality, hospital admission related to HF and not related to HF (relatedness was independently adjudicated by a panel of three cardiologists)); exercise capacity (incremental shuttle walking test (ISWT));²² physical activity level (GeneActive accelerometry over a 7-day period);²³ psychological well-being (Hospital Anxiety and Depression Scale Questionnaire, HADS);²⁴ generic HRQoL (EQ-5D-5L questionnaire);²⁵ Self-care of HF Index Questionnaire (SCHFI);²⁶ healthcare utilisation (primary and secondary care contacts, social care contacts and relevant medication usage, reported by patient participants); and safety outcomes (serious adverse events).

Caregivers: Caregiver Burden Questionnaire for HF (CBQ-HF);²⁷ Caregiver Contribution to SCHFI Questionnaire (CC-SCHFI);²⁶ Family Caregiver Quality of Life Scale Questionnaire;²⁸ Generic HRQoL (EQ-5D-5L);²⁵ and psychological well-being (HADS).²⁴

Data analysis

Our planned recruitment target of 50 patients allowed us to achieve the feasibility aims and objectives of this study, that is, an estimate of attrition, estimates of the SD of the primary and secondary outcomes to inform power for a future definitive trial, and sufficient numbers for qualitative interviews.

We report the mean and SD (or relevant summary statistics) for both groups for all patient and caregiver outcomes at each follow-up point and the mean (and 95% CIs) for the between-group difference in outcomes at 6-month follow-up using linear regression models adjusting for baseline outcome. Given the pilot nature of this trial, we do not report p values for the comparison of outcomes between groups. All analyses are based on the intention-to-treat principle (patients are analysed according to their original random allocation) using observed data only.

Data on patient resource use related to health and social care were collected using a standardised resource use questionnaire at baseline (for previous 6 months) and at 4-month and 6-month follow-ups. Unit costs per item of resource use were obtained from published estimates and where necessary inflated to 2016 prices using the Healthcare and Community Health Services index (see online supplementary eTable 1).²⁹ These unit costs were then applied to the resource use reported at patient level to estimate the delivery costs associated with the REACH-HF manual, and the total costs associated with health and social care at baseline and over the 6-month follow-up. As with clinical outcome, costs are presented descriptively. EQ-5D-3L utilities were obtained using existing crosswalk values from EQ-5D-5L.³⁰ All outcomes and costs analyses were conducted using Stata (V.14.2; StataCorp, College Station, Texas, USA). Patient, caregiver and facilitator interviews were transcribed verbatim and analysed using thematic analysis and will be fully reported elsewhere.³¹

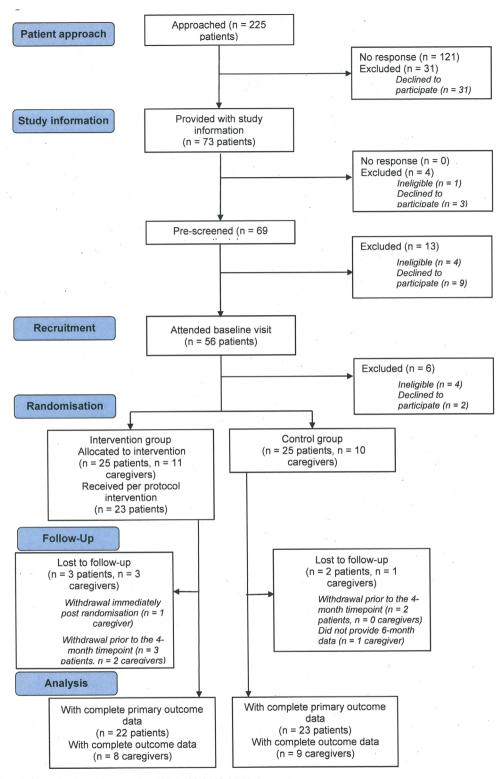


Figure 1 Consolidated Standards of Reporting Trials (CONSORT) flow chart.

RESULTS

Recruitment and retention of patients and caregivers and acceptability of trial design

Study enrolment, allocation and follow-up of study participants are summarised in the CONSORT flow diagram shown in figure 1. Between April 2015 and June 2016, 225 potential patients were approached and 50 were randomised (intervention group 25; control

group 25) that is, 22% (95% CI 17% to 28%) of patients approached. The original forecast was a recruitment rate of five patients per month. However, the actual recruitment rate during the trial was 4.5 patients per month, resulting in a 1-month extension to the period of recruitment. A caregiver was recruited in connection with 21 (42%) patient participants (intervention group 11; control group 10).

5 (20)

22 (88)

3 (12)



 Table 1
 Baseline demographic characteristics

	Intervention	Control n=25
	n=25 mean (SD) or n (%)	mean (SD) or n (%)
Gender: male	9 (36)	14 (56)
Age (years)	71.8 (9.9)	76.0 (6.6)
BMI (kg ² /m)	32.1 (6.3)	32.2 (5.3)
Ethnic group: white	25 (100)	25 (100)
Relationship status:		
Single	4 (16)	2 (8)
Married	14 (56)	8 (32)
Divorced/civil	1 (4)	3 (12)
Partnership dissolved/widowed	6 (24)	12 (48)
Domestic residence:		
Live alone	9 (36)	14 (56)
Spouse/partner only	14 (56)	8 (32)
Spouse/partner and child >	0 (0)	2 (8)
18 years other adult family members only	2 (8)	1 (4)
Smoking status		
Never smoked	2 (8)	2 (8)
Ex-smoker	15 (60)	14 (56)
Current smoker	8 (32)	9 (36)
NYHA status		
Class I	1 (4)	1 (4)
Class II	15 (60)	16 (64)
Class III	9 (36)	8 (32)
Class IV	0 (0)	0 (0)
Cause of heart failure*		
Ischaemic	8 (32)	16 (64)
Non-ischaemic	16 (64)	8 (32)
Unknown	1 (4)	1 (4)
Number of comorbidities		
0	7 (28)	12 (48)
1	15 (60)	6 (24)
2	3 (12)	4 (16)
3	0	2 (8)
4	0	1 (4)
Previous myocardial infarction	4 (16)	5 (20)
Previous atrial fibrillation/atrial flutter	6 (24)	13 (52)
Hypertension	18 (72)	14 (56)
Diabetes mellitus	9 (36)	6 (24)
Chronic renal impairment	3 (13)	10 (40)
Time since diagnosis of heart failure	,	
<1	6 (24)	4 (16)
1 to 2	7 (28)	7 (28)
>2	12 (48)	15 (60)
Medication		
β-blocker	18 (72)	13 (52)

Continued

Table 1 Continued

(A) Patient characteristics

()		
	Intervention n=25 mean (SD) or n (%)	Control n=25 mean (SD) or n (%)
Angiotensin 2 receptor antagonist	7 (28)	7 (28)
ACE inhibitor	11 (44)	14 (56)
Main activity:		
In employment or self- employment	0 (0)	1 (4)
Retired	22 (88)	24 (96)
Unemployed	2 (8)	0 (0)
Other	1 (4)	0 (0)
Education		
Postschool	7 (28)	7 (28)

5 (20)

23 (92)

2 (8)

(B)	Caronivor	characteristics

Degree

Pro-BNP levels ≤2000 pg/mL

>2000 pg/mL

(b) Caregiver characteristics		
	Intervention n=11† mean (SD) or n (%)	Control n=10 mean (SD) or n (%)
Gender: male	3 (30)	2 (20)
Age (years)	59.3 (14.0)	64.8 (11.6)
Relationship to patient		
Partner	4 (40)	6 (60)
Son/daughter	3 (30)	4 (40)
Sibling	2 (20)	0 (0)
Friend	1 (10)	0 (0)

^{*}Cause of HF determined by principal investigator.

At the 6-month follow-up, 5 out 50 (10%, 95% CI 3% to 22%) patients were lost to follow-up. Seventeen out of the 21 recruited caregivers provided follow-up data at 6 months.

Patients and caregivers rated a high level of satisfaction with their participation in the trial (see online supplementary eTable 2).

Baseline characteristics of patients and caregivers

There was evidence of imbalance between intervention and control group patients in terms of their baseline demographic characteristics (see table 1). Compared with the control group, the intervention group included a higher proportion of women, and lower proportions of patients with an ischaemic diagnosis, with atrial flutter/atrial fibrillation, and with chronic renal failure; also, the intervention group had a younger mean age. Caregivers were typically the partner or children of patients, were of a younger mean age than participating patients and predominantly female.

[†]One caregiver withdrew shortly after randomisation and did not provide baseline data.

BNP, B-tyep Natriuretic Peptide; NYHA, New York Heart Association.



Table 2 Rehabilitation EnAblement in CHronic Heart Failure (REACH-HF) intervention delivery: healthcare resource use and costs

	Number of patient contacts, mean (SD)	Duration of patient contacts' contact (min), mean (SD)	Duration of facilitator non- contact planning (min), mean (SD)	Duration of facilitator travel (min), mean (SD)
Face-to-face contacts/patient	5.1 (1.5)	60.6 (29.6)	17.2 (24.4)	40.2 (37.4)
Telephone contacts/patient	1.1 (1.3)	7.7 (4.0)	8.0 (9.5)	
Total contacts/patient	6.2 (1.6)			
Total time, face-to-face contacts		308.9 (123.3)		
Total time, telephone contacts		8.8 (10.3)		
Total facilitator planning/non-contact time, face-to-face, minutes		87.4 (55.8)		
Total facilitator planning/non-contact time, telephone, minutes		9.1 (12.6)		
Overall total time input, time		414.2 (145.4)		
		Cost per patient*, mean (SD)		
Estimated total HF facilitator cost		£303.64 (£106.59)		
Other resource use/costs				
Consumables (1 × manual)		£25.00		
DVDs (x2, at £7.50 each)		£15.00		
Distribution of HF facilitator training costs, per participant †		£18.97		
Estimated total delivery cost of the REACH-HF intervention		£362.61		

*Unit costs—staff: Staff grade equivalent to 'Community Nurse' (includes district nursing sister, district nurse) and Nurse Specialist (community), from Curtis and Burns, Unit Costs of Health and Social Care 2016, p141-142. Based on Agenda for Change band 6 (staff salary at £32114 per annum). Estimated cost per hour = £44 (Curtis and Burns, 2016); Includes salary, salary on costs, overheads (management costs and non-staff costs (including travel/transport)), capital overheads, and excludes costs for qualifications.

†Training cost per REACH-HF facilitator, specific to delivery of the REACH-HF intervention, are estimated at £1897 (involving 3 days, that is,

Training cost per REACH-HF facilitator, specific to delivery of the REACH-HF intervention, are estimated at £1897 (involving 3 days, that is, 24 hours training at £44/hour; costs for trainer/s per trainee at £366, assuming eight trainees per 3-day course, and trainers at Agenda for Change, Band 8a, £61/hour (Curtis and Burns, 2016); cost for REACH-HF facilitator manual at £400 each; plus estimate of consumables for training sessions). These costs are distributed across the first 100 participants/patients receiving the intervention, resulting in an estimate of £18.97 per participant.

Completion of outcome measures by patients and caregivers and fidelity of blinding by outcome assessors

We collected data from 45/50 patients (90%, 95% CI 78% to 97%) at the 6-month follow-up on MLHFQ, our proposed primary outcome. Levels of completion of patient secondary outcomes and caregiver outcomes were consistently high ($\geq 76\%$ of participants for all outcomes). The one exception was ISWT, which had notably lower level of completion (35 (78%) patients at the 4-month follow-up and 33 (73%) patients at the 6-month follow-up).

Outcome assessors correctly guessed patient group allocation in 22% of cases (10/45) at 4 months and 20% of cases (19/45) at 6 months, indicating that blinding was likely to have been maintained.

Acceptability of patients, carers and facilitators of the REACH-HF intervention and fidelity of intervention delivery by facilitators

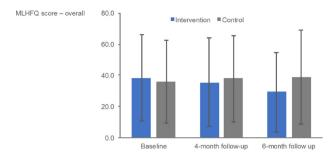
Qualitative interviews and observations of the patients' and caregivers' interactions with the facilitator

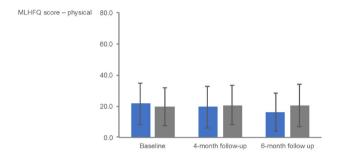
indicated high levels of satisfaction, acceptability and the feasibility of delivering the REACH-HF intervention in patients with HFpEF (see online supplementary eTable 3). One of the most highly valued elements of REACH-HF by participants was the role of the facilitator, who was seen to act as an educator, a source of emotional support and reassurance as well as a motivator and enabler.

Of the six patients selected for inclusion, a total of ~45 hours of patient-facilitator interaction was used for analysis. Fidelity scoring indicated adequate delivery (defined as a score of 3 or more) for most aspects of the intervention by the two facilitators (see online supplementary eTable 4). Of the six patients selected for inclusion, a total of ~45 hours of patient-facilitator interaction was used for analysis. Mean score for items 9 (addressing emotional consequences of being a caregiver) and 11 (caregiver health and well-being) was less than 3.

Table 3 Patient outcomes at baseline and follow-up	dn-wollo						
,	Baseline		Four-month follow-up	dn-wc	Six-month follow-up	dn-w	
	Intervention mean (SD), N	Control mean (SD), N	Intervention mean (SD), N	Control, mean (SD), N	Intervention mean (SD), N	Control mean (SD,) N	Mean between- group difference* (95% CI)
Primary outcome							
MLHFQ, Overall	38.2 (27.6), 25	36.0 (26.5), 25	35.5 (28.3), 22	37.8 (27.9), 23	29.2 (25.8), 22	38.7 (30.1), 23	-11.5 (-22.8 to 0.3)
MLHFQ, Physical	21.6 (13.4), 25	19.8 (12.4), 25	19.4 (13.5), 22	20.7 (12.8), 23	16.2 (12.3), 21	20.3 (13.6), 23	-4.7 (-10.1 to 0.8)
MLHFQ, Emotional	7.8 (9.1), 25	7.8 (8.4), 25	8.0 (8.5), 22	9.1 (8.6), 23	6.8 (8.1), 21	9.0 (8.5), 23	-2.7 (-6.0 to 0.6)
Secondary outcomes							
HADS, Anxiety	5.6 (4.8), 25	6.1 (4.9), 25	5.7 (4.8), 22	6.4 (5.4), 23	5.5 (5.1), 21	6.0 (5.1), 23	-0.2 (-2.6 to 2.1)
HADS, Depression	6.2 (4.2), 25	5.6 (4.1), 25	5.6 (4.4), 22	6.6 (4.5), 23	5.4 (4.3), 21	6.9 (5.2), 23	-1.5 (-3.4 to 0.3)
Heart-QoL, Global	1.4 (0.8), 25	1.6 (0.9), 25	1.5 (1.0), 22	1.4 (1.0), 23	1.8 (0.8), 21	1.4 (1.1), 23	0.5 (0.0 to 0.9)
Heart-QoL, Physical	1.2 (0.8), 25	1.4 (1.0), 25	1.3 (1.0), 22	1.3 (1.0), 23	1.6 (0.8), 21	1.3 (1.1), 23	0.5 (0.0 to 1.0)
Heart-QoL, Emotional	2.0 (1.0), 25	2.0 (1.0), 25	2.0 (1.0), 22	1.9 (1.0), 23	2.2 (1.0), 21	1.8 (1.1), 23	0.3 (-0.1 to 0.8)
EQ-5D-3L, Index Score	0.57 (0.29), 25	0.58 (0.31), 24	0.60 (0.28), 22	0.52 (0.34), 23	0.65 (0.31), 21	0.55 (0.29), 23	0.11 (-0.04 to 0.26)
SCHFI, Maintenance	51.9 (13.9), 25	45.3 (16.5), 25	68.9 (14.9), 22	49.6 (14.4), 23	64.2 (12.8), 21	48.9 (14.3), 23	9.9 (2.5 to 17.3)
SCHFI, Management	37.6 (20.7), 23	37.8 (18.4), 18	48.9 (26.5), 19	32.6 (19.2), 17	45.0 (2.7), 14	37.6 (23.5) 15	8.0 (-8.9 to 25.0)
SCHFI, Confidence	60.4 (25.5), 25	56.9 (23.0), 25	65.2 (18.7), 22	49.5 (24.9), 23	62.1 (20.0), 21	53.4 (26.1), 23	6.6 (-6.7 to 19.9)
ISWT (metres)	183.6 (174.2), 25	157.6 (117.8), 23	218.9 (185.5), 18	178.2 (115.0), 17	224.7 (161.4), 17	183.8 (98.1), 16	-2.1 (-39.4 to 35.2)
Accelerometry, number of days/week with at least 10 minutes/day activity>100 mg	5.8 (2.3), 25	5.9 (2.0), 25	5.6 (2.4), 21	5.7 (1.9), 21	4.9 (2.7), 19	6.0 (2.1), 20	-0.4 (-1.3 to 0.5)
Accelerometry, average time/day at ≤20 mg (mins)	1126 (98), 25	1090 (112), 25	1115 (110), 21	1103 (124), 21	1136 (101), 19	1098 (114), 20	-10 (-49 to 28)
Accelerometry, average time/day at 21 mg to 40 mg (mins)	128 (33), 25	152 (39), 25	140 (38), 21	143 (36), 21	134 (37), 19	148 (41), 20	12 (-4 to 29)
Accelerometry, average time/day at 41 mg to 60 mg (mins)	77 (27), 25	87 (29), 25	79 (29), 21	84 (33), 21	75 (25), 19	85 (27), 20	1 (-10 to 12)
Accelerometry, average time/day at 61 mg to 80 mg (mins)	45 (20), 25	47 (20), 25	45 (23), 21	45 (21), 21	40 (20), 19	45 (19), 20	-1 (-9 to 6)
Accelerometry, average time/day at 81 mg to 100 mg (mins)	25 (14), 25	25 (15), 25	25 (15), 21	25 (17), 21	22 (15), 19	25 (15), 20	-1 (-6 to 4)
Accelerometry, average time/day at>100 mg (mins)	39 (30), 25	40 (48), 25	36 (31), 21	39 (52), 21	32 (30), 19	39 (48), 20	-2 (-9 to 5)

*Mean between-group differences (intervention minus control) adjusted for baseline values.
HADS, Hospital Anxiety and Depression Scale; Heart-Qol, heart-related quality of life; ISWT, incremental shuttle walking test; MLHFQ, Minnesota Living with Heart Failure Questionnaire; SCHFI, Self-care of Heart Failure Index.





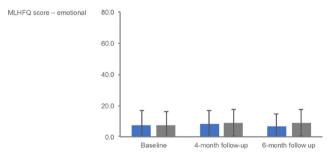


Figure 2 Minnesota Living With Heart failure Questionnaire (MLHFQ) outcomes at baseline and at 4-month and 6-month follow-ups.

Patient adherence to the REACH-HF intervention

Twenty-three of the 25 (92%) intervention patients met our minimum adherence criteria of attendance, that is, attendance at the first face-to-face meeting with the facilitator and at least two further facilitator contacts (either face-to-face or telephone). In these patients, the mean number of facilitator contacts was 6.2 (SD 1.6), the majority of which was face-to-face contacts (mean 5.1; SD 1.5) and the remainder was telephone contacts (mean 1.1, SD 1.3) (see table 2).

PARTICIPANT OUTCOMES Patients

Patient outcome results at baseline, and 3-month and 6-month follow-ups, and between-group differences at the 6-month follow-up are shown in table 3 (see online supplementary eTable 5 for baseline follow-up within group changes). At 6 months, a number of patient outcomes potential direction of effect in favour of intervention, including Minnesota Living With Heart Failure Questionnaire (MLWHFQ) total score (figure 2)

(between-group mean difference: -11.5, 95% CI -22.8 to 0.3), HeartQoL Global Score (0.5, 95% CI 0.0 to 0.9), EQ-5D-3L Utility Index (0.11, 95% CI -0.04 to 0.26), HADS Depression Score (-1.5, 95% CI -3.4 to 0.3) and SCHFI Maintenance Score (9.5, 95% CI 2.5 to 17.3). The directions of possible intervention effects were less clear for the outcomes of ISWT and level of physical activity.

At the 6-month follow-up, 11 (4 intervention, 7 control) patients experienced a hospital admission with 4 (all control) of these admissions being HF-related. All these serious adverse events were considered to be unrelated to the study processes or to the REACH-HF intervention. One control patient died related to HF shortly after the 6-month follow-up.

Caregivers

Caregiver outcome results at baseline and 3-month and 6-month follow-ups are shown in table 4 (see online supplementary eTable 6 for within-group results). There were indications of a favourable intervention effect for some outcomes including HADS and CBQ-HF emotional and CC-SCHFI maintenance domain scores.

Healthcare utilisation and intervention costs

The average cost of the REACH-HF intervention per patient was estimated to be £362.61. The intervention cost breakdown is provided in table 2. The wider healthcare and societal utilisation and costs for intervention and control groups are summarised in online supplementary eTable 7.

DISCUSSION

The findings of this pilot study support the feasibility and acceptability of the home-based REACH-HF rehabilitation intervention in patients with HFpEF and their caregivers, and indicate that it is feasible to recruit and retain participants in a randomised trial of 6 months follow-up. The intervention was well received by patients, caregivers and healthcare facilitators and intervention adherence was good. At follow-up, compared with controls, a number of patient outcomes showed a potential direction of effect in favour of the intervention group, including our proposed primary outcome of disease-specific HRQoL, MLWHFQ. We also saw potentially favourable impacts of the REACH-HF intervention on caregiver mental health and measures of burden.

The promising results of this study support the emerging evidence of the impact of exercise-based CR interventions in HFpEF.^{6 7} A recent meta-analysis of randomised trials (ranging in sample size from 25 to 198 patients) suggest improvements in exercise capacity and HRQoL following intervention compared with control.⁷ However, these previous studies have predominantly been supervised and delivered in centre-based settings. Participation in centre-based CR has been suboptimal, with national practice surveys indicating that fewer than 20% of eligible patients with HF may be receiving exercise-based CR.⁸ Therefore,

Table 4 Caregiver outcomes at baseline and follow-up	s at baseline and follo	dn-wc					
	Baseline		Four-month follow-up	dn-wc	Six-month follow-up	dn-w	
	Intervention mean (SD), N	Control, mean (SD), N	Intervention, mean (SD), N	Control, mean (SD), N	Intervention, mean (SD), N	Control, mean (SD), N	Mean between- group difference* (95% CI)
HADS, Anxiety	8.6 (5.4), 10	6.2 (5.5), 10	7.1 (7.0), 8	6.8 (3.0), 10	6.3 (6.2), 8	7.6 (4.7), 9	-3.4 (-6.6 to 0.2)
HADS, Depression	4.0 (4.0), 10	4.7 (4.3), 10	3.9 (3.2), 8	5.4 (3.8), 10	2.9 (3.4), 8	5.9 (3.4), 9	-2.3 (-5.1 to -0.5)
FAMQOL, Overall	61.4 (10.5), 10	56.9 (12.0), 10	60.0 (10.2), 8	54.3 (12.6), 10	56.8 (8.6), 8	54.0 (8.7), 9	-1.1 (-7.9 to 5.6)
FAMQOL, Physical	17.0 (2.6), 10	14.9 (3.3), 10	15.9 (2.9) 8	14.9 (3.1), 10	15.8 (1.8), 8	15.0 (2.2), 9	-1.2 (-2.7 to 0.3)
FAMQOL, Psychological	13.9 (5.3), 10	13.5 (5.2), 10	13.3 (4.5), 8	12.0 (4.2), 10	12.8 (5.0), 8	12.1 (3.6), 9	0.3 (-2.7 to 3.3)
FAMQOL, Social	16.6 (2.8), 10	15.8 (4.7), 10	16.3 (2.4), 8	14.8 (3.6), 10	15.6 (0.9), 8	14.8 (2.5), 9	0.0 (-1.6 to 1.5)
EQ-5D-3L, utility score	0.78 (0.19), 10	0.74 (0.28), 10	0.81 (0.10), 8	0.75 (0.17), 10	0.77 (0.18), 8	0.67 (0.35), 9	0.07 (-0.08 to 0.22)
CBQ-HF, Physical	4.5 (5.9), 10	3.7 (4.7), 10	2.0 (4.1), 8	6.3 (6.0), 10	4.4 (7.3) 8	5.2 (5.8), 9	-1.5 (-4.1 to 1.1)
CBQ-HF, Emotional	17.4 (13.8), 10	18.8 (13.0), 10	15.1 (13.3), 8	20.3 (12.0), 10	15.4 (16.0, 8	22.3 (13.1), 9	-5.1 (-12.5 to 2.3)
CBQ-HF, Social life	0.7 (1.2), 10	1.6 (2.0), 10	0.4 (0.7), 8	1.8 (2.1), 10	0.6 (1.1), 8	2.2 (2.5), 9	-0.8 (-2.6 to 1.1)
CBQ-HF, Lifestyle	1.9 (2.3), 10	4.3 (3.2), 10	2.5 (3.1), 8	4.4 (3.3), 10	2.4 (3.2), 8	6.0 (4.5), 9	-1.4 (-4.7 to 1.9)
CC-SCHFI, Maintenance	22.0 (11.0), 10	30.3 (15.7), 10	34.2 (25.1), 8	31.7 (14.6), 10	36.3 (23.5), 8	40.7 (17.9), 9	1.5 (-19.1 to 22.2)
CC-SCHFI, Management	29.0 (21.6), 10	35.6 (14.7), 8	39.3 (28.2), 7	35.0 (18.5), 7	45.0 (13.2), 3	35.0 (19.1), 8	7.4 (-21.4 to 36.2)
CC-SCHFI, Confidence	33.9 (15.6), 10	29.6 (19.8), 10	35.4 (17.6), 8	20.0 (17.2), 10	38.2 (16.4), 8	33.3 (20.6), 9	2.6 (-16.0 to 21.2)

*Mean between-group differences (intervention minus control) adjusted for baseline values.

CBQ-HF, Caregiver Burden Questionnaire for Heart Failure; CC-SCHFI, Caregiver Contribution to SCHFI Questionnaire; FAMQOL, Family Caregiver Quality of Life Scale Questionnaire; HADS, Hospital Anxiety and Depression Scale; SCHFI, Self-care of Heart Failure Index

there is increasing interest in home-based programmes that have the potential to overcome these suboptimal rates of CR participation seen with HF.¹⁰ ¹¹ To our knowledge, REACH-HF is the first comprehensive self-management CR intervention for patients with HFpEF and their caregivers that is home-based, with facilitation by health-care professionals and whose development is informed by evidence, theory and input from service users—patients and clinicians.

The mechanism by which CR improves HRQoL in HFpEF remains unclear.³² While exercise training has been shown to improve cardiac (systolic and diastolic) function in patients with HFrEF, studies have failed to show such consistent benefits in HFpEF.^{6 7} Instead exercise training may improve exercise tolerance in HFpEF through peripheral mechanisms leading to an improved oxygen extraction in the active skeletal muscles.³³ Such improvements are likely to improve patient physical capacity and hence the physical component of HRQoL. Poor mental health, including depression in patients with HF is common and may be under-recognised and undertreated in cardiac populations such as HFpEF. This is supported by the baseline HADS Scores in this study indicating mild to moderate symptoms of depression and anxiety in a proportion of patients (and caregivers). A recent Cochrane review has shown comprehensive CR, including elements of stress management and exercise training, can have significant positive effects in terms in reductions in depression and anxiety of myocardial infarction and postrevascularisation populations.³⁴ The observed trend towards a reduction in depression and anxiety scores with the REACH-HF intervention points towards a possible basis of improvement in the mental component of HROoL.

This study has a number of limitations. First, the study was not designed or powered to definitively assess the efficacy or safety of the REACH-HF intervention in HFpEF. Second, generalisability of this study's findings is limited, given it was based in a single centre. Thirdly, there was evidence of imbalances between intervention and control groups in their demographic characteristics and outcome scores at baseline. Fourthly, patient and clinician blinding was not possible in this study because of the nature of the intervention, although we did demonstrate that it was possible to blind outcome assessors to group allocation. Finally, the open label design of the study may have resulted in improvements in patient-reported outcomes in intervention participants as the result of placebo effects. However, we would note there was some evidence of fewer clinical events in the intervention group at 6 months. Given these limitations and the pilot nature of this trial, our findings should therefore be considered preliminary, and encouraging trends require confirmation in a larger, adequately powered clinical trial.

Implications for planning a future trial

Based on the Minnesota Living With Heart Failure Questionnaire (MLWHFQ) total score as the primary outcome, a full trial comparing the REACH-HF plus usual care versus usual care alone would require recruitment of 210 patients with HFpEF per group. This estimate is based on detecting a minimum clinically important difference on the MLWHFQ of 5 points, 20 a SD of 25 points (as seen in this pilot trial, see table 1), a within-patient correlation of 0.8 (between baseline and the 6-month follow-up calculated from data from this pilot) and an assumed attrition rate of 10% (as seen in this pilot trial, see figure 1), at 90% power and 5% α level.

Two issues raised in this pilot that deserve consideration for a full trial include the choice of exercise test and the assessment of patient adherence to the REACH-HF intervention. In interviews, a number of patients in this study expressed the opinion that they found undertaking the ISWT an unpleasant experience; 12 of 45 (27%) patients were not able to undertake ISWT at the 6-month follow-up. This loss to follow-up my have resulted in bias in our assessment of exercise capacity over time and in our comparison of groups. Assessing and ensuring adequate levels of intervention adherence is a challenge in self-directed home-based interventions, such as REACH-HF.¹¹ Levels of patient attendance at face-to-face or telephone contacts with healthcare facilitators indicated good levels of intervention adherence. Patients were also asked to document changes in their health behaviours in a 'Patient Tracker' diary over the duration of the study. We need to examine if these diaries support our conclusion of good intervention adherence seen from facilitator contacts. It will be important to revisit these two issues in the design and planning of a future full trial.

In summary, the findings from this pilot study indicate that the REACH-HF home-based comprehensive self-management CR intervention facilitated by health-care professionals is feasible, acceptable and suggests promising effects on patients with HFpEF and caregiver outcomes. This pilot study will help inform the funding application for a fully powered multicentre randomised trial to assess the clinical effectiveness and cost-effectiveness of the novel REACH-HF intervention in patients with HFpEF and their caregivers.

PERSPECTIVES

Competency in medical knowledge

The present findings support that patients with HFpEF have a substantial burden with exercise intolerance and a poor HRQoL.

Author affiliations

¹School of Medicine, University of Dundee, Ninewells Hospital and Medical School, Dundee, UK

²School of Nursing and Health Sciences, University of Dundee, Dundee, UK

³Institute of Health Research, University of Exeter Medical School, Exeter, UK

⁴Research, Development and Innovation, Royal Cornwall Hospitals NHS Trust, Truro,

⁵Re-Cognition Health, Plymouth, UK



⁶Institute for Applied Health Research, University of Birmingham, Birmingham, UK ⁷Cardiology Department, Sandwell and West Birmingham Hospitals NHS Trust, Birmingham, UK

⁸Department of Health Sciences, University of York, York, UK

⁹Research and Development, Anuerin Bevan University Health Board, St Woolos Hospital, Newport, UK

¹⁰Cardiology Department, Royal Cornwall Hospitals NHS Trust, Truro, UK

¹¹Centre for Exercise and Rehabilitation Science, University Hospitals of Leicester NHS Trust. Glenfield Hospital, Leicester, UK

¹²REACH-HF Patient and Public Involvement Group, c/o Research, Development & Innovation, Royal Cornwall Hospitals NHS Trust, Truro, UK

¹³Sport and Health Sciences, University of Exeter, Exeter, UK

¹⁴Peninsula Clinical Trials Unit, University of Plymouth, Plymouth, UK

Acknowledgements The authors thank the research nurses (Lynn Rutherford and Fatima Baig) intervention facilitators (Anona Cranston and Gillian Smith) and patients and their caregivers in Dundee and Tayside who participated in this study. The authors also thank the data team at Peninsula Clinical Trials Unit (University of Plymouth, UK), Lisa Price (University of Exeter, UK) who assisted with the analysis of accelerometry data, Karen Coyle (University of Dundee) who assisted with qualitative interviews and intervention fidelity checking, and Louise Taylor and her team at the Heart Manual Office Heart Office (Astley Ainslie Hospital, Edinburgh) for their assistance with the preparation and development of the REACH-HF intervention.

Contributors The REACH-HFpEF pilot trial was designed by CCL, KS, HMD, RST, JW, KJ, RCD, PJD, JM, RVL, SJS, CA, NB, CJG, CG, KP, MH, SS and CH. KJ, RST, RCD and HMD developed the original idea for REACH-HFpEF. FCW and CG analysed the data. VE and CH were responsible for study and data collection management. CCL undertook the first draft of the manuscript that was then edited by JW, FCW, RST and HMD. All authors were involved in critical evaluation and revision of the manuscript and have given final approval of the manuscript accepting responsibility for all aspects.

Funding This paper presents independent research funded by the National Institute for Health Research (NIHR) under its Programme Grants for Applied Research Programme (Grant Reference Number RP-PG-1210-12004). NB, CA, CJG and RST are also supported by the National Institute for Health Research (NIHR) Collaboration for Leadership in Applied Health Research and Care (CLAHRC) South West Peninsula at the Royal Devon and Exeter NHS Foundation Trust; KJ by CLAHRC West Midlands and SS by CLAHRC East-Midlands.

Disclaimer The views expressed are those of the authors and not necessarily those of the NHS, the NIHR or the Department of Health.

Competing interests RST is the lead for the ongoing portfolio of Cochrane reviews of cardiac rehabilitation. RST and HMD are named Scientific Advisors for the ongoing National Institute of Health and Care Excellence (NICE) updated clinical guidelines for the management heart failure (CG108). HMD is an ordinary member of the British Association for Cardiovascular Prevention and Rehabilitation (BACPR) council. All other coauthors declare no conflict of interest.

Patient consent Obtained.

Ethics approval Scotland A Research Ethics Committee (ISRCTN57596739).

Provenance and peer review Not commissioned; externally peer reviewed.

Data sharing statement The authors confirm that all data underlying the findings are fully available without restriction. The authors have made the clinical and economic data set available through the University of Exeter's Institutional Repository, Open Research Exeter (see https://ore.exeter.ac.uk). Access to these data is permitted but controlled through requests made via the repository to the chief investigator (Professor Taylor: r.s.taylor @exeter.ac.uk). Although use is permitted, this will be on the basis that the source of the data is acknowledged (including the funder) and it includes reference to the data set 'handle'.

Open Access This is an Open Access article distributed in accordance with the terms of the Creative Commons Attribution (CC BY 4.0) license, which permits others to distribute, remix, adapt and build upon this work, for commercial use, provided the original work is properly cited. See: http://creativecommons.org/licenses/by/4.0/

© Article author(s) (or their employer(s) unless otherwise stated in the text of the article) 2018. All rights reserved. No commercial use is permitted unless otherwise expressly granted.

REFERENCES

- Dunlay SM, Roger VL, Redfield MM. Epidemiology of heart failure with preserved ejection fraction. Nat Rev Cardiol 2017;14:591–602.
- Lam CS, Donal E, Kraigher-Krainer E, et al. Epidemiology and clinical course of heart failure with preserved ejection fraction. Eur J Heart Fail 2011;13:18–28.
- Liao L, Anstrom KJ, Gottdiener JS, et al. Long-term costs and resource use in elderly participants with congestive heart failure in the Cardiovascular Health Study. Am Heart J 2007;153:245–52.
- Holland DJ, Kumbhani DJ, Ahmed SH, et al. Effects of treatment on exercise tolerance, cardiac function, and mortality in heart failure with preserved ejection fraction. A meta-analysis. J Am Coll Cardiol 2011;57:1676–86.
- Komajda M, Isnard R, Cohen-Solal A, et al. Effect of ivabradine in patients with heart failure with preserved ejection fraction: the EDIFY randomized placebo-controlled trial. Eur J Heart Fail 2017;19:1495–503.
- Taylor RS, Davies EJ, Dalal HM, et al. Effects of exercise training for heart failure with preserved ejection fraction: a systematic review and meta-analysis of comparative studies. Int J Cardiol 2012;162:6–13.
- Chan E, Giallauria F, Vigorito C, et al. Exercise training in heart failure patients with preserved ejection fraction: a systematic review and meta-analysis. Monaldi Arch Chest Dis 2016;86:759.
- Dalal HM, Wingham J, Palmer J, et al. Why do so few patients with heart failure participate in cardiac rehabilitation? A cross-sectional survey from England, Wales and Northern Ireland. BMJ Open 2012;2:e000787.
- Beswick AD, Rees K, Griebsch I, et al. Provision, uptake and cost of cardiac rehabilitation programmes: improving services to underrepresented groups. Health Technol Assess 2004;8:iii–iv.
- Dalal HM, Taylor RS. Telehealth technologies could improve suboptimal rates of participation in cardiac rehabilitation. *Heart* 2016;102:1155–6.
- Dalal HM, Zawada A, Jolly K, et al. Home based versus centre based cardiac rehabilitation: Cochrane systematic review and metaanalysis. BMJ 2010;340:b5631.
- Buckingham SA, Taylor RS, Jolly K, et al. Home-based versus centre-based cardiac rehabilitation: abridged Cochrane systematic review and meta-analysis. Open Heart 2016;3:e000463.
- Taylor RS, Hayward C, Eyre V, et al. Clinical effectiveness and cost-effectiveness of the Rehabilitation Enablement in Chronic Heart Failure (REACH-HF) facilitated self-care rehabilitation intervention in heart failure patients and caregivers: rationale and protocol for a multicentre randomised controlled trial. BMJ Open 2015;5:e009994.
- 14. Eyre V, Lang CC, Smith K, et al. Rehabilitation Enablement in Chronic Heart Failure-a facilitated self-care rehabilitation intervention in patients with heart failure with preserved ejection fraction (REACH-HFpEF) and their caregivers: rationale and protocol for a singlecentre pilot randomised controlled trial. BMJ Open 2016;6:e012853.
- Eldridge SM, Chan CL, Campbell MJ, et al. CONSORT 2010 statement: extension to randomised pilot and feasibility trials. BMJ 2016:355.
- Piepoli MF, Conraads V, Corrà U, et al. Exercise training in heart failure: from theory to practice. A consensus document of the Heart Failure Association and the European Association for Cardiovascular Prevention and Rehabilitation. Eur J Heart Fail 2011;13:347–57.
- Greaves CJ, Wingham J, Deighan C, et al. Optimising selfcare support for people with heart failure and their caregivers: development of the Rehabilitation Enablement in Chronic Heart Failure (REACH-HF) intervention using intervention mapping. *Pilot Feasibility Stud* 2016;2:37.
- 18. McMurray JJ, Adamopoulos S, Anker SD, et al. ESC guidelines for the diagnosis and treatment of acute and chronic heart failure 2012: the task force for the diagnosis and treatment of acute and chronic heart failure 2012 of the European Society of Cardiology. Developed in collaboration with the Heart Failure Association (HFA) of the ESC. Eur Heart J 2012:33.
- NICE. Chronic heart failure: management of chronic heart failure in adults in primary and secondary care. https://www.nice.org.uk/ guidance/cg108
- Rector T, Kubo S, Cohn J. Patients' self-assessment of their congestive heart failure. Part 2: Content, reliability and validity of a new measure, the Minnesota Living with Heart Failure questionnaire. Heart Failure 1987.
- 21. Oldridge N, Höfer S, McGee H, et al. The HeartQoL: part II. Validation of a new core health-related quality of life questionnaire for patients with ischemic heart disease. *Eur J Prev Cardiol* 2014;21:98–106.
- Pulz C, Diniz RV, Alves AN, et al. Incremental shuttle and six-minute walking tests in the assessment of functional capacity in chronic heart failure. Can J Cardiol 2008;24:131–5.

- van den Berg-Emons HJ, Bussmann JB, Balk AH, et al. Validity of ambulatory accelerometry to quantify physical activity in heart failure. Scand J Rehabil Med 2000;32:187–92.
- 24. Zigmond AS, Snaith RP. The hospital anxiety and depression scale. Acta Psychiatr Scand 1983;67:361–70.
- 25. Devlin NJ, Shah KK, Feng Y, et al. Valuing health-related quality of life: An EQ-5D-5L value set for England. *Health Econ* 2018;27.
- Riegel B, Lee CS, Dickson VV, et al. An update on the self-care of heart failure index. J Cardiovasc Nurs 2009;24:485–97.
- 27. Humphrey L, Kulich K, Deschaseaux C, et al. The Caregiver Burden Questionnaire for Heart Failure (CBQ-HF): face and content validity. Health Qual Life Outcomes 2013;11:84.
- Nauser JA, Bakas T, Welch JL. A new instrument to measure quality of life of heart failure family caregivers. *J Cardiovasc Nurs* 2011;26:53–64.
- Curtis L, Burns A. Unit costs of health & social care: Personal Services Research Unit. http://www.pssru.ac.uk/project-pages/unitcosts/2016/

- van Hout B, Janssen MF, Feng YS, et al. Interim scoring for the EQ-5D-5L: mapping the EQ-5D-5L to EQ-5D-3L value sets. Value Health 2012;15:708–15.
- 31. Leavy P. The Oxford handbook of qualitative research: Oxford University Press, 2014.
- Nolte K, Herrmann-Lingen C, Wachter R, et al. Effects of exercise training on different quality of life dimensions in heart failure with preserved ejection fraction: the Ex-DHF-P trial. Eur J Prev Cardiol 2015;22:582–93.
- Kitzman DW, Brubaker PH, Herrington DM, et al. Effect of endurance exercise training on endothelial function and arterial stiffness in older patients with heart failure and preserved ejection fraction: a randomized, controlled, single-blind trial. J Am Coll Cardiol 2013;62:584–92.
- Richards SH, Anderson L, Jenkinson CE, et al. Psychological interventions for coronary heart disease. Cochrane Database Syst Rev 2017;4:CD002902.