Cite this article as: Czerny M, Gottardi R, Puiu P, Bernecker OY, Citro R, Della Corte A et al. Impact of the coronavirus disease 2019 (COVID-19) pandemic on the care of patients with acute and chronic aortic conditions. Eur J Cardiothorac Surg 2021; doi:10.1093/ejcts/ezaa452.

Impact of the coronavirus disease 2019 (COVID-19) pandemic on the care of patients with acute and chronic aortic conditions

```
Martin Czerny<sup>a,b,†</sup>, Roman Gottardi  C,d,†, Paul Puiu  A,b, Oliver Y. Bernecker  Rodolfo Citro  F,
Alessandro Della Corte (D) g. Luca di Marco<sup>h</sup>, Martina Fink (D) i. Yvonne Gosslav<sup>i</sup>, Peter Lukas Haldenwang<sup>k</sup>,
Robin H. Heijmen (1) Maria Hugas-Mallorqui<sup>m</sup>, Severino Iesu<sup>n</sup>, Oyvind Jacobsen (1) o, Arminder S. Jassar<sup>p</sup>,
         Andrzej Juraszek<sup>q</sup>, Maciej Kolowca (b) r, Sandro Lepidi<sup>s</sup>, Massimiliano M. Marrocco-Trischitta<sup>t</sup>,
    Hitoshi Matsuda<sup>u</sup>. Katrin Meisenbacher<sup>v</sup>. Antonio Micari<sup>w</sup>. Kenii Minatova ® X. Kay-Hyun Park
   Sven Peterss (1) z, Michael Petrich<sup>aa</sup>, Gabriele Piffaretti (10) ab, Chris Probst<sup>ac</sup>, Benedikt Reutersberg (10) ad,
   Fabrizio Rosatiae, Bruno Schachner (b) af, Thomas Schachner (b) ag, Vitali A. Sorokinah, Zoltan Szeberinai,
  Piotr Szopinski<sup>aj</sup>, Luigi Di Tommaso<sup>ak</sup>, Santi Trimarchi Dalam, Eric L.G. Verhoeven<sup>an</sup>, Ferdinand Vogt<sup>ao</sup>,
      Andreas Voetsch (1) ap, Tim Walter (1) a,b, Gabriel Weiss (1) aq, Xun Yuan (1) ar, Filippo Benedettoas,
             Antonio De Bellis<sup>at</sup>, Mario D'Oria<sup>s</sup>, Philipp Discher<sup>a,b</sup>, Andreas Zierer<sup>af</sup>, Bartosz Rylski<sup>a,b</sup>,
                          Jos C. van den Berg<sup>au,av</sup>, Thomas R. Wyss<sup>m,aw</sup>, Eduardo Bossone (1) ax,
                                       Jürg Schmidli (1) m and Christoph Nienaber (1) ar,*,
                       Collaborators: Giulio Accarino<sup>n</sup>, Francesco Baldascino<sup>as</sup>, Dittmar Böckler<sup>v</sup>,
   Claudio Corazzari<sup>ay</sup>, Ilenia D´Alessio<sup>al,am</sup>, Hector de Beaufort<sup>I</sup>, Christopher De Troia<sup>az</sup>, Iulia Dumfarth<sup>ag</sup>.
              Denise Galbiati<sup>g</sup>, Filippo Gorgatti<sup>s</sup>, Christian Hagl<sup>z</sup>, Marwan Hamiko<sup>ac</sup>, Florian Huber<sup>af</sup>,
         Alexander Hyhlik-Duerr<sup>j</sup>, Gabriele Ianelli<sup>ak</sup>, Ivana Iesu<sup>f</sup>, Joon-Chui Jung<sup>y</sup>, Frieda-Maria Kainz<sup>e</sup>,
       Athanasios Katsargyris<sup>an</sup>, Stephan Koter<sup>ap</sup>, Mariusz Kusmierczyk<sup>q</sup>, Piotr Kolsut<sup>q</sup>, Balazs Lengyel<sup>ai</sup>,
Chiara Lomazzi<sup>al,am</sup>, Claudio Muneretto<sup>ae</sup>, Giovanni Nava<sup>t</sup>, Thomas Nolte<sup>i</sup>, Davide Pacini<sup>h</sup>, Eliza Pleban (1) aj,
 Miriam Rychla<sup>ad</sup>, Kazuhisa Sakamoto<sup>x</sup>, Takayuki Shijo<sup>u</sup>, Koki Yokawa<sup>u</sup>, Matthias Siepe<sup>a,b</sup>, Joachim Sirch<sup>ao</sup>,
        Justus Strauch<sup>k</sup>, Jai Ajitchandra Sule<sup>ah</sup>, Eva-Luca Tobler<sup>m</sup>, Corinna Walter<sup>aq</sup> and Ernst Weigang<sup>aa</sup>
```

^a Department for Cardiovascular Surgery, University Heart Center Freiburg-Bad Krozingen, Freiburg, Germany

^b Faculty of Medicine, Albert-Ludwigs-University Freiburg, Freiburg, Germany

^c Department of Cardiovascular and Thoracic Surgery, MediClin Heart Institute Lahr/Baden, Lahr, Germany

^d Paracelsus Medical University Salzburg, Salzburg, Austria

^e Department of Cardiac Surgery, University Hospital St. Poelten, St. Poelten, Austria

f Cardiology Unit, University Hospital San Giovanni di Dio e Ruggi d'Aragona, Salerno, Italy

g Cardiac Surgery Unit, Department of Translational Medical Sciences, University of Campania "L.Vanvitelli", Monaldi Hospital, Naples, Italy

^h Department of Cardiac Surgery, Hospital Santa Orsola, University of Bologna, Bologna, Italy

Department of Vascular Surgery, HGZ Bad Bevensen, Bad Bevensen, Germany

^j Department for Vascular and Endovascular Surgery, University Hospital Augsburg, Augsburg, Germany

k Department of Cardiothoracic Surgery, University Hospital Bergmannsheil Bochum, Ruhr University of Bochum, Bochum, Germany

Department of Cardiothoracic Surgery, St. Antonius Hospital, Nieuwegein, Netherlands

^m Department of Cardiovascular Surgery, Inselspital, Bern University Hospital, University of Bern, Bern, Switzerland

ⁿ Cardiac Surgery Unit, University Hospital San Giovanni di Dio e Ruggi d'Aragona, Salerno, Italy

[°] Department of Cardiothoracic and Vascular Surgery, University Hospital of North Norway, Oslo, Norway

P Division of Cardiac Surgery, Corrigan Minehan Heart Center, Massachusetts General Hospital, Harvard Medical School, Boston, MA, USA

^q Department of Cardiac Surgery and Transplantation, The Cardinal Stefan Wyszynski National Institute of Cardiology, Warsaw, Poland

Cardiac Surgery Department, University State Hospital No 2, University of Rzesznow, Rzesznow, Poland

⁵ Division of Vascular and Endovascular Surgery, Cardiovascular Department, University of Trieste Medical School, Trieste, Italy

^t Cardiovascular Department, IRCCS-Policlinico San Donato, Milan, Italy

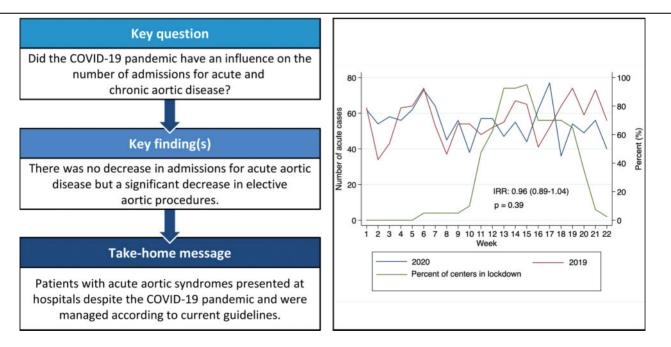
^u Department of Cardiovascular Surgery, National Cerebral and Cardiovascular Center, Osaka, Japan

^v Department of Vascular and Endovascular Surgery, University Hospital Heidelberg, Heidelberg, Germany

[†] The first two authors equally contributed to this work.

- w Cardiology, University of Messina, Messina, Italy
- * Department of Cardiovascular Surgery, Graduate School of Medicine, Kyoto University, Kyoto, Japan
- Department of Thoracic and Cardiovascular Surgery, Seoul National University Bundang Hospital, Seoul National University College of Medicine, Seongnam, Korea
- Department of Cardiac Surgery, LMU University Hospital, Munich, Germany
- aa Department of Vascular and Endovascular Surgery, Hubertus Hospital Berlin, Berlin, Germany
- ab Vascular Surgery, Department of Medicine and Surgery, University of Insubria, School of Medicine and ASST Settelaghi University Teaching Hospital, Varese, Italy
- ac Department of Cardiac Surgery, University of Bonn, Bonn, Germany
- ^{ad} Department for Vascular Surgery, University Hospital Zurich, Zurich, Switzerland
- ae Division of Cardiac Surgery, University of Brescia Medical School, Brescia, Italy
- af Department of Cardiothoracic and Vascular Surgery, Kepler University Hospital, Medical Faculty, Johannes Kepler University Linz, Linz, Austria
- ^{ag} Department of Cardiac Surgery, Medical University Innsbruck, Innsbruck, Austria
- ah Department of Cardiac, Thoracic and Vascular Surgery, National University Hospital, National University Health System, Singapore
- ai Department of Vascular and Endovascular Surgery, Semmelweis University, Budapest, Hungary
- ^{aj} Department of Vascular Surgery, Institute of Hematology and Transfusion Medicine, Warsaw, Poland
- ak Department of Cardiac Surgery, School of Medicine, University Federico II, Naples, Italy
- ^{al} Unita Operativa di Chirurgia Vascolare, Fondazione IRCCS Ca Granda Ospedale Maggiore Policlinico Milan, Milan, Italy
- am Department of Clinical and Community Sciences, University of Milan, Milan, Italy
- an Department of Vascular and Endovascular Surgery, Paracelsus Medical University Nuremberg, Nuremberg, Germany
- ao Department of Cardiac Surgery, Paracelsus Medical University Nuremberg, Nuremberg, Germany
- ap Department of Cardiovascular and Endovascular Surgery, Paracelsus Medical University Salzburg, Salzburg, Austria
- ^{aq} Department of Vascular Surgery, Clinic Ottakring
- ar Cardiology and Aortic Centre, The Royal Brompton & Harefield NHS Foundation Trust; National Heart and Lung Institute, Faculty of Medicine, Imperial College London, London, UK
- as Vascular Surgery Unit, University of Messina, Messina, Italy
- ^{at} Cardiac Surgery Unit, Heart and Vessels Department, Casa di Cura San Michele, Maddaloni, Italy
- ^{au} Centro Vasolare Ticino, Ospedale Regionale di Lugano, Lugano, Switzerland
- ^{av} Department of Radiology, Inselspital, Bern University Hospital, University of Bern, Bern, Switzerland
- ^{aw} Department of Vascular Surgery, Cantonal Hospital Winterthur, Winterthur, Switzerland
- ax Division of Cardiology, Cardarelli Hospital, Naples, Italy
- ^{ay} Department of Cardiac Surgery, Department of Medicine and Surgery, University of Insubria, School of Medicine and ASST Settelaghi University Teaching Hospital, Varese, Italy
- az Thoracic Aortic Center, Massachusetts General Hospital, Boston, MA, USA
- * Corresponding author. Cardiology and Aortic Centre, Royal Brompton & Harefield Hospital NHS Foundation Trust, London SW3 6NP, UK. Tel: +44 (0)20 3811 6871; e-mail: C.Nienaber@rbht.nhs.uk (C. Nienaber).

Received 29 September 2020; received in revised form 30 October 2020; accepted 16 November 2020



Abstract

OBJECTIVES: To evaluate the impact of the coronavirus disease 2019 (COVID-19) pandemic on acute and elective thoracic and abdominal aortic procedures.

METHODS: Forty departments shared their data on acute and elective thoracic and abdominal aortic procedures between January and May 2020 and January and May 2019 in Europe, Asia and the USA. Admission rates as well as delay from onset of symptoms to referral were compared.

RESULTS: No differences in the number of acute thoracic and abdominal aortic procedures were observed between 2020 and the reference period in 2019 [incidence rates ratio (IRR): 0.96, confidence interval (CI) 0.89–1.04; P = 0.39]. Also, no difference in the time interval from acute onset of symptoms to referral was recorded (<12 h 32% vs > 12 h 68% in 2020, < 12 h 34% vs > 12 h 66% in 2019 P = 0.29). Conversely, a decline of 35% in elective procedures was seen (IRR: 0.81, CI 0.76–0.87; P < 0.001) with substantial differences between countries and the most pronounced decline in Italy (-40%, P < 0.001). Interestingly, in Switzerland, an increase in the number of elective cases was observed (+35%, P = 0.02).

CONCLUSIONS: There was no change in the number of acute thoracic and abdominal aortic cases and procedures during the initial wave of the COVID-19 pandemic, whereas the case load of elective operations and procedures decreased significantly. Patients with acute aortic syndromes presented despite COVID-19 and were managed according to current guidelines. Further analysis is required to prove that deferral of elective cases had no impact on premature mortality.

Keywords: Acute and elective thoracic and abdominal aortic procedures • Coronavirus disease 2019 pandemic

ABBREVIATIONS

ACS Acute coronary syndromes
CI Confidence interval
COVID-19 Coronavirus disease 2019
IRR Incidence rates ratio
TIA Transient ischaemic attack

INTRODUCTION

During the initial wave of the coronavirus disease 2019 (COVID-19) pandemic, a substantial decrease in the admission rates of patients with acute coronary syndromes (ACS) and consequently, a sharp decline in the number of emergency coronary procedures performed in Europe and the USA, were observed [1–3]. In several European countries, the nationwide lockdown severely restricted movement, which might have contributed to this phenomenon on top of the widespread fear of contracting COVID-19 when admitted into a hospital [4]. There is substantial concern that similar trends will be observed in the setting of acute aortic

syndrome (aortic dissection) with a substantial death toll, if not managed swiftly.

The aim of this study was to evaluate the impact of the COVID-19 pandemic on acute and elective thoracic and abdominal aortic procedures and to compare the data with the same period in 2019 in participating institutions.

PATIENTS AND METHODS

Patients

The study was registered at the ethics committee—Albert-Ludwigs-University Freiburg under the reference ID: 20-1025. Forty departments from Europe, Asia and the USA that provided services for acute and chronic aortic conditions contributed and shared their data on the number of acute and elective thoracic and abdominal aortic procedures performed between January and May 2020 and between January and May 2019. Only the number of procedures for acute and chronic aortic conditions, further divided into thoracic and abdominal procedures, without any patient-related information was collected. Figure 1 shows the



Figure 1: Location of the participating departments (source: google maps).

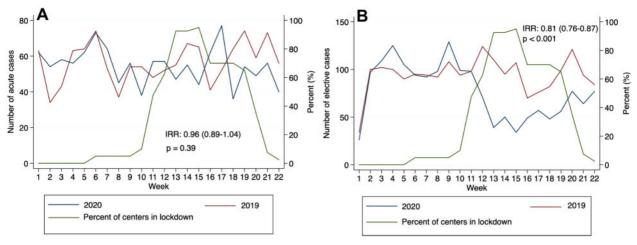


Figure 2: (A) Acute aortic cases-Europe, Asia, USA. (B) Elective aortic cases-Europe, Asia, USA.

Table 1: Acute and elective cases per week–2020							
Week	Total cases	Total acute cases	Acute >12 h	Acute <12 h	Total elective cases		
1	88	62	23	39	26		
2	151	54	23	31	97		
3	167	58	21	37	109		
4	181	56	20	36	125		
5	167	62	19	43	105		
6	167	73	17	56	94		
7	156	64	21	43	92		
8	143	45	15	30	98		
9	185	56	17	39	129		
10	137	38	10	28	99		
11	155	57	15	42	98		
12	128	57	20	37	71		
13	86	47	20	27	39		
14	105	55	14	41	50		
15	78	44	16	28	34		
16	111	62	17	45	49		
17	134	77	27	50	57		
18	84	36	9	27	48		
19	110	54	18	36	56		
20	126	49	13	36	77		
21	120	56	19	37	64		
22	117	40	13	27	77		

location of the participating departments. Figure 1 was generated with google maps.

Definitions

Thoracic aortic pathology comprised any pathology beginning at the proximal thoracic aorta with treatment of the disease is usually limited to the thoracic aorta but also extending down to the abdominal aorta (e.g. type A, type non-A-non-B and type B aortic dissection). Abdominal aortic pathology refers to any pathology below the diaphragm and involving the abdominal aorta with or without the iliac arteries. Acute aortic pathology indicates any pathology requiring urgent or emergency treatment, whereas a chronic aortic pathology was present when treatment could be deferred to an elective setting.

Data collection

A template excel file was sent to all participating aortic centres with the request to share their number of procedures partitioned in calendar weeks [1–22] in 2020 and 2019. In addition, in acute cases, we retrieved the time between onset of symptoms and referral for treatment. Data were systematically retrieved from institutional databases for cardiac and vascular care units.

Statistical methods

The cases are presented as weekly recorded numbers in all centres. Incidence rates ratios (IRRs) were calculated by using Poisson regression analysis. The IRRs are presented with 95% confidence intervals (CIs). Statistical analysis was performed using R version 3.6.1 for macOS (The R Foundation for Statistical Computing, Vienna, Austria) with a level of significance set at *P*-value <0.05.

RESULTS

Acute and elective aortic cases in Europe, Asia, the USA

No difference in the number of acute aortic cases could be observed between 2020 and 2019 (IRR: 0.96, CI 0.89–1.04; P=0.39), Fig. 2A. A significant decrease of 35% in elective cases was seen (IRR: 0.81, CI 0.76–0.87; P<0.001), Fig. 2B. Table 1 shows the number of acute and elective cases per calendar week in 2020 and stratifies the acute cases in <12 and >12 h between onset of symptoms and referral for treatment. Table 2 shows the number of acute and elective cases per calendar week in 2019 and stratifies the acute cases in <12 and >12 h between onset of symptoms and referral for treatment.

Acute and elective aortic cases-Europe

No difference in the number of acute aortic cases could be observed between 2020 and 2019 (IRR: 0.94, CI 0.86–1.03; P = 0.25), Fig. 3A. A decrease in elective cases was seen (IRR: 0.81,

CI 0.75-0.87; P < 0.001) as shown in Fig. 3B. In Figs 2-3, we additionally added the percentage of the centres being affected by the lockdown per week by retrieving these data from https://en. wikipedia.org/wiki/COVID-19 pandemic lockdowns where the exact time points and durations of lockdowns are documented. Figure 4 shows the changes in acute cases in Europe according to country, where no significant decrease could be observed in Italy (decrease by 11%, P = 0.29) and Austria (decrease by 9%, P = 0.49). In Switzerland (increase by 9%, P = 0.36) and Poland (increase by 20%, P = 0.36), a non-significant increase in acute cases could be observed. Germany was the only country where a significant decrease in acute cases was seen (decrease by 22%, P = 0.006). Figure 5 shows the changes in elective cases in Europe according to country, in which Italy (decrease by 40%, P < 0.001), Austria (decrease by 20%, P = 0.03) and Poland (decrease by 26%, P = 0.02) showed a significant decrease, whereas the decrease was non-significant in Germany (decrease by 6%, P = 0.41). On

Table 2: Acute and elective cases per week–2019

Week	Total cases	Total acute cases	Acute >12 h	Acute <12 h	Total elective cases
1	97	63	26	37	34
2	134	34	10	24	100
3	145	43	14	29	102
4	163	63	20	43	100
5	154	64	23	41	90
6	169	74	20	54	95
7	147	53	23	30	94
8	129	37	16	21	92
9	162	54	17	37	108
10	148	54	15	39	94
11	146	48	16	32	98
12	176	52	20	32	124
13	165	55	19	36	110
14	162	67	23	44	95
15	172	65	22	43	107
16	111	41	13	28	70
17	128	52	15	37	76
18	146	64	25	39	82
19	173	74	19	55	99
20	180	59	19	40	121
21	167	73	29	44	94
22	140	56	14	42	84

the other hand, Switzerland showed an increase in elective cases as compared to 2019 (increase by 35%, P = 0.02).

Time between onset of symptoms and referral

In acute cases, no difference regarding the time interval from acute onset of symptoms to referral was recorded (< 12 h 32% vs > 12 h 68% in 2020, < 12 h 34% vs > 12 h 66% in 2019) P = 0.29 (Fig. 6).

DISCUSSION

There was no change in the number of procedures for acute thoracic and abdominal aortic pathologies during the initial phase of the COVID-19 pandemic whereas, due to the provision of intensive care capacity for potential COVID-19 patients, a decrease in elective thoracic and abdominal procedures was observed. The burden of aortic pain seems to outperform the reluctance to seek medical attention which is reflected in a similar time interval between onset of symptoms and referral, when compared with the pre-COVID-19 times.

In comparison to other cardiovascular pathologies, such as ACS, the incidence of acute aortic syndrome and the prevalence of chronic thoracic and abdominal aortic pathologies are low.

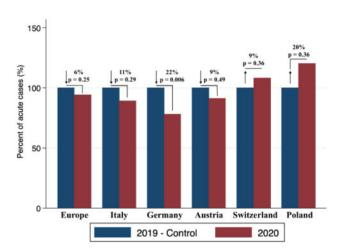


Figure 4: Changes in acute cases in Europe according to country.

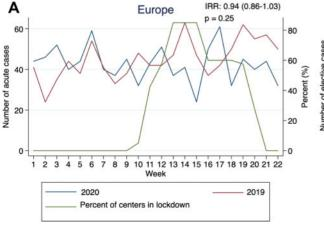
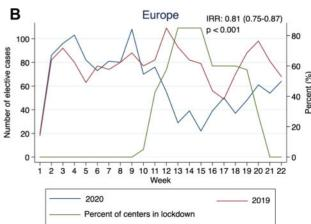


Figure 3: (A) Acute aortic cases—Europe. (B) Elective aortic cases—Europe.



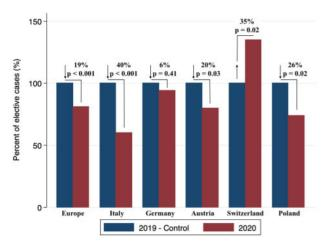


Figure 5: Changes in elective cases in Europe according to country.

However, pooling data from 40 institutions affected by the pandemic may enable a robust analysis on a representative cross-section of the current situation in 3 continents. Interestingly, even in 2020 (under pandemic conditions), the overall number of acute cases remained unchanged. This finding might well be attributed to the fact that symptoms from acute aortic syndromes are so striking, that the potential reluctance to seek medical advice, which has been reported in other types of cardiovascular disease such as ACS, is overridden by the urge to seek medical help [5]. This is also backed by a German analysis on admissions for acute myocardial infarction, acute limb ischaemia, aortic rupture, stroke or transient ischaemic attack (TIA) between 1 January 2019 and 31 May 2020 that found a decline in admissions between 9% and 15% for all other conditions but no decline in admissions for aortic rupture [6].

There was a substantial decrease in elective cases in particular between calendar Week 11 and 15 which can be clearly related to nationwide lockdown in most countries and a reduction in elective surgical procedures in order to be able to preserve intensive care capacity for potential COVID-19 patients [7]. As this expected increase in ICU admissions for COVID-19 patients did not occur in many settings, these measures were gradually eased, enabling the resumption of treatment for elective patients.

This exact same pattern could be observed when focusing on various European centres in this report. However, some differences were observed between European countries with regard to both acute and elective procedures. Regarding acute cases, stable conditions could be observed in Italy, Austria, Switzerland and Poland with little fluctuations. Germany was the only country where a significant decrease was observed, in particular between Calendar week 14 and 22. Currently, the reasons remain speculative but reluctance of patients to seek advice or a natural undulation in the incidence might be causative [8]. But in some epicentres of the COVID-19 pandemic a dramatic decrease in patients treated for acute aortic disease could also be seen [9, 10].

The decrease in elective cases in Europe was substantial with 2 exceptions, Germany where conditions were stable, and Switzerland where even an increase in elective cases was observed. The reason here might well represent the fact that one department of vascular surgery was recently newly established—which makes a difference in a small country and referrals were

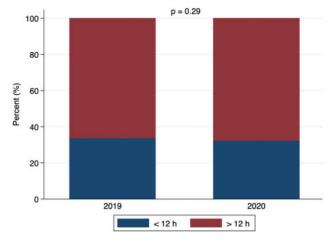


Figure 6: Time interval from acute onset of symptoms to referral.

increasing there despite the COVID-19 pandemic. Another reason might well be the adherence to guidelines as well as the newly developed knowledge that even patients with diameters having just crossed the threshold to indication already have a substantial yearly risk of sustaining an acute aortic event, which justifies timely treatment [11]. Finally, the net numbers per country could well explain fluctuations in both directions which refer in particular to smaller countries. This is reasonable, as an acute aortic event on top of a chronic aortic condition will substantially impact immediate as well as long-term outcome [12]. Finally, hospital strategies play a decisive role in this rapidly changing environment. However, as national rules regarding the provision of care for potential COVID-19 patients—at least in the countries participating in this project—have been very similar, we would not expect an effect in this regard on our results.

Interestingly, the time between onset of symptoms and referral in acute cases showed no difference, which is in contrast to a very recent analysis on symptom-to-hospital analysis in ST-elevation myocardial infarction patients in the UK, where a decrease in number of procedures and an increase in the time interval to hospitalization were observed [13]. Here, it seems obvious that typical aortic syndrome is such a devastating clinical event that patients will seek medical advice regardless of circumstances (as long as hospitals provide acute aortic care) and that the need and provision of acute aortic care and emergency operations is independent of any pandemic and should always be an option.

Limitations and strengths

This report lacks nationwide reporting but is the first of its kind to analyse referral pattern in the setting of the COVID-19 pandemic by data sharing of several high-volume cardiovascular referral centres from 3 continents, which provided a unique opportunity to obtain insight into this complex and dynamic topic. It has to be clearly stated that the low number of centres contributing from outside of Europe might therefore not reflect the actual situation in the respective regions or countries. Finally, conservative management of aortic diseases is expected to have increased during the pandemic. This may be related to restrictions on the resources or to a decreased use of health facilities by

patients with symptoms, although these data cannot be mirrored by this analysis.

CONCLUSION

In summary, there was no change in the number of procedures in acute thoracic and abdominal aortic pathologies during the initial phase of the COVID-19 pandemic whereas, due to the provision of intensive care capacity for potential COVID-19 patients, a decrease in elective thoracic and abdominal procedures has been observed. The burden of aortic pain seems to exceed the reluctance to seek medical advice which is additionally reflected in an unchanged time interval between onset of symptoms and referral. The need for acute aortic care is unchanged in a pandemic and resources are to be secured.

Conflict of interest: none declared.

Author contributions

Martin Czerny: Conceptualization; Formal analysis; Writing-original draft; Writing-review and editing. Roman Gottardi: Conceptualization; Data curation; Writing-original draft; Writing-review and editing. Paul Puiu: Data curation; Formal analysis; Writing-original draft. Oliver Bernecker: Data curation; Writing-review and editing. Rodolfo Citro: Data curation; Writing-review and editing. Alessandro Della Corte: Data curation; Writing-review and editing. Luca Di Marco: Data curation; Writing-review and editing. Martina Fink: Data curation; Writing-review and editing. Yvonne Gosslau: Data curation; Writing-review and editing. Peter Haldenwang: Data curation; Writing-review and editing. Robin Hejimen: Data curation; Writingreview and editing. Maria Hugas-Mallorqui: Data curation; Writing-review and editing. Severino lesu: Data curation; Writing-review and editing. Oyvind Jakobsen: Data curation; Writing-review and editing. Arminder S. Jassar: Data curation; Writing-review and editing. Andrzej Juraszek: Data curation; Writing-review and editing. Maciej Kolowca: Data curation; Writing-review and editing. Sandro Lepidi: Data curation; Writing-review and editing. Massimiliano Marrocco-Trischitta: Data curation; Writing-review and editing. Hitoshi Matsuda: Data curation; Writing-review and editing. Katrin Meisenbacher: Data curation; Writing-review and editing. Antonio Micari: Data curation; Writing-review and editing. Kenji Minatoya: Data curation; Writing-review and editing. Kay-Hyun Park: Data curation; Writing-review and editing. Sven Peterss: Data curation; Writingreview and editing. Michael Petrich: Data curation; Writing-review and editing. Gabriele Piffaretti: Data curation; Writing-review and editing. Chris Probst: Data curation; Writing-review and editing. Benedikt Reutersberg: Data curation; Writing-review and editing. Fabrizio Rosati: Data curation; Writing-review and editing. Thomas Schachner. Data curation; Writing-review and editing. Bruno Schachner: Data curation; Writing-review and editing. Vitaly Sorokin: Data curation; Writing-review and editing. Zoltan Szeberin: Writing-review and editing. Eliza Pleban: Data curation; Writingreview and editing. Luigi Di Tommaso: Data curation; Writing-review and editing. Santi Trimarchi: Data curation; Writing-review and editing. Eric Verhoeven: Data curation; Writing-review and editing. Ferdinand Vogt: Data curation; Writing-review and editing. Andreas Voetsch: Data curation; Writing-review and editing. Tim Walter: Data curation; Writing-review and editing. Gabriel Weiss: Data curation; Writing-review and editing. Xun Yuan: Data curation; Writing-review and editing. Antonio De Bellis: Data curation; Writing-review and editing. Mario D'Oria: Conceptualization; Writing-review and editing. Filippo Benedetto: Data curation; Writing-review and editing. Andreas Zierer: Data curation; Writing-review and editing. Chiara Lomazzi: Data curation; Writing-review and editing. Philipp Discher: Data curation; Writing-review and editing. Bartosz Rylski: Writing-original draft; Writing-review and editing. Jos C. Van Den Berg:

Writing—original draft; Writing—review and editing. **Thomas Wyss:** Data curation; Writing—original draft; Writing—review and editing. **Eduardo Bossone:** Conceptualization; Writing—review and editing. **Jürg Schmidli:** Conceptualization; Writing—original draft; Writing—review and editing. **Christoph Nienaber:** Conceptualization; Formal analysis; Writing—original draft; Writing—review and editing.

Reviewer information

European Journal of Cardio-Thoracic Surgery thanks Nikolaos Bonaros and Alexander Janosi and the other, anonymous reviewer(s) for their contribution to the peer review process of this article.

REFERENCES

- Mafham MM, Spata E, Goldacre R, Gair D, Curnow P, Bray M et al. COVID-19 pandemic and admission rates for and management of acute coronary syndromes in England. Lancet 2020;396:381–9.
- [2] Metzler B, Siostrzonek P, Binder RK, Bauer A, Reinstadler SJ. Decline of acute coronary syndrome admissions in Austria since the outbreak of COVID-19: the pandemic response causes cardiac collateral damage. Eur Heart J 2020;41:1852–3.
- [3] Solomon MD, McNulty EJ, Rana JS, Leong TK, Lee C, Sung SH et al. The COVID-19 pandemic and the incidence of acute myocardial infarction. N Engl J Med 2020;383:691–3.
- [4] Baldi E, Sechi GM, Mare C, Canevari F, Brancaglione A, Primi R et al.; On behalf of the Lombardia CARe researches. COVID-19 kills at home: the close relationship between the epidemic and the increase of out-ofhospital cardiac arrests. Eur Heart J 2020;41:3045-54.
- [5] Herz N. Why are thousands fewer people being treated for a heart attack? 2020. https://www.bhf.org.uk/informationsupport/heart-mattersmagazine/news/behind-the-headlines/coronavirus/coronavirus-and-re duction-in-heart-attack-treatment (23 April 2020, date last accessed).
- [6] Seiffert M, Brunner FJ, Remmel M, Thomalla G, Marschall U, Léhoest H et al. Temporal trends in the presentation of cardiovascular and cerebrovascular emergencies during the COVID-19 pandemic in Germany: an analysis of health insurance claims. Clin Res Cardiol 2020;4:1–9.
- [7] Leshem E, Klein Y, Haviv Y, Berkenstadt H, Pessach IM. Enhancing intensive care capacity: COVID-19 experience from a tertiary center in Israel. Intensive Care Med 2020;46:1640-1.
- [8] De Filippo O, D'Ascenzo F, Angelini F, Bocchino PP, Conrotto F, Saglietto A et al. Reduced rate of hospital admissions for ACS during COVID-19 outbreak in northern Italy. N Engl J Med 2020;383:88-9.
- [9] Zafar MA, Li Y, Rizzo JA, Charilaou P, Saeyeldin A, Velasquez CA, Mansour AM et al. Height alone, rather than body surface area, suffices for risk estimation in ascending aortic aneurysm. J Thorac Cardiovasc Surg 2018;155:1938–50.
- [10] Valdivia AR, San Norberto E, Moreno R, Salmerón Febres LM, Miralles M, López IM et al.; RIV "Red de Investigacion Vascular de la SEACV". Massive drop in elective and urgent aortic procedures during the peak of the COVID-19 outbreak in Spanish multicenter analysis. J Vasc Surg 2020; doi:S0741-5214:31910-8.
- [11] El-Hamamsy I, Brinster DR, DeRose JJ, Girardi LN, Hisamoto K, Imam MN et al. H. The COVID-19 pandemic and acute aortic dissections in New York: a matter of public health. J Am Coll Cardiol 2020;76:227–9.
- [12] Erbel R, Aboyans V, Boileau C, Bossone E, Di Bartolomeo R, Eggebrecht H et al. 2014 ESC Guidelines on the diagnosis and treatment of aortic diseases—document covering acute and chronic aortic diseases of the thoracic and abdominal aorta of the adult—the task force for the diagnosis and treatment of aortic diseases of the European Society of Cardiology (ESC). Eur Heart J 2014;35:2873–926.
- [13] Kwok CS, Gale CP, Kinnaird T, Curzen N, Ludman P, Kontopantelis E et al. Impact of COVID-19 on percutaneous coronary intervention for ST-elevation myocardial infarction. Heart 2020;106:1805-7.