Chemical Science

EDGE ARTICLE



Cite this: Chem. Sci., 2015, 6, 1219

Stereoselective radical C–H alkylation with acceptor/acceptor-substituted diazo reagents *via* Co(II)-based metalloradical catalysis†

Xin Cui, Xue Xu, Li-Mei Jin, Lukasz Wojtas and X. Peter Zhang*

Co(III)-based metalloradical catalysis has, for the first time, been successfully applied for asymmetric intramolecular C–H alkylation of acceptor/acceptor-substituted diazo reagents. Through the design and synthesis of a new D_2 -symmetric chiral amidoporphyrin as the supporting ligand, the Co(III)-based metalloradical system, which operates at room temperature, is capable of 1,5-C–H alkylation of α -methoxycarbonyl- α -diazosulfones with a broad range of electronic properties, providing the 5-membered sulfolane derivatives in high yields with excellent diastereoselectivities and enantioselectivities. In addition to complete chemoselectivity toward allylic and allenic C–H bonds, the Co(III)-based metalloradical catalysis for asymmetric C–H alkylation features a remarkable degree of functional group tolerance.

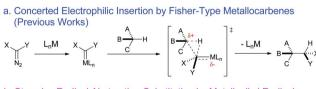
Received 27th August 2014 Accepted 12th November 2014

DOI: 10.1039/c4sc02610a

www.rsc.org/chemicalscience

Introduction

Direct C-H bond functionalization lies at the heart of modern organic chemistry and has attracted growing attention from synthetic chemists.1 The development of catalytic asymmetric systems for C-H functionalization will allow for the construction of optically active compounds directly from ubiquitous C-H bonds while installing various functionalities. Such a type of catalytic transformation is inherently challenging as it requires the catalyst to be sufficiently reactive to activate normally inert C-H bonds while demanding high controllability in order to achieve chemo-, regio- and stereoselectivity. Among different approaches, asymmetric C-H alkylation via metalcatalyzed carbene insertion represents one of the most effective methods for the enantioselective functionalization of C-H bonds (Scheme 1a).² A number of metal catalysts, including Rh2,^{2b,2f-k,3} Cu,^{2b,2f-k} Ir,⁴ and Fe⁵ complexes, have been successfully developed to catalyze enantioselective C-H alkylation with diazo reagents as the carbene sources. In fact, asymmetric C-H alkylation via catalytic carbene insertion has already been applied as a key strategy for the enantioselective syntheses of natural products and pharmaceutically important molecules.^{2b,2f,2g,2i,6} While the existing metal catalysts were shown to be highly effective with the use of acceptor- and donor/acceptorsubstituted diazo reagents, acceptor/acceptor (A/A)-substituted diazo reagents, which bear two electron-withdrawing groups at the α -carbon, have proven to be highly challenging with respect to serving as carbene precursors for asymmetric C-H insertions.^{2f-h,7} This challenge is closely related to the electronic nature of the existing Lewis acidic metal catalysts as well as the Fischer-type metallocarbene intermediates of these catalytic systems. Since the presence of the two electron-withdrawing groups results in significant decreases in the electron density at the α-carbon centers, A/A-substituted diazo reagents are generally less reactive toward Lewis acidic metal catalysts for carbene insertion processes. Once formed, the A/A-substituted metallocarbenes would be intrinsically too electrophilic to be controlled in subsequent C-H insertion steps, leading to poor regio- and enantioselectivities. Moreover, the high electrophilicity of the metallocarbenes would render a catalytic insertion system based on the use of A/A-substituted diazo reagents limited, with a substrate scope of only electron-rich C-H substrates and without the capability of functionalizing electron-deficient C-H bonds.



b. Stepwise Radical Abstraction-Substitution by Metalloalkyl Radicals (This Work)

$X \xrightarrow{Y} \stackrel{L_n M^*}{\longrightarrow} X \xrightarrow{Y} \stackrel{D}{\longrightarrow} \stackrel{D}{\xrightarrow{C}} \stackrel{H}{\longrightarrow} B \xrightarrow{A} \stackrel{(h)}{\xrightarrow{C}} + X \xrightarrow{H} \stackrel{H}{\longrightarrow} \stackrel{-L_n M^*}{\longrightarrow} 1$		
--	--	--

Scheme 1 C-H functionalization by a) electrophilic metallocarbene insertion and b) radical C-H alkylation via MRC.

View Article Online

View Journal | View Issue

Department of Chemistry, University of South Florida Tampa, FL 33620-5250, USA. E-mail: xpzhang@usf.edu; Fax: +1 813-974-1733; Tel: +1 813-974-7249

 [†] Electronic supplementary information (ESI) available. CCDC 1020629–1020631.
 For ESI and crystallographic data in CIF or other electronic format see DOI: 10.1039/c4sc02610a

Among previous efforts toward enantioselective C-H alkylation with A/A-substituted diazo reagents,⁷ the most notable example is the Cu-based intramolecular system recently reported by Maguire and coworkers.8 Supported by chiral bisoxazoline ligands, this Cu-catalyzed asymmetric system was shown to enable intramolecular C-H insertion with α-alkoxycarbonyl-αdiazosulfones, affording the corresponding six-membered thiopyrans in high enantioselectivities.8 However, the yields of the desired products were generally low to moderate (30-68%) as the Cu-catalyzed reactions typically gave a complex mixture of products. Furthermore, it was reported that the efficiency of the catalytic system was further reduced for C-H substrates with decreased electron richness. For example, the insertion reaction was completely inhibited for benzylic C-H bonds with an electron-withdrawing NO₂ group substituted at the para-position of the phenyl ring.8a Evidently, general and effective catalytic systems for asymmetric C-H alkylation via metal-mediated carbene insertion with A/A-substituted diazo reagents remain to be developed, despite extensive efforts undertaken.^{2f} Besides seeking further improvements on existing catalytic systems, exploration of fundamentally different pathways involving intermediates other than Fischer-type electrophilic metallocarbenes may provide new opportunities for addressing this and related challenges in asymmetric C-H alkylation.

As stable low-spin 15e-metalloradicals, cobalt(II) porphyrin complexes, [Co(Por)], have been disclosed to activate diazo reagents to form α -Co(m)-alkyl radicals (also known as Co(m)carbene radicals), which serve as key intermediates in Co(II)based metalloradical catalysis (MRC).9 Unlike the electrophilic Fischer-type carbene intermediates, α -Co(m)-alkyl radicals have been demonstrated to undergo radical addition to alkenes and alkynes, followed by radical cyclization, leading to the development of catalytic radical cyclopropanation,3e,10 cyclopropenation¹¹ and furanylation reactions.¹² Considering the genuine radical nature of the metalloalkyl radical intermediates, we envisioned the possibility of a new C-H alkylation process (Scheme 1b) if (i) the α -Co(m)-alkyl radical is capable of abstracting a C-H bond hydrogen atom and (ii) the subsequent radical substitution reaction between the resulting alkyl radical and Co(III)-alkyl complex could proceed effectively. This type of metalloradical alkylation would be both fundamentally interesting and practically attractive as the radical pathway would be much less dependent on the electronic properties of the diazo reagents and C-H substrates, potentially leading to the development of a general catalytic system for C-H alkylation, including with A/A-substituted diazo reagents and for electrondeficient C-H bonds. Moreover, as another notable feature of radical reactions, this type of C-H functionalization would be expected to have a high degree of functional group tolerance.13

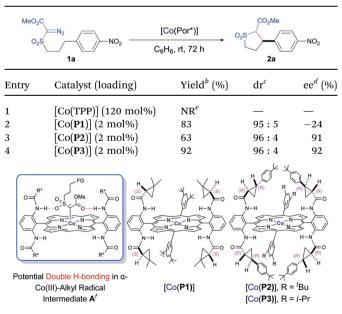
As the outcome of our efforts toward the development of radical-type C-H alkylation, we report herein the first Co(n)-based metalloradical system that is highly effective for asymmetric intramolecular C-H alkylation with α -methoxycarbonyl- α -diazosulfones, a class of A/A-substituted diazo reagents. The new Co(n)-catalyzed system can proceed at room temperature and is capable of alkylating C-H bonds with wide-ranging electronic properties, including challenging electron-deficient

C–H bonds. In addition to high diastereo- and enantioselectivity, the metalloradical process features a remarkable degree of tolerance toward various functionalities, including unprotected OH and NH_2 groups, as well as excellent chemoselectivity for allylic/allenic C–H alkylation.

Results and discussion

Initial experiments were performed to examine the possibility of Co(II)-based metalloradical catalysis for 1,5-C-H alkylation with α -methoxycarbonyl- α -diazosulfones 1, a class of A/A-substituted diazo reagents that has not been previously demonstrated to undergo highly asymmetric C-H alkylation.8a Reaction screening started with a challenging C-H substrate with a 4-nitrophenyl group, 1a (Table 1), which was shown to be ineffective for the Cu-based C-H insertion, presumably due to its electron-deficiency.8a The common [Co(TPP)] (TPP = 5,10,15,20tetraphenylporphyrin) was shown to be incapable of activating 1a for the expected C-H alkylation reaction, even when it was used in a stoichiometric amount (entry 1). We then turned our attention to the use of Co(II) complexes of D_2 -symmetric chiral amidoporphyrins [Co(D₂-Por*)] as potential catalysts.¹⁴ Remarkably, when [Co(P1)] (P1 = 3,5-Di^tBu-ChenPhyrin), a known metalloradical catalyst for radical cyclopropanation,^{10,14} was employed at only 2 mol% catalyst loading, effective intramolecular alkylation of the benzylic C-H bonds was observed even at room temperature, affording the desired trans-sulfolane

Table 1 Effect of the porphyrin ligand on the stereoselective metalloradical C-H alkylation of α -methoxycarbonyl- α -diazosulfone 1a catalyzed by $[Co(D_2-Por^*)]^{\alpha}$

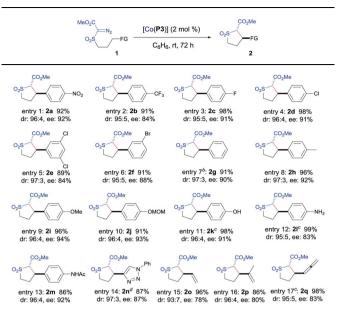


^{*a*} Reactions were carried out at room temperature for 72 h in a one-time fashion without slow addition of the diazo reagent using [Co(Por)] under N₂. ^{*b*} Isolated yields. ^{*c*} The trans : cis diastereomeric ratio determined by ¹H-NMR. ^{*d*} Enantiomeric excess determined by chiral HPLC. ^{*e*} No reaction. ^{*f*} For clarity, the other two *meso*-groups of the porphyrin are omitted.

2a in an 83% yield with a 90% dr, although with low enantioselectivity (entry 2). This dramatic ligand-accelerated catalysis is rationalized to be as a result of double N-H--O hydrogen bonding interactions between two of the amide N-H units on the ligand as donors and the S=O (SO₂ group) and C=O (CO₂Me group) units of the substrate moiety as acceptors,^{10a,10b,10d} which may facilitate the activation of **1a** through stabilization of the resulting α -Co(III)-alkyl radical A (Table 1). To improve enantioselectivity, a new D2-symmetric chiral amidoporphyrin, 3,5-Di^tBu-(4'-^tBu)XuPhyrin (P2), was modularly constructed from the chiral cyclopropanecarboxyamide containing two stereogenic centers (see ESI[†]). Under the same conditions, the Co(II) complex of this second-generation catalyst [Co(P2)] (Table 1) was shown to catalyze the C-H alkylation reaction with significantly improved enantioselectivity and similarly high diastereoselectivity, but with a reduced product vield (entry 3). In an effort to increase the reaction vield without affecting its high stereoselectivities, replacement of 3,5-di-tertbutyl groups with 3,5-diisopropyl groups in two of the mesopositions of P2, without changing the chiral building blocks, led to the design and synthesis of the less-hindered chiral porphyrin 3,5-DiiPr-(4' - tBu)XuPhyrin (P3) (see ESI†). The Co(II) complex of P3, [Co(P3)], was shown to efficiently catalyze the room temperature C-H alkylation of 1a, producing trans-sulfolane 2a in 92% yield with 92% de and 92% ee (entry 4).

The [Co(P3)]-catalyzed intramolecular C-H alkylation was demonstrated to be applicable to A/A-substituted diazo reagents, α -methoxycarbonyl- α -diazosulfones 1, containing different types of C-H bonds with varied electronic properties and substituents, leading to the stereoselective formation of trans-sulfolane derivatives 2 (Table 2). In addition to 1a bearing the electron-withdrawing NO2 group, diazo reagents 1b-f with various halogen substituents such as CF₃, F, Cl, and Br could also be transformed by [Co(P3)] to the corresponding sulfolanes 2b-f in high yields with high stereoselectivities (entries 1-6). As expected, α-diazosulfones with electron-neutral aryl units such as non-substituted phenyl (1g) and para-methylphenyl groups (1h) were also suitable substrates for the Co(II)-based system, providing the desired C-H alkylation products 2g and 2h in similarly high yields and stereoselectivities (entries 7 and 8). The relative and absolute configurations of the two contiguous chiral centers in 2g were established as [2S,3R] by X-ray crystal structural analysis (see ESI[†]). Likewise, electron-rich benzylic C-H bonds could also be effectively alkylated by the Co(II)-based catalytic system, as demonstrated with the high-yielding and highly selective reactions of diazo reagents 1i and 1j containing electron-donating 4-alkoxyphenyl groups (entries 9 and 10). These results indicate that the Co(II)-catalyzed asymmetric alkylation is insensitive to the electronics of the C-H substrates, which is in line with the envisioned radical mechanism (Scheme 1b).

The [Co(P3)]-based catalytic system was further shown to display other attractive features that are unique for radical processes. Firstly, the metalloradical C–H alkylation was found to tolerate well various functional groups. For example, C–H substrates containing unprotected hydroxyl (1k) and amino (1l) groups as well as amido (1m) and triazole (1n) functionalities Table 2 [Co(P3)]-catalyzed asymmetric C–H alkylation of α -methoxycarbonyl- α -diazosulfone compounds^{*a*}



^{*a*} Syntheses of catalysts and diazo compounds are summarized in ESI;¹⁵ reactions were carried out at room temperature for 72 h using [Co(**P3**)] under N₂; isolated yields; the trans : cis diastereomeric ratios were determined by ¹H-NMR; enantiomeric excesses were determined by chiral HPLC. ^{*b*} [2*S*,3*R*] absolute configuration determined by anomalous-dispersion effects in X-ray diffraction measurements on a crystal. ^{*c*} 5 mol% catalyst used. ^{*d*} PhF used as solvent.

could undergo catalytic intramolecular alkylation reactions without affecting these usually reactive functional groups, providing highly functionalized *trans*-sulfolanes 2k-n in excellent yields with high stereoselectivities (entries 11-14). Secondly, excellent chemoselectivity for intramolecular allylic C-H alkylation to form 5-membered sulfolanes versus C=C cyclopropanation to form bicyclo[4.1.0] structures was observed for this Co(II)-based metalloradical catalysis. Allylic C-H substrates such as 10 and 1p were chemoselectively alkylated to form sulfolanes 20 and 2p exclusively (entries 15 and 16), without any complications from the competitive cyclopropanations of the neighboring C=C bonds.¹⁶ Besides allylic C-H bonds, chemoselective alkylation of allenic C-H bonds could also be achieved by [Co(P3)], as exemplified with substrate 1q, affording the corresponding sulfolane 2q in an excellent yield without any side reactions (entry 17). The remarkable chemoselectivity as well as functional group tolerance, together with the observed electronic insensitivity, highlight the unique features of this Co(II)-based metalloradical alkylation system.17

The demonstrated reactivity and selectivity profile of the Co(u)-catalyzed C–H alkylation is in good agreement with the anticipated radical pathway of metalloradical catalysis (MRC) (Scheme 1b). To directly probe the radical mechanism, we investigated potential *E–Z* olefin isomerization of Co(u)-catalyzed allylic C–H alkylation. Different from the concerted insertion pathway (Scheme 1a), the radical allylic alkylation

would involve formation of allylic radical intermediates as a result of H-atom abstraction of allylic C-H bonds by the initial α -Co(m)-alkyl radicals. In view of the facile *E*-*Z* interconversion of allylic radicals, ^{10b,18} the catalytic reaction of isomerically pure allylic C-H substrates could lead to the formation of a mixture of (E)- and (Z)-alkylation products. To this end, α -methoxycarbonyl-α-diazosulfones 1r and 1s, which were derived from the (E)- and (Z)-isomers of 2-hexene, respectively, were employed as radical probe substrates for Co(II)-based metalloradical alkylation. As expected, E-Z isomerization was observed in the alkylation reactions of both 1r and 1s, producing isomeric mixtures of products 2r and 2s in high combined yields (Table 3). Interestingly, the degree of the isomerization could be controlled by Co(II) catalysts with different ligand environments. With use of the sterically encumbered [Co(P3)] catalyst, both 1r and 1s tended to mostly retain their olefin configuration with only slight isomerization observed (entries 1 and 4). When the less sterically hindered [Co(P4)] (P4 = 3,5-Di^tBu-IbuPhyrin) was used as the catalyst, an increase in the degree of isomerization was observed for both alkylation reactions (entries 2 and 5). These results indicate that the degree of isomerization of the allylic radicals is kinetically controlled by the ligand sterics. Accordingly, by using even less sterically hindered [Co(P5)] (P5 = meso-ⁿBu-IbuPhyrin) as the catalyst, further increases in isomerization were observed in both reactions (entries 3 and 6). In fact, [Co(P5)]-catalyzed alkylation reactions of both 1r and 1s generated mixtures of 2r and 2s with similar ratios (entries 3 and 6), suggesting near equilibrium distributions of the two isomeric products. The results from these isomerization experiments provide further

mechanism of Co(II)-catalyzed C-H alkylation^a CO₂Me 2s Yield^b (%) [Co(**P**)] Entry Diazo MeO₂C 1 [Co(P3)] 94 95:5 2 [Co(P4)] (E) 96 89:11 3 [Co(P5)] 96 82:18 4 [Co(P3)] 92 18:82 5 [Co(P4)] 94 49:51 95 77:23 6 [Co(P5)] [Co(P3)] [Co(P4)] [Co(P5)]

Table 3 Catalyst-controlled olefin isomerizations to probe the radical

 a Reactions were carried out in benzene with 2 mol % catalyst at 40 °C for 72 h under N₂. b Isolated yields. c The *E–Z* ratio determined by ¹H-NMR.

support of the proposed radical mechanism for the Co(n)-catalyzed alkylation.

The Co(II)-catalyzed asymmetric C-H alkylation allowed for stereoselective construction of 5-membered sulfolane structures with concurrent creation of two contiguous stereogenic centers. By taking advantage of the acidity of the chiral methine unit between the two electron-withdrawing groups, sulfolanes 2 could be further transformed to produce more densely functionalized derivatives 3 (Table 4), which may find interesting biomedical applications.¹⁹ For example, enantioenriched sulfolanes 2i and 2e could be selectively fluorinated with selectfluor after facile deprotonation of the acidic chiral center, affording compounds 3ia and 3ea, respectively, in high yields with excellent diastereoselectivities and without affecting the original enantiopurities (entries 1 and 2). The absolute configuration of the two contiguous stereocenters in 3ea, including the newly-created quaternary chiral center, was established as [2R,3R] by X-ray crystal structural analysis (see ESI^{\dagger}). Highly stereoselective chlorination and methylation could be similarly achieved as demonstrated with the high-yielding production of compounds 3ib (entry 3) and 3ic (entry 4), respectively, from 2i. Besides nucleophilic substitution reactions, the resulting carbanion from the acidic chiral center in 2 could also be

Table 4 Diastereoselective transformations of sulfolanes with construction of quaternary carbon stereocenters^a

	CO ₂ Me O ₂ S R = 4-MeO, 94% R = 3,5-Cl ₂ , 84%		CO2Me	R 3	
Entry	Electrophile	Product	Yield (%)	dr	ee (%)
1^b	Selectfluor	O ₂ S OMe 3ia	92	96:4	94
2^b	Selectfluor	O ₂ S CO ₂ Me Cl 3ea ^c	89	96:4	84
3	NCS	O ₂ S O ₂ S OMe 3ib	92	97:3	93
4	MeI	O ₂ S O ₂ S OMe 3ic	91	8:92	93
5 ^d	Ethyl acrylate	EtO ₂ C O ₂ S O ₂ S O ₂ Me OMe 3id	60	4:96	93

1

2

3

4

5

^{*a*} Compound 2 was treated with 1.2 equiv. of NaH in THF at room temperature, followed by the addition of 1.1 equiv. of electrophile and the subsequent stirring of the reaction mixture for 12 h; isolated yields; the trans : cis diastereomeric ratios were determined by ¹H-NMR; enantiomeric excesses were determined by chiral HPLC. ^{*b*} THF/DMF (2:1) used as solvent. ^{*c*} [2*R*,3*R*] absolute configuration determined by anomalous-dispersion effects in X-ray diffraction measurements on a crystal. ^{*d*} The reaction was stirred for 3 h.

employed for Michael addition as exemplified by the reaction of **2i** with ethyl acrylate, affording multi-functional sulfolane **3id** while retaining the original optical purity (entry 5).

Conclusions

In summary, we have demonstrated a fundamentally new approach based on the concept of metalloradical catalysis (MRC) for addressing asymmetric C-H alkylation with challenging acceptor/acceptor-substituted diazo reagents, such as α -methoxycarbonyl- α -diazosulfones. With the development of the new D₂-symmetric chiral amidoporphyrin 3,5-DiiPr-(4'-tBu) XuPhyrin (P3) as the supporting ligand, we have shown that its $Co(\pi)$ complex [Co(P3)] is an effective metalloradical catalyst for asymmetric intramolecular 1,5-C-H alkylation of a-methoxycarbonyl-a-diazosulfones, producing 5-membered sulfolane derivatives in high yields with excellent stereoselectivities. In addition to its room temperature operation, the Co(II)-based metalloradical alkylation system demonstrates several salient features, such as unusual insensitivity to the electronics of C-H substrates, excellent chemoselectivity toward allylic/allenic C-H bonds, and outstanding tolerance to functional groups. Our preliminary results suggest that the unique reactivity and selectivity profile of the Co(II)-catalyzed C-H alkylation likely originates from the underlying radical mechanism. Efforts are underway to expand the application of Co(II)-MRC for asymmetric C-H alkylation as well as to further its mechanistic understanding.

Acknowledgements

We are grateful for financial support by NSF (CHE-1152767) and NIH (R01-GM098777).

References

- (a) H. M. L. Davies, J. Du Bois and J. Q. Yu, Chem. Soc. Rev., 2011, 40, 1855–1856; (b) R. H. Crabtree, Chem. Rev., 2010, 110, 575–575; (c) R. G. Bergman, Nature, 2007, 446, 391– 393; (d) K. Godula and D. Sames, Science, 2006, 312, 67–72; (e) J. A. Labinger and J. E. Bercaw, Nature, 2002, 417, 507– 514; (f) A. E. Shilov and G. B. Shul'pin, Chem. Rev., 1997, 97, 2879–2932.
- 2 (a) M. P. Doyle, L. Yu and M. O. Ratnikov, Org. React., 2013, 80, 1-131; (b) H. M. L. Davies and Y. J. Lian, Acc. Chem. Res., 2012, 45, 923-935; (c) C. M. Che, V. K. Y. Lo, C. Y. Zhou and J. S. Huang, Chem. Soc. Rev., 2011, 40, 1950–1975; (d) H. J. Lu and X. P. Zhang, Chem. Soc. Rev., 2011, 40, 1899-1909; (e) H. M. L. Davies and D. Morton, Chem. Soc. Rev., 2011, 40, 1857-1869; (f) M. P. Doyle, R. Duffy, M. Ratnikov and Zhou, Chem. Rev., 2010, 110, 704-724; (g)L. H. M. L. Davies and A. R. Dick, in C-H Activation, ed. J. Q. Yu and Z. Shi, 2010, vol. 292, pp. 303-345; (h) C. N. Slattery, A. Ford and A. R. Maguire, Tetrahedron, 2010, 66, 6681-6705; (i) H. M. L. Davies and J. R. Manning, Nature, 2008, 451, 417-424; (j) H. M. L. Davies and

R. E. J. Beckwith, *Chem. Rev.*, 2003, **103**, 2861–2903; (k)
M. P. Doyle and D. C. Forbes, *Chem. Rev.*, 1998, **98**, 911–935.

- M. T. Doyle and D. C. Forbes, *Chem. Rev.*, 1998, 98, 911–933.
 3 (a) J. H. Hansen, T. M. Gregg, S. R. Ovalles, Y. J. Lian, J. Autschbach and H. M. L. Davies, *J. Am. Chem. Soc.*, 2011, 133, 5076–5085; (b) A. DeAngelis, V. W. Shurtleff, O. Dmitrenko and J. M. Fox, *J. Am. Chem. Soc.*, 2011, 133, 1650–1653; (c) K. Takeda, T. Oohara, M. Anada, H. Nambu and S. Hashimoto, *Angew. Chem., Int. Ed.*, 2010, 49, 6979–6983; (d) K. P. Kornecki, J. F. Briones, V. Boyarskikh, F. Fullilove, J. Autschbach, K. E. Schrote, K. M. Lancaster, H. M. L. Davies and J. F. Berry, *Science*, 2013, 342, 351–354; (e) C. P. Owens, A. Varela-Alvarez, V. Boyarskikh, D. G. Musaev, H. M. L. Davies and S. B. Blakey, *Chem. Sci.*, 2013, 4, 2590–2596.
- 4 (a) J. C. Wang, Z. J. Xu, Z. Guo, Q. H. Deng, C. Y. Zhou,
 X. L. Wan and C. M. Che, *Chem. Commun.*, 2012, 48, 4299–4301; (b) H. Suematsu and T. Katsuki, *J. Am. Chem. Soc.*, 2009, 131, 14218–14219; (c) J. C. Wang, Y. Zhang, Z. J. Xu,
 V. K. Y. Lo and C. M. Che, *ACS Catal.*, 2013, 3, 1144–1148.
- 5 Y. Cai, S. F. Zhu, G. P. Wang and Q. L. Zhou, *Adv. Synth. Catal.*, 2011, 353, 2939–2944.
- 6 (a) M. P. Doyle, M. Ratnikov and Y. Liu, Org. Biomol. Chem., 2011, 9, 4007–4016; (b) H. M. L. Davies and J. R. Denton, Chem. Soc. Rev., 2009, 38, 3061–3071.
- 7 (a) C. N. Slattery and A. R. Maguire, Tetrahedron Lett., 2013, 54, 2799-2801; (b) C. S. Jungong and A. V. Novikov, Tetrahedron: Asymmetry, 2013, 24, 151-155; (c) C. N. Slattery and A. R. Maguire, Org. Biomol. Chem., 2011, 9, 667-669; (d) Y. Natori, M. Anada, S. Nakamura, H. Nambu and S. Hashimoto, Heterocycles, 2006, 70, 635-646; (e) T. Takahashi, H. Tsutsui, M. Tamura, S. Kitagaki, M. Nakajima and S. Hashimoto, Chem. Commun., 2001, 1604–1605; (f) M. Anada, N. Watanabe and S. Hashimoto, Chem. Commun., 1998, 1517-1518; (g) M. Anada and S. Hashimoto, Tetrahedron Lett., 1998, 39, 79-82; (h) M. Anada and S. Hashimoto, Tetrahedron Lett., 1998, 39, 9063-9066; (i) S. Hashimoto, N. Watanabe and S. Ikegami, Synlett, 1994, 5, 353-355; (j) S. Hashimoto, N. Watanabe, T. Sato, M. Shiro and S. Ikegami, Tetrahedron Lett., 1993, 34, 5109-5112.
- 8 (a) C. J. Flynn, C. J. Elcoate, S. E. Lawrence and A. R. Maguire, J. Am. Chem. Soc., 2010, 132, 1184–1185; (b) C. N. Slattery, L. A. Clarke, S. O'Neill, A. Ring, A. Ford and A. R. Maguire, Synlett, 2012, 23, 765–767; (c) C. N. Slattery, L. A. Clarke, A. Ford and A. R. Maguire, Tetrahedron, 2013, 69, 1297–1301.
- 9 (a) W. I. Dzik, X. Xu, X. P. Zhang, J. N. H. Reek and B. de Bruin, J. Am. Chem. Soc., 2010, 132, 10891-10902; (b)
 H. J. Lu, W. I. Dzik, X. Xu, L. Wojtas, B. de Bruin and X. P. Zhang, J. Am. Chem. Soc., 2011, 133, 8518-8521.
- 10 (a) X. Xu, S. F. Zhu, X. Cui, L. Wojtas and X. P. Zhang, Angew. Chem., Int. Ed., 2013, 52, 11857–11861; (b) X. Xu, H. J. Lu,
 J. V. Ruppel, X. Cui, S. L. de Mesa, L. Wojtas and
 X. P. Zhang, J. Am. Chem. Soc., 2011, 133, 15292–15295; (c)
 S. F. Zhu, X. Xu, J. A. Perman and X. P. Zhang, J. Am. Chem. Soc., 2010, 132, 12796–12799; (d) Y. Chen,
 J. V. Ruppel and X. P. Zhang, J. Am. Chem. Soc., 2007, 129,

12074–12075; (e) S. Zhu, J. A. Perman and X. P. Zhang, Angew. Chem., Int. Ed., 2008, 47, 8460–8463.

- 11 X. Cui, X. Xu, H. J. Lu, S. F. Zhu, L. Wojtas and X. P. Zhang, *J. Am. Chem. Soc.*, 2011, **133**, 3304–3307.
- 12 X. Cui, X. Xu, L. Wojtas, M. M. Kim and X. P. Zhang, J. Am. Chem. Soc., 2012, **134**, 19981–19984.
- 13 M. P. Sibi, S. Manyem and J. Zimmerman, *Chem. Rev.*, 2003, **103**, 3263–3295.
- 14 (a) Y. Chen, K. B. Fields and X. P. Zhang, J. Am. Chem. Soc., 2004, 126, 14718–14719; (b) M. P. Doyle, Angew. Chem., Int. Ed., 2009, 48, 850–852.
- 15 Previously reported procedures can be found in: (a) Y. Chen and X. P. Zhang, J. Org. Chem., 2007, 72, 5931–5934; (b)
 D. Casarini, L. Lunazzi and A. Mazzanti, J. Org. Chem., 2008, 73, 2811–2818; (c) R. L. Blankespoor, T. DeVries, E. Hansen, J. M. Kallemeyn, A. M. Klooster, J. A. Mulder, R. P. Smart and D. A. V. Griend, J. Org. Chem., 2002, 67, 2677–2681; (d) E. Milczek, N. Boudet and S. Blakey, Angew. Chem., Int. Ed., 2008, 47, 6825–6828; (e) J. Ranta, T. Kumpulainen, H. Lemmetyinen and A. Efimov, J. Org. Chem., 2010, 75, 5178–5194; (f) T. I. Houjeiry, S. L. Poe and

D. T. McQuade, Org. Lett., 2012, 14, 4394-4397; (g)
H. Liang and M. A. Ciufolini, Chem.-Eur. J., 2010, 16, 13262-13270; (h) J. K. Crandall, W. W. Conover and J. B. Komin, J. Org. Chem., 1975, 40, 2042-2044; (i)
J. C. Jung, R. Kache, K. K. Vines, Y. S. Zheng, P. Bijoy, M. Valluri and M. A. Avery, J. Org. Chem., 2004, 69, 9269-9284; (j) B. M. Trost, A. B. Pinkerton and M. Seidel, J. Am. Chem. Soc., 2001, 123, 12466-12476. See ESI.[†]

- 16 D. F. Taber and E. H. Petty, J. Org. Chem., 1982, 47, 4808–4809.
- 17 Elevated temperatures were required for the current catalytic system to alkylate C-H bonds adjacent to alkyl groups with decreased stereoselectivity.
- 18 (a) R. M. Hoyte and D. B. Denney, J. Org. Chem., 1974, 39, 2607–2612; (b) H. G. Korth, H. Trill and R. Sustmann, J. Am. Chem. Soc., 1981, 103, 4483–4489.
- (a) C. S. Jungong, J. P. John, J. P. Bequette and A. V. Novikov, *Heterocycles*, 2009, 78, 2531–2539; (b) H. Ratni, D. Blum-Kaelin, H. Dehmlow, P. Hartman, P. Jablonski, R. Masciadri, C. Maugeais, A. Patiny-Adam, N. Panday and M. Wright, *Bioorg. Med. Chem. Lett.*, 2009, 19, 1654–1657.