

# Aspirin use and pancreatic cancer risk A systematic review of observational studies

Jinjin Sun, PhD, MD<sup>a</sup>, Yanxun Li, Master<sup>a,\*</sup>, Lili Liu, Master<sup>b</sup>, Zhijia Jiang, Master<sup>a</sup>, Geng Liu, Master<sup>a</sup>

### Abstract

**Objectives:** Although there is evidence that aspirin might be able to prevent pancreatic cancer, the findings have been inconsistent. In this paper, we conducted a meta-analysis of observational studies to examine the relationship between aspirin use and the risk of pancreatic cancer.

**Methods:** We identified potential studies by searching the MEDLINE, EMBASE, and Wangfang (Chinese database) database (from 1967 to March 2017) and by reviewing the bibliography of relevant publications. Random effects model was used to calculate odds ratio (OR) and 95% confidence interval. The Cochran Q statistic (significance level at P < .1) was used to assess heterogeneity in this study. The author adopted weighted regression method of Egger to assessed publication bias.

**Results:** A total of 12 studies involving 4748 pancreatic cancer cases, were included in the meta-analysis. The study reflected that there was no signification association between aspirin use and mortality risk of pancreatic cancer. Aspirin use might reduce the incidence of pancreatic cancer. Specifically, there was a high signification association between frequent aspirin use and reduced pancreatic cancer incidence, without heterogeneity. In addition, there was a high signification association between duration of aspirin use more than 5 years and reduced pancreatic cancer incidence, without obvious heterogeneity among the original studies.

**Conclusions:** In summary, this meta-analysis suggested that the aspirin use might be negatively related to the incidence risk of pancreatic cancer. Specifically, the frequency and duration of aspirin use might play an important role in decreasing the incidence of pancreatic cancer.

**Abbreviations:** CI = confidence interval, NOS = Newcastle-Ottawa scale, NSAIDs = non-steroidal anti-inflammatory drugs, OR = odds ratio, RR = relative risk.

Keywords: aspirin, meta-analysis, pancreatic cancer, risk

# 1. Introduction

Pancreatic cancer is one of the most common gastrointestinal tumors and is becoming one of the main causes of cancer related

Editor: Kelvin Ng.

JS and YL contributed equally to the work and were co-first authors.

All analyses in this systematic review and meta-analysis were based on previous published studies that met ethical guidelines.

All procedures performed in studies involving human participants were in accordance with the ethical standards of the institutional and/or national research committee and with the 1964 Helsinki declaration and its later amendments or comparable ethical standards.

Informed consent was obtained from all individual participants included in the study.

The authors have no funding to disclose.

The authors have no conflicts of interest to disclose.

Supplemental Digital Content is available for this article.

<sup>a</sup> Department of Hepatopancreatobiliary Surgery, The Second Hospital of Tianjin Medical University, Tianjin Medical University, <sup>b</sup> Pediatric Surgery, Tianjin Children's Hospital, Tianjin, China.

\* Correspondence: Yanxun Li, The Second Hospital of Tianjin Medical University, Tianjin, China (e-mail: tjmu2535@163.com).

Copyright © 2019 the Author(s). Published by Wolters Kluwer Health, Inc. This is an open access article distributed under the Creative Commons Attribution License 4.0 (CCBY), which permits unrestricted use, distribution, and reproduction in any medium, provided the original work is properly cited.

How to cite this article: Sun J, Li Y, Liu L, Jiang Z, Liu G. Aspirin use and pancreatic cancer risk: a systematic review of observational studies. Medicine 2019;98:51(e18033).

Received: 23 April 2019 / Received in final form: 11 September 2019 / Accepted: 19 October 2019

http://dx.doi.org/10.1097/MD.000000000018033

deaths in the world.<sup>[1]</sup> Difficulties in early diagnosis, local invasion, and rapid progression are the characteristics of pancreatic cancer, which has a high degree of malignant disease and a mortality almost equal to its incidence.<sup>[1,2]</sup> A Cancer Statistics Report in 2017 for Americans showed that there were 53,670 new cases of pancreatic cancer diagnosed and an incidence of 43,090 deaths. The incidence of pancreatic cancer is fourth of the most common types of malignant tumors.<sup>[2]</sup> Therefore, it is highly urgent to identify potential chemoprevention agents for pancreatic cancer.

Aspirin, a classic and remarkable drug in the non-steroidal anti-inflammatory drugs (NSAIDs) family, has been extensively researched in cardiovascular disease and has been widely used for the treatment of pain, fever, and other inflammatory conditions for more than a century.<sup>[3]</sup> Aspirin shows major pharmacological effects by inhibiting both COX-1 and COX-2.<sup>[4]</sup> Large-scale studies have showed that the overproduction of COX-2 in pancreatic lesions is similar to many other malignant tissues.<sup>[5,6]</sup> Inhibition of cyclooxygenase (COX) enzymes by NSAIDs might inhibit cell proliferation and tumor angiogenesis.<sup>[7,8]</sup> As a potential anti-tumor agent, aspirin has been widely studied for chemoprevention of various cancers, including colorectal, breast, prostate, esophageal, gastric, lung, ovarian, and pancreatic cancer.<sup>[9-19]</sup> The laboratory studies have demonstrated that inhibition of COX-2 activity might be an effective preventive method for the incidence of pancreatic cancer.<sup>[20,21]</sup>

However, it remains controversial between aspirin use and risk of pancreatic cancer. There are several studies on the above controversial issues. Larsson et al<sup>[22]</sup> found no association between aspirin use and pancreatic cancer risk. In 2007, Capurso

et al<sup>[23]</sup> concluded that there was no relationship between the use of aspirin and pancreatic cancer risk in low, intermediate, or high exposure groups by carrying out a meta-analysis, which included 8 studies. But recent findings are somewhat different from the above conclusions. Cui et al<sup>[24]</sup> showed that pancreatic cancer risk might be reduced by using high-dose aspirin. In 2015, Zhang et al<sup>[25]</sup> carried out a meta-analysis of 12 studies, which included 8 case–controls and 4 cohorts. They concluded use of aspirin might have a potential to decrease the incidence of pancreatic carcinoma.

Thus, it is essential to further discuss the relationship between use of aspirin and pancreatic cancer risk. In order to study the possibility that aspirin use might decrease the risk of pancreatic cancer, a systematic review and meta-analysis, which contained 12 observational studies was performed.

# 2. Materials and methods

#### 2.1. Search strategy

The authors searched Embase, Wangfang (Chinese database) and PubMed databases from inception dates to March 12017. We used the following search terms: (Pancreatic cancer OR Pancreatic Neoplasm OR Pancreatic ductal adenocarcinoma) AND (Aspirin OR ASA). We searched ClinicalTrials.gov for unpublished studies. Moreover, the authors also searched the reference lists of the retrieved articles and it was helpful for finding potential related research.

#### 2.2. Study selection

The authors identified studies that met the inclusion criteria:

- only case control studies, cohort studies, or RCT are included in the study;
- (2) these studies must be related to the study of the relationship between aspirin use and pancreatic cancer risk (including pancreatic cancer incidence or mortality);
- (3) an adjusted odds ratio (OR) or relative risk (RR) with 95% confidence intervals (CIs) were provided.

Regarding duplicate publications, the author only selected the most accurate and complete studies.

# 2.3. Study quality assessment

The authenticity and quality of the included studies were assessed by using the Newcastle-Ottawa scale (NOS).<sup>[26]</sup> The NOS assessment was studied from 3 broad perspectives and got the highest score of 9 points. The risk of the following bias categories was allocated according to the NOS score of each study: low bias risk (7–9 points), moderate risk bias (4–6 points), and high bias risk (<4 points).

The literature search, study selection, and data extraction were conducted independently by 2 investigators (Yanxun Li and Lili Liu). Any disagreements were resolved by discussion between the 2 investigators.

#### 2.4. Data extraction

Using standardized data collection form, the following useful data was obtained from all the selected studies: name (together with the first author's name and publication year), study design, study period, study follow-up, study sample size (including both the numbers of cases and controls or the cohort size), study

outcomes, the quality score of each study, the ORs, and RRs with corresponding 95% CIs for each category. The supplementary files of each study were also reviewed. Some detailed information was obtained by contacting the authors.

#### 2.5. Statistical analysis

In this meta-analysis, the efficiency measure was its related OR and 95% CI. Since the absolute risk of pancreatic cancer is low and OR is mathematically close to the RR in case–control studies, OR was selected to access all the results.<sup>[27]</sup> Taking the consideration of possible heterogeneity caused by different study designs and different assessments of aspirin use, a random-effect model using the DerSimonian and Kacker method<sup>[28]</sup> was used to solve above problem. We used the Cochran Q statistic (significance level at P < .1) and by estimating  $I^2$  to assessed heterogeneity.<sup>[29]</sup> Low heterogeneity, moderate heterogeneity, and high heterogeneity were regarded by  $I^2$  statistic.<sup>[29]</sup> Publication bias was tested by the weighted regression method of Egger et al,<sup>[30]</sup> and P value of <.05 represented statistical significance for publication bias. We used STATA 13.0 (Stata Corp, College Station, TX) to deal with all statistical data.

# 3. Results

#### 3.1. Characteristics of selected studies

About 600 potentially publications were yielded in initial search. And then, 565 studies were excluded because their titles and abstracts were not match to the meta-analysis. The full texts of all potentially studies were carefully reviewed, 12 studies were eligible for inclusion in our meta-analysis (see Fig. 1).

The main characteristics of the 12 included studies (6 casecontrol, 5 cohort studies and 1 population-based study) are shown in Table 1. A total of 12 studies with 4748 pancreatic cancer cases and more than 252,025 healthy controls were available for this meta-analysis. Ten studies addressed use of aspirin in the incidence of pancreatic cancer. We analyzed the relationship between aspirin use and tumor related mortality in 2 cohort studies. The time for the studies was published from 2002 to 2017 year. Of the 12 included studies, eight studies were conducted in the United States, and the participants of the other four studies were Australian, English, Chinese, and Italian. More detailed information is provided in Supplementary Table 2, http://links.lww.com/MD/D416.

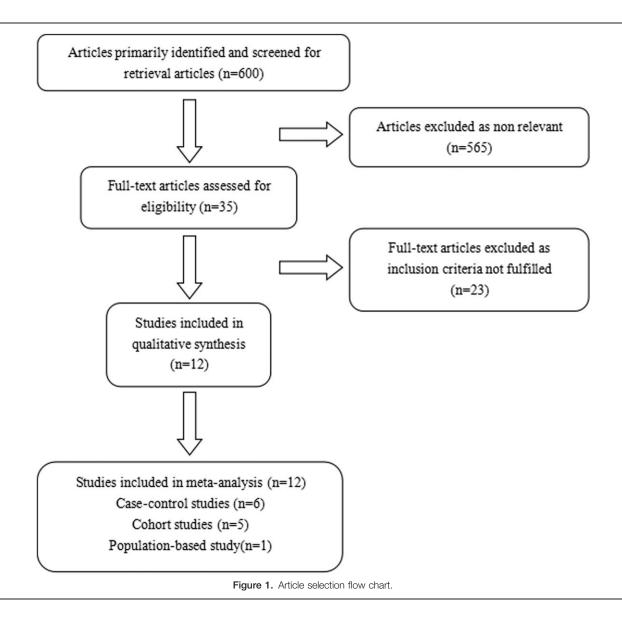
# 3.2. Aspirin use and the mortality risk of pancreatic cancer

A total of 2 studies were enrolled to investigate the association between aspirin use and the mortality risk of pancreatic cancer. Combined analyses inferred that the use of aspirin was not related to the mortality of pancreatic carcinoma (OR=0.94; 95% CI= 0.73-1.22). Test for heterogeneity showed that there was no statistical significance (P=.823;  $I^2$ =0.0%; Fig. 2).

# 3.3. Aspirin use and the incidence risk of pancreatic cancer

#### 1. Regular use of aspirin

This comprehensive analysis contained 10 studies and revealed pancreas-cancer incidence might be decreased by



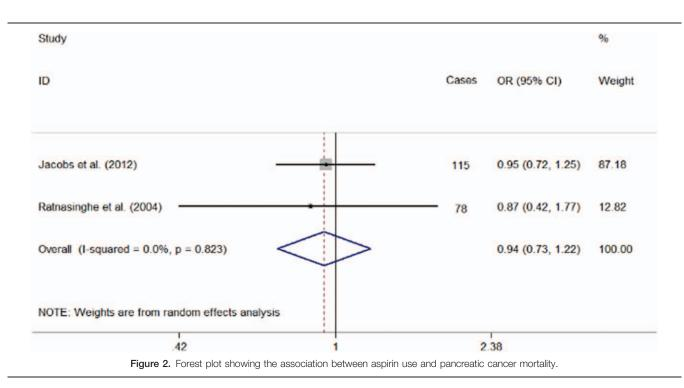
using aspirin (OR=0.82; 95% CI=0.68-0.98) with high heterogeneity (P=.001;  $I^2=75.6\%$ ; Fig. 3). For the cohort studies, the pooled estimate OR was 0.78 (95% CI=0.55-1.12;  $I^2 = 83.50\%$  and 0.84 (95% CI=0.66-1.06;  $I^2 =$ 

73.20%) for the case-control studies. Nevertheless, amongst this studies might exist high heterogeneity. Sensitivity analysis showed that eliminating any one of the studies did not substantially change the overall estimate, with an OR range

Table 1   Characteristics of included studies.										
No.	First author	Year	Country	Study design						
1	Menezes et al <sup>[47]</sup>	2002	USA	Case-control						
2	Anderson et al <sup>[48]</sup>	2002	USA	Cohort						
3	Schernhamer et al <sup>[49]</sup>	2004	USA	Cohort						
4	Ratnasinghe et al <sup>[50]</sup>	2004	USA	Cohort						

No.	First author	Year	Country	Study design	Cases	Controls or cohort size	Study period	Follow up (yr)
1	Menezes et al <sup>[47]</sup>	2002	USA	Case-control	194	528	1982–1998	NA
2	Anderson et al <sup>[48]</sup>	2002	USA	Cohort	80	28,283	1992-1999	7
3	Schernhamer et al <sup>[49]</sup>	2004	USA	Cohort	161	88,378	1980–1998	18
4	Ratnasinghe et al <sup>[50]</sup>	2004	USA	Cohort	78	22,756	1971-1992	21
5	Bradley et al <sup>[51]</sup>	2010	UK	Case-control	1141	7954	1995-2006	NA
6	Bonifazi et al <sup>[52]</sup>	2010	Italy	Case-control	308	477	1991-2008	NA
7	Tan et al <sup>[53]</sup>	2011	USA	Case-control	740	1043	2004-2010	NA
8	Jacobs et al <sup>[54]</sup>	2012	USA	Cohort	115	100,139	1992-2008	17
9	Streicher et al <sup>[55]</sup>	2014	USA	Case-control	362	690	2005-2009	NA
10	Kho et al <sup>[56]</sup>	2016	Australia	Case-control	522	653	2007-2011	5
11	Cao et al <sup>[57]</sup>	2016	USA	Cohort	286	321	1980-2012	32
12	Risch et al <sup>[19]</sup>	2017	China	Population-based	761	794	2006-2011	NA

NA=not available.



from 0.78 (95% CI=0.65–0.94) to 0.86 (95% CI=0.72–1.02). An Egger linear regression test (P=.615) did not give us an evidence of publication bias.

# 2. Subgroups analysis

(1) the dose of aspirin use

In our analysis by using incidence as an independent endpoint, we did not find the beneficial effect of large dose of aspirin on pancreas-cancer incidence (OR, 0.95; 95% CI 0.90–1.01; P=.098;  $I^2=47.7\%$ ). And the same result was seen in the low-dose aspirin intake studies. Above analysis showed that it was no signification association between low-dose aspirin intake and risk for pancreatic cancer (OR, 0.89; 95% CI 0.73–1.07; P=.209;  $I^2=$ 76.0%).

(2) frequency of aspirin use

The use of aspirin was significantly associated with the prevention of pancreatic cancer. Similar results were found in both high-frequency (OR = 0.67; 95% CI=0.51-0.87; P=.003) and low-frequency (OR = 0.76; 95% CI=0.62-0.95; P=.015) aspirin use. No significant heterogeneity was existed in the both high-frequency (P=.117;  $I^2=53.3\%$ ) and low-frequency aspirin use studies (P=.199;  $I^2=38\%$ ).

(3) duration of aspirin use

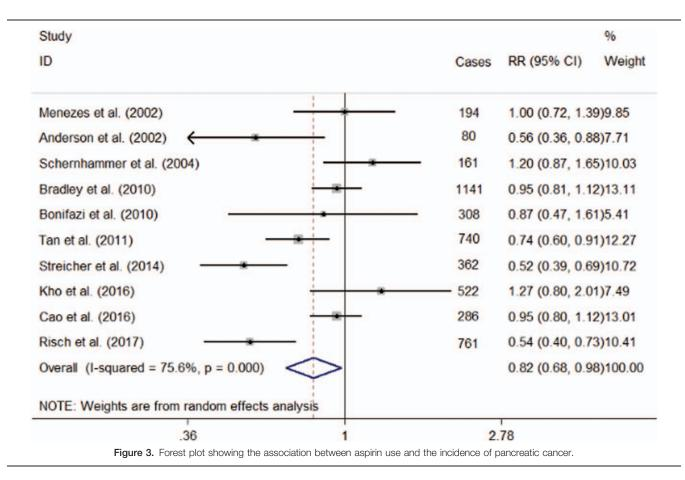
In this meta-analysis, we also studied whether the risk of pancreatic cancer was related with duration of aspirin use. The analysis of 6 studies suggested that if duration of aspirin use was <5 years, it would not decrease the pancreas-cancer incidence (OR=0.78; 95% CI=0.59–1.04; P=.096), with heterogeneity (P=.002;  $I^2=74.2\%$ ). In addition, 7 studies revealed that duration more than 5 years was significantly related with a decrease in pancreas-cancer incidence (OR=0.76; 95% CI=0.64–0.91; P=.003), without obvious heterogeneity among the original studies (P=.122;  $I^2=40.4\%$ ).

#### 4. Discussion

In spite of great progress in diagnosis and treatment, neoplastic disease is still one of the main causes of morbidity and mortality.<sup>[2]</sup> More and more evidences indicate that aspirin used as an adjuvant therapy for cancer may reduce metastasis and increase the survival rate of cancer patients.<sup>[31]</sup> In the present study, we indicated that aspirin use may lower pancreatic cancer risk.

In this article we explored whether there is a relationship between the dosage of aspirin and the mortality of pancreatic cancer. However, combined analyses inferred that there was no significant association between aspirin use and pancreatic cancer mortality. The authors known that this discovery should be interpreted cautiously, because a small amount of research is included. However, another study showed that taking aspirin daily for at least 5 years might significantly reduce pancreas-cancer mortality (hazard ratio (HR)=0.25; 95% CIs=0.07-0.92).<sup>[31]</sup>

The authors studied the relationship between the use of aspirin and pancreas-cancer incidence. This meta-analysis supported the mechanistic hypothesis that use of aspirin was negatively related to pancreatic cancer risk (OR=0.82; 95% CI=0.68-0.98; P=.029). The meta-analysis by Zhang et al<sup>[25]</sup> was found that aspirin use might reduce the incidence of pancreatic cancer (OR = 0.77; 95% CI=0.62-0.96). This conclusion was consistent with our result. However, the discovery of our meta-analysis is not exactly the same as previous meta-analysis.<sup>[22]</sup> That article indicated that the use of aspirin has nothing to do with a reduced risk of pancreatic carcinoma.<sup>[22]</sup> One study<sup>[32]</sup> found that taking aspirin was related to pancreatic cancer risk. In addition, taking aspirin has shown an inhibitory effect on pancreatic carcinoma in both in vitro and in vivo studies. Our meta-analysis showed that pancreatic cancer incidence might be decreased by using aspirin. However, we realized that a high heterogeneity was existed in our study (P=.001;  $I^2=75.6\%$ ). It is necessary to carry on subanalysis.



We studied the potential effects of the dose, frequency and duration of aspirin use. In this article we found that taking aspirin in low dose was not statistically related to reduced risk for pancreatic carcinoma (OR, 0.89; 95% CI=0.73-1.07; P=.209;  $I^2 = 76.0\%$ ). And we also found that using large dose of aspirin might have no effect influence on the incidence of pancreatic cancer (OR, 0.95; 95% CI=0.90–1.01; P=.098;  $I^2=47.7\%$ ). One study<sup>[24]</sup> suggested that high-dose aspirin use might reduce pancreatic cancer risk (OR=0.88; 95% CI=0.76-1.01; P =.069); when a study<sup>[33]</sup> that the risk of death was removed from this meta-analysis, the overall risk estimates related with the impact of large-dose aspirin use on cancer risk were significant (OR = 0.78; 95% CI = 0.64 - 0.95; P = .014).<sup>[24]</sup> Another study<sup>[23]</sup> did not find chemopreventive effects on pancreatic cancer by using NSAIDs. Our meta-analysis found that not only highfrequency (OR=0.67; 95% CI=0.51-0.87; P=.003) but also low-frequency aspirin use (OR=0.76; 95% CI=0.62-0.95; P=.015) might lead to a significant decline in pancreatic cancer incidence. No significant heterogeneity was existed in the both high-frequency (P = .117;  $I^2 = 53.3\%$ ) and low-frequency aspirin use studies (P=.199;  $I^2=38\%$ ). We have not found that continuous use of aspirin has a great risk for the incidence of pancreatic cancer.

We also found that aspirin use duration more than 5 years was significantly related with a decline in the incidence of pancreatic cancer (OR=0.76; 95% CI=0.64–0.91; P=.003), without obvious heterogeneity among the original studies (P=.122;  $I^2$ =40.4%). Taking aspirin might slow down cancerization rather than prevent initial tumor progression.<sup>[34]</sup> Rothwell et al<sup>[31]</sup> revealed that daily use of aspirin might reduce mortality

among several common tumors. The lengthening of the duration of treatment increases the benefit.<sup>[31]</sup> However, 1 study by Cook et al<sup>[35]</sup> indicated that low-dose aspirin use (75–100 mg) over a 10-year treatment did not lower pancreatic cancer risk.

The molecular mechanisms of aspirin against pancreatic carcinogenesis have been revealed by many experimental researches. Aspirin appears to modulate Wnt signaling at multiple levels including effector pathways of COX-2/PGE2, activity of the  $\beta$ -catenin destruction complex, and the expression of key Wnt target genes involved in tumorigenesis.<sup>[36]</sup> NO-aspirin showed a good suppression of iNOS, COX-2, and β-catenin protein expressions corresponding to inhibition of pancreatic tumorigenesis.<sup>[37]</sup> In addition, 1 study suggests that the proliferation of pancreatic cancer cells might be inhibited by taking aspirin and this might be associated with the activity of GSK-3β.<sup>[38]</sup> Nuclear factor κ B and COX-2 play a critical role in the progress of pancreatic cancer and their biological functions might be suppressed by using aspirin.<sup>[39]</sup> Taking aspirin may have potential to inhibit the activation of EGFR in pancreatic carcinoma.<sup>[40]</sup> Cancer cell proliferation might be inhibited by using aspirin which may have potential to modulate the c-MYC oncoprotein.<sup>[41]</sup> Laboratory studies have shown that aspirin is an ideal candidate for the prevention of tumorigenesis and cannot be ignored in the treatment of malignant tumors.

There are a lot of studies about drug treatment of pancreatic cancer. Combination of gemcitabine and S-1 may be more effective than gemcitabine alone in the treatment of pancreatic cancer.<sup>[42]</sup> Recently many epidemiological studies have demonstrated the association between aspirin use and cancer risk. A meta-analysis by Tian et al<sup>[43]</sup> indicated that NSAIDs were

significantly related to reduced risk for gastric tumor (OR=0.81; 95% CI=0.73-0.89). Rothwell et al<sup>[31]</sup> reported that taking aspirin could decrease cancer-related death. As the time of treatment was prolonged, the benefit might also increase. Bosetti et al<sup>[44]</sup> conducted a systematic review, which discussed the association between aspirin use and pancreatic carcinoma risk. However, the study did not suggest the beneficial role of aspirin in risk for pancreatic cancer. In 2014, Wolf et al<sup>[45]</sup> suggested that there was no correlation between aspirin and the incidence of perioperative bleeding, blood transfusion demand, or the incidence of major postoperative complications. And the study also suggested that daily aspirin therapy was effective and that the continuous use of aspirin should be considered acceptable especially for those who needed antiplatelet therapy. Therefore, the abovementioned published literature might support our findings that aspirin use was related to risk of pancreatic cancer.

Several limitations should be analyzed. The possibility of exposure misclassification for aspirin intake might be one of the limitations. The high and low dose range of aspirin was different in the initial study, because different questionnaires or scales were used to assess aspirin intake. We tried to minimize this inaccuracy by collecting the most similar data across the analysis. Second, this meta-analysis might exist significant heterogeneity. The present existed heterogeneity might be related with geographic area, sex, learning quality, and use-method of aspirin. This may have an impact on our results. In future, we need to conduct a detailed subgroup analysis with stratified the data into subgroups. Third, the possible publication bias might exist in this study. Hopewell et al<sup>[46]</sup> suggested that the studies with positive results might be relatively easier to be published than negative results. Although it was difficult to exclude all possibility publication bias, no evidence was found in the Egger regression model.

In summary, this meta-analysis suggested that the use of aspirin might be negatively associated with the incidence risk of pancreatic cancer. Specifically, the frequency and duration of aspirin use might play an important role in decreasing the incidence of pancreatic cancer. However, there was no signification association between use of aspirin and mortality risk of pancreatic cancer. Considering the limitations in our study, it is urgent to design high relevant large clinical trials in the future.

#### Acknowledgments

Thanks to all investigators who offered help in the systematic meta-analysis.

# **Author contributions**

- Conceptualization: Jinjin Sun, Yanxun Li.
- Data curation: Jinjin Sun, Yanxun Li, Zhijia Jiang.
- Formal analysis: Jinjin Sun, Yanxun Li, Zhijia Jiang.
- Investigation: Jinjin Sun, Yanxun Li.
- Methodology: Jinjin Sun, Yanxun Li.
- Project administration: Jinjin Sun, Yanxun Li.
- Resources: Yanxun Li, Lili Liu.
- Software: Yanxun Li, Lili Liu, Zhijia Jiang.
- Supervision: Yanxun Li, Lili Liu.
- Validation: Yanxun Li, Lili Liu.
- Visualization: Yanxun Li, Lili Liu.
- Writing original draft: Yanxun Li, Lili Liu.
- Writing review & editing: Yanxun Li, Lili Liu.

# References

- Vincent A, Herman J, Schulick R, et al. Pancreatic cancer. Lancet 2011;378:607–20.
- [2] Siegel RL, Miller KD, Jemal A. Cancer statistics, 2017. CA Cancer J Clin 2017;67:7–30.
- [3] Langley RE, Burdett S, Tierney JF, et al. Aspirin and cancer: has aspirin been overlooked as an adjuvant therapy? Br J Cancer 2011;105:1107– 13.
- [4] Simmons DL, Botting RM, Hla T. Cyclooxygenase isozymes: the biology of prostaglandin synthesis and inhibition. Pharmacol Rev 2004;56:387– 437.
- [5] Maitra A, Ashfaq R, Gunn CR, et al. Cyclooxygenase 2 expression in pancreatic adenocarcinoma and pancreatic intraepithelial neoplasia: an immunohistochemical analysis with automated cellular imaging. Am J Clin Pathol 2002;118:194–201.
- [6] Hermanova M, Trna J, Nenutil R, et al. Expression of COX-2 is associated with accumulation of p53 in pancreatic cancer: analysis of COX-2 and p53 expression in premalignant and malignant ductal pancreatic lesions. Eur J Gastroenterol Hepatol 2008;20:732–9.
- [7] Telliez A, Furman C, Pommery N, et al. Mechanisms leading to COX-2 expression and COX-2 induced tumorigenesis: topical therapeutic strategies targeting COX-2 expression and activity. Anticancer Agents Med Chem 2006;6:187–208.
- [8] Jiang MJ, Dai JJ, Gu DN, et al. Aspirin in pancreatic cancer: chemopreventive effects and therapeutic potentials. Biochim Biophys Acta 2016;1866:163–76.
- [9] Paleari L, Puntoni M, Clavarezza M, et al. PIK3CA mutation, aspirin use after diagnosis and survival of colorectal cancer. A systematic review and meta-analysis of epidemiological studies. Clin Oncol (R Coll Radiol) 2016;28:317–26.
- [10] Chan AT, Ogino S, Fuchs CS. Aspirin use and survival after diagnosis of colorectal cancer. JAMA 2009;302:649–58.
- [11] Holmes MD, Chen WY, Li L, et al. Aspirin intake and survival after breast cancer. J Clin Oncol 2010;28:1467–72.
- [12] Zhong S, Zhang X, Chen L, et al. Association between aspirin use and mortality in breast cancer patients: a meta-analysis of observational studies. Breast Cancer Res Treat 2015;150:199–207.
- [13] Downer MK, Allard CB, Preston MA, et al. Regular aspirin use and the risk of lethal prostate cancer in the physicians' health study. Eur Urol 2017;72:821–7.
- [14] van Staalduinen J, Frouws M, Reimers M, et al. The effect of aspirin and nonsteroidal anti-inflammatory drug use after diagnosis on survival of oesophageal cancer patients. Br J Cancer 2016;114:1053–9.
- [15] Huang XZ, Chen Y, Wu J, et al. Aspirin and non-steroidal antiinflammatory drugs use reduce gastric cancer risk: A dose-response metaanalysis. Oncotarget 2017;8:4781–95.
- [16] Tilgner J, von Trotha KT, Gombert A, et al. Aspirin, but not tirofiban displays protective effects in endotoxin induced lung injury. PLoS One 2016;11:e161218.
- [17] Zhang D, Bai B, Xi Y, et al. Is aspirin use associated with a decreased risk of ovarian cancer? A systematic review and meta-analysis of observational studies with dose-response analysis. Gynecol Oncol 2016;142:368–77.
- [18] Vaughan LE, Prizment A, Blair CK, et al. Aspirin use and the incidence of breast, colon, ovarian, and pancreatic cancers in elderly women in the Iowa Women's Health Study. Cancer Causes Control 2016;27:1395–402.
- [19] Risch HA, Lu L, Streicher SA, et al. Aspirin use and reduced risk of pancreatic cancer. Cancer Epidemiol Biomarkers Prev 2017;26:68–74.
- [20] Ali S, Banerjee S, Schaffert JM, et al. Concurrent inhibition of NFkappaB, cyclooxygenase-2, and epidermal growth factor receptor leads to greater anti-tumor activity in pancreatic cancer. J Cell Biochem 2010;110:171–81.
- [21] Xu XF, Xie CG, Wang XP, et al. Selective inhibition of cyclooxygenase-2 suppresses the growth of pancreatic cancer cells in vitro and in vivo. Tohoku J Exp Med 2008;215:149–57.
- [22] Larsson SC, Giovannucci E, Bergkvist L, et al. Aspirin and nonsteroidal anti-inflammatory drug use and risk of pancreatic cancer: a metaanalysis. Cancer Epidemiol Biomarkers Prev 2006;15:2561–4.
- [23] Capurso G, Schunemann HJ, Terrenato I, et al. Meta-analysis: the use of non-steroidal anti-inflammatory drugs and pancreatic cancer risk for different exposure categories. Aliment Pharmacol Ther 2007;26:1089–99.
- [24] Cui XJ, He Q, Zhang JM, et al. High-dose aspirin consumption contributes to decreased risk for pancreatic cancer in a systematic review and meta-analysis. Pancreas 2014;43:135–40.

- [25] Zhang YP, Wan YD, Sun YL, et al. Aspirin might reduce the incidence of pancreatic cancer: a meta-analysis of observational studies. Sci Rep 2015;5:15460.
- [26] Stang A. Critical evaluation of the Newcastle-Ottawa scale for the assessment of the quality of nonrandomized studies in meta-analyses. Eur J Epidemiol 2010;25:603–5.
- [27] Greenland S. Quantitative methods in the review of epidemiologic literature. Epidemiol Rev 1987;9:1–30.
- [28] DerSimonian R, Kacker R. Random-effects model for meta-analysis of clinical trials: an update. Contemp Clin Trials 2007;28:105–14.
- [29] Higgins JP, Thompson SG. Quantifying heterogeneity in a meta-analysis. Stat Med 2002;21:1539–58.
- [30] Egger M, Davey SG, Schneider M, et al. Bias in meta-analysis detected by a simple, graphical test. BMJ 1997;315:629–34.
- [31] Rothwell PM, Fowkes FG, Belch JF, et al. Effect of daily aspirin on longterm risk of death due to cancer: analysis of individual patient data from randomised trials. Lancet 2011;377:31–41.
- [32] Shen X, Han L, Ma Z, et al. Aspirin: a potential therapeutic approach in pancreatic cancer. Curr Med Chem 2013;20:4153–62.
- [33] Jacobs EJ, Connell CJ, Rodriguez C, et al. Aspirin use and pancreatic cancer mortality in a large United States cohort. J Natl Cancer Inst 2004;96:524–8.
- [34] Yachida S, Jones S, Bozic I, et al. Distant metastasis occurs late during the genetic evolution of pancreatic cancer. Nature 2010; 467:1114-7.
- [35] Cook NR, Lee IM, Gaziano JM, et al. Low-dose aspirin in the primary prevention of cancer: the Women's Health Study: a randomized controlled trial. JAMA 2005;294:47–55.
- [36] Gala MK, Chan AT. Molecular pathways: aspirin and Wnt signaling-a molecularly targeted approach to cancer prevention and treatment. Clin Cancer Res 2015;21:1543–8.
- [37] Rao CV, Mohammed A, Janakiram NB, et al. Inhibition of pancreatic intraepithelial neoplasia progression to carcinoma by nitric oxidereleasing aspirin in p48 (Cre/+)-LSL-Kras (G12D/+) mice. Neoplasia 2012;14:778–87.
- [38] Ou YQ, Zhu W, Li Y, et al. Aspirin inhibits proliferation of gemcitabineresistant human pancreatic cancer cells and augments gemcitabineinduced cytotoxicity. Acta Pharmacol Sin 2010;31:73–80.
- [39] Ghosh N, Chaki R, Mandal V, et al. COX-2 as a target for cancer chemotherapy. Pharmacol Rep 2010;62:233–44.
- [40] Mattheolabakis G, Papayannis I, Yang J, et al. Phospho-Aspirin (MDC-22) prevents pancreatic carcinogenesis in mice. Cancer Prev Res (Phila) 2016;9:624–34.
- [41] Mitrugno A, Sylman JL, Ngo AT, et al. Aspirin therapy reduces the ability of platelets to promote colon and pancreatic cancer cell

proliferation: Implications for the oncoprotein c-MYC. Am J Physiol Cell Physiol 2017;312:C176–89.

- [42] Li Y, Sun J, Jiang Z, et al. Gemcitabine and S-1 combination chemotherapy versus gemcitabine alone for locally advanced and metastatic pancreatic cancer: a meta-analysis of randomized controlled trials in Asia. J Chemother 2015;27:227–34.
- [43] Tian W, Zhao Y, Liu S, et al. Meta-analysis on the relationship between nonsteroidal anti-inflammatory drug use and gastric cancer. Eur J Cancer Prev 2010;19:288–98.
- [44] Bosetti C, Rosato V, Gallus S, et al. Aspirin and cancer risk: a quantitative review to 2011. Ann Oncol 2012;23:1403–15.
- [45] Wolf AM, Pucci MJ, Gabale SD, et al. Safety of perioperative aspirin therapy in pancreatic operations. Surgery 2014;155:39–46.
- [46] Hopewell S, Loudon K, Clarke MJ, et al. Publication bias in clinical trials due to statistical significance or direction of trial results. Cochrane Database Syst Rev 2009;R6.
- [47] Menezes RJ, Huber KR, Mahoney MC. Regular use of aspirin and pancreatic cancer risk. BMC Public Health 2002;2:18.
- [48] Anderson KE, Johnson TW, Lazovich D, et al. Association between nonsteroidal anti-inflammatory drug use and the incidence of pancreatic cancer. J Natl Cancer Inst 2002;94:1168–71.
- [49] Schernhammer ES, Kang JH, Chan AT, et al. A prospective study of aspirin use and the risk of pancreatic cancer in women. J Natl Cancer Inst 2004;96:22–8.
- [50] Ratnasinghe LD, Graubard BI, Kahle L, et al. Aspirin use and mortality from cancer in a prospective cohort study. Anticancer Res 2004;24:3177– 84.
- [51] Bradley MC, Hughes CM, Cantwell MM, et al. Non-steroidal antiinflammatory drugs and pancreatic cancer risk: a nested case-control study. Br J Cancer 2010;102:1415–21.
- [52] Bonifazi M, Gallus S, Bosetti C. Aspirin use and pancreatic cancer risk. Eur J Cancer Prev 2010;19:352–4.
- [53] Tan XL, Reid LK, Bamlet WR, et al. Aspirin, nonsteroidal antiinflammatory drugs, acetaminophen, and pancreatic cancer risk: a clinicbased case–control study. Cancer Prev Res (Phila) 2011;4:1835–41.
- [54] Jacobs EJ, Newton CC, Gapstur SM, et al. Daily aspirin use and cancer mortality in a large US cohort. J Natl Cancer Inst 2012;104:1208–17.
- [55] Streicher SA, Yu H, Lu L, et al. Case–control study of aspirin use and risk of pancreatic cancer. Cancer Epidemiol Biomarkers Prev 2014;23:1254– 63.
- [56] Kho PF, Fawcett J, Fritschi L, et al. Nonsteroidal anti-inflammatory drugs, statins, and pancreatic cancer risk: a population-based case– control study. Cancer Causes Control 2016;27:1457–64.
- [57] Cao Y, Nishihara R, Wu K, et al. Population-wide impact of long-term use of aspirin and the risk for cancer. JAMA Oncol 2016;2:762–9.