



Factors Associated With Psychological Distress in Health-Care Workers During an Infectious Disease Outbreak: A Rapid Systematic Review of the Evidence

Fuschia M. Sirois^{1*} and Janine Owens²

¹ Department of Psychology, University of Sheffield, Sheffield, United Kingdom, ² School of Clinical Dentistry, University of Sheffield, Sheffield, United Kingdom

Objective: Health-care workers (HCW) are at risk for psychological distress during an infectious disease outbreak, such as the coronavirus pandemic, due to the demands of dealing with a public health emergency. This rapid systematic review examined the factors associated with psychological distress among HCW during an outbreak.

OPEN ACCESS

Edited by:

Roger Mcintyre, University of Toronto, Canada

Reviewed by:

Lorena García-Fernández, Miguel Hernández University of Elche, Spain Felicity Southworth, Public Health England, United Kingdom

> *Correspondence: Fuschia M. Sirois f.sirois@sheffield.ac.uk

Specialty section:

This article was submitted to Mood and Anxiety Disorders, a section of the journal Frontiers in Psychiatry

Received: 30 July 2020 Accepted: 15 December 2020 Published: 28 January 2021

Citation:

Sirois FM and Owens J (2021) Factors Associated With Psychological Distress in Health-Care Workers During an Infectious Disease Outbreak: A Rapid Systematic Review of the Evidence. Front. Psychiatry 11:589545. doi: 10.3389/fpsyt.2020.589545 **Method:** We systematically reviewed literature on the factors associated with psychological distress (demographic characteristics, occupational, social, psychological, and infection-related factors) in HCW during an outbreak (COVID-19, SARS, MERS, H1N1, H7N9, and Ebola). Four electronic databases were searched (2000 to 15 November 2020) for relevant peer-reviewed research according to a pre-registered protocol. A narrative synthesis was conducted to identify fixed, modifiable, and infection-related factors linked to distress and psychiatric morbidity.

Results: From the 4,621 records identified, 138 with data from 143,246 HCW in 139 studies were included. All but two studies were cross-sectional. The majority of the studies were conducted during COVID-19 (k = 107, N = 34,334) and SARS (k = 21, N = 18,096). Consistent evidence indicated that being female, a nurse, experiencing stigma, maladaptive coping, having contact or risk of contact with infected patients, and experiencing quarantine, were risk factors for psychological distress among HCW. Personal and organizational social support, perceiving control, positive work attitudes, sufficient information about the outbreak and proper protection, training, and resources, were associated with less psychological distress.

Conclusions: This review highlights the key factors to the identify HCW who are most at risk for psychological distress during an outbreak and modifying factors to reduce distress and improve resilience. Recommendations are that HCW at risk for increased distress receive early interventions and ongoing monitoring because there is evidence that HCW distress can persist for up to 3 years after an outbreak. Further research needs to track the associations of risk and resilience factors with distress over time and the extent to which certain factors are inter-related and contribute to sustained or transient distress.

Keywords: COVID-19, health-care workers, psychological distress, risk factors, resilience, anxiety, stress, depression

INTRODUCTION

Several outbreaks of viral diseases have posed significant public health threats since 2000. These include SARS, H1N1, H7N9, MERS, EBOLA, and more recently, COVID-19 (see **Supplementary Table 1**). Such outbreaks place a serious strain on the health-care systems that try to contain and manage them, including health-care workers (HCW) who are at increased risk for nosocomial infections (1). In addition to the threat to their own physical health, HCW can experience psychological distress as a collateral cost of the risk of infection and the demands of dealing with a public health emergency (2).

Psychological distress refers to a state of emotional suffering, resulting from being exposed to a stressful event that poses a threat to one's physical or mental health (3). Inability to cope effectively with the stressor results in psychological distress that can manifest as a range of adverse mental health and psychiatric outcomes including depression, anxiety, acute stress, post-traumatic stress, burnout, and psychiatric morbidity. Although psychological distress is often viewed as a transient state that negatively impacts day-to-day and social functioning, it can persist and have longer-term negative effects on mental health (4).

Under normal circumstances, work-related psychological distress in HCW is associated with several short and longterm adverse outcomes. Psychological distress is linked to adverse occupational outcomes including include decreased quality of patient care (5), irritability with colleagues (6), cognitive impairments that negatively impact patient care (7), and intentions to leave one's job (8). HCW who experience psychological distress are also at risk of experiencing adverse personal outcomes including substance misuse (6), and suicide (9). In the context of an infectious disease outbreak, such consequences may amplify and heighten psychological distress. HCW who reported elevated levels of psychological distress during the COVID-19 outbreak also experienced sleep disturbances (10), poorer physical health (11), and a greater number of physical symptoms, including headaches (12). Similarly, HCW during the SARS outbreak disclosed a greater number of somatic symptoms and sleep problems (13), substance misuse and more days off work (14).

Apart from the immediate and short-term impacts on HCW mental health, there is limited but concerning evidence, that working during an infectious outbreak can have lasting and detrimental psychological effects for HCW. In a study of HCW who worked during the SARS outbreak in China, 10 percent experienced high levels of post-traumatic stress (PTS) symptoms when surveyed 3 years later (15). Similarly, HCW who treated patients during the SARS outbreak in Canada reported significantly higher levels of burnout, psychological distress, and post-traumatic stress compared to HCW in other hospitals that did not treat SARS patients when surveyed 13–26 months after the SARS outbreak (14). Lastly, a study of HCW in Hong Kong during the SARS outbreak found that although the levels of perceived stress did not differ between

HCW who worked in high risk and low risk areas initially, 1 year later the stress of the high-risk HCW was significantly increased, and was higher than the stress reported by the low-risk HCW (16). This increased level of stress was also associated with higher levels of depression, anxiety, and posttraumatic stress, indicating a pervasive and sustained negative impact of working during an outbreak on mental health. These findings underscore the importance of understanding the factors that contribute to risk and resilience for psychological distress in HCW.

HCW serve a vital role in treating and managing infected individuals during an infectious disease outbreak such as coronavirus. There is an urgent need to understand the factors that create or heighten risk for distress for HCW and affect their immediate and long-term mental health during the COVID-19 pandemic and other similar outbreaks, as well as those that are protective and may reduce psychological distress. Such knowledge is important for identifying HCW most at risk, and informing strategies and treatments needed to support HCW resilience during and after an outbreak.

This rapid review synthesized the evidence on the factors associated with psychological distress among health-care workers (HCW) during an infectious disease outbreak. The review focused not only on the COVID-19 pandemic, but also on other related coronavirus and influenza outbreaks (SARS, H1N1, H7N9, MERS, and Ebola), to expand the potential evidence base and to increase the potential for the findings to be generalizable across any future infectious disease outbreaks.

This review also introduced a conceptual framework for understanding and classifying the factors that contributed to risk or provided resilience for psychological distress. Based on our early scan of the literature, we grouped factors into three conceptual categories: (1) fixed or unchangeable factors, (2) potentially modifiable factors, and (3) factors related to infection exposure. Fixed factors were viewed as identifying HCW who might be most vulnerable or resilient to distress and, if the former, require extra support and treatment. Sociodemographic factors and other factors related to work role and experience were included in this category. In contrast, modifiable factors were viewed as identifying potential targets for interventions to reduce risk and increase resilience. Social and psychological factors, such as social support, stigma, and psychological resources such as coping styles and personality were included in the modifiable category. Lastly, infectionrelated factors were those that can directly inform hospital procedures and operating policy regarding ways to address and mitigate risk. Factors related to infection exposure and risk of exposure, and the provision of training, resources, and personal protective equipment (PPE) were included in this category.

The key questions addressed by this review were:

- 1) What are the risk factors for psychological distress among HCW during an infectious outbreak?
- 2) What are the factors associated with reduced risk for psychological distress among HCW during an infectious outbreak?

METHODS

Evidence was summarized using a rapid, systematic review approach because of the urgent need to support the mental health of HCW during and after the ongoing novel coronavirus pandemic. Rapid Reviews are a form of systematic review that provide an expedient and useful means of synthesizing the available evidence during times of health crises to inform evidence-based decision making for health policy and practice (17, 18). To accomplish this, rapid reviews take a streamlined approach to systematically reviewing evidence. Modified methods in the current review included: (1) search limited to English language studies; (2) gray literature limited to one search source; (3) no formal critical appraisal of the research.

Data Sources and Searches

The search strategy for this pre-registered rapid review involved searching Medline, PsycInfo, Web of Science, and the first 10 pages of Google Scholar, as well as hand searching references. Search terms included a combination of terms related to health-care workers (e.g., "physicians," "nurses"), and distress (e.g., "stress," "anxiety"). The full search term list is available on PROSPERO (CRD42020178185). We conducted searches in a rolling manner, starting on April 6, 2020, then with updates on June 7, July 2, July 10, July 30, 2020, and November 15, 2020 to capture and integrate the most up-to-date evidence given the ongoing COVID-19 pandemic and the associated rapid release of research.

Study Selection and Data Extraction

We used a predefined search strategy (see full details on PROSPERO, https://www.crd.york.ac.uk/PROSPERO/; registration ID: CRD42020178185). Studies were included in this Review if they were empirical research; published or accepted for publication in peer-reviewed journals; written in English; included participants who were HCW who worked in a hospital environment during a major infectious outbreak (COVID19, SARS, MERS, H1N1, H7N9, Ebola); had a sample size of >80, and included data on factors associated with psychological distress during an outbreak. One investigator screened citations for potential full-text review, and a second investigator conducted the full-text review of each study for inclusion. Exclusions were verified by the other investigator, and disagreements resolved through discussion. Data was extracted by one investigator, entered into a table, and verified by a second investigator. For studies that included tests for multiple measures of psychological distress, we included the study as reporting a significant association with a particular factor if at least one of the measures of distress were significant.

Although rapid reviews do not always include a formal assessment of study quality and risk for bias (18), a lack of a quality assessment can have important implications for the utility of the results (17). Accordingly, we evaluated the methodological quality of the studies in the review using a tool adapted for the current study. The assessment tool included eleven questions chosen from the Appraisal tool for Cross Sectional Studies, AXIS

(19) as being most relevant for the current study, an approach advocated by Quintana (20). Two authors independently rated the quality of the studies using the 11 questions to assess the quality of the study procedures, sampling, and the measures. The assessment yielded a total score that categorized studies as having low (<5), moderate (5–7), or high (8–10) quality. Interrater agreement was calculated and assessed using Cohen's Kappa coefficient (21). Discrepancies were resolved through discussion. In addition to the formal quality assessment, we only included studies that reported findings for a sample size of >80, which allows enough power to detect a medium effect size with an alpha of 0.05 (21, 22).

Data Synthesis and Analysis

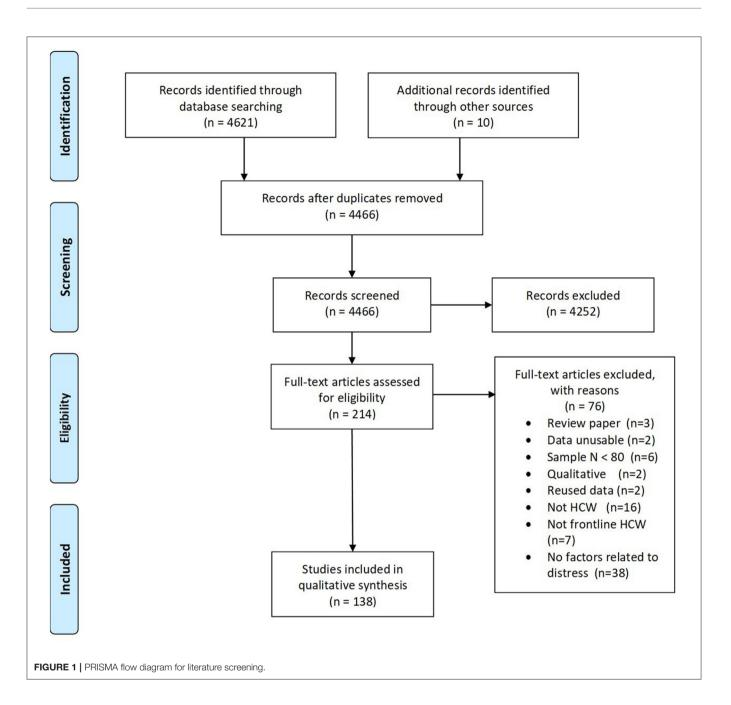
We conceptually organized the factors in this Review identified as contributing to or mitigating psychological distress into three broad categories: (1) fixed or unchangeable factors (sociodemographic and occupational factors), (2) potentially modifiable factors (social and psychological factors), and (3) factors related to infection exposure. Evidence was synthesized according to these conceptual categories, with non-significant and contrary findings noted in addition to significant findings to provide a more complete picture of the weight of the evidence for each factor. The balance of evidence for each factor was further presented graphically. We assigned factors within each conceptual category as reflecting either risk or resilience for psychological distress according to logic and theory (e.g., maladaptive coping as risk, adaptive coping as resilience). Factors that could be interpreted as either risk or resilience (e.g., sex, age) were assigned according to how they had been framed in the majority of the research that examined these factors.

RESULTS

The search yielded 4621 records, with 138 papers reporting 139 studies (Total N = 143,246 HCW) that met inclusion criteria for this Review. **Figure 1** presents the complete screening process. Characteristics of the studies are in **Table 1**. The average sample size was 1,030 (range 82–21,199). The studies included HCW working across 34 countries during COVID-19 (k = 107, N = 120,711), SARS (k = 21, N = 18,096), MERS (k = 7, N = 1,567), H1N1 (k = 2, N = 2,094), Ebola (k = 1, N = 143), and H7N9 (k = 1, N = 102), outbreaks. The rates of psychological distress in HCW varied depending on how distress was measured (**Table 1**). **Figures 2**, **3** provide a graphical overview of the weight of the evidence per factor.

Methodological Quality

The quality of the studies ranged from moderate to high, with no studies rated as having low quality. The majority of the 139 studies were rated as having high quality (118; 84.9%), and 21 studies were rated as having a moderate quality (15.1%). Interrater agreement was high, 90.65% agreement, Cohen's Kappa = 0.642 (see **Supplementary Table 2**).



Sociodemographic Factors

Seventy-two studies examined age as a predictor of psychological distress among HCW during an epidemic (see **Table 2**). Of these, 39 found that age was a significant risk factor for distress. In two studies of HCW during the SARS outbreak, staff who were younger than 33 experienced greater stress, but not greater psychiatric morbidity, compared to older staff (134), and staff under 35 were more likely to report severe depressive symptoms 3 years after the outbreak (92). In another study, medical staff who were between 20 and 30 years old and exposed to patients with H7N9 had elevated post-traumatic stress disorder scores compared to older staff (157). Similarly, general practitioners in

working during the SARS outbreak who met psychiatric caseness for PTSD were more likely to be younger (144). In a study during the H1N1 outbreak, hospital staff who were in their 20's had greater anxiety about becoming infected than did older staff (103). During COVID-19, HCW who were younger were more likely to experience higher levels of post-traumatic stress symptoms, depression, anxiety, and acute stress compared to older HCW (23, 26–28, 30, 32, 42, 49, 54, 55, 57, 61, 65, 71, 75, 78, 89, 90, 117, 118, 121, 123, 127, 131, 149, 153, 154). In contrast, eight studies conducted during COVID found that HCW who were older were at greater risk of experiencing higher levels of psychological distress (40, 66, 86, 95, 102, 114, 122, 132). Lastly, 33 studies found that age was not a significant predictor of distress in HCW during the SARS, MERS or during the COVID-19 outbreaks (**Table 2**).

Ninety studies tested sex as a possible risk factor for distress among HCW during an outbreak (**Table 2**), with all but 33 finding that being female was associated with higher risk for psychological distress. Notably, the 57 studies that found that female sex was a significant risk factor spanned six different infectious diseases (MERS, SARS, COVID-19, H1N1, H7N9, and SARS), suggesting that being a female HCW increases vulnerability for distress more generally when working during an infectious outbreak. Notably, among the studies 30 studies that did not find that being female created significant risk for distress, eleven (36.6%) were conducted with nurses and included predominantly female participants (24, 43, 44, 59, 70, 79, 80, 89, 108, 140, 153).

Of the 69 studies that examined marital status as a risk or resilience factor for psychological distress, 19 found evidence to suggest this as a risk factor (Table 2). For example, two studies of HCW during the SARS outbreak found that HCW who were single were 1.4 times more likely to experience psychological distress than married HCW (41), and more likely to have sever depressive symptoms 3 years later (92). Similarly, HCW during the COVID-19 outbreak who were single experienced higher levels of distress than those who were married (54, 57, 66, 69, 111, 122, 126). Conversely, four studies conducted during COVID-19 found that being married was a risk factor for greater distress (66, 75, 89, 94), and two studies found that married HCW with children reported greater stress than single HCW or those who were married without children (72, 83). Forty-seven other studies conducted during the SARS, MERS, and COVID-19 outbreaks found no associations between HCW marital status and distress (Table 2).

Thirty-three studies examined education levels in association with distress. Only eight studies, six conducted during the COVID-19 pandemic (27, 66, 70, 89, 94, 149, 151), along with studies conducted during the Ebola outbreak (76), and the MERS outbreak (81) found that HCW with higher educational levels reported significantly lower psychological distress. Twenty-two studies found that education level was not predictive of psychological distress among HCW working during the MERS or the COVID-19 outbreaks (**Table 2**).

Occupational Factors

Thirty-four studies examined and found evidence that the HCW occupational role created risk for psychological distress while working during the SARS, H1N1, MERS, and COVID-19 outbreaks (**Table 2**). In all but 16 studies, being a nurse was associated with a range of mental health issues, including higher stress, burnout, anxiety, depression, PTSD symptoms, psychiatric morbidity, and psychological distress compared to being a physician or other HCW (see **Tables 1**, **2**). The extent to which nurses experienced greater psychological distress whilst working during an outbreak was estimated in several studies. For example, nurses were 1.2 (83), 1.4 (124), 2.2 (63), and 2.8 (107) times more likely to be at risk for poor mental health. In contrast, five studies found that physicians (13, 97, 119, 128) and technicians

(41) were more likely to experience distress while working during the COVID-19 pandemic and the SARS outbreak. Sixteen studies conducted during the COVID-19 outbreak did not find that occupational role was a risk factor for distress (**Table 2**).

Other occupational factors examined included years of work experience, and full-time vs. part-time status. Twelve of the 35 studies found evidence to suggest that less work experience may create risk (Table 2). HCW who had worked for <2 years experienced significantly greater stress than those with more work experience in a large sample of HCW during the SARS pandemic (13). In HCW during the SARS outbreak, those with <10 years of experience reported higher levels of psychological distress, but not burnout or post-traumatic stress, 13-26 months after the outbreak (14). HCW who had less clinical experience were also more likely to experience stress during the COVID-19 outbreak (23, 28, 55, 65, 69, 154). Years of clinical experience was not associated with PTSD symptoms, acute stress or anxiety, depression, mental health status, or burnout in 21 other studies (Table 2). Two studies found that less work experience was protective against distress for HCW during COVID-19 (121, 122). Lastly, in one study, part-time worker status was a significant predictor of greater emotional distress in HCW during the SARS outbreak (107), whereas another study found no evidence of part-time work status creating risk for distress in HCW during COVID-19 (119).

Social Factors

A number of social and interpersonal factors mitigated or contributed to psychological distress. Receiving direct social support from friends, family, colleagues and supervisors was a key protective factor in all of the 19 studies that examined its association with psychological distress (Table 2). For example, in HCW during the COVID-19 outbreak, higher levels of social support were associated with significantly lower levels of stress, depression, anxiety, depression and PTSD (28, 31, 38, 62, 70, 78, 88, 90, 94, 102, 139, 156). These findings were consistent with that of a study of frontline medical staff during the COVID-19 outbreak who reported that a positive attitude from co-workers was important for reducing their distress (39). Analogously, emergency nurses working during MERS outbreak who reported poor support from family and friends experienced higher levels of burnout (81). Similarly, studies of HCW during the SARS outbreak found that higher levels of family support were associated with lower depression and anxiety whereas inadequate support from relatives, lack of gratitude from patients and relatives, and perceiving less of a team spirit at work was associated with higher levels of psychological distress (44, 134).

Organizational support was an important factor in buffering psychological distress of HCW during an outbreak in all 11 studies that examined this factor. In nurses working during the SARS outbreak in Canada, higher perceived organizational support in the form of receiving positive performance feedback from doctors and co-workers, was associated with lower perceptions of SARS-related threat and reduced feelings of emotional exhaustion (59). Similarly, nurses, physicians, and HCW working during the MERS, COVID-19, and SARS

TABLE 1 | Characteristics of the 139 studies (N = 143,246) included in the rapid review.

| Study authors and year | Country | Study design | Sample (% female) | Infectious disease | Study period | Psychological distress measures | Rates of distress (%) | Risk/resilience factors tested |
|------------------------------|---|-----------------|--|-----------------------|---------------------------|---|--|--|
| Abdulah and Mohammed (23) | Kurdistan | Cross-sectional | 209 doctors (25.4) | COVID-19 | 09/04/2020- 14/04/2020 | PSS-10 to measure stress | 21.1 (Low stress) 69.4 (Moderate stress) | Age, sex, work experience |
| | | | | | | | 9.6 (high stress) | |
| Ahmed et al. (24) | China | Cross-sectional | 497 nurses (78.87) | COVID-19 | 18/01/2020– 20/01/2020 | K-6 to measure non-specific psychological distress | 65.0 (moderate to severe psychological distress) | Social support- professional/organizational |
| Aksoy and Koçak (25) | Turkey | Cross-sectional | 758 nurses and midwives (92.70) | COVID-19 | 1/04/2020– 14/04/2020 | STAI to measure anxiety | NR | Sex, exposure to confirmed infected cases. |
| Al Mahyijari et al. (26) | Oman | Cross-sectional | 150 doctors and nurses (77.30) | COVID-19 | NR | PSS-10 to measure stress, GAD-7 to measure anxiety | 30.0 (moderate to severe anxiety) | Sex, age, HCW type |
| Alan et al. (27) | Turkey | Cross-sectional | 416 HCW (79.10) | COVID-19 | 16/04/2020– 20/04/2020 | DASS to measure depressive symptoms, anxiety and stress | 17.8 (moderate depression) 16.8 (severe depression) 18.1 (extremely severe depression) 17.8 (moderate anxiety) 13.9 (severe anxiety) 22.6 (extremely severe anxiety) 19.7 (moderate stress) 16.6 (severe stress) 7.9 (extremely severe stress) | Age, sex, marital status, HCW type, higher education level, direc contact with confirmed infected cases |
| Arafa et al. (28) | Egypt and Saudi Arabia | Cross-sectional | 426 doctors, nurses and HCW-ancillary workers (49.8) | COVID-19 | 14/04/2020–24/04/ 2020 | DASS-21 to measure stress, depressive symptoms and anxiety | 69.0 (depression) 59.8 (anxiety) 55.9 (stress) | Sex, age, social support-persona social support- professional/organizational |
| Arshad and Islam (29) | Pakistan | Cross-sectional | 431 doctors (44.78) | COVID-19 | Last week of March 2020 | GAD-7 to measure anxiety | 27.84 (mild anxiety) 23.90 (moderate anxiety) 9.74 (severe anxiety) | Age, Sex |
| Azoulay et al. (30) | 85 countries (European Society of Intensive Medicine) | Cross-sectional | 1,001 HCW (34.20) | COVID-19 | 30/04/2020–25/5/ 2020 | HADS to measure anxiety and depressive symptoms, MBI to measure burnout | 46.5 (anxiety) 30.2 (depression) | Age, sex, marital status single vs. married |
| Babore et al. (31) | Italy | Cross-sectional | 595 HCW (80.3) | COVID-19 | 11/04/2020– 16/04/2020 | PSS-10 to measure stress | NR | Sex, marital status; married with children, social support-personal, direct contact with infected cases adaptive and maladaptive coping style, positive work attitudes |

(Continued)

| Study authors and year | Country | Study design | Sample (% female) | Infectious disease | Study period | Psychological distress measures | Rates of distress (%) | Risk/resilience factors tested |
|---------------------------|---------------|------------------|---|-----------------------|---|--|--|---|
| Badahdah et al. (32) | Oman | Cross-sectional | 509 doctors and nurses (80.30) | COVID-19 | 1st 2 weeks of April 2020 | GAD-7 to measure anxiety, PSS-10 to measure stress | 25.9 (moderate to severe anxiety) 56.4 (high stress) | Age, sex, marital status, HCW type, exposure to confirmed infected cases |
| Barello et al. (33) | Italy | Cross-sectional | 376 doctors and nurses (73.70) | COVID-19 | 5 weeks from the beginning of COVID-19 epidemic in Italy | MBI to measure burnout | 37.0 (high emotional exhaustion) | Sex, HCW type |
| Bates et al. (34) | UK England | Cross-sectional | 117 doctors, nurses and allied health professionals (77.00) | COVID-19 | 3/04/2020– 18/04/2020 | GAD-7 to measure anxiety, PCL-5 to measure post-traumatic stress disorder | 33.0 (anxiety) 17.0 (distress: PTSD) | HCW type |
| Bettinsoli et al. (35) | Italy | Cross-sectional | 580 doctors, nurses and allied health professionals (40.00) | COVID-19 | 26/03/2020– 9/04/2020 Middle of outbreak in Italy | GHQ-12 to measure psychological distress | 33.5 (psychological distress) | Sex, HCW type, marital status: married with children, direct contact with infected cases, perceived control, adaptive coping style |
| Blekas et al. (36) | Greece | Cross-sectional | 270 HCW (73.7) | COVID-19 | 10/04/2020– 13/04/2020 | PDI to measure levels of distress, PHQ-9 to measure depressive symptoms, PTSD-8 to measure post-traumatic stress disorder | 16.7 (distress PTSD) | Age, sex |
| Bukhari et al. (37) | Saudi Arabia | Cross-sectional | 386 HCW (86.00) | MERS | NR | Study specific measure of worry about contracting MERS | 33.2 (extremely or very worried) | Sex, direct contact with confirmed infected cases |
| Cai et al. (38) | China | Cross-sectional | 1,521 HCW (75.54) | COVID-19 | NR | SCL-90-R to measure psychological distress | 14.1 (psychological distress) | Age, sex, marital status: married with children, HCW type, Social support-personal, less work experience, adaptive personality traits |
| Cai et al. (39) | China | Cross- sectional | 534 HCW (68.70) | COVID-19 | 01/2020-03/2020 | Study specific measure of stress | NR | Social support-personal |
| Caillet et al. (40) | France | Cross-sectional | 208 HCW in the ICU (75.00) | COVID-19 | 8/04/2020– 21/04/2020 Peak of the pandemic | HADS to measure anxiety and depressive symptoms, IES-R to measure post-traumatic stress disorder | 48.0 (anxiety) 16.0 (depression) 27.0 (distress; PTSD) | Sex, age, HCW type, risk of exposure to confirmed cases |
| Chan and Huak (41) | Singapore | Cross-sectional | 661 doctors and nurses (NR) | SARS | 05/2003 2 months after SARS outbreak | IES-R, to measure post-traumatic stress disorder, GHQ-28 to measure distress | 27.0 (distress; PTSD) | HCW type, marital status, social support-personal, adequate information, positive work attitude |

(Continued)

| Study authors and year | Country | Study design | Sample (% female) | Infectious disease | Study period | Psychological distress measures | Rates of distress (%) | Risk/resilience factors tested |
|---------------------------|------------------------|-----------------|--|--------------------|--|---|--|--|
| Chatterjee et al. (42) | India-West Bengal | Cross-sectional | 152 doctors (21.70) | COVID-19 | 28/03/2020– 06/04/2020 | DASS-21 to measure depressive symptoms, stress and anxiety | 34.9 (depression) 39.5 (anxiety) 32.9 (stress) | Age, sex, less work experience, at risk of being in contact with infected patients |
| Chen et al. (43) | Taiwan | Cross-sectional | 128 nurses (100.00) | SARS | During mid-May 2003, at the peak of the SARS outbreak. | IES to measure PTSD, SCL-90-R to measure psychological distress | 11.0 (distress: PTSD) | At risk of being in contact with infected patients |
| Chen et al. (44) | Taiwan | Prospective | 116 nurses (98.30) | SARS | May 2003 | SAS to measure anxiety, SDS to measure depressive symptoms | NR | Social support-personal, training for dealing with SARS provided |
| Chen et al. (45) | China | Cross-sectional | 902 HCW (68.63) | COVID-19 | 9/02/2020– 11/02/2020 Peak of pandemic | CMBI to measure post-traumatic stress disorder, GAD-7 to measure anxiety, PHQ-9 to measure depressive symptoms | 24.5 (moderate-severe anxiety and depression) 16.63 (moderate to severe anxiety) 18.29 (moderate to severe depression) | Sex, HCW type, adaptive and maladaptive coping style, adaptive personality traits |
| Chen et al. (46) | China and Taiwan | Cross-sectional | 12,956 nurses (95.60) | COVID-19 | April 2020 | MBI GS to measure extent of emotional exhaustion, | 24.7 and 23.5 (emotional exhaustion HRW) | Sex, exposure to confirmed infected cases |
| Chen et al. (47) | China | Cross-sectional | 171 HCW (67.83) (94 HRW [74.50], 77 LRW [59.70]) | COVID-19 | NR | PCL-C to measure post-traumatic stress disorder, GAD-7 to measure anxiety, PHQ-9 to measure depressive symptoms | 28.7 (distress; PTSD:HRW) 13.0 (distress; PTSD:LRW) 63.8 (anxiety: HRW) 45.5 (anxiety: LRW) 19.1 (moderate to severe depression: HRW) 6.5 (moderate to severe depression LRW) | Sex, higher education level, HCW type, direct exposure with confirmed infected cases |
| Chew et al. (48) | Asia-Pacific region | Cross-sectional | 1,146 HCW (65.10) | COVID-19 | 29/04/2020– 4/06/2020 | DASS-21 to measure stress, depressive symptoms and anxiety, IES to measure post-traumatic stress disorder | NR | Sex |
| Chong et al. (13) | China | Cross-sectional | 1,257 HCW (81.10) | SARS | 12/05/2003– 27/06/2003 6 weeks during outbreak | IES-R to measure post-traumatic stress disorder, CHQ to measure psychiatric morbidity | 75.3 (psychiatric morbidity) | Sex, marital status, HCW type, work experience, exposure to confirmed infected cases |

(Continued)

| Study authors and year | Country | Study design | Sample (% female) | Infectious disease | Study period | Psychological distress measures | Rates of distress (%) | Risk/resilience factors tested |
|---------------------------|-----------|-----------------|--------------------------------|-----------------------|--|--|--|--|
| Civantos et al. (49) | Brazil | Cross-sectional | 163 doctors (25.80) | COVID-19 | 14/05/2020– 31/05/2020 | GAD-7 to measure anxiety, IES-R to measure post-traumatic stress disorder, PHQ-2 to measure depressive symptoms, Mini-Z to measure physician burnout | 14.7 (emotional burnout) 19.7 (moderate-severe anxiety) 26.3 (distress; PTSD) 16.3 (depression) | Age, sex |
| Cunill et al. (50) | Spain | Cross-sectional | 1,452 HCW (82.90) | COVID-19 | 4/04/2020– 10/04/2020 Peak of pandemic | GAD-7 to measure anxiety, PHQ-9 to measure depressive symptoms, PHQ-15 to measure physical symptoms related to distress | 77.10 (emotional burnout) 63.4 (distress) 88.4 (anxiety) 86.1 (depression) | Sex, HCW type |
| Demirjian et al. (51) | USA | Cross-sectional | 689 doctors (47.00) | COVID-19 | 3/04/2020– 11/04/2020 8 days | Study specific measures for anxiety and stress | 61.0 (anxiety) | Sex, Hospital resources/protection/training for the treatment of infection |
| Di Tella et al. (52) | Italy | Cross-sectional | 145 doctors and nurses (72.40) | COVID-19 | 19/03/2020– 05/04/2020 | PCL-5 to measure PTSD, BDI-II to measure depressive symptoms, STAI to measure anxiety | NR | Exposure to confirmed infected cases |
| Dobson et al. (53) | Australia | Cross-sectional | 320 HCW (78.50) | COVID-19 | 16/04/2020– 13/05/2020 | PHQ-9 to measure depressive symptoms, GAD-7 to measure anxiety, IES-R to measure post-traumatic stress disorder, PFI to measure burnout | 2126.2 (distress: PTSD) 31.0 (moderate-severe depression) 71.0 (anxiety) 29.0 (distress: PTSD) | Adaptive personality traits, less work experience, direct contact with confirmed infected cases |
| Elbay et al. (54) | Turkey | Cross-sectional | 442 HCW (56.80) | COVID-19 | 10/03/2020– 15/03/2020 | DASS-21 to measure depressive symptoms, stress and anxiety | 64.7 (depression) 51.6 (anxiety) 41.2 (stress) | Age, sex, marital status, less work experience, social support- professional/organizational, hospital resources, protection, training, at risk of being in contact with infected patients |
| Elhadi et al. (55) | Libya | Cross-sectional | 745 doctors and nurses (51.90) | COVID-19 | 18/04/2020– 28/04/2020 | HADS to measure anxiety and depression | 56.3 (depression) 46.7 (anxiety) | Age, sex, marital status, less work experience, stigma |
| Elkholy et al. (56) | Egypt | Cross-sectional | 502 HCW (50.00) | COVID-19 | April–May 2020 | GAD-7 to measure anxiety, PHQ-9 to measure depressive symptoms, PSS to measure level of perceived stress | 76.4 (anxiety) 77.2 (depression) 80.9 (stress) | Sex |

(Continued)

| Study authors and year | Country | Study design | Sample (% female) | Infectious disease | Study period | Psychological distress measures | Rates of distress (%) | Risk/resilience factors tested |
|---------------------------------|-----------|-----------------|---------------------------|-----------------------|---|--|---|--|
| Erquicia et al. (57) | Spain | Cross-sectional | 395 HCW (73.60) | COVID-19 | March–April 2020 | DASS-21 to measure stress, depressive symptoms and anxiety, HARS to measure anxiety, MADRS to measure depressive symptoms | 31.4 (moderate-severe anxiety) 12.1 (moderate-severe depression) 14.5 (moderate-severe stress) | Age, sex, marital status, direct contact with confirmed infected cases |
| Fauzi et al. (58) | Malaysia | Cross-sectional | 1,050 doctors (71.50) | COVID-19 | May 2020 1 month | DASS-21 to measure stress, depressive symptoms and anxiety | 31.0 (depression) 29.7 (anxiety) 23.5 (stress) | Perceived control, adaptive copin- styles |
| Fiksenbaum et al. (59) | Canada | Cross-sectional | 333 nurses (94.59) | SARS | 03/2004–05/2004 | Study specific measures on worry about contracting SARS, MBI GS to assess extent of emotional exhaustion | NR | Social support- professional/organizational, direct contact with infected cases, time spent in quarantine |
| García-Fernández et al. (60) | Spain | Cross-sectional | 781 HCW (NR) | COVID-19 | 29/03/2020– 05/04/2020 1 week during the peak of the outbreak | HAM-A to measure anxiety, BDI to measure depressive symptoms, ASDI to measure stress | NR | Work experience, Adequate information, Hospital resources, protection, training |
| Giardino et al. (61) | Argentina | Cross-sectional | 1,059 HCW (72.70) | COVID-19 | 5/06/2020– 25/06/2020 | GADS to measure anxiety and depression | 81.0 (depression) 76.5 (anxiety) | Age, sex, HCW type, direct contact with confirmed infected cases |
| Giusti et al. (62) | Italy | Cross-sectional | 330 HCW (62.60) | COVID-19 | 16/04/2020– 11/05/2020 | STAI to measure anxiety, DASS-21 to measure stress, depressive symptoms and anxiety, IES-6 to measure post-traumatic stress disorder, MBI to measure burnout | 71.2 (anxiety) 26.8 (depression) 34.3 (stress) 36.7 (distress; PTSD) | Sex, HCW type, social support-personal, direct contact with confirmed infected cases |
| Goulia et al. (63) | Greece | Cross-sectional | 469 HCW (68.40) | H1N1 | 1/09/2009– 30/09/2009 At the beginning of the second wave of the pandemic | GHQ-28 to measure psychological distress, study specific measure of worry about H1N1 | 27.5 (mild to severe psychological distress) 56.7 (worry) | HCW type, stigma, adequate information, positive work attitude |
| Grace et al. (64) | Canada | Cross-sectional | 193 physicians (32.10) | SARS | During the SARS outbreak in 2003 | Study specific question about new distressing psychological symptoms | 18.1 (new distressing symptoms) | Direct contact with confirmed infected cases |
| Gupta et al. (65) | India | Cross-sectional | 1,124 HCW (36.10) | COVID-19 | 30/03/2020– 2/04/2020 4 days | HADS to measure anxiety and depression | 37.2 (anxiety) 31.4 (depression) | Age, sex, marital status, higher education level, HCW type, less experience, direct contact with infected cases, hospital resources protection, training |
| Han et al. (66) | China | Cross-sectional | 21,199 nurses (98.60) | COVID-19 | 7/02/2020– 10/02/2020 | SAS to measure anxiety, SDS to measure depressive symptoms | 3.9 (moderate anxiety)0.8 (severe anxiety)6.9 (moderate depression)1.3 (severe depression) | Sex, age, marital status, direct contact with infected cases, at ris of being in contact with infected patients, |

(Continued)

| Study authors and year | Country | Study design | Sample (% female) | Infectious disease | Study period | Psychological distress measures | Rates of distress (%) | Risk/resilience factors tested |
|--|-----------|-----------------|--|-----------------------|---|---|---|---|
| Hasan et al. (67) | Pakistan | Cross-sectional | 151 doctors (56.30) | COVID-19 | 30/04/2020– 16/05/2020 | GAD-7 to measure anxiety | 14.6 (moderate anxiety) 3.3. (severe anxiety) | Sex, direct contact with confirmed cases |
| Ho et al. (68) Sample 1 | Hong Kong | Cross-sectional | 82 HCW (56.09) | SARS | 5/04/03–5/05/03 During height of outbreak | Study specific measures of worry about contracting SARS | NR | Perceived control |
| Ho et al. (68) Sample 2 | Hong Kong | Cross-sectional | 97 HCW (82.50) | SARS | Sample 2 08/2003 | CIES-R to measure post-traumatic stress disorder | NR | Perceived control |
| Holton et al. (69) | Australia | Cross-sectional | 688 HCW (85.00) | COVID-19 | 15/05/2020– 10/06/2020 | DASS-21 to measure stress, depressive symptoms and anxiety | 25.0 (psychological distress) | Sex, marital status, less experience, direct contact with confirmed infected cases |
| Hong et al. (70) | China | Cross-sectional | 4,692 nurses (96.90) | COVID-19 | 8/02/2020– 14/02/2020 2 weeks after the authority in Wuhan suspended all public transport on 23/01/2020 | PHQ-9 to measure depressive symptoms, GAD-7 to measure anxiety | 9.4 (depressive symptoms) 8.1 (anxiety) | Marital status, higher education level, social support-personal, social support-professional and organizational, perceived risk |
| Hosseinzadeh- Shanjani et al. (71) | Iran | Cross-sectional | 200 HCW (80.00) | COVID-19 | March 2020–May 2020 | DASS-21 to measure stress, depressive symptoms and anxiety | NR | Age, sex, marital status, higher education level, |
| Hu et al. (72) | China | Cross-sectional | 2,014 nurses (87.10) | COVID-19 | 13/02/2020- 24/02/2020 At the peak of the outbreak | MBI-HSS to measure burnout, SAS to measure anxiety, SDS to measure depressive symptoms | 60.5 (emotional exhaustion) 14.3 (anxiety) 10.7 (depression) | Age, sex, marital status, social support-personal, higher education level, less work experience, social support-personal, perceived control, adaptive personality traits at risk of being in contact with infected patients, hospital resources, protection, training |
| Huang et al. (73) | China | Cross-sectional | 587 mixture of radiology staff (52.00) | COVID-19 | 7/02/2020– 9/02/2020 | CPSS to measure stress, CSAS to measure anxiety | NR | Sex, marital status |
| Huffman et al. (74) | USA | Cross-sectional | 720 HCW (NR) | COVID-19 | 21/04/2020 for 3 weeks Survey was open during the state of Indiana's peak day of COVID-19 cases on 26/04/2020 | Grit-S to measure perceived grit | NR | Adaptive coping style, hospital resources, protection, training |
| Jain et al. (75) | India | Cross-sectional | 512 anaesthesiologists (44.30) | COVID-19 | 12/05/2020– 22/05/2020 | GAD-7 to measure anxiety | 74.2 (anxiety) | Age, sex, marital status, less work experience, direct contact with infected cases, hospital protection (PPE) for treatment of infected cases |

(Continued)

| Study authors and year | Country | Study design | Sample (% female) | Infectious disease | Study period | Psychological distress measures | Rates of distress (%) | Risk/resilience factors tested |
|---------------------------|--------------|-----------------|---|-----------------------|---|--|---|---|
| Ji et al. (76) | Sierra Leone | Cross-sectional | 143 medical staff and students (49.50) | Ebola (EVD) | 13/02/2015– 19/03/2015 During Ebola outbreak | SCL-90-R to measure psychological symptoms | NR | Educational level |
| Jo et al. (77) | South Korea | Cross-sectional | 253 HCW (83.00) | COVID-19 | NR | IES-R to measure post-traumatic stress disorder | NR | Sex, HCW type |
| Juan et al. (78) | China | Cross-sectional | 456 doctors and Nurses (70.60) | COVID-19 | 01/02/2020– 14/02/2020 | IES-R to measure post-traumatic stress disorder, GAD-7 to measure anxiety, PHQ-9 to measure depressive symptoms | 37.5 (psychological distress) 31.6 (anxiety) 29.6 (depression) | Sex, age, level of education, HCW type, direct contact with infected cases, risk of contact with infected cases, stigma, social support-personal, time spent in quarantine |
| Jung et al. (79) | South Korea | Cross-sectional | 147 nurses (NR) | MERS | 1/10/2015– 30/11/2015 Shortly after the MERS epidemic ended | IES-RK to measure post-traumatic stress disorder, GHQ-12 to measure mental health, study specific measure of stress | 57.1 (distress: PTSD) | Social support- Professional/organizational |
| Khattak et al. (80) | Pakistan | Cross-sectional | 380 nurses (84.21) | COVID-19 | NR | CAPS to measure post-traumatic stress disorder, | NR | Social support-organizational/ professional |
| Kim and Choi (81) | South Korea | Cross-sectional | 223 ED nurses (93.50) | MERS | 20/07/2015– 31/07/2015. 2 months after the outbreak of MERS during uncontrolled disease period | OLBI to assess MERS-related burnout | NR | Age, sex, marital status, level of education, work experience, direc contact with infected cases, socia support-personal, hospital resources, protection, training |
| Kim et al. (82) | South Korea | Cross-sectional | 112 nurses (88.30) | MERS | 30/06/2015– 10/07/2015 | IES to measure post-traumatic stress disorder, MBI-HSS to measure burnout. | 50.0 (distress: PTSD) | Age, sex, marital status, higher level of education, less work experience |
| Koh et al. (83) | Singapore | Cross-sectional | 7,614 HCW (82.00) | SARS | 05/2003–07/2003 Toward the tail end of the pandemic | IES to measure post-traumatic stress disorder; single item to measure perceived stress at work | 56.0 (stress) | HCW type, marital status, Stigma, exposure to SARS |
| Lai et al. (84) | China | Cross-sectional | 1,257 HCW (76.70) | COVID-19 | 29/01/20–3/02/20 During pandemic | PHQ-9 to measure depression, GAD-7 to measure anxiety, CIES-R to measure post-traumatic stress disorder | 50.4 (depression) 44.6 (anxiety) 71.5 (distress: PTSD) | Sex, HCW type, direct contact with confirmed infected cases |

(Continued)

| Study authors and year | Country | Study design | Sample (% female) | Infectious disease | Study period | Psychological distress measures | Rates of distress (%) | Risk/resilience factors tested |
|---------------------------|-------------|-----------------|------------------------------|-----------------------|--|--|---|---|
| Lee et al. (85) | South Korea | Cross-sectional | 359 HCW (81.90) | MERS | 05/32015–12/2015 During the outbreak | IES-R to measure post-traumatic stress | 51.0 (distress: PTSD) | Sex, age, HCW type, at risk of being in contact with infected patients, time spent in quarantine |
| Leng et al. (86) | China | Cross-sectional | 90 nurses (72.20) | COVID-19 | 11/03/2020– 18/03/2020 At the time of the survey, nurses had worked in Wuhan for at least 32 days | CPSS to measure psychological distress, PCL-C to measure post-traumatic stress disorder | 5.6 (distress: PTSD) | Sex, age, marital status, level of education, less work experience |
| Li et al. (87) | China | Cross-sectional | 908 HCW (75.55) | COVID-19 | 3/02/2020- 24/02/2020 Survey began 10 days after state of emergency declared on 23/01/2020 | SAS to measure anxiety, SDS to measure depressive symptoms | 24.34 (anxiety) 32.93 (depression) | Less work experience, direct contact with confirmed infected cases |
| Li et al. (88) | China | Cross-sectional | 225 reserve medics (72.0) | COVID-19 | 4/04/2020– 6/04/2020 | IES-R to measure post-traumatic stress disorder, DASS-21 to measure depressive symptoms, stress and anxiety | 46.7 (depression) 35.6 (anxiety) 16.0 (stress) 31.6 (distress: PTSD) | Sex, age social support-professional/ organizational |
| Li et al. (89) | China | Cross-sectional | 356 nurses (86.2) | COVID-19 | 01/2020–03/2020 | PSS-10 to measure stress, PCL-5 to measure post-traumatic stress disorder | NR | Age, marital status, level of education, les work experience, job role, direct contact with infected cases, adaptive personality traits |
| Liao et al. (90) | China | Cross-sectional | 1,092 nurses (99.51) | COVID-19 | 02/2020 | SSAR to measure stress | NR | Age, sex, marital status, level of education, social support-personal, perceived control |
| Lin et al. (91) | China | Cross-sectional | 114 HCW (79.80) | COVID-19 | 02/2020 | HADS to measure anxiety and depression | NR | Adaptive and maladaptive coping styles, adaptive personality traits |
| Liu et al. (92) | China | Cross-sectional | 549 HCW (75.2) | SARS | In 2006, 3 years after Beijing's SARS outbreak | CES-D to measure depressive symptoms | 22.8 (moderate or severe depression) | Sex, age, marital status, altruistic perspective toward work, exposure to infection, being quarantined |
| Liu et al. (93) | China | Cross-sectional | 512 HCW (79.96) | COVID-19 | 10/02/20–20/02/20 During pandemic | SAS to measure anxiety | 12.5 (mild to severe anxiety) | Sex, age, marital status, level of education, HCW type, direct contact with confirmed infected cases |
| Liu et al. (94) | China | Cross-sectional | 1,090 HCW (80.20) | COVID-19 | 24/02/2020– 9/03/2020 | PSS-10 to measure stress, GAD-7 to measure anxiety, PHQ-9 to measure depressive symptoms | 13.3 (anxiety) 18.4 (depression) 23.9 (anxiety and depression) | Age, sex, marital status, HCW type, level of education, less experience, social support-personal |

(Continued)

| Study authors and year | Country | Study design | Sample (% female) | Infectious disease | Study period | Psychological distress measures | Rates of distress (%) | Risk/resilience factors tested |
|--------------------------------|-----------|-----------------|--|-----------------------|---|---|---|---|
| Liu et al. (95) | China | Cross-sectional | 2,031 doctors and Nurses (85.52) | COVID-19 | 17/02-2020– 23/02/2020 | DASS-21 to measure stress, depressive symptoms and anxiety | 14.81 (depression) 18.3 (anxiety) 9.98 (stress) | Sex, age, HCW type, role, level of education, direct contact with confirmed infected cases |
| Lu et al. (96) | Taiwan | Cross-sectional | 127 HCW (58.27) | SARS | 07/2003–03/2004 | CHQ to assess psychiatric morbidity | 17.3 (psychiatric morbidity) | Neuroticism |
| Lu et al. (97) | China | Cross-sectional | 2,042 HCW (77.90) | COVID-19 | 25/02/2020– 26/02/2020 | HAM-A to measure anxiety, HAM-D to measure depressive symptoms | NR | Direct contact with confirmed infected cases |
| Magnavita et al. (98) | Italy | Cross-sectional | 595 HCW (70.10) | COVID-19 | 27/03/2020– 30/04/2020 | GADS to measure anxiety and depression | 16.6 (anxiety) 20.3 (depression) | Age, sex, exposure to confirmed infected cases |
| Maraqa et al. (99) | Palestine | Cross-sectional | 430 doctors, nurses, and allied health professionals (54.80) | COVID-19 | 29/03/2020– 15/04/2020 | Study specific measure of stress | 74.0 (stress) | Age, sex, HCW type, marital status; married with children, direc contact with infected cases, socia support-organizational, hospital resources, protection, training |
| Martínez-López et al. (100) | Spain | Cross-sectional | 157 HCW (79.00) | COVID-19 | 6/04/2020– 19/04/2020 Middle of lockdown in Spain and at peak of pandemic | MBI to measure burnout | | Age, sex, HCW type, hospital resources (PPE) for treatment of infection |
| Marton et al. (101) | Italy | Cross-sectional | 458 HCW (NR) | COVID-19 | 24/03/2020– 13/05/2020 Phase 1 of Italian COVID-19 emergency | GHQ-12 to measure psychological distress | 21.26 (psychological distress) | Age, less experience, perceived control |
| Master et al. (102) | China | Cross-sectional | 263 nurses (76.70) | COVID-19 | 3/02/2020– 11/02/2020 | GHQ-12 to measure psychological distress, IES-R to measure post-traumatic stress disorder | 25.1 (psychological distress) | Sex, age, level of education, marital status, less experience, adaptive and maladaptive coping styles, stigma, social support-personal, hospital resources, protection, training |
| Matsuishi et al. (103) | Japan | Cross-sectional | 1,625 HCW (75.60) | H1N1 | 16/03/2009– 31/07/2009 Approximately 1 month after the peak of outbreak | IES to measure post-traumatic stress disorder, study specific measures on stress | NR | Age, sex, HCW type, at risk of being in contact with infected patients |
| Maunder et al. (104) | Canada | Cross-sectional | 1,557 HCW (74.60) | SARS | 12/05/2003– 20/06/2003 During the outbreak | IES to measure psychological stress | NR | Direct contact with infected cases, stigma |

(Continued)

| Study authors and year | Country | Study design | Sample (% female) | Infectious disease | Study period | Psychological distress measures | Rates of distress (%) | Risk/resilience factors tested |
|---------------------------|-------------|--|---|-----------------------|---|--|---|---|
| Maunder et al. (14) | Canada | Cross-sectional | 587 HCW (87.80) | SARS | 23/10/2004– 30/09/2005 13–26 months after outbreak | IES to measure post-traumatic stress disorder, K10 to measure non-specific psychological distress, MBI-EE to measure burnout | NR | Work experience, stigma, maladaptive coping styles, maladaptive personality traits, direct contact with infected cases time spent in quarantine |
| McAlonan et al. (16) | Hong Kong | Cross-sectional across 2 time points | T1 = 176 T2 = 184 HCW (73.25, T1; 64.50, T2) | SARS | T1: 15/04/2003– 15/05/2003. During the peak period of hospital admissions for SARS. T2: 2004 | PSS-10 to measure stress, DASS-21 to measure stress, depressive symptoms and anxiety, IES-R to measure post-traumatic stress disorder | NR | At risk of being in contact with infected patients |
| Mo et al. (105) | China | Cross-sectional | 200 nurses (89.00) | COVID-19 | 22/02/2020 | SAS to measure subjective anxiety, SOS to measure stress | NR | Sex, marital status, level of education, perceived control, direct contact with confirmed infected cases |
| Mosheva et al. (106) | Israel | Cross-sectional | 1,106 doctors (49.0) | COVID-19 | 19/03/2020– 22/03/2020 Whilst confirmed cases were rising | Study specific measures of stress | NR | Marital status, hospital training for treatment of infection, adaptive personality traits |
| Nickell et al. (107) | Canada | Cross-sectional | 510 HCW (78.80) | SARS | 10/04/2003– 22/04/2003 Conducted during the peak of the initial phase of the SARS outbreak | GHQ-12 to measure psychological distress | 29.0 (distress) | HCW type, part-time work status |
| Park et al. (108) | South Korea | Cross-sectional | 187 nurses (100.00) | MERS | 30/08/2015– 21/09/2015 Conducted during MERS epidemic | PSS to measure level of perceived stress, SF-36 MH to measure mental health status | NR | Marital status, work experience, stigma, adaptive personality traits |
| Park et al. (109) | South Korea | Cross-sectional | 1,003 HCW (77.10) | COVID-19 | 2/04/2020– 10/04/2020 Whilst cases were increasing | PHQ-9 to measure depressive symptoms, GAD-7 to measure anxiety | NR | HCW type, stigma, direct contact with infected cases, time spent in quarantine |
| Phua et al. (110) | Singapore | Cross-sectional | 96 doctors and nurses (64.60) | SARS | 1/11/2003– 14/11/2003 6 months after the end of the outbreak | IES to measure post-traumatic stress disorder, GHQ-28 to measure psychiatric morbidity | 18.8 (psychiatric morbidity), 17.7 (distress: PTSD) | HCW type, maladaptive coping styles |
| Podder et al. (111) | India | Cross-sectional | 384 doctors (44.53) | COVID-19 | 03/04/2020- 10/04/2020 | PSS-10 to measure stress | 85.6 (moderate and high stress) | Age, sex, marital status |

Sirois and Owens

(Continued)

| Study authors and year | Country | Study design | Sample (% female) | Infectious disease | Study period | Psychological distress measures | Rates of distress (%) | Risk/resilience factors tested |
|--|-----------|-----------------|--------------------------------|-----------------------|---|--|---|---|
| Poon et al. (112) | Hong Kong | Cross-sectional | 1,926 HCW (NR) | SARS | 05/2003–06/2003 Diagnosis of the first case of SARS occurred on 12/03/2003. Hong Kong declared SARS-free on 23/06/2003 | STAI to measure anxiety, MBI-EE to measure emotional burnout | NR | HCW type, contact with confirmed infected cases |
| Pouralizadeh et al. (113) | Iran | Cross-sectional | 441 nurses (95.20) | COVID-19 | 7/04/2020– 12/04/2020 | GAD-7 to measure anxiety, PHQ-9 to measure depressive symptoms | 38.8 (anxiety) 37.4 (depression) | Age, sex, marital status, level of education, less work experience, risk of contact with infected cases, hospital resources, protection, training |
| Prasad et al. (114) | USA | Cross-sectional | 347 HCW (90.80) | COVID-19 | 14/04.20202– 25/04/2020 | GAD-7 to measure anxiety, Mini Z to measure burnout, IES to measure distress, PHQ-2 to measure depressive symptoms | 69.5 (anxiety) 84.1 (mild distress) 22.8 (depression) | Age, HCW role |
| Que et al. (115) | China | Cross-sectional | 2,285 HCW (69.06) | COVID-19 | 16/02/2020– 23/02/2020 Early stage of COVID-19 pandemic | GAD-7 to measure anxiety, PHQ-9 to measure depressive symptoms | 46.0 (anxiety) 44.4 (depression) | Sex, at risk of being in contact with infected patients |
| Rodriguez- Menéndez et al. (116) | Spain | Cross-sectional | 1,407 HCW (71.50) | COVID-19 | 11/05/2020– 31/05/2020 | GHQ-28 to measure distress, SASR to measure perceived anxiety | 24.7 (acute stress) | Sex, age, HCW type, Hospital resources, protection, training, Social support – professional/organizational, adequate information |
| Romero et al. (117) | Spain | Cross-sectional | 3,109 HCW (NR) | COVID-19 | 09/04/2020– 19/04/2020 10 days during the outbreak | Study specific measure of stress | NR | Age |
| Rossi et al. (118) | Italy | Cross-sectional | 1,379 HCW (77.20) | COVID-19 | 27/03/2020– 31/03/2020 Days immediately preceding the peak 77.2 of the COVID-19 outbreak in Italy | GAD-7 to measure anxiety, PSS to assess perceived stress, PHQ-9 to measure depressive symptoms, GPS to assess post-traumatic stress symptoms (PTSS) | 49.4 (distress: PTSD) | Sex, age, HCW type, colleagues being infected, quarantined, deceased |
| Ruiz-Fernández et al. (119) | Spain | Cross-sectional | 506 doctors and nurses (76.70) | COVID-19 | 30/03/2020– 16/04/2020 | PSS-14 to measure stress | NR | Sex, marital status, HCW type, part-time work, direct contact with confirmed infected cases |
| Sagaon-Teyssier et al. (120) | Mali | Cross-sectional | 135 HCW (39.30) | COVID-19 | 6/04/2020– 11/04/2020 | GAD-7 to measure anxiety, PHQ-9 to measure depressive symptoms | NR | Sex, marital status, HCW type, hospital resources, protection, training |

(Continued)

| Study authors and year | Country | Study design | Sample (% female) | Infectious disease | Study period | Psychological distress measures | Rates of distress (%) | Risk/resilience factors tested |
|------------------------------|-------------|-----------------|--|-----------------------|--|---|---|---|
| Sahin et al. (121) | Turkey | Cross-sectional | 939 HCW (66.00) | COVID-19 | 23/04/2020– 23/05/2020 | GAD-7 to measure anxiety, IES-R to measure post-traumatic stress disorder, PHQ-9 to measure depressive symptoms | 77.6 (depression) 60.2 (anxiety) 76.4 (psychological distress) | Sex, age, HCW type, less work experience, risk of contact with infected cases |
| Saricam (122) | Turkey | Cross-sectional | 123 nurses (74.00) | COVID-19 | 10/04/2020– 20/04/2020 | STAI to measure anxiety | 46.3 (anxiety) | Sex, age, marital status, less wor experience, direct contact with confirmed infected cases |
| Shahrour and Dardas (123) | Jordan | Cross-sectional | 448 nurses (73.00) | COVID-19 | NR | SAS to measure anxiety, BSI-18 to measure psychological distress | 64.0 (acute stress) 41.0 (significant psychological distress) | Sex, age, perceived control |
| Shechter et al. (124) | USA | Cross-sectional | 657 HCW (70.90) | COVID-19 | 09/04/2020– 24/04/2020 | GAD-2 to measure anxiety, PHQ-2 to measure depressive symptoms, PC-PTSD to measure acute stress | 57.0 (acute stress) 48.0 (depression) 33.0 (anxiety) | HCW type |
| Si et al. (125) | China | Cross-sectional | 863 HCW (70.70) | COVID-19 | 23/02/2020– 5/03/2020 | IES-6 to measure post-traumatic stress disorder, DASS-21 to measure stress, depressive symptoms and anxiety | 13.6 (depression) 13.9 (anxiety) 8.6 (stress) | Sex, age, marital status, level of education, HCW type, direct contact with infected cases, time spent in quarantine |
| Son et al. (126) | South Korea | Cross-sectional | 153 HCW hospital staff (74.30) | MERS | 25/08/2015– 14/09/2015 Approximately 1 month after the end of the outbreak on 28/07/2015 | IES-RK to measure post-traumatic stress disorder | 18.6 (distress: PTSD) | Loss of control and perceived risl adaptive coping styles and ability |
| Song et al. (127) | China | Cross-sectional | 14,825 doctors and nurses (64.30) | COVID-19 | 28/02/2020– 18/03/2020 | CES-D to measure depression, PCL-5 to measure post-traumatic stress disorder (PTSD) | 25.2 (depression) 9.1 (PTSD) | Age, sex, marital status, HCW type, less work experience, socia support-personal |
| Sorokin et al. (128) | Russia | Cross-sectional | 1,800 HCW Phase 1: 223 (79.50) Phase 2: 1577 (89.50) | COVID-19 | 1st week of self-isolation Phase 1: 30/03/2020– 5/04/2020 Phase 2: 4/05/2020– 10/05/2020 | PSM-25 to measure anxiety and distress | NR | Marital status, HCW type, direct contact with confirmed infected cases |
| Stojanov et al. (129) | Serbia | Cross-sectional | 201 HCW Group 1: 118 (65.60) Group 2: 83 (66.30) | COVID-19 | NR | GAD-7 to measure anxiety, SDS to measure depressive symptoms | NR | Direct contact with confirmed infected cases |

tinued)

Distress in Health-Care Workers

Sirois and Owens

(Continued)

| Study authors and year | Country | Study design | Sample (% female) | Infectious disease | Study period | Psychological distress measures | Rates of distress (%) | Risk/resilience factors tested |
|---------------------------|----------------|-----------------|---|-----------------------|--|--|---|---|
| Styra et al. (130) | Canada | Cross-sectional | 248 HCW (87.02) | SARS | 16/06/2003– 9/07/2003 | IES-R to measure post-traumatic stress disorder | NR | Age, sex, marital status, work experience, adequate information, at risk of being in contact with infected patients |
| Sun et al. (131) | China | Cross-sectional | 536 HCW (69.00) | COVID-19 | 2/03/2020– 6/03/2020 | PHQ-9 to measure depressive symptoms, GAD-7 to measure anxiety, | NR | Age, sex, marital status, colleagues being infected/quarantined, direct contact with confirmed infected cases |
| Sun et al. (132) | China | Cross-sectional | 442 HCW (84.30) | COVID-19 | 31/01/2020– 4/02/2020 | IES to measure post-traumatic stress disorder | NR | Age, sex, marital status, HCW type, less work experience, at risk of being in contact with infected patients, direct contact with infected cases, time spent in quarantine |
| Surrati et al. (133) | Saudi Arabia | Cross-sectional | 122 HCW (64.40) | COVID-19 | 04/2020–05/2020 | HADS to measure anxiety and depression, PSS to measure perceived stress | 35.6 (anxiety) 27.9 (depression) 72.8 (moderate stress) | Sex, HCW type, direct contact with infected cases, hospital resources, protection, training |
| Tam et al. (134) | Hong Kong | Cross-sectional | 652 front-line Hospital HCW (79.00) | SARS | 06/2003–08/2003 | GHQ-12 to measure psychological distress, Study specific measure for job-related stress | 56.7 (psychological distress) 68.0 (stress) | HCW type, age, sex, social support-personal, direct contact with infected cases, hospital resources, protection, training |
| Tan et al. (135) | Singapore | Cross-sectional | 3,075 HCW (71.50) | COVID-19 | 29/05/2020– 24/06/2020 | OLBI to measure burnout, HADS to measure anxiety and depression | NR | Sex, HCW type, level of education positive work attitudes |
| Tang et al. (136) | China | Cross-sectional | 102 HCW (66.70) | H7N9 | 01/2015 and 05/2016 | PCL-C to measure post-traumatic stress disorder | 20.6 (distress: PTSD) | Age, sex, HCW type, direct contact with infected cases, hospital resources, protection, training |
| Teshome et al. (137) | South Ethiopia | Cross-sectional | 798 HCW (39.60) | COVID-19 | 20/05/2020 20/06/2020 | GAD-7 to measure anxiety | NR | Direct contact with confirmed infected cases |
| Teskin et al. (138) | Turkey | Cross-sectional | 452 HCW (66.20) | COVID-19 | 20/05/2020– 10/06/2020 | HADS to measure anxiety and depression | NR | Stigma |
| Tselebis et al. (139) | Greece | Cross-sectional | 150 nurses (80.00) | COVID-19 | 5/2020 Last 2 weeks | PSS to measure perceived stress | 50.3 (stress) | Age, sex, less experience, social support-personal, direct contact with confirmed infected cases |
| Tu et al. (140) | China | Cross-sectional | 100 nurses (100.00) | COVID-19 | 07/02/2020– 25/02/2020 In the initial stage of the outbreak when there was a shortage of nurses | GAD-7 to measure anxiety, PHQ-9 to measure depressive symptoms | 40.0 (anxiety) 46.0 (depression) | Age, marital status, level of education, less work experience |
| Uyaroglu et al. (141) | Turkey | Cross-sectional | 113 doctors (46.90) | COVID-19 | 1/04/2020– 14/04/2020 | GAD-7 to measure anxiety, Beck Inventory to measure anxiety and depressive symptoms | NR | Sex, age, marital status, direct contact with confirmed infected cases |

(Continued)

| Study authors and year | Country | Study design | Sample (% female) | Infectious disease | Study period | Psychological distress measures | Rates of distress (%) | Risk/resilience factors tested |
|--|-----------|-----------------|---|-----------------------|---|---|--|--|
| Vagni et al. (142) | Italy | Cross-sectional | 210 HCW (57.10) | COVID-19 | NR | STSS to measure work related stress, study specific measure (Emergency Stress Questionnaire) of stress | NR | Age, sex, HCW type, adaptive coping styles, adequate information |
| Veeraraghavan and Srinivasan (143) | India | Cross-sectional | 100 doctors (44.00) | COVID-19 | 04/2020–05/2020 Before the peak of the pandemic | Beck Depression Inventory to measure anxiety and depression, | 14.0 (moderate anxiety) 15.0 (moderate depression) 2.0 (severe depression) | Sex, direct contact with confirmed infected cases |
| Verma et al. (144) | Singapore | Cross-sectional | 721 doctors (38.80) | SARS | 05/2003 2 months after the first case of SARS was reported in Singapore | GHQ-28 to measure psychological distress, IES-R to measure post-traumatic stress disorder | 14.1 (psychological distress) | Age, stigma, direct contact with confirmed infected cases |
| Wang et al. (145) | China | Cross-sectional | 202 nurses (87.60) | COVID-19 | 02/2020-03/2020 | PCL-C to measure PTSD | 16.8 (distress: PTSD) | Sex, marital status, level of education, adaptive coping styles and adaptability, maladaptive coping styles, positive work attitudes |
| Wang et al. (146) | China | Cross-sectional | 1,045 HCW (85.80) | COVID-19 | 02/02/2020– 03/02/2020 | HADS to measure anxiety and depression, PSS-14 to measure perceived stress | 13.6 (moderate to severe depression) 20.0 (moderate to severe anxiety) | Sex, HCW type, level of education, less experience, direct contact with infected cases, risk of being in contact with infected cases |
| Wilson et al. (147) | India | Cross-sectional | 350 HCW (46.60) | COVID-19 | 10/04/2020– 25/04/2020 | GAD-7 to measure anxiety, PHQ-9 to measure depressive symptoms, PSS-10 to measure distress | 17.7 (moderate and severe anxiety) 11.4 (severe depression) 3.7 (high levels of stress) | Sex |
| Wong et al. (148) | Hong Kong | Cross-sectional | 466 ED nurses and doctors (65.70) | SARS | 24/06/2003– 24/07/2003 | Study specific measures on distress caused by SARS | NR | HCW type, loss of control and perceived risk |
| Xiao et al. (10) | China | Cross-sectional | 180 HCW treating patients with COVID-19 (71.70) | COVID-19 | 01/2020-02/2020 | SASR to measure perceived stress, SAS to measure anxiety | NR | Social support-personal, perceived control |
| Xing et al. (149) | China | Cross-sectional | 309 HCW (97.40) | COVID-19 | 7/02/2020– 21/02/2020 | SAS to measure anxiety, SDS to measure depression, | 28.5 (anxiety) 56.0 (depression) | Age, marital status, level of education, HCW type, direct contact with confirmed infected cases |
| Xiong et al. (150) | China | Cross-sectional | 223 Nurses (97.30) | COVID-19 | 16/02/2020– 25/02/2020 | GAD-7 to measure anxiety, PHQ-9 to measure depressive symptoms | 40.8 (anxiety) 26.4 (depression) | Age, sex, level of education, less work experience, role type, direct contact with infected cases, perceived control |

(Continued)

| Study authors and year | Country | Study design | Sample (% female) | Infectious disease | Study period | Psychological distress measures | Rates of distress (%) | Risk/resilience factors tested |
|--------------------------|---------|-----------------|------------------------------|-----------------------|--|--|---|---|
| Yao et al. (151) | China | Cross-sectional | 1,002 HCW (85.20) | COVID-19 | 1/02/2020– 20/02/2020 | GHQ-12 to measure psychological distress | 61.1 (psychological distress) | Age, sex, marital status, level of education, HCW type, less work experience, direct contact with infected cases, risk of contact with infected cases |
| Yin et al. (152) | China | Cross-sectional | 377 HCW (61.50) | COVID-19 | 01/02/2020– 05/02/2020 During the early stages of the pandemic | PCL-5 to measure post-traumatic stress symptoms (PTSS) | 3.8 (distress: PTSD) | Sex, education level, HCW type, direct contact with confirmed infected cases |
| Yörük and Güler (153) | Turkey | Cross-sectional | 377 midwives and nurses (NR) | COVID-19 | 30/05/2020– 13/06/2020 2 weeks | MBI-HSS to measure burnout, Beck Depression Inventory to measure depression, PSS to measure perceived stress | 31.8 (depression) | Age, level of education, marital status, less work experience, direct contact with infected cases adaptive personality traits |
| Youssef et al. (154) | Egypt | Cross-sectional | 540 HCW (45.60) | COVID-19 | 04/2020 | DASS-21 to measure depressive symptoms, stress and anxiety | 37.2 (mild-severe stress) 59.0 (depression) 42.6 (anxiety) | Age, sex, marital status, level of education, less work experience |
| Zhang et al. (155) | China | Cross-sectional | 927 HCW (64.96) | COVID-19 | 19/02/2020– 06/03/2020 8 weeks after the outbreak in Wuhan | SCL-90-R to measure psychological symptoms, PHQ-4 to measure anxiety and depressive symptoms | NR | Sex, at risk of being in contact wit infected patients |
| Zhang et al. (156) | China | Cross-sectional | 678 HCW (85.05) | COVID-19 | 6/06/2020– 13/06/2020 | PCL-C to measure post-traumatic stress disorder, HADS to measure depression and anxiety | 41.87 (anxiety) 27.61 (depression) | Sex, age, marital status, level of education, HCW type, direct contact with confirmed infected cases, time spent in quarantine, social support-personal |

COVID-19, Severe Acute Respiratory Syndrome Coronavirus-2 (SARS-CoV-2); H1N1, influenza A virus subtype H1N1; MERS, Middle East respiratory syndrome; SARS, severe acute respiratory syndrome; ED, Emergency Department; HCW, A mixture of nurses, doctors, and health related staff in a hospital; NR, not reported; HRW, high-risk workers in COVID wards; LRW, low-risk workers in non-COVID wards.

Measures used in studies: ASDI, Acute Stress Disorder Inventory; BDI, Beck Depression Inventory; BDI-II, Beck Depression Inventory 1996 revision; BSI-18, Brief Symptom Inventory; CAPS, Clinician Administered PTSD Scale; CES-D, Center for Epidemiology Scale for Depression; CHQ, Chinese Health Questionnaire; CMBI, Chinese version of Maslach Burnout Inventory; CIES-R, Chinese Impact of Event Scale — Revised; CPSS, Chinese Perceived Stress Scale 2, CSAS, Chinese Self-Rating Anxiety Scale; DASS, Depression Axiety and Stress Scale 42-item; DASS-21, Depression; Anxiety and Stress Scale 21-item; GAD-2, Generalized Anxiety Disorder Scale 2-item; GAD-7, Generalized Anxiety Disorder scale 7-item; GADS, Goldberg Anxiety and Depression Scale; GHQ-12, General Health Questionnaire 12-item; GHQ-28, General Health Questionnaire 28-item; GAD-8, Goldberg Anxiety and Depression Scale; HAM-12, Hamilton Anxiety Scale; HAM-14, Hamilton Anxiety Scale; HAM-14, Hamilton Depression Scale; HARS, Hamilton Partession Scale; Greeral Health Questionnaire 28-item; GAD-8, Impact of Event Scale; For Post-Traumatic Stress Disorder 6-item; IES-R, Impact of Event Scale for Post-Traumatic Stress Disorder; IES-RK, Impact of Event Scale for Post-Traumatic Stress Scale 6-item; MADRS, Montgomery-Asberg Depression Rating Scale; MBI, Maslach Burnout Inventory; MBI-EE, emotional exhaustion scale of the Maslach Burnout Inventory; MBI GS, Maslach Burnout Inventory – General Survey; MBI HSS, Maslach Burnout Inventory-Human Services Survey; Mini-Z, Clinician Questionnaire (for "Zero" Burnout); OLBI, Oldenburg Burnout Inventory; PLC-5; Post-traumatic Stress Disorder Check List (for DSM 5); PCL-C, Post-Traumatic Stress Disorder Checklist-Civilian Version; PDI, Peritraumatic Distress Inventory; PHO-2, Patient Health Questionnaire 2-item; PHQ-4, Patient Health Questionnaire 4-item; PHQ-9, 9-item Patient Health Questionnaire; PHQ-15, Patient Health Questionnaire 2-item; PSS-10, Perceived Stress Scale 10-item; PSS-14, Perceived Stress Scale 14-item; Psychological St

Sirois and Owens

TABLE 2 | Overview of the evidence for the factors associated with risk and resilience for psychological distress in health-care workers.

| Factor | Evidence for risk | Evidence for resilience | Non-significant findings |
|---|---|--|--|
| Fixed-Demographics | | | |
| Younger age | Abdulah and Mohammed (23), Al Mahyijari et al. (26), Alan et al. (27), Arafa et al. (28), Azoulay et al. (30), Badahdah et al. (32), Chatterjee et al. (42), Civantos et al. (49), Elbay et al. (54), Elhadi et al. (55), Erquicia et al. (57), Giardino et al. (61), Gupta et al. (65), Hosseinzadeh-Shanjani et al. (71), Jain et al. (75), Juan et al. (78), Li et al. (89), Liao et al. (90), Liu et al. (92), Matsuishi et al. (103), Romero et al. (117), Rossi et al. (118), Sahin et al. (121), Shahrour and Dardas (123), Song et al. (127), Sun et al. (131), Tam et al. (134), Tang et al. (157), Verma et al. (144), Xing et al. (149), Yörük and Güler (153), Youssef et al. (154) | Caillet et al. (40), Han et al. (66), Leng et al. (86), Liu et al. (95), Master et al. (102), Prasad et al. (114), Saricam (122), Sun et al. (132) | Arshad et al. (29), Blekas et al. (36), Cai et al. (38), Chen et al. (47), Chen et al. (45), Chew et al. (48), Chong et al. (13), Dobson et al. (53), Elkholy et al. (56), Hu et al. (72), Kim and Choi (81), Kim et al. (82), Lee et al. (85), Li et al. (88), Liu et al. (93), Liu et al. (94), Magnavita et al. (98), Maraqa et al. (99), Martínez-López et al. (100), Marton et al. (101), Podder et al. (111), Pouralizadeh et al. (113), Rodriguez-Menéndez et al. (116), Si et al. (125), Styra et al. (130), Tselebis et al. (139), Tu et al. (140), Uyaroglu et al. (141), Vagni et al. (142), Xiong et al. (150), Yao et al. (151), Yin et al. (152), Zhang et al. (156) |
| Female sex | Abdulah and Mohammed (23), Alan et al. (27), Arafa et al. (28), Arshad et al. (29), Azoulay et al. (30), Babore et al. (31), Badahdah et al. (32), Bettinsoli et al. (35), Blekas et al. (36), Bukhari et al. (37), Caillet et al. (40), Chen et al. (46), Chong et al. (13), Civantos et al. (49), Cunill et al. (50), Demirjian et al. (51), Elbay et al. (54), Elkholy et al. (56), Erquicia et al. (57), Giardino et al. (61), Guisti et al. (62), Gupta et al. (55), Han et al. (66), Hasan et al. (67), Holton et al. (69), Hosseinzadeh-Shanjani et al. (71), Hu et al. (72), Huang et al. (73), Jain et al. (75), Jo et al. (77), Juan et al. (78), Lai et al. (84), Lee et al. (85), Liao et al. (90), Liu et al. (93), Magnavita et al. (98), Matsuishi et al. (103), Podder et al. (111), Pouralizadeh et al. (113), Rodriguez-Menéndez et al. (116), Rossi et al. (118), Ruiz-Fernández et al. (119), Sahin et al. (121), Sun et al. (157), Sagaon-Teyssieret al. (120), Tselebis et al. (139), Uyaroglu et al. (141), Vagni et al. (142), Wang et al. (145), Wilson et al. (147), Yao et al. (151), Yin et al. (152), Youssef et al. (154), Zhang et al. (155), Zhang et al. (156) | Song et al. (127), Liu et al. (95), Veeraraghavan and Srinivasan (143) | Aksoy and Koçak (25), Al Mahyijari et al. (26), Barello et al. (33), Cai et al. (38), Chatterjee et al. (42), Chen et al. (47), Chen et al. (45), Chew et al. (48), Elhadi et al. (55), Elkholy et al. (56), Kim and Choi (81), Kim et al. (82), Lai et al. (84), Leng et al. (86), Li et al. (88), Liu et al. (92), Liu et al. (94), Maraqa et al. (99), Martínez-López et al. (100), Master et al. (102), Mo et al. (105), Que et al. (115), Saricam (122), Shahrour and Dardas (123), Si et al. (125), Styra et al. (130), Sun et al. (132), Tan et al. (135), Wang et al. (146), Xiong et al. (150) |
| Marital status—married with children | Koh et al. (83), Erquicia et al. (57), Han et al. (66), Holton et al. (69), Hu et al. (72), Saricam (122) | Elbay et al. (54) | Alan et al. (27), Babore et al. (31), Bettinsoli et al. (35), Cai et al. (38), Maraqa et al. (99), Mo et al. (105), Mosheva et al. (106), Pouralizadeh et al. (113), Sun et al. (132), Uyaroglu et al. (141), Xing et al. (149), Yörük and Güler (153) |
| Marital status—single vs. married | Azoulay et al. (30), Chan and Huak (41), Elbay et al. (54), Gupta et al. (65), Hong et al. (70), Huang et al. (73), Liu et al. (95), Podder et al. (111), Song et al. (127), Sorokin et al. (128), Sun et al. (131), Yao et al. (151), Youssef et al. (154) | Han et al. (66), Jain et al. (75), Li et al. (89), Liu et al. (94) | Babore et al. (31), Badahdah et al. (32), Bettinsoli et al. (35), Cai et al. (38), Chen et al. (47), Chong et al. (13), Elhadi et al. (55), Gupta et al. (65), Hasan et al. (67), Hosseinzadeh-Shanjani et al. (71), Hu et al. (72), Juan et al. (78), Kim and Choi (81), Kim et al. (82), Koh et al. (83), Leng et al. (86), Liao et al. (90), Liu et al. (93), |

Frontiers in Psychiatry | www.frontiersin.org

(Continued)

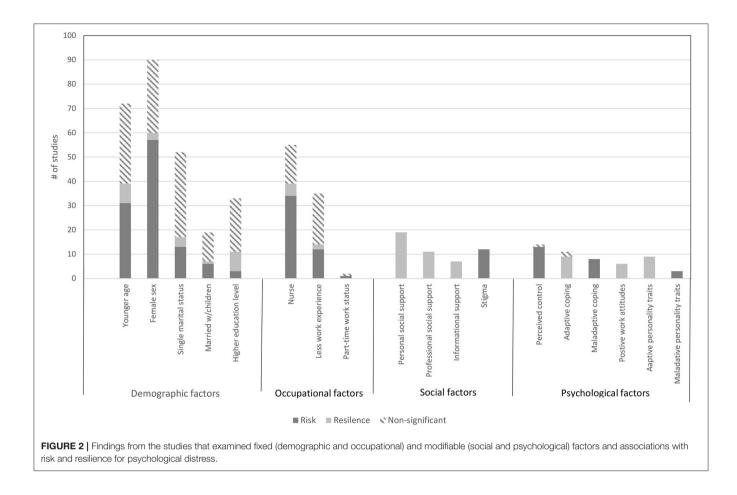
| Factor | Evidence for risk | Evidence for resilience | Non-significant findings |
|--|---|--|--|
| | | | Maraqa et al. (99), Master et al. (102), Mo et al. (105), Park et al. (108), Pouralizadeh et al. (113), Ruiz-Fernández et al. (119), Saricam (122), Si et al. (125 Styra et al. (130), Sun et al. (132), Sagaon-Teyssieret al. (120), Tu et al. (140), Uyaroglu et al. (141), Wang et al. (145), Xing et al. (149), Yörük and Güler (153), Zhang et al. (156) |
| Higher education level | Sun et al. (131), Tan et al. (135), Youssef et al. (154) | Alan et al. (27), Han et al. (66), Hong et al. (70), Ji et al. (76), Kim and Choi (81), Li et al. (89), Liu et al. (94), Xing et al. (149), Yao et al. (151) | Cai et al. (38), Chen et al. (47), Hasan et al. (67), Hosseinzadeh-Shanjani et al. (71), Hu et al. (72), Juan et al. (78), Kim et al. (82), Leng et al. (86), Liu et al. (93) Liu et al. (92), Liu et al. (95), Master et al. (102), Mo et al. (105), Pouralizadeh et al. (113), Si et al. (125), Tu et al. (140), Wang et al. (145), Wang et al. (146), Xiong et al. (150), Yin et al. (152), Yörük and Güler (153), Zhang et al (156) |
| Fixed—Occupational | | | |
| Nurse vs. physician | Alan et al. (27), Barello et al. (33), Bates et al. (34), Bettinsoli et al. (35), Chong et al. (13), Cunill et al. (50), Guisti et al. (62), Goulia et al. (63), Gupta et al. (65), Holton et al. (69), Jo et al. (77), Koh et al. (83), Lai et al. (84), Lee et al. (85), Liu et al. (94), Martínez-López et al. (100), Matsuishi et al. (103), Maunder et al. (104), Nickell et al. (107), Park et al. (109), Phua et al. (110), Prasad et al. (114), Poon et al. (112), Shechter et al. (124), Si et al. (125), Song et al. (127), Tam et al. (134), Tan et al. (135), Tang et al. (157), Vagni et al. (142), Wong et al. (148), Xing et al. (149), Yao et al. (151), Zhang et al. (156) | Chan and Huak (41), Chong et al. (13), Liu et al. (95), Ruiz-Fernández et al. (119), Sorokin et al. (128) | Al Mahyijari et al. (26), Badahdah et al. (32), Cai et al. (38), Caillet et al. (40), Chen et al. (47), Chen, et al. (45), Giardino et al. (61), Juan et al. (78), Liu et al. (93), Maraq et al. (99), Rodriguez-Menéndez et al. (116), Rossi et al. (118), Sun et al. (132), Surrati et al. (133), Wang et al. (146), Yin et al. (152) |
| Less work experience | Abdulah and Mohammed (23), Arafa et al. (28), Chatterjee et al. (42), Chong et al. (13), Elbay et al. (54), Elhadi et al. (55), Gupta et al. (65), Holton et al. (69), Li et al. (89), Maunder et al. (14), Song et al. (127), Youssef et al. (154) | Sahin et al. (121), Saricam (122) | Cai et al. (38), Dobson et al. (53), García-Fernández et a (60), Hu et al. (72), Kim and Choi (81), Kim et al. (82), Ko et al. (83), Leng et al. (86), Liu et al. (94), Maraqa et al. (99), Marton et al. (101), Master et al. (102), Park et al. (108), Pouralizadeh et al. (113), Styra et al. (130), Sun et al. (132), Tselebis et al. (139), Tu et al. (140), Wang et al. (146), Xiong et al. (150), Yörük and Güler (153) |
| Part-time work status Modifiable – Social | Nickell et al. (107) | | Ruiz-Fernández et al. (119) |
| Social support-personal | | Arafa et al. (28), Babore et al. (31), Cai et al. (39), Cai et al. (38), Chen et al. (44), Guisti et al. (62), Hong et al. (70), Hu et al. (72), Juan et al. (78), Kim and Choi (81), Li et al. (88), Liao et al. (90), Liu et al. (94), Master et al. (102), Song et al. (127), Tam et al. (134), Tselebis et al. (139), Xiao et al. (10), Zhang et al. (156) | |

| Sirois |
|--------|
| and |
| Owens |

| Factor | Evidence for risk | Evidence for resilience | Non-significant findings |
|--|--|--|--|
| Social support— professional/organizational | | Ahmed et al. (24), Arafa et al. (28), Chan and Huak (41), Elbay et al. (54), Fiksenbaum et al. (59), Hong et al. (70), Jung et al. (79), Khattak et al. (80), Li et al. (88), Maraqa et al. (99), Rodriguez-Menéndez et al. (116) | |
| Adequate information | | Chan and Huak (41), García-Fernández et al. (110) Chan and Huak (41), García-Fernández et al. (60), Goulia et al. (63), Maraqa et al. (99), Rodriguez-Menéndez et al. (116), Styra et al. (130), Vagni et al. (142) | |
| Stigma | Elhadi et al. (55), Goulia et al. (63), Juan et al. (78), Koh et al. (83), Master et al. (102), Maunder et al. (104), Maunder et al. (14), Park et al. (108), Park et al. (109), Rodriguez-Menéndez et al. (116), Teksin et al. (138), Verma et al. (144) | | |
| Modifiable – Psychologica | 1 | | |
| Perceived control | | Bettinsoli et al. (35), Fauzi et al. (58), Ho et al. (68), Hu et al. (72), Liao et al. (90), Marton et al. (101), Mo et al. (105), Shahrour and Dardas (123), Xiao et al. (10), Xiong et al. (150) | |
| Loss of control and perceived risk | Son et al. (126), Styra et al. (130), Wong et al. (148) | | Hong et al. (70) |
| Adaptive coping styles and ability | | Bettinsoli et al. (35), Chen et al. (47), Chen et al. (45), Fauzi et al. (58), Huffman et al. (74), Lin et al. (91), Master et al. (102), Vagni et al. (142), Wang et al. (145) | Babore et al. (31), Son et al. (126) |
| Maladaptive coping styles | Babore et al. (31), Chen et al. (47), Chen et al. (45), Lin et al. (91), Master et al. (102), Maunder et al. (14), Phua et al. (110), Wang et al. (145) | | |
| Positive work attitudes | | Babore et al. (31), Chan and Huak (41), Goulia et al. (63), Liu et al. (92), Tan et al. (135), Wang et al. (145) | |
| Adaptive personality traits | | Cai et al. (38), Chen et al. (47), Dobson et al. (53), Hu et al. (72), Li et al. (89), Lin et al. (91), Mosheva et al. (106), Park et al. (108), Yörük and Güler (153) | |
| Maladaptive personality traits | Lu et al. (96), Maunder et al. (14), Yi-Ching et al. (96) | | |
| Factors related to infection | n exposure | | |
| Exposure to confirmed infected cases | Aksoy and Koçak (25), Alan et al. (27), Babore et al. (31), Badahdah et al. (32), Bettinsoli et al. (35), Chen et al. (47), Chen et al. (46), Chong et al. (13), Di Tella et al. (52), Erquicia et al. (57), Fiksenbaum et al. (59), Grace et al. (64), Giardino et al. (61), Guisti et al. (62), Han et al. (66), Hasan et al. (67), Holton et al. (69), Jain et al. (75), Juan et al. (78), Kim and Choi (81), Koh et al. (83), Lai et al. (84), Li et al. (87), Li et al. (89), Liu et al. (92), Liu | | Bukhari et al. (37), Maraqa et al. (99), Maunder et al. (14) Sun et al. (132), Tselebis et al. (139), Veeraraghavan and Srinivasan (143), Xiong et al. (150) |

(Continued)

| Factor | Evidence for risk | Evidence for resilience | Non-significant findings |
|--|---|---|---|
| | Liu et al. (93), Liu et al. (95), Lu et al. (97), Magnavita et al. (98), Maraqa et al. (99), Maunder et al. (104), Mo et al. (105), Park et al. (109), Poon et al. (112), Rossi et al. (118), Stojanov et al. (129), Sun et al. (131), Surrati et al. (133), Tam et al. (134), Tang et al. (136), Teshome et al. (137), Verma et al. (144), Xing et al. (149), Yin et al. (152), Yörük and Güler (153) | | |
| Increased risk of exposure to confirmed infected cases | Bukhari et al. (37), Caillet et al. (40), Chatterjee et al. (42), Chen et al. (43), Chen et al. (45), Elbay et al. (54), Hu et al. (72), Lee et al. (85), Liao et al. (90), Liu et al. (95), Matsuishi et al. (103), McAlonan et al. (16), Pouralizadeh et al. (113), Ruiz-Fernández et al. (119), Sahin et al. (121), Saricam (122), Si et al. (125), Sorokin et al. (128), Styra et al. (130), Que et al. (115), Wang et al. (146), Yao et al. (151), Zhang et al. (155), Zhang et al. (156) | | Dobson et al. (53), Liu et al. (94), Sun et al. (132) |
| Colleagues being infected, quarantined, deceased | Rossi et al. (118) | | |
| Being in quarantine | Fiksenbaum et al. (59), Liu et al. (92), Maunder et al. (14), Sun et al. (132) | | Juan et al. (78), Lee et al. (85), Park et al. (109), Si et al (125), Zhang et al. (156) |
| Hospital resources, protection, training | | Chen et al. (44), Demirjian et al. (51), Elbay et al. (54), García-Fernández et al. (60), Gupta et al. (65), Hu et al. (72), Huffman et al. (74), Jain et al. (75), Kim and Choi (81), Maraqa et al. (99), Martínez-López et al. (100), Master et al. (102), Mosheva et al. (106), Pouralizadeh et al. (113), Surrati et al. (133), Tam et al. (134), Tang et al. (136), Sagaon-Teyssier et al. (120), Vagni et al. (142) | |



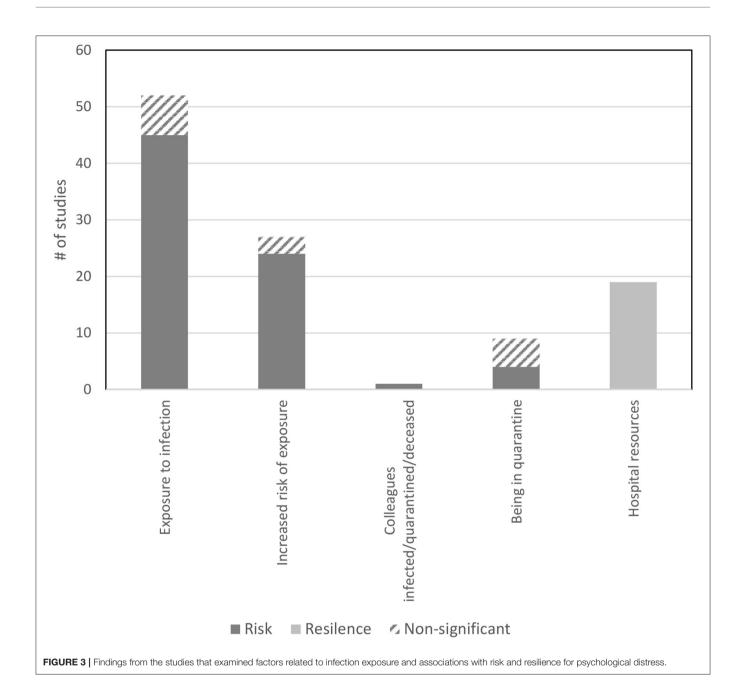
outbreaks who perceived support from their supervisors and colleagues, experienced better mental health in the form of lower PTSD symptoms, lower distress, and being less likely to develop psychiatric symptoms, respectively (24, 28, 41, 54, 59, 70, 79, 80, 88, 99, 116).

Seven studies examined receiving useful information from others (a common form of social support). In one study, HCW who received adequate communication and information about the H1N1 outbreak from their organization were less likely to experience psychiatric symptoms because it helped them cope better, and worry less about the pandemic (63). Similarly, HCW during the SARS outbreak who had confidence in the information they received from their organization (130), and who received clear communication about directives and how to take precautionary measures (41), experienced reduced psychological distress. HCW working during the COVID-19 outbreak who felt that they did not receive sufficient information, scored significantly higher on anxiety and acute stress than those who were satisfied with the information provided (60, 99, 116, 142).

Negative social perceptions created risk for poor mental health for HCW in all 12 studies that examined this factor. In nurses during the MERS outbreak, perceived social stigma was associated with higher stress and poorer mental health (108). Similarly, during the COVID-19 pandemic, HCW who felt stigmatized, perceived stigma concerning negative public attitudes and disclosing about one's work, experienced higher levels of depression, anxiety, and psychological distress (55, 78, 102, 108, 109, 116, 138). During the SARS outbreak, HCW who felt people avoided their family because of their job were twice as likely to have elevated levels of post-traumatic stress symptoms (83). Importantly, experiencing stigma and avoidance from others was significantly associated with higher levels of post-traumatic stress symptoms during the SARS outbreak (104), and 13–26 months later (14).

Psychological Factors

The psychological factors examined in the studies included adaptive and maladaptive coping responses, beliefs and attitudes, and personality traits. Fourteen studies examined how perceptions of control were associated with distress among HCW (**Table 2**). In eight studies, higher self-efficacy was associated with lower anxiety, depression, distress, and lower levels of fear about SARS and post-traumatic stress symptoms during the COVID-19 and SARS outbreaks, respectively (10, 35, 68, 72, 90, 105, 123, 150). Conversely, feeling a loss of control was associated with greater distress (148) during the SARS outbreak in Hong Kong. Analogously, appraisals of personal risk were linked to higher levels of PTSD symptoms in HCW during the MERS (126) and SARS (130) outbreaks.



Only one study conducted with nurses during COVID-19 did not find evidence that risk appraisals were linked to greater distress (70).

Positive attitudes toward one's work were protective against distress in all six studies that examined this factor. Higher work satisfaction was associated with less psychological distress among hospital staff during the H1N1 outbreak (63), lower PTSD among nurses (145), and lower rates of burnout among HCW during the COVID-19 outbreak. Similarly, HCW during the SARS outbreak who felt their work had become more important were less likely to develop psychiatric symptoms (41), and those who viewed their work altruistically were less likely to have severe symptoms of depression 3 years later (92). HCW who held a positive attitude toward their work reported less stress during the peak of the COVID-19 outbreak (31).

Seventeen studies examined whether coping styles were associated with HCW distress during an outbreak (**Table 2**). Emergency physicians and nurses working during the SARS outbreak who used denial, mental disengagement, or venting of emotions to cope were more likely to score higher on psychiatric morbidity (110). Similar results were found in frontline nurses during COVID-19, with use of negative coping associated with higher PTSD and psychological distress (102), and positive coping linked to lower PTSD (145). In HCW during the SARS outbreak, those who used maladaptive coping strategies, such as escape-avoidance, and self-blame coping, reported higher levels of burnout, psychological distress, and post-traumatic stress when surveyed 13–26 months after the outbreak (14). However, the use of adaptive strategies, such as problem-solving and positive reappraisal, were not associated with any of the distress outcomes. This finding was consistent with those from studies in which coping ability was not significantly associated with PTSD symptoms during the MERS outbreak (126), and problemsolving and turning to religion to cope were not associated with reduced distress during COVID-19 (31).

Twelve studies investigated the role of personality in HCW's psychological distress (**Table 2**). During the SARS outbreak, neuroticism was linked to poorer mental health (96), and HCW who had an anxious attachment style reported experiencing higher burnout, psychological distress, and post-traumatic stress 13–26 months after the outbreak (14). Those with an avoidant attachment style reported greater distress, but not burnout or post-traumatic stress. Eight studies examined the role of dispositional resilience. Among nurses working during the MERS outbreak, higher levels of hardiness were associated with lower stress and better mental health (108), and resilience was associated with lower anxiety, depression, post-traumatic stress symptoms, and burnout among frontline nurses and HCW during COVID-19 (38, 45, 72, 74, 89, 91, 153).

Factors Related to Infection Exposure

Fifty-three studies examined the impact of direct contact with infected patients on HCW's psychological distress. Of these, the majority (65) found that being in direct contact with and/or treating patients infected with COVID-19, SARS, MERS, or H7N9 was a risk factor for psychological distress (Table 2). Only eight studies did not find that contact with infected patients increased risk for distress in HCW during the COVID-19, SARS, and MERS outbreaks. Similarly, 24 studies found that risk of contact with infected patients due to working in highrisk areas (e.g., ICU, isolation areas and infection units) was associated with higher levels of anxiety, stress, and post-traumatic stress symptoms than not working in such areas (Table 2). Notably, one study found that HCW in a high-risk unit during SARS reported higher and sustained perceived stress 1 year after the outbreak compared to those in low-risk units, with those in low-risk units reporting a decrease in stress over time, but those in high-risk units experiencing an increase in stress post-outbreak (16). Three studies conducted during COVID-19 found that risk of contact was not associated with greater distress (53, 94, 132). Spending time in quarantine due to risk of being infected was associated with higher levels of burnout, depression, and psychological distress in HCW during SARS and COVID-19 (14, 59, 92, 132), but was unrelated to posttraumatic stress symptoms and psychological distress in HCW during the MERS outbreak or the COVID-19 outbreak (78, 85, 109, 125, 156). Lastly, one study found that HCW who had colleagues who became infected, had deceased due to infection, or had been quarantined, also experienced higher levels of posttraumatic stress symptoms and acute stress during the COVID-19 outbreak (118).

Provision of adequate training, protection, and other resources to manage and reduce risk of infection was associated

with less psychological distress in all 19 studies that examined this factor (Table 2). Receiving clear infection control guidelines predicted lower psychological morbidity in frontline HCW during SARS (134), and having sufficient hospital resources for the treatment of MERS was associated with lower MERS-related burnout (81). After the implementation of a SARS protection training program, HCW experienced significant decreases in anxiety and depression 2 weeks and 1 month after the starting the program (44). Similarly, medical staff receiving inadequate training related to managing H7N9 had higher PTSD symptoms than those who received appropriate training (81). During COVID-19, HCW who felt HCW who felt that they did not have adequate information, training, personal protective equipment (PPE), felt unsafe, and perceived lower logistic support, reported higher levels of depression, anxiety, and acute stress symptoms (51, 54, 60, 65, 72, 74, 99, 100, 102, 106, 120, 142).

DISCUSSION

To our knowledge, this rapid systematic review of 139 samples of 143,246 HCW working during an infectious outbreak is the largest and most up to date review of the evidence on the factors that contribute to risk or resilience to psychological distress. In this review we introduced a conceptual framework that categorized the factors contributing to increased and reduced risk of psychological distress among HCW during an infectious disease outbreak into three main categories, including factors that were fixed, modifiable, and related to infection exposure. The majority of the studies reviewed examined the role of fixed factors (demographic and occupational), with fewer studies examining how modifiable factors (social and psychological) were associated with psychological distress in HCW working during an outbreak.

For the fixed factors, the weight of the evidence indicated that HCW who were female or a nurse were at significant risk for psychological distress (**Figure 2**). Nurses tend to tend to be predominantly female, have higher workloads (104), and have more patient contact than other HCW. Indeed, we found that over 36 percent of the studies that found no significant relationship between being female and increased psychological distress involved only nurses.

There was also clear and consistent evidence that HCW who had or were at risk for contact with infected patients, were more likely to experience psychological distress (**Figure 3**). Worry about becoming infected is a key stressor for HCW in the context of an outbreak as risk of infection has implications not only for their own health but also for that of their families (83). Evidence also indicated that being in quarantine contributes to distress, perhaps due to being isolated from the team (158), and that vicariously experiencing these risks can be detrimental for HCW mental health (118).

Although relatively fewer studies investigated modifiable factors (**Figure 2**), the evidence highlighted key target areas to reduce HCW distress. It is also worth noting that the findings from the studies examining the role of social and psychological factors were extremely consistent. This lends confidence to the suggestion that these factors are important targets for intervention to reduce distress and bolster resilience. Stigmatizing attitudes from the public toward HCW were consistently associated with greater distress across the studies reviewed. Although stigma can be effectively reduced through social contact with those who experience stigmatization (159), this approach may not be practical or advisable during an outbreak. Instead, public health campaigns that deliver accurate messages and highlight facts to reduce the fears underlying stigma (160), counteracting the climate of fear cultivated through the media which can promote stigma during an infectious outbreak (161) could assist.

The evidence was unanimous in indicating that perceiving social support was associated with lower distress. Adequate social support is a resilience factor that is well-known to be effective reducing stress across a number of stressful situations (162), and is equally important for reducing stress among HCW (163). This support can come from supervisors and co-workers (164), either formally or informally, through positive performance feedback (59), and positive attitudes, and through peer support groups. Organizational social support may be especially important to fill the gap when personal social support may be sparse because regular social support sources are struggling with their own distress during an outbreak. Such support can also foster positive work attitudes and satisfaction (165), which were associated with lower distress.

The evidence reviewed was also consistent in indicating that harmful coping strategies linked to greater distress, and positive coping strategies were protective for distress. Interventions that target harmful coping strategies, such as avoidance and selfblame, that can that may maintain or increase stress, may be worthwhile. Identifying when HCW may be using such strategies and finding ways to foster more positive approaches for managing stress are important for not only for reducing distress, but also for reducing the risk of other adverse health consequences. For example, HCW who experienced posttraumatic stress during the SARS outbreak and used harmful coping were at greater risk for substance abuse (166). Mental health check-ups are one approach that could help monitor both HCW distress and whether appropriate coping strategies are being used (167).

In keeping with evidence that low perceived control is a transdiagnostic vulnerability factor for anxiety (168), perceptions of control were consistently associated with lower distress in the evidence reviewed. Indeed, having a sense of control is a well-known factor for reducing health-related distress (162). Feeling a loss of control may be inevitable during an infectious outbreak, as perceptions of risk are inversely related to perceived control (169). However, interventions focused on increasing a sense of autonomy can be effective for reducing distress in HCW during times of upheaval (170). The evidence reviewed suggests that this might be accomplished at the organizational level by providing HCW with the resources needed to manage the risk of infection. For example, providing personal protective equipment (PPE), adequate training, and clear guidelines, information, and protocols for infection control are important, because having such resources is linked to lower distress. This conclusion is consistent with research that found that access to information and provision of needed resources increased a sense of empowerment among ICU nurses (171).

Adaptive personality traits consistently linked to better mental health outcomes in HCW working during an outbreak. Dispositional resilience was examined in the majority of the studies reviewed, with hardiness examined in one study. Dispositional resilience can be conceptualized in several different ways, including as a personal quality reflecting the capacity to cope, or as type of hardiness (172). When conceptualized as the former, resilience involves being flexible to change, managing unpleasant emotions, and not getting discouraged (173). Although personality traits are often viewed as being relatively stable, personality can also be viewed as reflecting personal qualities and tendencies that are expressed to a greater or lesser degree, and are therefore amenable to change (174). From this perspective, approaches that help HCW develop a tendency to use resilient coping skills may help reduce vulnerability to psychological distress during an outbreak.

Limitations and Strengths

There are several limitations of this rapid systematic review. Conducting the review during the ongoing outbreak of COVID-19 imposed time constraints. This meant that we only included published peer-reviewed literature and did not search more thoroughly through gray literature or online pre-print repositories. Most study samples were quite large, increasing confidence in the generalisability of the findings.

In terms of the evidence base, the majority of the studies were cross-sectional, providing only a snapshot of the factors associated with HCW psychological distress. This limits conclusions about the direction of causality between the factors and distress, especially for those factors that are modifiable. Only three studies examined the potential long-term effects of the risk and resilience factors on HCW's mental health by using follow-up and time-lagged designs (14, 16, 92), providing some support for the assumed contribution of the factors to distress. More research needs to track the associations of risk/resilience factors over time with distress and the extent to which certain factors link to sustained or transient distress.

The majority of the studies were conducted during COVID-19, with relatively fewer studies reporting results from other infectious outbreaks such as SARS, MERS, H1N1, H7N9, and Ebola. On the one hand, this could be viewed as a limitation on the generalisability of the findings from the predominant outbreak, COVID-19, to other infectious outbreaks. On the other hand, we would argue that the consistency of the findings for a number of factors including participant sex, being a nurse, all 10 of the social and psychological factors, four of the five infection exposure factors, demonstrate that findings are likely to be generalizable across infectious outbreaks for these factors.

Although a number of studies investigated fixed factors and infection-related factors, relatively fewer studies examined how modifiable factors linked to distress (**Figures 2**, **3**). There is a need for more research focusing on these factors to provide a more solid evidence base about potential targets for clinical intervention and treatment. A handful of studies used unvalidated measures of psychological distress, raising concerns about whether the findings would be the same had validated measures been used. For those studies that used validated measures, the ways in which cut-off scores for caseness were calculated, and/or the ways in classification of symptoms met thresholds for psychological distress, undoubtedly varied between measurement instruments. This likely introduced some variance into the results.

Few studies considered potential confounders in the associations with distress, compared found associations in matched non-HCW samples, or the extent to which the factors were predictive of distress outside of an outbreak. As well, the results extracted from the studies reflect a mix of bivariate and multivariate associations, as not all studies reported the bivariate only findings, which would be more comparable for making comparisons. Studies that examined the factors in multivariate analyses often used different covariates making it difficult to draw equitable conclusions from the studies. It is therefore difficult to assess the degree to which certain factors may independently predict psychological distress over and above other factors. Collectively, these limitations may have contributed to the equivocal findings noted for several of the factors reviewed.

Several strengths of the Review balance these limitations. Conceptually organizing the factors according to risk or resilience and whether they were fixed or modifiable, provided a theoretical framework for identifying who might be at most risk for psychological distress. This facilitates appropriate clinical intervention, and for noting which factors would be suitable targets for potential interventions. We also reported non-significant and contrary findings alongside significant findings to provide a more balanced and critical overview of the evidence. The Review included evidence from across six infectious disease outbreaks, with the majority of the research reporting findings from coronavirus outbreaks-Severe Acute Respiratory Syndrome Coronavirus-2 (COVID-19), Severe Acute Respiratory Syndrome-related coronavirus (SARS), and Middle East Respiratory Syndrome-related coronavirus (MERS)-that share similarities in their symptom and contagion profiles. Consistent evidence for risk and resilience factors was found across these various infectious diseases, suggesting that the findings from this review may be applicable across different outbreaks. This is relevant for understanding the mental health of HCW in future outbreaks. Lastly, conducting a series of search updates ensured integration of the most recent evidence from the ongoing COVID-19 outbreak into the review at the time of submission.

Implications and Conclusions

Whereas, other reviews have documented the extent of distress experienced by HCW during an outbreak (2), the current Review highlights the profiles of HCW most at risk for psychological distress and psychiatric morbidity during an outbreak. This identified modifiable factors that warrant further investigation as possible points of intervention to mitigate distress. Viewing risk and resilience factors from the lens of fixed and modifiable factors provides an efficient and useful approach for understanding who is most at risk and how to address that risk during and after an outbreak. Further research focusing on possible interactions among these factors would be useful to gain a better understanding of both the risk profiles and key modifiable factors, as the evidence reviewed did not consistently examine this area.

There is evidence that the psychological distress from working during an outbreak can persist for 2-3 years after the outbreak (14-16). Therefore, monitoring and providing appropriate support should continue beyond the outbreak period to ensure mental health recovery, especially among HCW who are most at risk. Our findings suggest that particular attention should be paid to female HCW and nurses (regardless of sex), and those who come into contact with infected patients or their environments to ensure that they receive necessary resources and provision of support to manage psychological distress. Proactive approaches at the organizational level can be effective (164) and may be necessary to help reduce the psychological distress of HCW. For example, a study of HCW during the COVID-19 outbreak in China found that mental health resources and services were mainly used by those experiencing mild and subthreshold levels of psychological distress rather than those who experienced more severe distress (11). Addressing the mental health needs of HCW with more severe distress will likely require more proactive means from health-care organizations.

There are a number of delivery methods to provide support and help HCW modify risk factors and foster resilience factors. These include telehealth, mobile apps, online toolkits, and peer-support, either in person or virtual (175). Combining different approaches may also be effective. For example, social support and perceived control can have an additive effect for reducing stress related to job demands (176). There is also evidence for the effectiveness of interventions for reducing HCW distress when delivered at the person level and organizational level (164), as well as those that target lifestyle practices (177, 178).

Evidence from randomized controlled trials suggests that third-wave cognitive behavioral therapeutic approaches, such as mindfulness (178), gratitude (177), and self-compassion (179), are effective for reducing stress and burnout among healthcare professionals, and could be beneficial. In low-resource settings, peer-support is one option that has been shown to be effective for reducing occupational distress in HCW (164). Raising awareness of the impact of an infectious outbreak on HCW mental health, providing appropriate treatment and therapy, and fostering proactive approaches such as an organizational culture of support (180), are recommended as possible approaches that can help prepare HCW for future outbreaks and address any persistent, long-term distress following the outbreak.

DATA AVAILABILITY STATEMENT

The original contributions presented in the study are included in the article/**Supplementary Material**, further inquiries can be directed to the corresponding author/s.

AUTHOR CONTRIBUTIONS

FS and JO designed and conceived the study, searched for evidence, screened and analyzed the data, drafted the work, revised it critically for intellectual content, approved the final piece of work for publication, and agree to be accountable for

REFERENCES

- Chou R, Dana T, Buckley DI, Selph S, Fu R, Totten AM. Epidemiology of and risk factors for coronavirus infection in health care workers. *Ann Intern Med.* (2020) 173:120–36. doi: 10.7326/L20-1323
- Pappa S, Ntella V, Giannakas T, Giannakoulis VG, Papoutsi E, Katsaounou P. Prevalence of depression, anxiety, and insomnia among healthcare workers during the COVID-19 pandemic: a systematic review and meta-analysis. *Brain Behav Immun.* (2020) 88:901–7. doi: 10.2139/ssrn.3594632
- Drapeau A, Marchand A, Beaulieu-Prévost D. Epidemiology of psychological distress. In: LAbate L, editor. *Mental Illnesses: Understanding, Prediction and Control.* London: IntechOpen (2012). doi: 10.5772/30872
- Horwitz AV. Distinguishing distress from disorder as psychological outcomes of stressful social arrangements. *Health.* (2007) 11:273–89. doi: 10.1177/1363459307077541
- Stansfeld S, Head J, Rasul F. Occupation and mental health: secondary analyses of the ONS psychiatric morbidity survey of Great Britain. In: Queen Mary School of Medicine & Dentistry and the Office of National Statistics for the Health and Safety Executive. London (2009). doi: 10.1007/s00127-009-0173-7
- Taylor C, Graham J, Potts H, Candy J, Richards M, Ramirez A. Impact of hospital consultants' poor mental health on patient care. *Br J Psychiatry*. (2007) 190:268–9. doi: 10.1192/bjp.bp.106.023234
- Isaac CL, Cushway D, Jones GV. Is post-traumatic stress disorder associated with specific deficits in episodic memory? *Clin Psychol Rev.* (2006) 26:939–55. doi: 10.1016/j.cpr.2005.12.004
- Dall'Ora C, Griffiths P, Ball J, Simon M, Aiken LH. Association of 12 h shifts and nurses' job satisfaction, burnout and intention to leave: findings from a cross-sectional study of 12 European countries. *BMJ Open.* (2015) 5:e008331. doi: 10.1136/bmjopen-2015-008331
- Adler NR, Adler KA, Grant-Kels JM. Doctors' mental health, burnout, and suicidality: professional and ethical issues in the workplace. J Am Acad Dermatol. (2017) 77:1191–3. doi: 10.1016/j.jaad.2017.07.011
- Xiao H, Zhang Y, Kong D, Li S, Yang N. The effects of social support on sleep quality of medical staff treating patients with coronavirus disease 2019 (COVID-19) in January and February 2020 in China. *Med Sci Monitor*. (2020) 26:e923549. doi: 10.12659/MSM.923921
- Kang L, Ma S, Chen M, Yang J, Wang Y, Li R, et al. Impact on mental health and perceptions of psychological care among medical and nursing staff in Wuhan during the 2019 novel coronavirus disease outbreak: a crosssectional study. *Brain Behav Immun.* (2020) 87:11–7. doi: 10.1016/j.bbi.2020. 03.028
- Chew NWS, Lee GKH, Tan BYQ, Jing M, Goh Y, Ngiam NJH, et al. A multinational, multicentre study on the psychological outcomes and associated physical symptoms amongst healthcare workers during COVID-19 outbreak. *Brain Behav Immun.* (2020) 88:559–65. doi: 10.1016/j.bbi.2020.04.049
- 13. Chong MY, Wang WC, Hsieh WC, Lee CY, Chiu NM, Yeh WC, et al. Psychological impact of severe acute respiratory syndrome on

the work. All authors contributed to the article and approved the submitted version.

ACKNOWLEDGMENTS

An earlier version of this manuscript has been released as a pre-print at medRxiv (181).

SUPPLEMENTARY MATERIAL

The Supplementary Material for this article can be found online at: https://www.frontiersin.org/articles/10.3389/fpsyt. 2020.589545/full#supplementary-material

health workers in a tertiary hospital. Br J Psychiatry. (2004) 185:127-33. doi: 10.1192/bjp.185.2.127

- Maunder RG, Lancee WJ, Balderson KE, Bennett JP, Borgundvaag B, Evans S, et al. Long-term psychological and occupational effects of providing hospital healthcare during SARS outbreak. *Emerg Infect Dis.* (2006) 12:1924–32. doi: 10.3201/eid1212.060584
- Wu P, Fang Y, Guan Z, Fan B, Kong J, Yao Z, et al. The psychological impact of the SARS epidemic on hospital employees in China: exposure, risk perception, and altruistic acceptance of risk. *Can J Psychiatry*. (2009) 54:302–11. doi: 10.1177/070674370905400504
- McAlonan GM, Lee AM, Cheung V, Cheung C, Tsang KW, Sham PC, et al. Immediate and sustained psychological impact of an emerging infectious disease outbreak on health care workers. *Can J Psychiatry*. (2007) 52:241–7. doi: 10.1177/070674370705200406
- Ganann R, Ciliska D, Thomas H. Expediting systematic reviews: methods and implications of rapid reviews. *Implement Sci.* (2010) 5:56. doi: 10.1186/1748-5908-5-56
- Haby MM, Chapman E, Clark R, Barreto J, Reveiz L, Lavis JN. What are the best methodologies for rapid reviews of the research evidence for evidenceinformed decision making in health policy and practice: a rapid review. *Health Res Policy Syst.* (2016) 14:83. doi: 10.1186/s12961-016-0155-7
- Downes MJ, Brennan ML, Williams HC, Dean RS. Development of a critical appraisal tool to assess the quality of cross-sectional studies (AXIS). *BMJ Open*. (2016) 6:e011458. doi: 10.1136/bmjopen-2016-011458
- Quintana DS. From pre-registration to publication: a non-technical primer for conducting a meta-analysis to synthesize correlational data. *Front Psychol.* (2015) 6:1549. doi: 10.3389/fpsyg.2015.01549
- 21. Cohen J. A power primer. *Psychol Bull.* (1992) 112:155–9. doi: 10.1037/0033-2909.112.1.155
- 22. Baird HM, Webb TL, Martin J, Sirois FM. The relationship between time perspective and self-regulatory processes, abilities and outcomes: a protocol for a meta-analytical review. *BMJ Open.* (2017) 7:e017000. doi: 10.1136/bmjopen-2017-017000
- Abdulah DM, Mohammed AA. The consequences of the COVID-19 pandemic on perceived stress in clinical practice: experience of doctors in Iraqi Kurdistan. *Rom J Intern Med.* (2020). doi: 10.2478/rjim-202 0-0020
- 24. Ahmed F, Zhao F, Faraz NA. How and when does inclusive leadership curb psychological distress during a crisis? Evidence from the COVID-19 outbreak. *Front Psychol.* (2020) 11:1898. doi: 10.3389/fpsyg.2020.01898
- Aksoy YE, Koçak V. Psychological effects of nurses and midwives due to COVID-19 outbreak: the case of Turkey. *Arch Psychiatr Nurs.* (2020) 34:427–33. doi: 10.1016/j.apnu.2020.07.011
- Al Mahyijari N, Badahdah A, Khamis F. The psychological impacts of COVID-19: a study of frontline physicians and nurses in the Arab world. *Irish J Psychol Med.* (2020) 1–6. doi: 10.1017/ipm.2020.119
- 27. Alan H, Bacaksiz FE, Tiryaki Sen H, Taskiran Eskici G, Gumus E, Harmanci Seren AK. "I'm a hero, but...": an evaluation of depression, anxiety, and stress levels of frontline healthcare professionals during COVID-19

pandemic in Turkey. *Perspect Psychiatr Care*. (2020). doi: 10.1111/ppc.12666. [Epub ahead of print].

- Arafa A, Mohammed Z, Mahmoud O, Elshazley M, Ewis A. Depressed, anxious, and stressed: what have healthcare workers on the frontlines in Egypt and Saudi Arabia experienced during the COVID-19 pandemic? J Affect Disord. (2021) 278:365–71. doi: 10.1016/j.jad.2020.09.080
- Arshad AR, Islam F. COVID-19 and anxiety amongst doctors: a Pakistani perspective. J Coll Physicians Surg Pak. (2020) 30:106–9. doi: 10.29271/jcpsp.2020.Supp2.106
- Azoulay E, De Waele J, Ferrer R, Staudinger T, Borkowska M, Povoa P, et al. Symptoms of burnout in intensive care unit specialists facing the COVID-19 outbreak. *Ann Intensive Care.* (2020) 10:110. doi: 10.1186/s13613-020-00722-3
- Babore A, Lombardi L, Viceconti ML, Pignataro S, Marino V, Crudele M, et al. Psychological effects of the COVID-2019 pandemic: perceived stress and coping strategies among healthcare professionals. *Psychiatry Res.* (2020) 293:113366. doi: 10.1016/j.psychres.2020.113366
- 32. Badahdah A, Khamis F, Al Mahyijari N, Al Balushi M, Al Hatmi H, Al Salmi I, et al. The mental health of health care workers in Oman during the COVID-19 pandemic. *Int J Soc Psychiatry.* (2020) 20764020939596. doi: 10.1177/0020764020939596. [Epub ahead of print].
- Barello S, Palamenghi L, Graffigna G. Burnout and somatic symptoms among frontline healthcare professionals at the peak of the Italian COVID-19 pandemic. *Psychiatry Res.* (2020) 290:113129. doi: 10.1016/j.psychres.2020.113129
- Bates A, Ottaway J, Moyses H, Perrrow M, Rushbrook S, Cusack R. Psychological impact of caring for critically ill patients during the Covid-19 pandemic and recommendations for staff support. *J Intensive Care Soc.* (2020) 1751143720965109. doi: 10.1177/1751143720965109
- Bettinsoli ML, Di Riso D, Napier JL, Moretti L, Bettinsoli P, Delmedico M, et al. Mental health conditions of italian healthcare professionals during the COVID-19 disease outbreak. *Appl Psychol Health Well Being.* (2020) 12:1054–73. doi: 10.31234/osf.io/w89fz
- Blekas A, Voitsidis P, Athanasiadou M, Parlapani E, Chatzigeorgiou AF, Skoupra M, et al. COVID-19: PTSD symptoms in Greek health care professionals. *Psychol Trauma*. (2020) 12:812–9. doi: 10.1037/ tra0000914
- 37. Bukhari EE, Temsah MH, Aleyadhy AA, Alrabiaa AA, Alhboob AA, Jamal AA, et al. Middle East respiratory syndrome coronavirus (MERS-CoV) outbreak perceptions of risk and stress evaluation in nurses. J Infect Dev Ctries. (2016) 10:845–50. doi: 10.3855/jidc.6925
- Cai W, Lian B, Song X, Hou T, Deng G, Li H. A cross-sectional study on mental health among health care workers during the outbreak of corona virus disease 2019. *Asian J Psychiatry*. (2020) 51:102111. doi: 10.1016/j.ajp.2020.102111
- 39. Cai H, Tu B, Ma J, Chen L, Fu L, Jiang Y, et al. Psychological impact and coping strategies of frontline medical staff in hunan between January and March 2020 during the outbreak of coronavirus disease 2019 (COVID-19) in Hubei, China. *Med Sci Monit.* (2020). 26:e924171. doi: 10.12659/MSM.924171
- Caillet A, Coste C, Sanchez R, Allaouchiche B. Psychological impact of COVID-19 on ICU caregivers. *Anaesth Crit Care Pain Med.* 39:717–22. doi: 10.1016/j.accpm.2020.08.006
- Chan AO, Huak CY. Psychological impact of the 2003 severe acute respiratory syndrome outbreak on health care workers in a medium size regional general hospital in Singapore. Occup Med. (2004) 54:190–6. doi: 10.1093/occmed/kqh027
- Chatterjee S, Bhattacharyya R, Bhattacharyya S, Gupta S, Das S, Banerjee B. Attitude, practice, behavior, and mental health impact of COVID-19 on doctors. *Indian J Psychiatry*. (2020) 62:257–65. doi: 10.4103/psychiatry.IndianJPsychiatry_333_20
- Chen CS, Wu HY, Yang P, Yen CF. Psychological distress of nurses in Taiwan who worked during the outbreak of SARS. *Psychiatr Serv.* (2005) 56:76–9. doi: 10.1176/appi.ps.56.1.76
- 44. Chen R, Chou K-R, Huang Y-J, Wang T-S, Liu S-Y, Ho L-Y. Effects of a SARS prevention programme in Taiwan on nursing staff's anxiety, depression and sleep quality: a longitudinal survey. *Int J Nurs Stud.* (2006) 43:215–25. doi: 10.1016/j.ijnurstu.2005.03.006

- 45. Chen J, Liu X, Wang D, Jin Y, He M, Ma Y, et al. Risk factors for depression and anxiety in healthcare workers deployed during the COVID-19 outbreak in China. Soc Psychiatr Psychiatr Epidemiol. (2020) 10:1–9. doi: 10.1007/s00127-020-01954-1
- 46. Chen R, Sun C, Chen J-J, Jen H-J, Kang XL, Kao C-C, et al. A largescale survey on trauma, burnout, and post-traumatic growth among nurses during the COVID-19 pandemic. *Int J Ment Health Nurs.* (2020). doi: 10.1111/inm.12796. [Epub ahead of print].
- 47. Chen H, Wang B, Cheng Y, Muhammad B, Li S, Miao Z, et al. Prevalence of post-traumatic stress symptoms in health care workers after exposure to patients with COVID-19. *Neurobiol Stress.* (2020) 13:100261. doi: 10.1016/j.ynstr.2020.100261
- Chew NWS, Ngiam JN, Tan BY-Q, Tham S-M, Tan CY-S, Jing M, et al. Asian-Pacific perspective on the psychological well-being of healthcare workers during the evolution of the COVID-19 pandemic. *BJPsych open*. (2020) 6:e116. doi: 10.1192/bjo.2020.98
- Civantos AM, Bertelli A, Gonçalves A, Getzen E, Chang C, Long Q, et al. Mental health among head and neck surgeons in Brazil during the COVID-19 pandemic: a national study. *Am J Otolaryngol.* (2020) 41:102694. doi: 10.1016/j.amjoto.2020.102694
- Cunill M, Aymerich M, Serdà B-C, Patiño-Masó J. The impact of COVID-19 on Spanish health professionals: a description of physical and psychological effects. *Int J Mental Health Promot.* (2020) 22:185–98. doi: 10.32604/IJMHP.2020.011615
- Demirjian NL, Fields BKK, Song C, Reddy S, Desai B, Cen SY, et al. Impacts of the coronavirus disease 2019 (COVID-19) pandemic on healthcare workers: a nationwide survey of United States radiologists. *Clin Imaging.* (2020) 68:218–25. doi: 10.1016/j.clinimag.2020.08.027
- Di Tella M, Romeo A, Benfante A, Castelli L. Mental health of healthcare workers during the COVID-19 pandemic in Italy. J Eval Clin Pract. (2020) 26, 1583–7. doi: 10.1111/jep.13444
- Dobson H, Malpas CB, Burrell AJ, Gurvich C, Chen L, Kulkarni J, et al. Burnout and psychological distress amongst Australian healthcare workers during the COVID-19 pandemic. *Australas Psychiatry*. (2020) 1039856220965045. doi: 10.1177/1039856220965045. [Epub ahead of print].
- Elbay RY, Kurtulmuş A, Arpacioglu S, Karadere E. Depression, anxiety, stress levels of physicians and associated factors in Covid-19 pandemics. *Psychiatry Res.* (2020) 290:113130. doi: 10.1016/j.psychres.2020.113130
- Elhadi M, Msherghi A, Elgzairi M, Alhashimi A, Bouhuwaish A, Biala M, et al. Psychological status of healthcare workers during the civil war and COVID-19 pandemic: a cross-sectional study. *J Psychosomatic Res.* (2020) 137:110221. doi: 10.1016/j.jpsychores.2020.110221
- Elkholy H, Tawfik F, Ibrahim I, Salah El-din W, Sabry M, Mohammed S, et al. Mental health of frontline healthcare workers exposed to COVID-19 in Egypt: a call for action. *Int J Soc Psychiatry*. 20764020960192. doi: 10.1177/0020764020960192
- Erquicia J, Valls L, Barja A, Gil S, Miquel J, Leal-Blanquet J, et al. Emotional impact of the Covid-19 pandemic on healthcare workers in one of the most important infection outbreaks in Europe. *Med Clin.* (2020) 155:434–40. doi: 10.1016/j.medcle.2020.07.010
- Fauzi M, Yusoff MH, Robat RM, Saruan NAM, Ismail KI, Haris AFM. Doctors' mental health in the midst of COVID-19 pandemic: the roles of work demands and recovery experiences. *Int J Environ Res Public Health*. (2020) 17:7340. doi: 10.3390/ijerph17197340
- Fiksenbaum L, Marjanovic Z, Greenglass ER, Coffey S. Emotional exhaustion and state anger in nurses who worked during the SARS outbreak: The role of perceived threat and organizational support. *Can J Commun Mental Health*. (2006) 25:89–103. doi: 10.7870/cjcmh-2006-0015
- García-Fernández L, Romero-Ferreiro V, López-Roldán PD, Padilla S, Calero-Sierra I, Monzó-García M, et al. Mental health impact of COVID-19 pandemic on Spanish healthcare workers. *Psychol Med.* (2020). 1–3. doi: 10.1017/S0033291720002019
- Giardino DL, Huck-Iriart C, Riddick M, Garay A. The endless quarantine: the impact of the COVID-19 outbreak on healthcare workers after three months of mandatory social isolation in Argentina. *Sleep Med.* (2020) 76:16– 25. doi: 10.1016/j.sleep.2020.09.022
- 62. Giusti EM, Pedroli E, D'Aniello GE, Stramba Badiale C, Pietrabissa G, Manna C, et al. The psychological impact of the COVID-19 outbreak on

health professionals: a cross-sectional study. Front Psychol. (2020) 11:1684. doi: 10.3389/fpsyg.2020.01684

- Goulia P, Mantas C, Dimitroula D, Mantis D, Hyphantis T. General hospital staff worries, perceived sufficiency of information and associated psychological distress during the A/H1N1 influenza pandemic. *BMC Infect Dis.* (2010) 10:322. doi: 10.1186/1471-2334-10-322
- Grace SL, Hershenfield K, Robertson E, Stewart DE. The occupational and psychosocial impact of SARS on academic physicians in three affected hospitals. *Psychosomatics*. (2005) 46:385–91. doi: 10.1176/appi.psy.46.5.385
- 65. Gupta S, Prasad AS, Dixit PK, Padmakumari P, Gupta S, Abhisheka K. Survey of prevalence of anxiety and depressive symptoms among 1124 healthcare workers during the coronavirus disease 2019 pandemic across India. *Med J Armed Forces India*. (2020). doi: 10.1016/j.mjafi.2020.07.006. [Epub ahead of print].
- Han L, Wong FKY, She DLM, Li SY, Yang YF, Jiang MY, et al. Anxiety and depression of nurses in a North West province in china during the period of novel coronavirus pneumonia outbreak. *J Nurs Scholarship*. (2020) 52:564–73. doi: 10.1111/jnu.12590
- Hasan SR, Hamid Z, Jawaid MT, Ali RK. Anxiety among doctors during COVID-19 pandemic in secondary and tertiary care hospitals. *Pak J Med Sci.* (2020) 36:1360–5. doi: 10.12669/pjms.36.6.3113
- Ho SM, Kwong-Lo RS, Mak CW, Wong JS. Fear of severe acute respiratory syndrome (SARS) among health care workers. *J Consult Clin Psychol.* (2005) 73:344–9. doi: 10.1037/0022-006X.73.2.344
- Holton S, Wynter K, Trueman M, Bruce S, Sweeney S, Crowe S, et al. Psychological well-being of Australian hospital clinical staff during the COVID-19 pandemic. *Austr Health Rev.* (2020). doi: 10.1071/AH20203. [Epub ahead of print].
- Hong S, Ai M, Xu X, Wang W, Chen J, Zhang Q, et al. Immediate psychological impact on nurses working at 42 government-designated hospitals during COVID-19 outbreak in China: a cross-sectional study. *Nurs Outlook*. (2020). doi: 10.1016/j.outlook.2020.07.007
- Hosseinzadeh-Shanjani Z, Hajimiri K, Rostami B, Ramazani S, Dadashi M. Stress, anxiety, and depression levels among healthcare staff during the COVID-19 epidemic. *Basic Clin Neurosci.* (2020) 11:163–70. doi: 10.32598/bcn.11.covid19.651.4
- 72. Hu D, Kong Y, Li W, Han Q, Zhang X, Zhu LX, et al. Frontline nurses' burnout, anxiety, depression, and fear statuses and their associated factors during the COVID-19 outbreak in Wuhan, China: a large-scale cross-sectional study. *EClinicalMed.* (2020) 24:100424. doi: 10.1016/j.eclinm.2020.100424
- Huang L, Wang Y, Liu J, Ye P, Chen X, Xu H, et al. Short report: factors determining perceived stress among medical staff in radiology departments during the COVID-19 outbreak. *Psychol Health Med.* (2020) 26:56–61. doi: 10.1080/13548506.2020.1837390
- 74. Huffman EM, Athanasiadis DI, Anton NE, Haskett LA, Doster DL, Stefanidis D, et al. How resilient is your team? Exploring healthcare providers' well-being during the COVID-19 pandemic. *Am J Surg.* (2020). doi: 10.1016/j.amjsurg.2020.09.005. [Epub ahead of print].
- Jain A, Singariya G, Kamal M, Kumar M, Jain A, Solanki RK. COVID-19 pandemic: psychological impact on anaesthesiologists. *Indian J Anaesthes*. (2020) 64:774–83. doi: 10.4103/ija.IJA_697_20
- 76. Ji D, Ji YJ, Duan XZ, Li WG, Sun ZQ, Song XA, et al. Prevalence of psychological symptoms among Ebola survivors and healthcare workers during the 2014-2015 Ebola outbreak in Sierra Leone: a cross-sectional study. *Oncotarget*. (2017) 8:12784–91. doi: 10.18632/oncotarget.14498
- 77. Jo S-H, Koo B-H, Seo W-S, Yun S-H, Kim H-G. The psychological impact of the coronavirus disease pandemic on hospital workers in Daegu, South Korea. *Compr Psychiatry*. (2020) 103:152213. doi: 10.1016/j.comppsych.2020.152213
- Juan Y, Yuanyuan C, Qiuxiang Y, Cong L, Xiaofeng L, Yundong Z, et al. Psychological distress surveillance and related impact analysis of hospital staff during the COVID-19 epidemic in Chongqing, China. *Compr Psychiatry.* (2020) 103:152198. doi: 10.1016/j.comppsych.2020.152198
- Jung H, Jung SY, Lee MH, Kim MS. Assessing the presence of post-traumatic stress and turnover intention among nurses post-middle east respiratory syndrome outbreak: the importance of supervisor support. *Workplace Health* Saf. (2020) 68:337–45. doi: 10.1177/2165079919897693

- Khattak SR, Saeed I, Rehman SU, Fayaz M. Impact of fear of COVID-19 pandemic on the mental health of nurses in Pakistan. *J Loss Trauma*. (2020). doi: 10.1080/15325024.2020.1814580. [Epub ahead of print].
- Kim JS, Choi JS. Factors influencing emergency nurses' burnout during an outbreak of middle east respiratory syndrome coronavirus in Korea. *Asian Nurs Res.* (2016) 10:295–9. doi: 10.1016/j.anr.2016.10.002
- 82. Kim Y, Seo E, Seo Y, Dee V, Hong E. Effects of middle east respiratory syndrome coronavirus on post-traumatic stress disorder and burnout among registered nurses in South Korea. *Int J Healthcare*. (2018) 4. doi: 10.5430/ijh.v4n2p27. [Epub ahead of print].
- Koh D, Lim MK, Chia SE, Ko SM, Qian F, Ng V, et al. Risk perception and impact of severe acute respiratory syndrome (SARS) on work and personal lives of healthcare workers in Singapore: what can we learn? *Med Care.* (2005) 43:676–82. doi: 10.1097/01.mlr.0000167181.36730.cc
- 84. Lai J, Ma S, Wang Y, Cai Z, Hu J, Wei N, et al. Factors associated with mental health outcomes among health care workers exposed to coronavirus disease 2019. *JAMA Netw Open.* (2020) 3:e203976. doi: 10.1001/jamanetworkopen.2020.3976
- Lee SM, Kang WS, Cho A-R, Kim T, Park JK. Psychological impact of the 2015 MERS outbreak on hospital workers and quarantined hemodialysis patients. *Compr Psychiatry.* (2018) 87:123–7. doi: 10.1016/j.comppsych.2018.10.003
- Leng M, Wei L, Shi X, Cao G, Wei Y, Xu H, et al. Mental distress and influencing factors in nurses caring for patients with COVID-19. *Nurs Crit Care*. (2020). doi: 10.1111/nicc.12528. [Epub ahead of print].
- Li Q, Chen J, Xu G, Zhao J, Yu X, Wang S, et al. The psychological health status of healthcare workers during the COVID-19 outbreak: a crosssectional survey study in Guangdong, China. *Front Public Health.* (2020) 8:572. doi: 10.3389/fpubh.2020.562885
- Li X, Li S, Xiang M, Fang Y, Qian K, Xu J, et al. The prevalence and risk factors of PTSD symptoms among medical assistance workers during the COVID-19 pandemic. *J Psychosomatic Res.* (2020) 139:110270. doi: 10.1016/j.jpsychores.2020.110270
- Li X, Zhou Y, Xu X. Factors associated with the psychological well-being among front-line nurses exposed to COVID-2019 in China: a predictive study. J Nurs Manag. (2020). doi: 10.1111/jonm.13146. [Epub ahead of print].
- Liao C, Guo L, Zhang C, Zhang M, Jiang W, Zhong Y, et al. Emergency stress management among nurses: a lesson from the COVID-19 outbreak in China-a cross-sectional study. *J Clin Nurs.* doi: 10.1111/jocn.15553. [Epub ahead of print].
- Lin J, Ren Y-H, Gan H-J, Chen Y, Huang Y-F, You X-M. Factors associated with resilience among non-local medical workers sent to Wuhan, China during the COVID-19 outbreak. *BMC Psychiatry.* (2020) 20:417. doi: 10.1186/s12888-020-02821-8
- Liu X, Kakade M, Fuller CJ, Fan B, Fang Y, Kong J, et al. Depression after exposure to stressful events: lessons learned from the severe acute respiratory syndrome epidemic. *Compr Psychiatry*. (2012) 53:15–23. doi: 10.1016/j.comppsych.2011.02.003
- Liu C-Y, Yang Y-Z, Zhang X-M, Xu X, Dou Q-L, Zhang W-W, et al. The prevalence and influencing factors in anxiety in medical workers fighting COVID-19 in China: a cross-sectional survey. *Epidemiol Infect.* (2020) 148:e98. doi: 10.1017/S0950268820001107
- 94. Liu Y, Chen H, Zhang N, Wang X, Fan Q, Zhang Y, et al. Anxiety and depression symptoms of medical staff under COVID-19 epidemic in China. J Affect Disord. (2021) 278:144–8. doi: 10.1016/j.jad.2020. 09.004
- Liu Y, Wang L, Chen L, Zhang X, Bao L, Shi Y. Mental health status of paediatric medical workers in China during the COVID-19 outbreak. *Front Psychiatry*. (2020) 11:702. doi: 10.3389/fpsyt.2020.00702
- Lu YC, Shu BC, Chang YY, Lung FW. The mental health of hospital workers dealing with severe acute respiratory syndrome. *Psychother Psychosom*. (2006) 75:370–5. doi: 10.1159/000095443
- Lu W, Wang H, Lin Y, Li L. Psychological status of medical workforce during the COVID-19 pandemic: A cross-sectional study. *Psychiatry Res.* (2020) 288:112936. doi: 10.1016/j.psychres.2020.112936
- Magnavita N, Tripepi G, Di Prinzio RR. Symptoms in health care workers during the COVID-19 epidemic. A cross-sectional survey. *Int J Environ Res Public Health.* (2020) 17:5218. doi: 10.3390/ijerph17145218

- 99. Maraqa B, Nazzal Z, Zink T. Palestinian health care workers' stress and stressors during COVID-19 pandemic: a cross-sectional study. *J Primary Care Commun Health.* (2020) 11:2150132720955026. doi: 10.1177/2150132720955026
- 100. Martínez-López J, Lázaro-Pérez C, Gómez-Galán J, Fernández-Martínez MDM. Psychological impact of COVID-19 emergency on health professionals: burnout incidence at the most critical period in Spain. J Clin Med. (2020) 9:3029. doi: 10.3390/jcm9093029
- 101. Marton G, Vergani L, Mazzocco K, Garassino MC, Pravettoni G. Heroes are not fearless: the impact of the COVID-19 pandemic on wellbeing and emotions of Italian health care workers during Italy phase 1. *Front Psychol.* (2020) 11:2781. doi: 10.3389/fpsyg.2020. 588762
- Master AN, Su X, Zhang S, Guan W, Li J. Psychological impact of COVID-19 outbreak on frontline nurses: a cross-sectional survey study. *J Clin Nurs*. (2020) 29:4217–26. doi: 10.1111/jocn.15454
- 103. Matsuishi K, Kawazoe A, Imai H, Ito A, Mouri K, Kitamura N, et al. Psychological impact of the pandemic (H1N1) 2009 on general hospital workers in Kobe. *Psychiatry Clin Neurosci.* (2012) 66:353–60. doi: 10.1111/j.1440-1819.2012.02336.x
- 104. Maunder RG, Lancee WJ, Rourke S, Hunter JJ, Goldbloom D, Balderson K, et al. Factors associated with the psychological impact of severe acute respiratory syndrome on nurses and other hospital workers in Toronto. *Psychosomatic Med.* (2004) 66:938–42. doi: 10.1097/01.psy.0000145673.84698.18
- 105. Mo Y, Deng L, Zhang L, Lang Q, Pang H, Liao C, et al. Anxiety of nurses to support Wuhan in fighting against COVID-19 epidemic and its correlation with work stress and self-efficacy. *J Clin Nurs.* (2020). doi: 10.1111/jocn.15549. [Epub ahead of print].
- 106. Mosheva M, Hertz-Palmor N, Dorman Ilan S, Matalon N, Pessach IM, Afek A, et al. Anxiety, pandemic-related stress and resilience among physicians during the COVID-19 pandemic. *Depress Anxiety*. (2020) 37:965– 71. doi: 10.1002/da.23085
- 107. Nickell LA, Crighton EJ, Tracy CS, Al-Enazy H, Bolaji Y, Hanjrah S, et al. Psychosocial effects of SARS on hospital staff: survey of a large tertiary care institution. *CMAJ.* (2004) 170:793–8. doi: 10.1503/cmaj.1031077
- 108. Park J-S, Lee E-H, Park N-R, Choi YH. Mental health of nurses working at a government-designated hospital during a MERS-CoV outbreak: a cross-sectional study. Arch Psychiatr Nurs. (2018) 32:2–6. doi: 10.1016/j.apnu.2017.09.006
- 109. Park C, Hwang JM, Jo S, Bae SJ, Sakong J. COVID-19 outbreak and its association with healthcare workers' emotional stress: a cross-sectional study. *J Korean Med Sci.* (2020) 35:e372. doi: 10.3346/jkms.2020.35.e372
- 110. Phua DH, Tang HK, Tham KY. Coping responses of emergency physicians and nurses to the 2003 severe acute respiratory syndrome outbreak. Acad Emerg Med. (2005) 12:322–8. doi: 10.1197/j.aem.2004.11.015
- 111. Podder I, Agarwal K, Datta S. Comparative analysis of perceived stress in dermatologists and other physicians during national lock-down and COVID-19 pandemic with exploration of possible risk factors: a web-based cross-sectional study from Eastern India. *Dermatol Ther.* (2020) 33:e13788. doi: 10.1111/dth.13788
- Poon E, Liu KS, Cheong DL, Lee CK, Yam LY, Tang WN. Impact of severe respiratory syndrome on anxiety levels of front-line health care workers. *Hong Kong Med J.* (2004) 10:325–30.
- 113. Pouralizadeh M, Bostani Z, Maroufizadeh S, Ghanbari A, Khoshbakht M, Alavi SA, et al. Anxiety and depression and the related factors in nurses of Guilan University of medical sciences hospitals during COVID-19: a web-based cross-sectional study. *Int J Africa Nurs Sci.* (2020) 13:100233. doi: 10.1016/j.ijans.2020.100233
- 114. Prasad A, Civantos AM, Byrnes Y, Chorath K, Poonia S, Chang C, et al. Snapshot Impact of COVID-19 on mental wellness in nonphysician otolaryngology health care workers: a national study. OTO Open. (2020) 4:2473974X20948835. doi: 10.1177/2473974X20948835
- 115. Que J, Shi L, Deng J, Liu J, Zhang L, Wu S, et al. Psychological impact of the COVID-19 pandemic on healthcare workers: a cross-sectional study in China. *Gen Psychiatr.* (2020) 33:e100259. doi: 10.1136/gpsych-2020-100259
- 116. Rodriguez-Menéndez G, Rubio-García A, Conde-Alvarez P, Armesto-Luque L, Garrido-Torres N, Capitan L, et al. Short-term emotional impact of

COVID-19 pandemic on Spaniard health workers. J Affect Disord. (2021) 278:390-4. doi: 10.1016/j.jad.2020.09.079

- 117. Romero C-S, Catalá J, Delgado C, Ferrer C, Errando C, Iftimi A, et al. COVID-19 Psychological Impact in 3109 Healthcare workers in Spain: The PSIMCOV Group. Psychological Medicine. 2020:1–14. doi: 10.1017/S0033291720001671
- 118. Rossi R, Socci V, Pacitti F, Di Lorenzo G, Di Marco A, Siracusano A, et al. Mental health outcomes among frontline and second-line health care workers during the coronavirus disease (2019). (COVID-19) pandemic in Italy. *JAMA Netw Open.* (2020) 3:e2010185. doi: 10.1001/jamanetworkopen.2020.10185
- 119. Ruiz-Fernández MD, Ramos-Pichardo JD, Ibáñez-Masero O, Cabrera-Troya J, Carmona-Rega MI, Ortega-Galán ÁM. Compassion fatigue, burnout, compassion satisfaction and perceived stress in healthcare professionals during the COVID-19 health crisis in Spain. J Clin Nurs. (2020) 29:4321–30. doi: 10.1111/jocn.15469
- 120. Sagaon-Teyssier L, Kamissoko A, Yattassaye A, Diallo F, Rojas Castro D, Delabre R, et al. Assessment of mental health outcomes and associated factors among workers in community-based HIV care centers in the early stage of the COVID-19 outbreak in Mali. *Health Policy OPEN*. (2020) 1:100017. doi: 10.1016/j.hpopen.2020.100017
- 121. Sahin MK, Aker S, Sahin G, Karabekiroglu A. Prevalence of depression, anxiety, distress and insomnia and related factors in healthcare workers during COVID-19 pandemic in Turkey. *J Commun Health.* (2020) 45:1168– 77. doi: 10.1007/s10900-020-00921-w
- Saricam M. COVID-19-Related anxiety in nurses working on front lines in Turkey. Nurs Midwifery Stud. (2020) 9:178–81. doi: 10.4103/nms.nms_40_20
- 123. Shahrour G, Dardas LA. Acute stress disorder, coping self-efficacy and subsequent psychological distress among nurses amid COVID-19. J Nurs Manage. (2020) 28:1686–95. doi: 10.1111/jonm.13124
- 124. Shechter A, Diaz F, Moise N, Anstey DE, Ye S, Agarwal S, et al. Psychological distress, coping behaviors, and preferences for support among New York healthcare workers during the COVID-19 pandemic. *Gen Hosp Psychiatry.* (2020) 66:1–8. doi: 10.1016/j.genhosppsych.2020.06.007
- 125. Si M-Y, Su X-Y, Jiang Y, Wang W-J, Gu X-F, Ma L, et al. Psychological impact of COVID-19 on medical care workers in China. *Infect Dis Poverty.* (2020) 9:113. doi: 10.1186/s40249-020-00724-0
- 126. Son H, Lee WJ, Kim HS, Lee KS, You M. Hospital workers' psychological resilience after the 2015 middle East respiratory syndrome outbreak. Soc Behav Personal. (2019) 47:7228. doi: 10.2224/sbp.7228
- 127. Song X, Fu W, Liu X, Luo Z, Wang R, Zhou N, et al. Mental health status of medical staff in emergency departments during the Coronavirus disease 2019 epidemic in China. *Brain Behav Immun.* (2020) 88:60–5. doi: 10.1016/j.bbi.2020.06.002
- 128. Sorokin M, Kasyanov E, Rukavishnikov G, Makarevich O, Neznanov N, Morozov P, et al. Stress and stigmatization in health-care workers during the COVID-19 pandemic. *Indian J Psychiatry*. (2020) 62:445–53. doi: 10.4103/psychiatry.IndianJPsychiatry_870_20
- 129. Stojanov J, Malobabic M, Stanojevic G, Stevic M, Milosevic V, Stojanov A. Quality of sleep and health-related quality of life among health care professionals treating patients with coronavirus disease-19. *Int J Soc Psychiatry.* (2020) 16:20764020942800. doi: 10.1177/00207640209 42800
- 130. Styra R, Hawryluck L, Robinson S, Kasapinovic S, Fones C, Gold WL. Impact on health care workers employed in high-risk areas during the Toronto SARS outbreak. J Psychosomatic Res. (2008) 64:177–83. doi: 10.1016/j.jpsychores.2007.07.015
- 131. Sun Y, Song H, Liu H, Mao F, Sun X, Cao F. Occupational stress, mental health, and self-efficacy among community mental health workers: a crosssectional study during COVID-19 pandemic. *Int J Soc Psychiatry*. (2020) 20764020972131. doi: 10.1177/0020764020972131. [Epub ahead of print].
- 132. Sun D, Yang D, Li Y, Zhou J, Wang W, Wang Q, et al. Psychological impact of 2019 novel coronavirus (2019-nCoV) outbreak in health workers in China. *Epidemiology and infection*. (2020) 148:e96. doi: 10.1017/S0950268820001090
- Surrati AMQ, Mansuri FMA, Alihabi AAA. Psychological impact of the COVID-19 pandemic on health care workers. J Taibah Univ Med Sci. (2020). 173:317–20. doi: 10.7326/M20-1083

- 134. Tam CWC, Pang EPF, Lam LCW, Chiu HFK. Severe acute respiratory syndrome (SARS) in Hong Kong in 2003: stress and psychological impact among frontline healthcare workers. *Psychol Med.* (2004) 34:1197–204. doi: 10.1017/S0033291704002247
- 135. Tan BYQ, Kanneganti A, Lim LJH, Tan M, Chua YX, Tan L, et al. Burnout and associated factors among health care workers in Singapore during the COVID-19 pandemic. J Am Med Direct Assoc. (2020) 21:1751–8.e5. doi: 10.1016/j.jamda.2020.09.035
- 136. Tang L, Pan L, Yuan L, Zha L. Prevalence and related factors of posttraumatic stress disorder among medical staff members exposed to H7N9 patients. *Int J Nurs Sci.* (2017) 4:63–7. doi: 10.1016/j.ijnss.2016.12.002
- 137. Teshome A, Glagn M, Shegaze M, Tekabe B, Getie A, Assefa G, et al. Generalized anxiety disorder and its associated factors among health care workers fighting COVID-19 in Southern ethiopia. *Psychol Res Behav Manage*. (2020) 13:907–17. doi: 10.2147/PRBM.S282822
- Teksin G, Bas Uluyol O, Sahmelikoglu Onur O, Teksin MG, Ozdemir HM. Stigma-related factors and their effects on health-care workers during COVID-19 pandemics in Turkey: a multicenter study. *Med Bull Sisli Etfal Hosp.* (2020) 54:281–90. doi: 10.14744/SEMB.2020.02800
- 139. Tselebis A, Lekka D, Sikaras C, Tsomaka E, Tassopoulos A, Ilias I, et al. Insomnia, perceived stress, and family support among nursing staff during the pandemic crisis. *Healthcare*. (2020) 8:434. doi: 10.3390/healthcare8040434
- 140. Tu ZH, He JW, Zhou N. Sleep quality and mood symptoms in conscripted frontline nurse in Wuhan, China during COVID-19 outbreak: a cross-sectional study. *Medicine*. (2020) 99:e20769. doi: 10.1097/MD.000000000020769
- 141. Uyaroglu OA, Başaran NÇ, Ozisik L, Karahan S, Tanriover MD, Guven GS, et al. Evaluation of the effect of COVID-19 pandemic on anxiety severity of physicians working in the internal medicine department of a tertiary care hospital: a cross-sectional survey. *Intern Med J.* (2020) 50:1350–8. doi: 10.1111/imj.14981
- 142. Vagni M, Maiorano T, Giostra V, Pajardi D. Coping with COVID-19: emergency stress, secondary trauma and self-efficacy in healthcare and emergency workers in Italy. *Front Psychol.* (2020) 11:566912. doi: 10.3389/fpsyg.2020.566912
- 143. Veeraraghavan V, Srinivasan K. Work place impact on mental wellbeing of frontline doctors. J Mind Med Sci. (2020) 7:10. doi: 10.22543/7674.72.P188192
- 144. Verma S, Mythily S, Chan YH, Deslypere JP, Teo EK, Chong SA. Post-SARS psychological morbidity and stigma among general practitioners and traditional Chinese medicine practitioners in Singapore. Ann Acad Med Singapore. (2004) 33:743–8.
- 145. Wang Y-X, Guo H-T, Du X-W, Song W, Lu C, Hao W-N. Factors associated with post-traumatic stress disorder of nurses exposed to corona virus disease 2019 in China. *Medicine*. (2020) 99:e20965. doi: 10.1097/MD.000000000020965
- 146. Wang H, Huang D, Huang H, Zhang J, Guo L, Liu Y, et al. The psychological impact of COVID-19 pandemic on medical staff in Guangdong, China: a cross-sectional study. *Psychol Med.* (2020) 1–9. doi: 10.1017/S0033291720002561. [Epub ahead of print].
- 147. Wilson W, Raj JP, Rao S, Ghiya M, Nedungalaparambil NM, Mundra H, et al. Prevalence and predictors of stress, anxiety, and depression among healthcare workers managing COVID-19 pandemic in India: a nationwide observational study. *Indian J Psychol Med.* (2020) 42:353–8. doi: 10.1177/0253717620933992
- 148. Wong TW, Yau JK, Chan CL, Kwong RS, Ho SM, Lau CC, et al. The psychological impact of severe acute respiratory syndrome outbreak on healthcare workers in emergency departments and how they cope. *Eur J Emerg Med.* (2005) 12:13–8. doi: 10.1097/00063110-200502000-00005
- 149. Xing L-q, Xu M-l, Sun J, Wang Q-X, Ge D-d, Jiang M-m, et al. Anxiety and depression in frontline health care workers during the outbreak of Covid-19. *Int J Soc Psychiatry*. (2020) 20764020968119. doi: 10.1177/0020764020968119. [Epub ahead of print].
- 150. Xiong H, Yi S, Lin Y. The psychological status and self-efficacy of nurses during COVID-19 outbreak: a cross-sectional survey. *INQUIRY*. (2020) 57:0046958020957114. doi: 10.1177/0046958020957114

- 151. Yao Y, Tian Y, Zhou J, Diao X, Cao B, Pan S, et al. Psychological status and influencing factors of hospital medical staff during the COVID-19 outbreak. *Front Psychol.* (2020) 11:1841. doi: 10.3389/fpsyg.2020.01841
- 152. Yin Q, Sun Z, Liu T, Ni X, Deng X, Jia Y, et al. Post-traumatic stress symptoms of health care workers during the corona virus disease 2019. *Clin Psychol Psychother*. (2020) 27:384–95. doi: 10.1002/cpp.2477
- 153. Yörük S, Güler D. The relationship between psychological resilience, burnout, stress, and sociodemographic factors with depression in nurses and midwives during the COVID-19 pandemic: a cross-sectional study in Turkey. *Perspect Psychiatr Care*. (2020). doi: 10.1111/ppc.12659. [Epub ahead of print].
- 154. Youssef N, Mostafa A, Ezzat R, Yosef M, El Kassas M. Mental health status of health-care professionals working in quarantine and non-quarantine Egyptian hospitals during the COVID-19 pandemic. *East Mediterr Health* J. (2020) 26:1155–64. doi: 10.26719/emhj.20.116
- 155. Zhang W, Wang K, Yin L, Zhao W, Xue Q, Peng M, et al. Mental health and psychosocial problems of medical health workers during the COVID-19 epidemic in China. *Psychother Psychosom.* (2020) 89:242–50. doi: 10.1159/000507639
- 156. Zhang H, Shi Y, Jing P, Zhan P, Fang Y, Wang F. Post-traumatic stress disorder symptoms in healthcare workers after the peak of the COVID-19 outbreak: a survey of a large tertiary care hospital in Wuhan. *Psychiatr Res.* (2020) 294:113541. doi: 10.1016/j.psychres.2020.113541
- 157. Tang L, Pan L, Yuan L, Zha L. Prevalence and related factors of post-traumatic stress disorder among medical staff members exposed to H7N9 patients. *Int J Nursing Sci.* (2016) 4:63–7. doi: 10.1016/j.ijnss.2016. 12.002
- 158. Brooks SK, Webster RK, Smith LE, Woodland L, Wessely S, Greenberg N, et al. The psychological impact of quarantine and how to reduce it: rapid review of the evidence. *Lancet.* (2020) 395:912–20. doi: 10.1016/S0140-6736(20)30460-8
- 159. Thornicroft G, Mehta N, Clement S, Evans-Lacko S, Doherty M, Rose D, et al. Evidence for effective interventions to reduce mentalhealth-related stigma and discrimination. *Lancet.* (2016) 387:1123–32. doi: 10.1016/S0140-6736(15)00298-6
- Weiss MG, Ramakrishna J, Somma D. Health-related stigma: rethinking concepts and interventions. *Psychol Health Med.* (2006) 11:277–87. doi: 10.1080/13548500600595053
- 161. Person B, Sy F, Holton K, Govert B, Liang A, National Center for Inectious Diseases SCOT. Fear and stigma: the epidemic within the SARS outbreak. *Emerg Infect Dis.* (2004) 10:358–63. doi: 10.3201/eid1002.030750
- Taylor SE, Sirois FM, Molnar DM. *Health Psychology*. 5th ed. Toronto, ON: McGraw-Hill Ryerson (2020).
- 163. Bradley JR, Cartwright S. Social support, job stress, health, and job satisfaction among nurses in the United Kingdom. Int J Stress Manage. (2002) 9:163–82. doi: 10.1023/A:1015567731248
- 164. Ruotsalainen J, Serra C, Marine A, Verbeek J. Systematic review of interventions for reducing occupational stress in health care workers. *Scand J Work Environ Health.* (2008) 34:169–78. doi: 10.5271/sjweh.1240
- 165. Ng TWH, Sorensen KL. Toward a further understanding of the relationships between perceptions of support and work attitudes:a meta-analysis. *Group* Organ Manag. (2008) 33:243–68. doi: 10.1177/1059601107313307
- 166. Wu P, Liu X, Fang Y, Fan B, Fuller CJ, Guan Z, et al. Alcohol abuse/dependence symptoms among hospital employees exposed to a SARS outbreak. *Alcohol Alcohol.* (2008) 43:706–12. doi: 10.1093/alcalc/agn073
- 167. Ito M, Matsushima E. Presentation of coping strategies associated with physical and mental health during health check-ups. *Commun Mental Health* J. (2017) 53:297–305. doi: 10.1007/s10597-016-0048-9
- Gallagher MW, Bentley KH, Barlow DH. Perceived control and vulnerability to anxiety disorders: a meta-analytic review. *Cogn Ther Res.* (2014) 38:571– 84. doi: 10.1007/s10608-014-9624-x
- Nordgren LF, van der Pligt J, van Harreveld F. Unpacking perceived control in risk perception: the mediating role of anticipated regret. J Behav Decision Making. (2007) 20:533–44. doi: 10.1002/bdm.565
- 170. Lavoie-Tremblay M, Bonin J-P, Lesage AD, Bonneville-Roussy A, Lavigne GL, Laroche D. Contribution of the psychosocial work environment to psychological distress among health care professionals before and during

a major organizational change. *Health Care Manag.* (2010) 29:293–304. doi: 10.1097/HCM.0b013e3181fa022e

- 171. Breau M, Rheaume A. Relationships between empowerment, work environment on job satisfaction, intent to leave, and quality of care among ICU nurses. *Dynamics*. (2014) 25:16–24. doi: 10.1111/j.1365-2702.2011.03991.x
- Windle G, Bennett KM, Noyes J. A methodological review of resilience measurement scales. *Health Qual Life Outcomes*. (2011) 9:8. doi: 10.1186/1477-7525-9-8
- Connor KM, Davidson JR. Development of a new resilience scale: the connor-davidson resilience scale (CD-RISC). *Depress Anxiety*. (2003) 18:76– 82. doi: 10.1002/da.10113
- Hudson NW, Fraley RC. Volitional personality trait change: can people choose to change their personality traits? *J Pers Soc Psychol.* (2015) 109:490– 507. doi: 10.1037/pspp0000021
- Ayanian JZ. Mental health needs of health care workers providing frontline COVID-19 care. JAMA Health Forum. (2020) 1–12. doi: 10.1001/jamahealthforum.2020.0397. [Epub ahead of print].
- 176. Melamed S, Kushnir T, Meir EI. Attenuating the impact of job demands: additive and interactive effects of perceived control and social support. J Vocational Behav. (1991) 39:40–53. doi: 10.1016/0001-8791(91)90003-5
- 177. Cheng S-T, Tsui PK, Lam JHM. Improving mental health in health care practitioners: randomized controlled trial of a gratitude intervention. J Consult Clin Psychol. (2015) 83:177–88. doi: 10.1037/a0037895

- Shapiro SL, Astin JA, Bishop SR, Cordova M. Mindfulness-based stress reduction for health care professionals: results from a randomized trial. *Int J Stress Manage*. (2005) 12:164–76. doi: 10.1037/1072-5245.12.2.164
- 179. Eriksson T, Germundsjö L, Åström E, Rönnlund M. Mindful selfcompassion training reduces stress and burnout symptoms among practicing psychologists: a randomized controlled trial of a brief web-based intervention. *Front Psychol.* (2018) 9:2340. doi: 10.3389/fpsyg.2018.02340
- Work.org MHa. (2020). Available online at: https://www. mentalhealthatwork.org.uk/toolkit/supporting-healthcare-workersmental-health/ (accessed June 29, 2020).
- 181. Sirois FM, Owens J. Factors associated with psychological distress in healthcare workers during an infectious disease outbreak: a rapid living systematic review. *medRxiv* [*Preprint*]. (2020). doi: 10.1101/2020.07.23.20160879

Conflict of Interest: The authors declare that the research was conducted in the absence of any commercial or financial relationships that could be construed as a potential conflict of interest.

Copyright © 2021 Sirois and Owens. This is an open-access article distributed under the terms of the Creative Commons Attribution License (CC BY). The use, distribution or reproduction in other forums is permitted, provided the original author(s) and the copyright owner(s) are credited and that the original publication in this journal is cited, in accordance with accepted academic practice. No use, distribution or reproduction is permitted which does not comply with these terms.