## **RESEARCH ARTICLE**



**Open Access** 

# Sexual asthenia: Tradamixina versus Tadalafil 5 mg daily

Fabrizio Iacono<sup>1</sup>, Domenico Prezioso<sup>1</sup>, Ester Illiano<sup>1\*</sup>, Giuseppe Romeo<sup>1</sup>, Antonio Ruffo<sup>1</sup>, Bruno Amato<sup>2</sup>

*From* XXV National Congress of the Italian Society of Geriatric Surgery Padova, Italy. 10-11 May 2012

## Abstract

**Background:** Reduced libido is widely considered the most prominent symptomatic reflection of low testosterone (T) levels in men. Testosterone deficiency (TD) afflicts approximately 30% of men aged 40-79 years. This study seeks to evaluate the effect of a new natural compound "tradamixina "in order to improve male sexual function in elderly men, particularly libido and possible erectile dysfunction, versus administration of tadalafil 5 mg daily.

**Methods:** Seventy patients (67.3± 3.7 years) with stable marital relations and affected by reduced libido, with or without erectile dysfunction were recruited. They were randomly separated in 2 groups A-B of 35. Group A was administered twice a day a new compound "Tradamixina" (150 mg of Alga Ecklonia Bicyclis, 396 mg of Tribulus Terrestris and 144 mg of D-Glucosamine and N-Acetyl-D-Glucosamine) for two months, while Group B was administered tadalafil 5 mg daily, for two months. At visit and after 60 days of treatment patients were evaluated by means of detailed medical and sexual history, clinical examination, laboratory investigations (Total and Free T), instrumental examination (NPTR- nocturnal penile tumescence and rigidity test- with Rigiscan). Patients completed a self-administered IIEF questionnaire (The international index of erectile function) and SQoLM questionnaire (Sexual quality of life Questionnaire-Male). The results pre and post treatment were compared by Student t test (p<0.005).

**Results:** After 2 months of treatment in group A serum TT levels ( $230\pm18$  ng/dl vs  $671\pm14$  ng/dl ) and FT levels( $56\pm2.4$  pg/ml vs  $120\pm3.9$ pg/ml) increased, while in group B serum TT levels ( $245\pm12$  ng/dl vs  $247\pm15$  ng/dl ) and FT levels ( $53\pm0.3$  pg/ml vs  $55\pm0.5$ pg/ml) increased not statistically significant. The patient's numbers with negative NPTR improved after treatment in group A and B (15 vs 18 and 13 vs 25 respectively). The IIEF total score in group A increased after treatment with tradamixina ( $15\pm1.5$  vs  $29.77\pm1.2$ ); the IIEF total score in group B increased slightly ( $12\pm1.3$  vs  $23.40\pm1.2$ ). The SQoLM total score improved in both groups (A: $16\pm2.3$  vs  $33\pm4.1$  and B:  $16\pm3.4$  vs  $31\pm2.1$ ).

**Conclusion:** The treatment twice a day with "Tradamixina" for 2 months improved libido in elderly men without side effects of Tadalafil.

## Background

Reduced libido is widely considered the most prominent symptomatic reflection of low testosterone (T) levels in men [1,2] . Testosterone deficiency (TD) afflicts approximately 30% of men aged 40-79 years, with an increase in prevalence strongly associated with aging and common medical conditions including obesity, diabetes, and hypertension [3]. Although decreased libido is a concern often expressed by aging patients [4], it is difficult to measure comprehensively, being multifactorially determined and associated with both psychosocial and organic factors [5]. This phenomenon of hypogonadism due to aging has also been described as testosterone deficiency syndrome, lateonset hypogonadism, and andropause. Symptoms of this condition resemble those of 'normal' aging and include changing body composition (osteopenia, increased adiposity, decreased muscle mass), decline in energy and stamina, decreased cognitive function, decreased libido, and erectile dysfunction [6], systolic hypertension, carotid artery-wall thickness, increased abdominal visceral-fat



© 2012 lacono et al; licensee BioMed Central Ltd. This is an Open Access article distributed under the terms of the Creative Commons Attribution License (http://creativecommons.org/licenses/by/2.0), which permits unrestricted use, distribution, and reproduction in any medium, provided the original work is properly cited.

<sup>\*</sup> Correspondence: ester.illiano@inwind.it

<sup>&</sup>lt;sup>1</sup>Department of Urology – University Federico II of Naples, Via S. Pansini, 5 – 80131 Naples – ITALY

Full list of author information is available at the end of the article

mass, insulin resistance, reduced HDL concentrations, postprandial somnolence, impaired quality of life and depressive mood [7]. Particularly in elderly men, decreased libido and impotence present a common and important clinical problem. Sexual dysfunction, encompassing erectile dysfunction, ejaculatory disorders and loss of libido, is highly prevalent in ageing men and can have substantial adverse effects on their quality of life [8-11]. Nevertheless several studies have shown that there is no clear association between testosterone levels and erectile function [9-11]. In fact although androgen replacement has been shown to enhance sexual function in many elderly men with low testosterone levels [12,13] it cannot be assumed that androgen deficiency is responsible for impaired potency in older men when testosterone levels are in the normal range. Furthermore, no data is available to judge the effect of falling testosterone levels as men age when testosterone concentrations are still within the normal range [14]. After age 50 the percentage of men who had experienced their first problems with erection increased sharply-26% in men age 50 to 59 years and 40% in men age 60 to 69 years [16-18]. The prevalence of erectile dysfunction increased with increasing age, infact androgens are essential for the development, growth and maturation of the erectile tissues. In the animal model testosterone suppression led to corpora cavernosum atrophy with concomitant structural alterations of the dorsal nerve of the penis, endothelial alterations, reduction of the smooth muscle component and increase in the deposition of extracellular matrix and cavernosal fibrosis [19,20]. Unlike the libido, men with a healthy lifestyle and no chronic disease had the lowest risk for erectile dysfunction; the greatest difference was seen for men 65 to 79 years of age. The absolute risk for erectile dysfunction was approximately 10% higher at all ages for men with comorbid conditions compared with healthy men [21,22]. Testosterone levels in men begin to decline in the late third or early fourth decade and diminish at a constant rate thereafter [23]. There is no universal agreement regarding the exact definition of hypogonadism. However, it is generally accepted that hypogonadism refers to the presence of persistently low circulating testosterone compared with the normal range derived from healthy young and middle-aged men. This range is approximately 300-1000 ng/dL or 10.4-34.7 nmol/ L in most assays of serum total testosterone [24], although wide variation may exist between different commercial assays [24,25]. In the elderly, the diagnosis of hypogonadism is sometimes problematic because of the difficulty to know to what extent the previous features are due to aging, hypogonadism, or both. Longitudinal studies, such as the Massachusetts Male Aging Study, suggest that total testosterone decreases at a rate of about 1.6% annually, with a concomitant 1.3% annual increase in SHBG after age 40 [23]. The fraction of circulating testosterone that is

bound to SHBG is inactive, so its increase results in even lower levels of bioavailable testosterone. An estimated 30% of men aged 70-79 have low serum total testosterone and approximately 70% have low bioavailable testosterone levels [27]. The mechanisms causing lower testosterone levels in healthy elderly men include a decreased responsiveness of Leydig cells to luteinizing hormone (LH) and a blunted compensatory elevation of LH to the lower testosterone levels [28]. This study seeks to evaluate the effect of a new natural compound "tradamixina " made of Alga Ecklonia Bicyclis, Tribulus Terrestris and D-Glucosamine in order to improve male sexual function in elderly men, particularly libido and possible erectile dysfunction ,versus the use of tadalafil 5 mg daily. Seven phlorotannins were isolated and characterized from an edible marine brown alga Ecklonia Bicyclis, along with three common sterol derivatives (fucosterol, ergosterol, and cholesterol) according to the comprehensive spectral analysis of MS and NMR data. Compounds 7-phloro eckoland and ,6,6'-bieckoll in phlorotannin derivatives were obtained for the first time with their high respective yields. No bioactive reports of the compound Fucodiphloroethol G were found to date [29]. Ecklonia bicyclis has radical scavenger activity 10-100 times more powerful than any other polifenol terrestris plants, which have only 3-4 fenolic and rings that are commonly considered among the most effective antioxidant molecules. Common polyphenols are soluble in water also and have a relatively short half-life introduced into the body. All phlorotannins had antioxidant properties in vitro, especially, compounds 6,6'-bieckol which showed the significant activities compared to the other phlorotannins [29]. This capacity is useful like anti-aging and antioxidant, in the aging sexual process. The protodioscin is a steroidal saponin, which is about 45% of the extract obtained from aerial parts of Tribulus Terrestris. Thanks to its particular steroidal structure it has an androgenmimetic action, binding and activating the receptor of testosterone. So this substance is able to increase the endogenous production of testosterone, dihydrotestosterone, a hormone luteinizing hormone (LH), dehydroepiandrosterone (DHEA) and dehydroepiandrosterone sulfate (DHEA-S). Because of these effects in experimental animals there is an increase in spermatogenesis and the frequency of matches. In the rabbit in particular it has been shown that the compound stimulates the release of nitric oxide (NO) by vascular endothelium of the corpora cavernosa thereby having a pro-erectile effect. The mechanism behind this effect appears to involve the pathway of steroid hormones. Although in humans protodioscin is used for the treatment of erectile dysfunction [30,31]. In a placebo-controlled study on a group of young volunteers, were detected serum levels of testosterone, androstenedione and luteinizing hormone were detected after administration of Tribulus terrestris at doses of 10 and 20 mg / kg.

After 4 weeks of treatment, these values were similar to those of untreated [33]. Biovis contains polymers of d-glucosamine and n-acetyl-d-glucosamine that act both on non-adrenergic and non-colinergic system (NANC) and on endothelial cell system as a strong nitric oxide synthetase (NOS) stimulator [34]. The phosphodiesterase type 5 (PDE5) inhibitor tadalafil can be administered on demand (5-20 mg) or once daily (2.5-5 mg) to treat erectile dysfunction (ED). Once-daily treatment largely obviates the need to plan sexual activity within a narrow therapeutic window after dosing. A number of recent studies, utilizing the International Index of Erectile Function -Erectile Function (IIEF-EF) domain [35], as well as the Sexual Encounter Profile (SEP) guestionnaire, as outcomes, have supported the efficacy of once-daily tadalafil [36-40].

## Methods

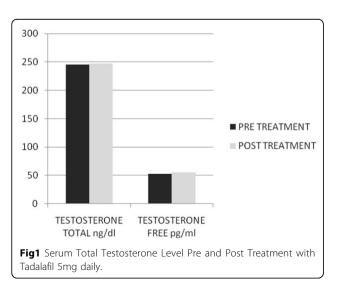
A double-blind, randomized design trial was conducted from January 2012 to May 2012, at our Department of Urology. Inclusion criteria were: over sixty years of age, male patients with stable marital relations and affected by reduced libido (RL), with or without erectile dysfunction (ED). Exclusion criteria were: diabetes mellitus and other metabolic disorders (impaired glucose tolerance, impaired fasting glucose, metabolic syndrome and congenital or acquired dyslipidemia), obesity, alcoholism, smoking, hypertension, cardiovascular disease, Neurogenic syndrome (multiple sclerosis, multiple atrophy, Parkinson's disease, tumors, stroke, disk disease, spinal cord disorders, Polyneuropathy, uraemia), Peyronie's disease, penile fracture, congenital curvature of penis, micropenis, hypospadias, epispadias, hyperprolattinemia, hyper and hypothyroidism, Cushing's disease, secondary hypogonadism, or hypogonadotropic hypogonadism, drug assumption (antihypertensives,, nitrates, antidepressants, antipsychotics, antiandrogens, antihistamines, heroin, cocaine and methadone) radiotherapy (pelvis or retroperitoneum) and lower pelvic surgery (oncological pelvic surgery, lower urinary and genital tract surgery) and depression. We enrolled 70 patients, mean age was 67,3± 3,7 years. They were randomly separated in 2 groups A-B of 35 patients. Group A was administered twice a day a new compound "Tradamixina" (150 mg of Alga Ecklonia Bicyclis, 396 mg of Tribulus Terrestris and 144 mg of D-Glucosamine and N-Acetyl-D-Glucosamine) for two months, while Group B was administered tadalafil 5 mg daily, for two months. At visit patients were evaluated by means of detailed medical and sexual history, clinical examination, laboratory investigations (Total and Free Testosterone), and instrumental examination (NPTR- nocturnal penile tumescence and rigidity test- with Rigiscan). Patients completed a self-administered IIEF questionnaire (The international index of erectile function) and SQoLM

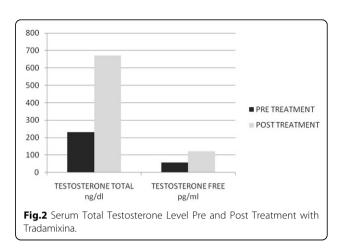
questionnaire (Sexual quality of life Questionnaire-Male). The therapeutic effects were evaluated by IIEF, SQolM, Rigiscan and total ad free testosterone levels after 60 days of treatment. Written informed consent was obtained from all patients. We asked all patients to complete the International Index of Erectile Function (IIEF) questionnaire: the IIEF domain was calculated and ED grading was determined: absent of ED (EF score 26 to 30), mild ED (EF score 17 to 25), moderate ED (EF score 11 to16) and severe ED (EF score < 10) [40]. We asked all patients to complete the Sexual quality of life Questionnarie-Male (SQoLM) (Pfizer Ltd, Sandwich, UK UK English): this questionnaire consists of a set of statements, each asking about thoughts and feelings that the man may have about his sexual life. The statement may be positive or negative. They were asked to rate each statement according to how much they agreed or disagreed. The Sexual Quality of Life questionnaire Male (SQoL-M) contains 11 items each with a 6-point Likert-like response scale ranging from 'completely agree' to 'completely disagree'. Items are scored 1-6 (worst to best) and will be scored from Completely Agree = 1 to Completely Disagree = 6. To allow easy comparisons with other measures, raw scores will be transformed onto a standardised scale of 0 to 100 using the following formula. Scale Score = the sum of the component items (minus) the lowest possible score\* 100/ possible raw score range. Higher scores imply greater quality of life. For those questionnaires with missing values, a total score will be calculated for the individual if at least 50% of the items have been completed (at least 6 items) using the equation above. Any questionnaires with >50% missing items will be removed from the analyses. All patients underwent nocturnal penile tumescence and rigidity test (NPTR) with Rigiscan for three consecutive nights. Normal erectile function was defined with the recording of at least one erection (70 out of 100% tip rigidity lasting for at least 10 min during either night) [41]: we considered as Negative Rigiscan (NR) in patients who had an erectile event at least 70% rigidity recorded on the tip of the penis, which lasted for 10 minutes or more, and Positive Rigiscan (PR) in the remaining patients. We practiced this test with the intent of differentiating organic and psychogenic erectile dysfunction [42]. Serum testosterone concentrations were measured using the DPC Coat-A-Count RIA kit, which has an intra- and interassay coefficient of variation (CV) of <10% while sex hormone-binding globulin (SHBG) were measured by ELISA technique (DRG Diagnostics, Marburg, Germany). We calculated the measurement of free testosterone from measured total testosterone and SHBG. These measurements were obtained between 07.00 am and 11.00 am. There is general agreement that total testosterone levels above 12 nmol/L (346 ng/dL) or free testosterone levels above 250 pmol/L (72 pg/mL) do not require testosterone substitution. Similarly, testosterone

supplementation should be started according to the reference levels given in the recommendations of the ISA-ISSAM-EAU [10] when serum total testosterone levels are below 8 nmol/L (231 ng/dL) or free testosterone levels are below 180 pmol/L (52 pg/mL) and when serum total testosterone levels are between 12 and 8 nmol/L or free testosterone levels are between 250 and 180 pmol/L in patients with symptoms of testosterone deficiency. So we considered Normal Testosterone (NT) patients who had total testosterone levels above 12 nmol/L (346 ng/dL) and free testosterone levels above 250 pmol/L (72 pg/mL), and Low Testosterone (LT) patients who had testosterone levels below 12 nmol/L (346 ng/dL) and free testosterone levels below 250 pmol/L (72 pg/mL). The study population was divided into two groups: patients treated with tradamixina and patients treated with tadalafil, and compared for total score IIEF pre and post treatment, SQolM results pre and post treatment, mean total and free testosterone levels pre and post treatment, Rigiscan results pre and post treatment by Student t test (p<0.005).

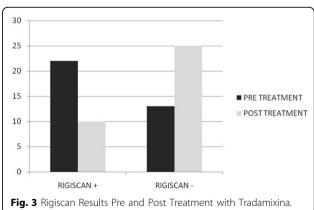
## **Results and discussion**

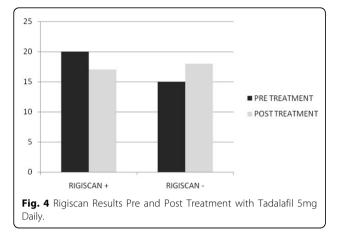
After two months of treatment in group A serum total testosterone levels ( $230\pm18$  ng/dl vs  $671\pm14$  ng/dl ) and free testosterone levels( $56\pm2.4$  pg/ml vs  $120\pm3.9$ pg/ml) with(p<0.005) increased, while in group B serum total testosterone levels ( $245\pm12$  ng/dl vs  $247\pm15$  ng/dl ) and free testosterone levels( $53\pm0.3$  pg/ml vs  $55\pm0.5$ pg/ml) with(p<0.005) increased but not statistically significant. In Fig. 1 and 2 we compared the increase of serum total testosterone levels and free testosterone levels in both groups. The group treated with tradamixina has increased total testosterone as well as free testosterone compared to the group treated with tadalafil. At visit patients were evaluated by instrumental examination (NPTR- nocturnal penile tumescence and rigidity test- with Rigiscan). At



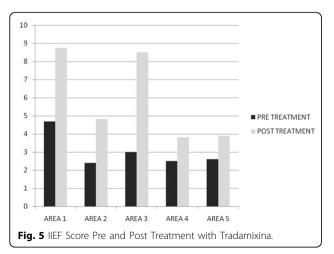


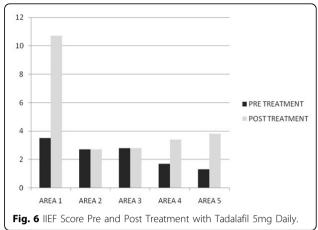
Pre-treatment there were 20 and 22 patients with positive Rigiscan in group A and group B respectively, while there were 15 and 13 patients with negative Rigiscan respectively. After the treatment in group A there were 17 patients with positive Rigiscan and 18 patients with negative Rigiscan, while in group B there were 10 patients with positive Rigiscan and 25 patients with negative Rigiscan (Fig 3-4). We asked all patients to complete the International Index of Erectile Function (IIEF) questionnaire. Fig 5 and 6 show the results of IIEF (singles areas); in group A and B respectively pre and post treatment. In group A (Fig 5) the singles areas scores increased after treatment (area 1 4.70±1.2 vs 8.75±1.6; area 2 2.40±0.8 vs 4.80±1.0; area 3 3.0±0.9 vs 8.50±0.8; area 4 2.50±0.4 vs 3.80±0.9; area 5 2.60±0.4 vs 3.90±0.7.) with(p<0.005), in group B (Fig 6) also , but with a different trend (area 1 3.50±1.2 vs 10.70±1.5; area 2 2.70±0.7 vs 2.70±0.7; area 3 2.8±0.8 vs 2.80±0.8; area 4 2.70±0.2 vs 3.40 ±0.8; area 5 1.30±0.3 vs 3.80±0.60). The IIEF total score in group A increased after 60 days of treatment with tradamixina  $(15\pm1.5 \text{ vs } 29.77\pm1.2)$ ; the total score in group B increased slightly(12±1.3 vs 23.40±1.2) (Fig 7), because in particular areas the score was not increased, particularly area 1 (group A 4.70±1.2 vs 8.75± 1.6 and group B 3.50±1.2 vs





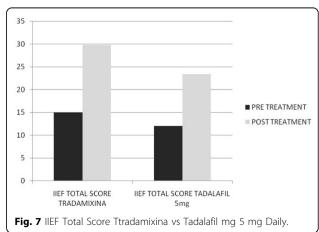
 $10.70 \pm 1.5$ ) and area 3 (group A  $3.0\pm0.9$  vs  $8.50\pm0.8$  and group B 2.8 $\pm$ 0.8 vs 2.80 $\pm$ 0.8). The area 1 is erectile function while the area 3 the libido (Fig 8). We asked all patients to complete the Sexual quality of life Questionnarie-Male (SQoLM). The patients were asked to rate each statement according to how much they agree or disagree with it by circling one of the six categories. In group A the total score improved after treatment (16±2,3 vs 33±4,1 (p<0.005). The total score in group B also improved (16±3,4 vs 31±2,1). In particular in category 2 "When I think about my sexual life, I feel Depressed" the improvement in group A was greater than in group B; infact in group A (2,5±0,3 vs 5,6±0,7(p<0.005)) while in group B (2,3±0,6 vs 3,6±0,4(p<0.005)). In category 5 "When I think about my sexual life, I feel "anxious" the improvement in group B was greater than in group A, infact in group A (2,3±0,6 vs 4,7±0,2 (p<0.005)) while in group B (1,5±0,6 vs 5,7±0,3(p<0.005)). In category 6 : "When I think about my sexual life, I feel like I have lost something" there was an improvement statistically significant in both groups (group A 2,7±0,5 vs 5,9±0,1 ; group B 2,4±0,2 vs 5,7±0,3).(Tab.1). Tradamixina has no side effects, while the most common

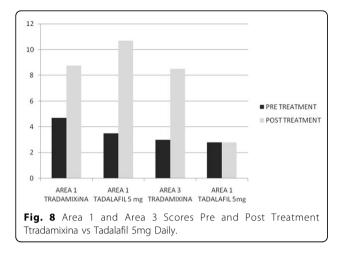




side effects with tadalafil were headache (n=5), followed by nasopharyngitis (n=4), back pain (n=4), dizziness (n=1), dyspepsia(n=2) (Tab.2). The serum testosterone level improved in group A because the protodioscin has an androgen-mimetic action, binding and activating the receptor of testosterone. So this substance is able to increase the endogenous production of testosterone, dihydrotestosterone, a hormone luteinizing hormone (LH), dehydroepiandrosterone (DHEA) and dehydroepiandrosterone sulfate (DHEA-S) [30,31].

Hormonal effects of Tribulus Terrestris (TT) were evaluated in primates, (rabbit and rat) to identify its usefulness in the management of erectile dysfunction (ED). TT extract was administered intravenously, as a bolus dose of 7.5, 15 and 30 mg/kg, in primates for acute study. Rabbits and normal rats were treated with 2.5, 5 and 10mg/kg of TT extract orally for 8 weeks, for chronic study. In addition, castrated rats were treated either with testosterone cypionate (10mg/kg, subcutaneously; biweekly for 8 weeks) or TT orally (5mg/kg daily for 8 weeks). Blood samples were analyzed for testosterone (T), dihydrotestosterone (DHT) and dehydroepiandrosterone sulphate





(DHEAS) levels using radioimmunoassay. In primates, the increases in T (52%), DHT (31%) and DHEAS (29%) at 7.5mg/kg were statistically significant. In rabbits, both T and DHT were increased compared to control, however, only the increases in DHT (by 30% and 32% at 5 and 10mg/kg) were statistically significant. In castrated rats, increases in T levels by 51% and 25% were observed with T and TT extract respectively that were statistically significant. TT increases some of the sex hormones, possibly due to the presence of protodioscin in the extract. TT may be useful in mild to moderate cases of ED [32]. Tadalafil instead of tradamixina doesn't increased serum testosterone levels. In literature there isn't proof of improvement. However sustained improvement in sexual function after 12 months of tadalafil administration is associated with increased T:E ratio mainly related to reduction of E levels. We hypothesize that androgen-estrogen cross-talk and possible inhibition of aromatase activity during chronic exposure to tadalafil might have a role in the regulation of erectile function [43]. The IIEF total score improved in group A, because in group B there is a different trend in a particular area, like area 1 and area 3. In fact in area 1: erectile function tadalafil shows greater efficacy in men previously naïve to PDE5-inhibitor therapy. Significantly higher proportions of subjects receiving once-daily tadalafil (vs. placebo) reported improved erections (GAQ1-

Table 2 Side Effects of Tradamixina vs Tadalafil 5 mg

······································				
Side effects	TRADAMIXINA (n=35)	TADALAFIL 5mg(n=35)		
Headache	n=0	n=5		
Nasopharyngitis	n=0	n=4		
Back pain	n=0	n=4		
dizziness	n=0	n=1		
dyspepsia	n=0	n=2		

Global Assessment Questions and sex lives) (GAQ2- Global Assessment Questions). Once-daily tadalafil treatment also resulted in: 1) significantly higher treatment satisfaction on the EDITS (the Erectile Dysfunction Inventory of Satisfaction) at endpoint; and 2) significantly improved psychosocial outcomes, as indicated by increases in the total score of the SEAR (the Self-Esteem and Relationship questionnaire) and three of the four SEAR subdomains compared to placebo. Previous positive findings for psychosocial outcomes (e.g. sexual self-confidence) and treatment satisfaction on the EDITS have also been reported in 20 studies of on-demand tadalafil [44]. Tradamixina, however, shows improvement in the same areas because Biovis contains polymers of d-glucosamine and nacetyl-d-glucosamine that act on both the non-adrenergic and non-colinergic system (NANC) and on the endothelial cell system as a strong nitric oxide synthetase (NOS) stimulator [32]. Evidence is accumulating that is the CNS, NO function is essential for erectile responses (Fig. 2). NO can modulate sexual behavior and penile erection [49] and may act in several discrete brain regions, eg in the MPOA63, 64 and the PVN. The area 3 – libido improved in group A. In fact Tribulus Terrestris is able to increase the endogenous production of testosterone, dihydrotestosterone, a hormone luteinizing hormone (LH), dehydroepiandrosterone (DHEA) and dehydroepiandrosterone sulfate (DHEA-S) [30,31], and so the reduced libido is widely considered the most prominent symptomatic reflection of low testosterone (T) levels in men [1,2]. Ecklonia bicyclis has radical scavenger activity and has antioxidant properties [30], so it protects the elderly man against aging. Indeed Tribulus Terrestris, Ecklonia bicyclis and polymers of d-glucosamine and n-acetyl-d-glucosamine have a

Table 1 Sexual Quality of Life Questionnarie-Male Tradamixina vs Tadalafil 5 mg Daily

Area	Tradamixina Pre treatment	Tradamixina Post treatment	Tadalafil 5 mg Pre treatment	Tadalafil 5 mg Post treatment
Area 1score	3,3±0,2	5,7±0,4	3,3±1,5	5,3±0,2
Area 2 score	2,5±0,3	5,6±0,7	2,4±0,6	5,6±0,4
Area 3 score	2,2±0,4	5.8±1,2	2,7±0,3	4,3±0,4
Area 4 score	3,0±0,3	5,3±1,5	3,7±0,2	5,2±0,3
Area 5 score	2,3±0,6	4,7±0,2	1,5±0,6	5,7±0,3
Area 6 score	2,7±0,5	5,9±0,1	2,4±0,2	5,7±0,3
Total score area	16±2,3	33±4,1	16±3,4	31±2,1

synergic anti-aging action [50]. Tadalafil improved the erectile function but doesn't improve the libido. The IIEF total score is higher in group A. The result is guaranteed by Tribulus Terrestris. In elderly men, decreased libido and impotence present a common and important clinical problem, sexual dysfunction (encompassing erectile dysfunction, ejaculatory disorders and loss of libido) is highly prevalent in ageing men and can have substantial adverse effects on their quality of life [51-54]. In fact testosrerone replacement may have an antidepressant effect in depressed patients, especially those with hypogonadism [55]. Tadalafil improved Rigiscan examination and it inhibits PDE-5 at very low concentrations. The efficacy of PDE-5 inhibitors varies from 40% to 85% depending on the severity and etiology of ED [56]. As the mechanism of the PDE-5 inhibitor class requires sufficient NO release mediated through sexual stimulation, it is not surprising that there is a "learning" effect in some patients who are reinitiating sexual activity; although about two thirds of patients respond within the first two doses, the others only begin to respond on subsequent dosing reaching a maximum threshold of response for the study population after about 6-8 doses [57].

### Conclusion

The treatment twice a day with a new compound "Tradamixina" (150 mg of Alga Ecklonia Bicyclis, 396 mg of Tribulus Terrestris and 144 mg of D-Glucosamine and N-Acetyl-D-Glucosamine) for two months improved libido in elderly men, with particular symptom of LOH which can have substantial adverse effects on their quality of life. This compound is effective in the treatment of probable mild to moderate erectile dysfunction in LOH and provides a clear synergistic effect with the administration of the 3 substances in a single capsule. It can be used to improve in a natural way the male sexual function due to its antioxidant, antifibrotic and anti-aging action. Tadalafil improves erectile function but not libido, so in LOH it is not effective for the symptoms. Unlike Tadalafil, Tradamixina doesn't cause side effects and the aim of a valid treatment for these patients is to "change" the artificial link "pill-sexuality"- "pill on demand" reaching the natural sexual sequence desire-excitation-erection, through a direct action on the erectile disfunction pathogenesis. So Tradamixina can be used in LOH for its symptomatic and preventive action.

#### List of abbreviations

CV: Coefficient of variation; DHEA: Dehydroepiandrosterone; DHEA-S: Dehydroepiandrosterone sulfate; ED: Erectile dysfunction; EDITS: Erectile Dysfunction Inventory of Satisfaction; GAQ1: Global Assessment Questions and sex lives; GAQ2: Global Assessment Questions; HDL: High Density Lipoprotein; IIEF-EF: International Index of Erectile Function–Erectile Function domain; LOH: Late-Onset Hypogonadism; NANC: Non-adrenergic and noncollinergic system; NO: Nitric oxide; NOS: Nitric oxide synthetase; NPTR: Nocturnal penile tumescence and rigidity test; NR: Negative Rigiscan; PDE5: Phosphodiesterase type 5; PR: Positive Rigiscan; RL: Reduced libido; SEAR: Self-Esteem and Relationship questionnaire; SEP: Sexual Encounter Profile; SHBG: Sex hormone-binding globulin; SQoLM: Sexual quality of life Male questionnaire; T: Testosterone; TD: Testosterone deficiency; TT: Tribulus terrestris.

#### Acknowledgements

This article has been published as part of *BMC Surgery* Volume 12 Supplement 1, 2012: Selected articles from the XXV National Congress of the Italian Society of Geriatric Surgery. The full contents of the supplement are available online at http://www.biomedcentral.com/bmcsurg/supplements/12/S1.

#### Author details

<sup>1</sup>Department of Urology – University Federico II of Naples, Via S. Pansini, 5 – 80131 Naples – ITALY. <sup>2</sup>Department of General, Geriatric, Oncologic Surgery and Advanced Technologies, University "Federico II" of Naples, Via Pansini, 5 - 80131 – Naples, Italy.

#### Authors' contributions

FI: conception and design, interpretation of data, given final approval of the version to be published; DP: conception and design, interpretation of data, given final approval of the version to be published; EI: acquisition of data, drafting the manuscript, given final approval of the version to be published; GR: acquisition of data, drafting the manuscript, given final approval of the version to be published; AR: acquisition of data, drafting the manuscript, given final approval of the version, interpretation of data, given final approval of the version, interpretation of data, given final approval of the version to be published;

#### **Competing interests**

The authors declare that they have no competing interests

#### Published: 15 November 2012

#### References

- 1. Morley JE: Testosterone and behavior. Clin Geriatr Med 2003, 19:605-616.
- Matsumoto AM: Andropause: clinical implications of the decline in serum testosterone levels with aging in men. J Gerontol Med Sci 2002, 57: M76-M99.
- Traish AM, Miner MM, Morgentaler A, Zitzmann M: Testosterone deficiency. Am J Med 2011, 124(7):578-87.
- Alexander B: Disorders of sexual desire: diagnosis and treatment of decreased libido. Am Fam Physician 1993, 47:832-838.
- Mohr BA, Guay AT, O'Donnell AB, McKinlay A: Normal, bound and non bound testosterone levels in normally ageing men: results from the Massachusetts. JB 2005.
- American Society for Reproductive Medicine Practice Committee (ASRMPC): Androgen deficiency in the aging male. *Fertil Steril* 2008, 90:S83-S87.
- Veldhuis JD, Keenan DM, Liu PY, Iranmanesh A, Takahashi PY, Nehra AX: The Aging Male Hypothalamic-Pituitary-Gonadal Axis: pulsatility and feedback. *Mol Cell Endocrinol* 2009, 299(1):14-22.
- Feldman HA, Goldstein I, Hatzichristou DG, Krane RJ, McKinlay JB: Impotence and its medical and psychosocial correlates: results of the Massachusetts Male Aging Study. J Urol 1994, 151:54-61.
- Marberger M, Wilson TH, Rittmaster RS: Low serum testosterone levels are poor predictors of sexual dysfunction. *BJU international* 2011, 108(2):256-62.
- Rhoden EL, Teloken C, Sogari PR, Souto CA: The relationship of serum testosterone to erectile function in normal aging men. J Urol 2002, 167(4):1745-8.
- Kupelian V, Shabsigh R, Travison TG, Page ST, Araujo AB, McKinlay JB: Is there a relationship between sex hormones and erectile dysfunction? Results from the Massachusetts Male Aging Study. J Urol 2006, 176(6 Pt 1):2584.
- Bacon CG, Mittleman MA, Kawachi I, Giovannucci E, Glasser DB, Rimm EB: Sexual function in men older than 50 years of age: results from the health professionals follow-up study. Ann Intern Med 2003, 139:161-8.
- Guest JF, Das Gupta R: Health-related quality of life in a UK-based population of men with erectile dysfunction. *Pharmacoeconomics* 2002, 20:109-17.
- 14. Althof SE: Quality of life and erectile dysfunction. Urology 2002, 59:803-10.

- Parazzini F, Menchini Fabris F, Bortolotti A, Calabro A, Chatenoud L, Colli E, et al: Frequency and determinants of erectile dysfunction in Italy. Eur Urol 2000, 3743-9.
- 16. Solstad K, Hertoft P: Frequency of sexual problems and sexual dysfunction in middle-aged Danish men. Arch Sex Behav 1993, 2251-8.
- BLanker MH, Bosch JL, Groeneveld FP, Bohnen AM, Prins A, Thomas S, et al: Erectile and ejaculatory dysfunction in a community-based sample of men 50 to 78 years old: prevalence, concern, and relation to sexual activity. Urology 2001, 57763-8.
- Panser LA, Rhodes T, Girman CJ, Guess HA, Chute CG, Oesterling JE, et al: Sexual function of men ages 40 to 79 years: the Olmsted County Study of Urinary Symptoms and Health Status among Men. J Am Geriatr Soc 1995, 43:1107-11.
- Traish AM, Guay AT: Are androgens critical for penile erections in humans? Examining the clinical and preclinical evidence. J Sex Med 2006, 3:382-404.
- Park K, Seo JJ, Hang HK, Ryu SB, Kim HJ, Jeong JW: A new potential of blood oxygenation level dependent (BOLD) functional MRI for evaluatin cerebral centers of penile erection. *Int J Impot Res* 2003, 13:73-81.
- 21. Matsumoto AM, Bremner WJ: Serum testosterone assays—accuracy matters. J Clin Endocrinol Metab 2004, 89:520-524.
- Wang C, Catlin DH, Demers LM, et al: Measurement of total serum testosterone in adult men (comparison of current laboratory methods versus liquid chromatography-tandem mass spectrometry). J Clin Endocrinol Metab 2004, 89:534-543.
- O'Carroll R, Bancroft J: Testosterone therapy for low sexual interest and erectile dysfunction in men: A controlled study. Br J Psychiatry 1984, 145:146-151.
- Tenover JS: Effect of testosterone (T) and 5c-reductase inhibitor (5-ARI) administration on the responses to a sexual function questionnaire in older men. J Androl 1992, 13(suppl):50.
- Allan CA, McLachlan RI: Age-related changes in testosterone and the role of replacement therapy in older men. *Clin Endocrinol* 2004, 60:653-670.
- Feldman HA, Longcope C, Derby CA, Johannes CB, Araujo AB, Coviello A, et al: Age trends in the level of serum testosterone and other hormones in middle-aged men: longitudinal results from the Massachusetts male aging study. J Clin Endocrinol Metab 2002, 87:589-598.
- Harman SM, Metter EJ, Tobin JD, Pearson J, Blackman MR: Longitudinal effects of aging on serum total and free testosterone levels in healthy men: Baltimore Longitudinal Study of Aging. J Clin Endocrinol Metab 2001, 86:724-731.
- Swerdloff RS, Wang C: Androgen deficiency and aging in men. West J Med 1993, 159:579-585.
- Li Yong, Qian Zhong-Ji, Ryu Bomi, Lee Sang-Hoon, Kim Moon-Moo, Kim Se-Kwon: Chemical Components And Its Antioxidant Properties In Vitro: An Edible Marine Brown Alga, Ecklonia Cava. *Bioorganic & Medicinal Chemistry* 2009, 17:1963-1973.
- Gauthman K, Adaikan Pg, Prasad Rn: Aphrodisiac Properties Of Tribulus Terrestris Extract (Protodioscin) In Normal And Castrated Rats. *Life Sci* 2002, 71:1385-1396.
- Adaikan Pg, Gauthaman K, Prasad Rnv, Ng Sc: Proerectile Pharmacological Effects Of Tribulus Terrestris Extract On The Rabbit Corpus Avernosum. Ann Acad Med Singapore 2000, 29:22-26.
- Neychev Vk, Mitev Vi: The Aphrodisiac Herb Tribulus Terrestris Does Not Influence The Androgen Production In Young Men. *Jethnopharmacol* 2005, 101:319-323.
- Chung H, Park SI, Kim Sc, Sung Cw, Lee Jw: Effect Of Kp 2647<sup>tm</sup> In Patients With Erectile Dysfunction. Chung Euro & Derma Clinic, Seoul, Korea - Central Research Institute Of Kunpoong Bio, Korea.
- Rosen RC, Allen KR, Ni X, Araujo AB: Minimum clinically important differences in the erectile function domain of the International Index of Erectile Function Scale. *Eur Urol* 2011, 60:1010-1016.
- Donatucci CF, Wong DG, Giuliano F, Glina S, Dowsett SA, Watts S, Sorsaburu S: Efficacy and safety of tadalafil once daily: considerations for the practical application of a daily dosing option. *Curr Med Res Opin* 2008, 24:3383-3392.
- Hatzichristou D, Gambla M, Rubio-Aurioles E, Buvat J, Brock GB, Spera G, Rose L, Lording D, Liang S: Efficacy of tadalafil once daily in men with diabetes mellitus and erectile dysfunction. *Diabet Med* 2008. 25:138-146.
- 37. Porst H, Giuliano F, Glina S, Ralph D, Casabé AR, Elion-Mboussa A, Shen W, Whitaker JS: **Evaluation of the efficacy and safety of once a day dosing**

- Rajfer J, Aliotta PJ, Steidle CP, Fitch WP III, Zhao Y, Yu A: Tadalafil dosed once a day in men with erectile dysfunction: a randomized, double blind, placebo controlled study in the US. Int J Impot Res 2007, 19:95-103.
- Seftel A, Goldfischer E, Kim ED, Dula E, Zeigler H, Burns P: Onset of efficacy of tadalafil once daily in men with erectile dysfunction: a randomized, double blind, placebo controlled trial. J Urol 2011, 185:243-248.
- Cappelleri JC, Rosen RC, Smith MD, Mishra A, Osterloh IH: Diagnostic evaluation of the erectile function domain of the International Index of Erectile Function. Urol 1999, 54:346-351.
- Greenstein A, Mabjeesh NJ, Sofer M, Kaver I, Matzkin H, Chen J: Are consecutive nightly recordings required for valid evaluation of sleepassociated erections? Int J Impot Res 2007, 19(2):196-9.
- Basar MM, Atan A, Tekdogan UY: New concept parameters of RigiScan in differentiation of vascular erectile dysfunction: is it a useful test? Int J Urol 2001, 8(12):686-91.
- Greco EA, Pili M, Bruzziches R, Corona G, Spera G, Aversa A: Testosterone: estradiol ratio changes associated with long-term tadalafil administration: a pilot study. J Sex Med 2006, 3(4):716-22.
- Carson C, Shabsigh R, Segal S, Murphy A, Fredlund P, Kuepfer C: Efficacy, safety, and treatment satisfaction of tadalafil versus placebo in patients with erectile dysfunction evaluated at tertiary care academic centers. Urol 2005, 65:353-359.
- 45. Lorrain DS, et al: Nitric oxide promotes medial preopticdopamine release during male rat copulation. *Neuroreport* 1996, **8**:31-34.
- Melis MR, Argiolas A: Role of central nitric oxide in the control of penile erection and yawning. Prog Neuropsychopharmacol Biol Psychiatry 1997, 21:899-922.
- Melis MR, Succu S, Mauri A, Argiolas A: Nitric oxide production is increased in the paraventricular nucleus of the hypothalamus of male rats during non-contact penile erections and copulation. *Eur J Neurosci* 1998, 10:1968-1974.
- Sato Y, et al: Effect of the nitric oxide level in the medial preoptic area on male copulatory behavior in rats. Am J Physiol 1998, 274:R243-247.
- 49. Sato Y, *et al*: The effects of alterations in nitric oxide levels in the paraventricular nucleus on copulatory behavior and reflexive erections in male rats. *J Urol* 1999, **162**:2182-2185.
- Iacono F, Prezioso D, Iappicca G, Taglialatela D, Ruffo A: Evaluating the efficacy in improving male sexual function with a new natural compound made of Tribulus Terrestris, Biovis and Alga Ecklonia and its synergic anti-aging action. 7th Men's Health World Congress. Nice, October 28th to 30th 2010. Acts'book.
- Iacono F, Prezioso D, Ruffo A, Iapicca G, Romis L, Di Lauro G: Treating erectile dysfunction with a new natural compound made of Alga Ecklonia Cava, Tribulus Terrestris and Bovis and its antioxidant, antifibrotic and anti-aging action. J Sex Med 2010, 7(6):431.
- lacono F, Prezioso D, lapicca G, Taglialatela D, Ruffo A, Miclavez A: Saponins, Phlorotannins and Glycosamine contained in Tribulus Terrestris, Biovis and Alga Ecklonia in the treatment of Erectile Dysfunction : A Preliminary Study. Eur J Sexual Sexual Health 2010, 19(Suppl.1).
- Iacono F, Prezioso D, Iapicca G, Taglialatela D, Ruffo A: Treatment of Erectile Dysfunction with a New Natural Drug Composition Based on Tribulus Terrestris, Biovis and Alga Ecklonia in 82 Patients. SIU World Meeting Lower Urinary Tract Dysfunction. Acts Paper n. 238. October 13-16, 2010 Marrakech, Morocco.
- 54. Iacono F, Prezioso D, Taglialatela D, Iapicca G, Di Lauro G, Ruffo A: Efficacia e sicurezza di un nuovo composto a base di tribulus terrestris, biovis ed alga ecklonia per il trattamento della disfunzione erettile. Atti XXVI Congresso Nazionale della Società Italiana di Andrologia. Roma . 25-27 nov. 2010. Poster n. 70.
- Zarrouf FA, Artz S, Griffith J, Sirbu C, Kommor M: Testosterone and depression: systematic review and meta-analysis. J Psychiatr Pract 2009, 15(4):289-305.
- 56. Padma-Nathan H, Giuliano F: **Oral drug therapy for erectile dysfunction.** *Urol Clin North Am* 2001, **28**:321-334.
- 57. Enzlin P, Vanderschueren D, Bonte L, *et al*: Trazodone: a double-blind, placebo-controlled, randomized study of its effects in patients with

erectile dysfunction without major organic findings. Int J Impot Res 2000, 12:223-228.

doi:10.1186/1471-2482-12-S1-S23

**Cite this article as:** lacono *et al*.: **Sexual asthenia: Tradamixina versus Tadalafil 5 mg daily.** *BMC Surgery* 2012 **12**(Suppl 1):S23.

## Submit your next manuscript to BioMed Central and take full advantage of:

- Convenient online submission
- Thorough peer review
- No space constraints or color figure charges
- Immediate publication on acceptance
- Inclusion in PubMed, CAS, Scopus and Google Scholar

**BioMed** Central

• Research which is freely available for redistribution

Submit your manuscript at www.biomedcentral.com/submit