ORIGINAL RESEARCH ARTICLE



Ethanol Production from *Colpomenia sinuosa* by an Alginate Fermentation Strain *Meyerozyma guilliermondii*

Wen Zhang¹ · Yuqin Mao¹ · Zhiwei Liu² · Mengjie Wang³

Received: 26 June 2021/Accepted: 14 September 2021/Published online: 27 September 2021 © Association of Microbiologists of India 2021

Abstract With the consumption of energy and the spread of COVID-19, the demand for ethanol production is increasing in the world. The industrial ethanol fermentation microbes cannot metabolize the alginate component of macro algae, which affects the ethanol yield. In this research, the ethanol production process from macro algae by an alginate fermentation yeast Meyerozyma guilliermondii, especially the pretreatment process of Colpomenia sinuosa, was studied. At the same time, the experimental design of Box-Behnken was carried out to achieve the optimum fermentation performance. The concentration of KH_2PO_4 (A: 2–6 g.L⁻¹), pH (B: 4–7), reaction time (C: 60-120 h) and temperature (D: 24-34 °C) were variable input parameters. During the ethanol production process, the algae powder was firstly mixed with water at 90 °C for 0.5 h. Later the fermentation culture medium was prepared and then it was fermented by the yeast Meyerozyma guilliermondii to produce ethanol. And the optimal fermentation parameters were as follows: fermentation temperature of 28 °C, KH₂PO₄ dosage of 4.7 g.L⁻¹, initial pH of 6, and fermentation time of 99 h. The ethanol yield reached 0.268 g.g^{-1} (ethanol to algae), close to the predicted value of model. The generation of alginate lyase during the fermentation of algae was also examined. The highest alginate lyase activity reached 46.42 $U.mL^{-1}$.

Wen Zhang gillianjay@126.com

- ² College of Environment and Chemistry Engineering, Yanshan University, Qinhuangdao 066004, China
- ³ Brand New Data(Zhejiang)Technology. Ltd, Hangzhou 310012, China

Keywords Algae · Alginate fermentation strain · Ethanol production · *Colpomenia sinuosa*

Introduction

Bioethanol is one of the most representative energy alternatives in the global to alleviate the shortage of fossil oil resources [1]. The use of bioethanol can also effectively reduce the emissions of nitrogen oxides, hydrocarbons and carbon monoxide [2]. At the same time, during the epidemic period of COVID-19, bioethanol as an effective disinfectant also has a great demand [3]. However, the production of bioethanol encountered various problems. The large-scale production of ethanol from corn and sugarcane may affect the global food security [4]. Cellulosic ethanol can take straw, bagasse and sawdust as raw materials [5, 6], but low ethanol yield and high economic and environmental costs limit its large-scale development [7, 8]. The content of carbohydrate in the macro-algae is rich (more than 50%) [9]. Compared with other raw materials, the macro-algae have obvious advantages in ethanol production [10, 11]. Moreover, algae do not compete with terrestrial plants for arable land, water, fertilizer and/or other production resources. Algae can also fix carbon dioxide in the atmosphere and sea water, and effectively alleviate the greenhouse effect and acidification of sea water [12]. Therefore, macro-algae are considered as a kind of energy biomass with broad prospects.

However, the bioconversion from macro-algae to ethanol also has some difficulties. Alginate, the main polysaccharide component in macro-algae, is not easy to be utilized by traditional ethanol fermentation microorganisms [13]. Alginate often exists in the form of alginate (salt) because it contains carboxyl group. There are two

¹ College of Biology and Environmental Engineering, Zhejiang Shuren University, Hangzhou 310015, China

main solutions to this problem. The first method is to use traditional ethanol fermentation microorganisms [14], which does not need to change the original fermentation process, but alginate cannot be utilized. Therefore, the ethanol yield is relatively low [15], and the residue would cause environmental problems. The second method is to directly construct genetic engineering microorganisms to realize the transformation from alginate to ethanol. Researchers have studied many methods, including constructing ethanol metabolism pathway in alginate degrading bacteria [16], combining alginate lyase gene with Saccharomyces cerevisiae genome to realize the effective degradation of sodium alginate by yeast [17], and completely constructing the metabolism pathway from alginate to ethanol in *Escherichia coli* [15] to solve the problem of ethanol transformation of alginate. But because the constructed genetic engineering strains are mostly aerobic microorganisms, the growth and ethanol metabolism process would inhibit each other. Meanwhile, the oxygen content in the reactor must be strictly controlled, which limits the practical application. The genetic stability and biological safety of the genetic engineering microorganisms also need to be further tested. Based on the problems of the above two methods, researchers isolated strains that can directly use alginate to produce ethanol in nature. Ji et al. [18] screened the strain Defluviitalea phaphyphila that can ferment glucose, mannitol and alginate to produce ethanol. However, this strain belongs to the thermophilic bacteria, and the utilization rate of glucose and alginate at 60 °C was much higher than 45 °C. High fermentation temperature is not conducive to industrial application.

Considering all factors, the appropriate solution should not only realize the effective utilization of alginate, but also be stable and easy to operate in industrial production. In our previous study, several strains with ability to produce ethanol from alginate were selected after isolation, TTC selection and fermentation experiments. And the ethanol yield of strain 5 was the highest and it was 99% identical to Meyerozyma guilliermondii (the Accession No. was EF375700). Meyerozyma guilliermondii can produce alcohol dehydrogenase (ADH) and alginate lyase to realize the alginate fermentation [19]. It can also utilize other sugars such as mannitol and glucose. And the anaerobic and non-thermophilic fermentation of this yeast does not need to change the original ethanol fermentation process. The ethanol fermentation from algae by Meyerozyma guilliermondii has a good application prospect. After optimization and treatment, the ethanol yield can also be improved.

Colpomenia sinuosa is a kind of typical brown algae. It is widely distributed in the coastal waters of China. Most of the *Colpomenia sinuosa* is not eaten directly as food, but often used as the raw material to produce alginate and seaweed extract fertilizer [20, 21]. The alginate content of Colpomenia sinuosa is relatively high compared to Undaria pinnatifida and Scagassum pallidum, so it is very suitable for ethanol fermentation by the natural alginate fermentation strain proposed in this study. At present, there is no research report on the production of ethanol from Colpomenia by alginate fermentation strain. In this research, Meyerozyma guilliermondii was used for the ethanol production from Colpomenia sinuosa, and the ethanol production process were also studied. At the same time, to reach the optimal fermentation performance, the pretreatment process and the Box-Behnken experimental design of ethanol fermentation were carried out. The most important parameters, which affect the production ability, were analyzed. The optimal fermentation parameters were also determined.

Materials and Methods

Materials

All analytical reagent grade chemicals were sourced from Chemical Industry Co., Ltd (Beijing, China). All biochemical reagents were purchased from Bio-Technology Factory (Beijing, China). The alginate fermentation yeast *Meyerozyma guilliermondii* was obtained from our previous study [19]. The yeast was stored at 4 °C. *Colpomenia sinuosa* (Alginate content:25.1 \pm 1.2%) was obtained from a market in Hangzhou, China. The samples were first washed by clean water for three times. Then the samples were dried in the incubator at 60 °C overnight. Dry algae were finely grinded down with a ball miller and then stored at 4 °C.

Culture Media and Microorganism Culture

YPD medium was used as the enrichment medium containing 10 g.L⁻¹ yeast extract, 20 g.L⁻¹ peptone and 20 g.L⁻¹ glucose. 2% agar was added to the YPD medium to make YPD solid medium. The composition of adaptation culture medium was: 2% peptone, 1% yeast extract, and 2% alginate. The composition of fermentation culture medium was: 10.8 g.L⁻¹ (NH₄)₂SO₄, 5.0 g.L⁻¹ KH₂PO₄, 1.1 g.L⁻¹ MgSO₄·7H₂O, and algae solution after pretreatment. During the Box-Behnken experiment, the concentration of KH₂PO₄ was varying from 2 to 6 g.L⁻¹.

The Pretreatment of Macro-Algae

To improve the utilization rate of macro-algae, the algae were treated by different pretreatment methods including heating and enzymatic hydrolysis.

Heating Pretreatment with Water as Solvent

Different amount of algae powder was mixed with water (the concentration of algae was from 10 g.L^{-1} to 40 g.L^{-1}), and then the solution was heated to 90 °C for 0.5 h. The treatment temperature and time were determined according to our previous experiments. Such treatment was conducive to the production of soluble sugar in the solution.

Enzymatic Hydrolysis Pretreatment

Firstly, the algae powder was dissolved in citric acidsodium citrate buffer (the concentration of algae was from 10 g.L⁻¹ to 40 g.L⁻¹). Then the samples were supplemented with 10.0 FPU.g⁻¹ DM cellulase (Accellerase 1000, 55.0 FPU.mL⁻¹) and kept at 40 °C for 3 h according to the reference [22]. In the process of enzymatic hydrolysis, sodium hydroxide solution was used to adjust the pH value of the solution to 5.

The Ethanol Fermentation Process

Adaptation Culture of Yeast

The stored yeast was firstly transferred to YPD solid medium and cultured at 28 °C for 48 h. Then, the activated yeast was transferred to the adaptation culture medium and cultured at 28 °C for 48 h. Then the yeast was transferred to the medium again for the second culture with 10% inoculum.

Preparation of Fermentation Medium

The nutrient was added to the pretreated seaweed solution to prepare the fermentation medium. Then the fermentation medium was sterilized at $115 \,^{\circ}$ C for 20 min. After sterilization, the medium was cooled to room temperature.

Batch Fermentation

The yeast was inoculated into the fermentation medium with 10% inoculum. The flasks with fermentation medium were capped with butyl rubber covers to create an anaerobic condition. All the flasks were cultured in a shaking incubator, with the speed of 150 r.min^{-1} . The blank test was set in the same operation mode without adding microorganisms or any other solution. The results showed that ethanol was not produced in the blank test.

Box-Behnken Experimental Design

The experimental parameters and their range for Box-Behnken experimental design were determined according to the single factor experiments in our previous study. Through the single factor experiments, the parameter range with higher yield was obtained. The value of the ethanol concentration was measured under different concentration of KH₂PO₄, temperature, fermentation time and pH value. Experimental design of the box Behnken fermentation process was carried out by Design Expert 12 software. The concentration of KH_2PO_4 (A: 2-6 g.L⁻¹), pH (B: 4-7), reaction time (C: 60-120 h) and temperature (D: 24-34 °C) were variable input parameters. The experimental data was subjected to quadratic polynomial fitting using the nonlinear regression method to determine the relevant model terms. Considering all the linear terms, square terms and linear by linear interaction items, the quadratic response model can be described as:

$$R = \beta_0 + \sum \beta_i x_i + \sum \beta_{ii} x_{ii}^2 + \sum_a^b \beta_{ij} x_i x_j \tag{1}$$

In which, β_o is the offset term, β_i is the slope or linear effect of the input factor x_i , β_{ii} is the quadratic effect of input factor x_i and β_{ij} is the linear by linear interaction effect between the input factor x_i and x_j .

Analytical Methods

The content of soluble sugar and reducing sugar was determined by phenol-sulfuric acid method and DNS method respectively [23, 24]. The pH was measured in a pH meter (PHS-3B, Shanghai Precision& Scientific Instrument Co. Ltd, China). The optical density (OD) of cell growth at regular intervals was determined at 600 nm using a UV-VIS Spectrophotometer (TU-1901, Purkinje General Instrument Co. Ltd, China) throughout the study. The fermentation broth was distilled first and then ethanol concentration was determined by sulfuric acid- potassium bichromate method [25]. The mass of ethanol produced was the volume of distillate (L) multiplied by the ethanol concentration (g L^{-1}). The enzyme activity of alginate lyase was measured according to the reference [19]. The components of Colpomenia sinuosa was measured by the following methods according to the reference [20]. The content of crude protein was determined by Kjeldahl method. The content of crude fiber was measured by weight method. The content of alginate was determined by calcium acetate method. Alginate content was calculated by alginic acid. The content of mannitol was determined by sodium thiosulfate titration. All experiments were carried out for three times.

The ethanol yield in the ethanol fermentation experiments was calculated as:

$$\mathbf{E}_{\mathbf{r}} = \mathbf{S}_{\mathbf{e}} / \mathbf{S}_{\mathbf{r}} \tag{2}$$

In which S_r was the initial mass of algae (g), s_e was the mass of ethanol (g) produced by fermentation.

Results and Discussion

Different Pretreatment Process

To improve the utilization rate of macro-algae, the *Colpomenia sinuosa* was treated by different pretreatment methods according to the "The Pretreatment of Macro-Algae" section. The best pretreatment method was determined by comparing the ethanol yield under different treatment conditions. The fermentation condition was as follows: initial pH of 7.0, fermentation temperature of 32 °C, inoculum amount of 10% and fermentation time of 72 h. The result was shown in Table 1.

According to the result, the substrate (algae) concentration had a great influence on ethanol yield. The ethanol yield of all the pretreatment methods was highest when the substrate concentration was 20 g.L^{-1} . Because some insolubility substances still existed in the solution after substrate pretreatment. If the concentration of the substrate was too high, the increase of SS in the fermentation broth affected the respiration of yeast. A high substrate concentration would cause high viscosity in the broth, thus leading to the high transfer resistance and the heterogeneity of cell metabolism [26]. If the substrate concentration was decreased, the concentration of soluble sugar released in the solution was low, which may also affect the cell growth and ethanol yield. At the same time, after pretreatment, most of alginate still existed in the insoluble matter. Taking 20 g.L^{-1} algae treatment group as an example (the best reaction group), after heat treatment, the yield of solid insoluble matter (weigh after drying) was 30.12%, while the content of alginate in insoluble matter was 70.04%. After cellulase hydrolysis, the yield of solid insoluble matter was 22.13%, while the content of alginate in insoluble matter was 90.45%.

In addition, after heating treatment and enzymatic hydrolysis treatment, the ethanol yield could be significantly improved. In the fermentation process, cells grow first, and then release extracellular enzyme to realize the utilization of alginate. Therefore, the soluble sugar generated by pretreatment is beneficial to the cell growth and can significantly improve the yield of ethanol [27]. This point can also be confirmed by the measurement of soluble sugar. After heating treatment and enzymatic hydrolysis, the sugar content in the solution was significantly increased. For example, the crude fiber content of the dry Colpomenia sinuosa was about 6.4%. Cellulase can hydrolyze the fiber components in the substrate, and the content of soluble sugar was significantly increased, which could help the growth and reproduction of yeast. And algae also can release sugar after heating treatment [1]. The ethanol yield of heating treatment was slightly higher than that of enzyme treatment. At the same time, the treatment time of enzymatic hydrolysis was longer, so the heating treatment was selected as the pretreatment method of substrate in the following research.

Box-Behnken Experimental Design of Ethanol Production by Colpomenia

From the results of pretreatment, the optimum condition was obtained. So the algae powder was mixed with water and then the solution (20 g.L⁻¹) was treated at 90 °C for 0.5 h. Later the fermentation culture medium was prepared for ethanol production. Under different temperature, fermentation time, concentration of KH_2PO_4 and pH, the

Pretreatment method	Substrate concentration $(g.L^{-1})$	soluble sugar $(mg.g^{-1})$	Ethanol yield (g.g ⁻¹)
Without pretreatment	10	6.5 ± 0.14	0.055 ± 0.016
Without pretreatment	20	7.79 ± 0.26	0.148 ± 0.005
Without pretreatment	30	8.05 ± 0.18	0.101 ± 0.012
Without pretreatment	40	7.37 ± 0.49	0.078 ± 0.015
Heating pretreatment	10	25.98 ± 1.33	0.090 ± 0.007
Heating pretreatment	20	41.54 ± 0.87	0.180 ± 0.009
Heating pretreatment	30	37.78 ± 1.12	0.113 ± 0.011
Heating pretreatment	40	36.32 ± 2.01	0.083 ± 0.003
Enzymatic hydrolysis	10	35.81 ± 1.09	0.102 ± 0.017
Enzymatic hydrolysis	20	42.19 ± 2.08	0.177 ± 0.008
Enzymatic hydrolysis	30	40.77 ± 1.33	0.109 ± 0.011
Enzymatic hydrolysis	40	37.83 ± 3.85	0.116 ± 0.004

Table 1 Ethanol yield underdifferent algae pretreatmentconditions and substrateconcentration

value of the ethanol concentration was measured. These four factors were the most important according to the result of signal factor experiments. And the Box-Behnken experimental design of fermentation process was carried out.

Using the statistical design experiment, the different parameter combination was experimented, and the integrated effect of these four factors was analyzed. The R (response) result of ethanol production was measured and the measured response was shown in Table 2. Experimental results showed that the Box Behnken experimental design model provided a second-order polynomial equation that reflected the relationship between ethanol yield (R) and four parameters (A: potassium ion concentration, B: pH, C: reaction time, D: reaction temperature). The final equation by the actual factors was as follows:

 Table 2
 The Box-Behnken experimental design and the results of ethanol yield

Std	Run	$A/g.L^{-1}$	В	C/h	D/°C	$R/g.g^{-1}$
3	1	2	7	90	29	0.181
23	2	4	4	90	34	0.133
22	3	4	7	90	24	0.203
25	4	4	5.5	90	29	0.23
9	5	2	5.5	90	24	0.196
19	6	2	5.5	120	29	0.176
26	7	4	5.5	90	29	0.241
16	8	4	7	120	29	0.193
15	9	4	4	120	29	0.184
20	10	6	5.5	120	29	0.25
4	11	6	7	90	29	0.211
24	12	4	7	90	34	0.133
12	13	6	5.5	90	34	0.144
14	14	4	7	60	29	0.189
17	15	2	5.5	60	29	0.19
10	16	6	5.5	90	24	0.186
21	17	4	4	90	24	0.181
6	18	4	5.5	120	24	0.19
13	19	4	4	60	29	0.185
2	20	6	4	90	29	0.181
18	21	6	5.5	60	29	0.207
11	22	2	5.5	90	34	0.119
29	23	4	5.5	90	29	0.24
27	24	4	5.5	90	29	0.248
5	25	4	5.5	60	24	0.163
8	26	4	5.5	120	34	0.1435
1	27	2	4	90	29	0.17
28	28	4	5.5	90	29	0.24
7	29	4	5.5	60	34	0.16

ethanol yield =
$$-2.21709 - 0.00657 \times K + 0.16212 \times pH$$

+ $0.005 \times time + 0.12714 \times temperature$
+ $0.00158 \times K \times pH + 0.000237$
 $\times K \times time + 0.000875 \times K$
 $\times temperature + 0.000027 \times pH \times time$
- $0.0007 \times pH \times temperature$
- $0.00007 \times time \times temperature$
- $0.00534 \times K^2 - 0.013224 \times pH^2$
- $0.000021 \times time^2$
- $0.00215 \times temperature^2$
(3)

To test the hypotheses for model parameters, ANOVA is a statistical method of subdividing the overall variation of the set of data into component parts associated with a source of variation [28]. The ANOVA for second-order equation in this model was shown in Table 3.

According to the ANOVA's rule, the Model F-value of 13.95 means the model is significant and reliable. There is only a 0.01% chance that a "Model F-Value" this large could happen because of noise. Values of "Prob > F" less than 0.0500 indicate model terms are significant. In this case A, D, AC, A^2 , B^2 , C^2 , D^2 are significant model terms. Values greater than 0.1000 indicate the model terms are not significant. The "Lack of Fit F-value" of 5.35 shows Lack of Fit was not significant relative to the pure error. And there is a 6.01% chance that a "Lack of Fit F-value" this large could happen because of noise.

Effect of Various Parameters on Ethanol Yield

According to the Box-Behnken experimental design and the results of ethanol yield, the effect of different factors on ethanol yield is plotted in Fig. 1. For example, in Fig. 1A, the points mean the ethanol yield value in four same experimental conditions (concentration of KH₂PO₄: 4 g.L⁻¹; pH: 5.5; fermentation time: 90 h; temperature: 29 °C). With the increase of KH₂PO₄ dose, the ethanol yield was rising. KH₂PO₄ can promote yeast growth and fermentation. But with excessive concentration, the fermentation can be inhibited. Higher concentration of inorganic salt would lead to the increasing osmotic pressure on microorganisms, which would affect their life activities and finally decrease the fermentation efficiency.

The pH value is also an important factor affecting the fermentation process of ethanol. Acid conditions are more suitable for yeast fermentation [27]. The activity of the microbial enzyme has a constant pH adaptation range. But the environment of peracids could reduce the microbial utilization efficiency of carbon source [19]. In this research, the ethanol yield was also significantly affected

Table 3 ANOVA for responsesurface quadratic model

Source	Sum of squares	df	Mean square	F Value	p-calue Prob > F	
Model	0.033041	14	0.00236	13.94861	< 0.0001	Significant
A-K	0.001801	1	0.001801	10.64282	0.0057	
B-pH	0.000481	1	0.000481	2.844785	0.1138	
C-time	0.000151	1	0.000151	0.889611	0.3616	
D-temperature	0.00684	1	0.00684	40.427	< 0.0001	
AB	9.03E-05	1	9.03E-05	0.533397	0.4772	
AC	0.000812	1	0.000812	4.800574	0.0459	
AD	0.000306	1	0.000306	1.810004	0.1999	
BC	6.25E-06	1	6.25E-06	0.036939	0.8503	
BD	0.000121	1	0.000121	0.715136	0.4120	
CD	0.000473	1	0.000473	2.795902	0.1167	
A^2	0.002965	1	0.002965	17.52244	0.0009	
B^2	0.005743	1	0.005743	33.93974	< 0.0001	
C^2	0.002327	1	0.002327	13.75464	0.0023	
D^2	0.018786	1	0.018786	111.0316	< 0.0001	
Residual	0.002369	14	0.000169			
Lack of Fit	0.002204	10	0.00022	5.349464	0.0601	Not significant
Pure Error	0.000165	4	4.12E-05			
Cor Total	0.03541	28				

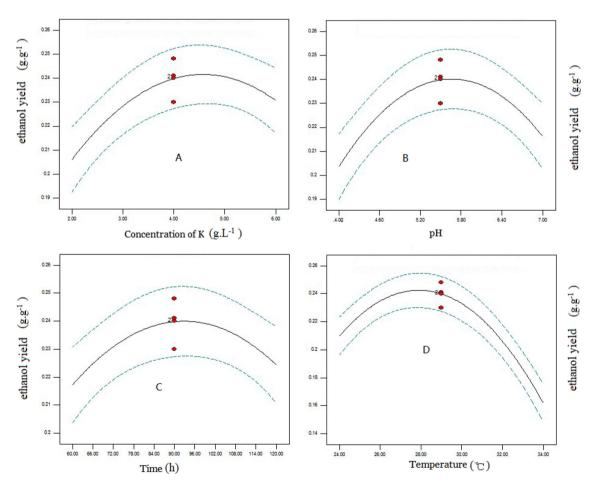


Fig. 1 The effect of different factors (potassium ion concentration, pH, reaction time and reaction temperature) on the ethanol yield

by the initial pH of the solution. During the fermentation, because of the produce of CO_2 and organic acid, the pH of the solution would be reduced. The most suitable initial pH for yeast fermentation is about 5–6.

The optimum growth temperature of microorganisms is always 25–35 °C. High temperature or low temperature affects the activity of microbial synthetic metabolic enzymes. Studies on the effect of temperature on yeast fermentation have been reported [27, 29], but the optimum temperature is different. Because the fermentation reaction was always exothermic. In this research, the optimal fermentation temperature was 28–29 °C.

The fermentation time had great effect on the ethanol yield too. With the continuous consumption of nutrients and the production of metabolites, the growth and enzyme activity of yeast changed at different time. The ethanol yield increased first and then decreased with the increase of fermentation time.

The single-factor test described the relationship between a single factor and the ethanol yield. To study the performance of various factors on the fermentation effect, the interaction of multiple factors on the ethanol yield was also analyzed.

Effect of Potassium Ion Concentration (A) and Reaction Time (C)

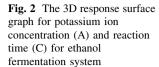
To study the interaction effect of potassium ion concentration (A) and reaction time (C) on ethanol fermentation, experiments were carried out by varying concentration of KH_2PO_4 from 2 g.L⁻¹ to 6 g.L⁻¹ and under different fermentation time from 60 to 120 h. The result was shown in Fig. 2 through Box-Behnken experimental design. At the fixed C (for example: 60 h), the ethanol yield improved with an increase of A but when the concentration of A reached 4 g. L^{-1} , the ethanol yield was decreased. At the same time when the C was prolonged (for example: 120 h), the ethanol yield increased with the improving KH₂PO₄ concentration (A) and then it remained almost constant. This result also showed the continuous demand of KH₂PO₄ during the yeast fermentation. In the fermentation process, KH₂PO₄ can be supplemented during mid-last fermentation period to improve the fermentation efficiency.

Effect of pH (B) and Reaction Temperature (D)

To study the effect of pH and reaction temperature on ethanol yield, experiments were carried out by varying pH from 4 to 7 and under different temperature from 24 to 34 °C. The results were plotted in Fig. 3. This figure clearly showed that at any fixed D, the ethanol yield increased with an increase of pH up to a certain limit and then it remained almost constant or decreased a little. This result was the same as the 3.2.1 part. In the process of ethanol fermentation with algae as raw material, the initial pH value should not be too low to avoid affecting the activity of enzyme such as alginate lyase.

The Optimal Fermentation Condition

Through the optimization design of the ethanol production process by Design Expert software, the optimal fermentation condition was obtained and the theoretical ethanol yield was calculated. The optimal values of the key parameters in the fermentation process were as follows: KH_2PO_4 dosage of 4.7 g.L⁻¹, initial pH of 6, fermentation temperature of 28 °C and fermentation time of 99 h. The theoretical value of ethanol yield calculated by the formula was 0.269 g.g^{-1} (ethanol to algae). Under the optimal experimental conditions obtained by the software, three parallel experiments were carried out to detect the ethanol concentration, and the average ethanol yield was 0.268 g.g^{-1} (ethanol to algae) which was close to the theoretical prediction. The experimental results confirm the reliability of the model. And it was also shown that the Box-Behnken model was suitable for the optimization of the ethanol fermentation process which can also be used with other raw materials. In the previous reports, some researchers carried out ethanol fermentation experiments utilizing brown-algae as raw materials. For example, Pichia stipitis (KCTC7228) and Debaryomyces occidentalis (KCTC7196) were used for fermentation, but the ethanol yield was only 0.029 and 0.1086 $g.g^{-1}$ algae respectively [30]. By constructing the engineered microbial platform, the enzyme for the transfer and metabolism of alginate was encoded, and the ethanol yield reached 0. 281 g.g^{-1} algae [15]. And compared with our previous research [27], this ethanol yield of Colpomenia sinuosa was a little higher than that of Laminaria japonica without pretreatment. In addition, the by-product residue after ethanol fermentation can be developed as seaweed fertilizer. On the other hand, the ethanol yield of this microorganism with alginate as substrate was 0.154 g.g^{-1} (ethanol to sodium alginate) [27], which was much lower than the ethanol yield with Colpomenia sinuosa as substrate. Possible two reasons were as follows. Microorganisms can utilize other sugar components in algae, and there might be a cooperative mechanism in the metabolism of alginate and mannitol. Some researchers reported that for some microorganisms, the metabolism of mannitol produced excessive reducing capacity, but compared with mannitol, the production of ethanol by alginate fermentation requires two molecules of reduction capacity per unit molecule [11, 15]. Therefore, the metabolic pathway of alginate can offset the excess reduction capacity produced by mannitol metabolism.



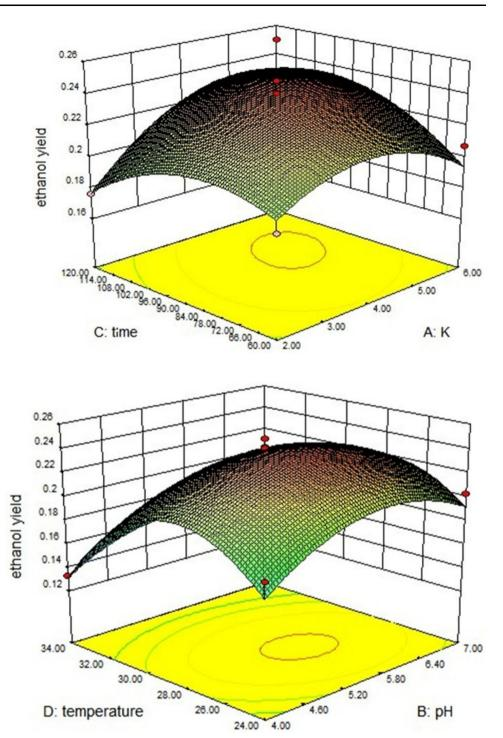
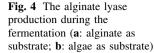


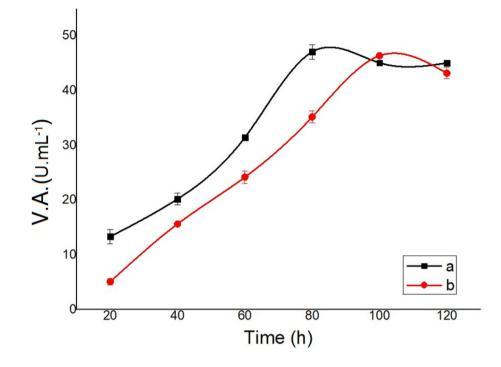
Fig. 3 The 3D response surface graph for pH (B) and reaction temperature (D) for ethanol fermentation system

The Alginate Lyase Production During the Fermentation

At present, the ethanol metabolism mechanism of the alginate fermentation strain *Meyerozyma guilliermondii* is still not clear. Our previous studies showed that this microorganism can produce extracellular alginate lyase to degrade alginate into oligomers and then the oligomers can

enter the microbial cells and be metabolized [10]. Therefore, alginate lyase may be the key enzyme in the process of ethanol fermentation. In order to study the ethanol fermentation process of algae, under the optimal fermentation condition (KH₂PO₄ dosage of 4.7 g.L⁻¹, initial pH of 6 and reaction temperature of 28 °C) the enzyme activity of alginate lyase was measured in the fermentation broth, and the result was compared with the enzyme activity of





alginate lyase in the fermentation broth with alginate (without pretreatment) as the substrate instead of algae under the same condition, to analyze the enzyme production of yeast in the fermentation process of algae. The result was shown in Fig. 4. Alginate lyase can be produced with alginate or algae as the substrate, but the enzyme production of algae was slower than that of alginate. The reason may be that other sugar components in algae were first utilized by yeast. And the maximum enzyme activity with algae as substrate was only slightly lower than with alginate as substrate. At the same time, the alginate lyase activity was about 46.42 U.mL⁻¹, compared to 12.79 $U.mL^{-1}$ in the reference [31], alginate lyase of Meyerozyma guilliermondii was much higher, which indicated that this strain might be a promising strain to convert different kind of algae to bio-ethanol.

Conclusion

This study provides an effective way to realize the production of bioethanol from *Colpomenia sinuosa* by an alginate fermentation strain *Meyerozyma guilliermondii*, which can expand the raw materials for bioethanol production. The ethanol production process mainly included two stages: biomass pretreatment and fermentation. The heating pretreatment method provided in this study has the advantages of simple process and easy industrial operation. The soluble sugar produced by the pretreatment can promote the fermentation. In addition, the experimental design of Box-Behnken was used to optimize the parameters of the fermentation process and explore the effect of various factors on the fermentation process. The obtained model was reliable and the best fermentation conditions were obtained, as follows: KH_2PO_4 dosage of 4.7 g.L⁻¹, initial pH of 6, reaction temperature of 28 °C and fermentation time of 99 h. The ethanol yield reached 0.268 g.g^{-1} , which was much higher than the ethanol yield with alginate as substrate. The alginate lyase production during the algae fermentation was also discussed and compared with the alginate lyase production during the alginate fermentation process. Alginate lyase can be produced with alginate or algae as the substrate, but the enzyme production of algae was slower than that of alginate. This may be related to the utilization of other sugars in the algae. The maximum alginate lyase activity was about 46.42 U.mL⁻¹ which indicated that this yeast might be a promising strain that converts different kind of algae to bio-ethanol. In the follow-up research, the specific mechanism of alginate metabolism to ethanol and the coutilization mechanism of alginate and mannitol by yeast will be further studied, and various applications of byproducts produced in the fermentation process will be further developed.

Acknowledgements The authors gratefully acknowledge the financial supports from Natural Science Foundation of Zhejiang Province (LQ20B060004), and Zhejiang Shuren University Basic Scientific Research Special Funds (2021XZ016). Author Contributions Conceptualization: WZ; Data curation: WZ and Y M; Writing-original draft: WZ; Writing-review & editing: WZ and MW; Methodology: ZL.

Funding This research was supported by Natural Science Foundation of Zhejiang Province under Grant No. LQ20B060004 and Zhejiang Shuren University Basic Scientific Research Special Funds (2021XZ016).

Data Availability Please contact author for data requests.

Declarations

Conflict of interest The authors declare that they have no conflict of interest.

Consent for Publication Written informed consent for publication was obtained from all participants.

References

- Sudhakar K, Mamat R, Samykano M, Azmi WH, Ishak WFW, Yusaf T (2018) An overview of marine macroalgae as bioresource. Renew Sust Energ Rev 91:165–179. https://doi.org/10. 1016/j.rser.2018.03.100
- Zhang W, Zhang J (2018) The alginate fermentation strain *Pantoea* sp. F16-PCAi-T3P21 and ethanol production. Energy Source Part A 40:394–399. https://doi.org/10.1080/15567036. 2013.844213
- Itiki R, Chowdhury PR (2020) Fast deployment of COVID-19 disinfectant from common ethanol of gas stations in Brazil. Health Policy Technol 9:384–390. https://doi.org/10.1016/j.hlpt. 2020.07.002
- Purohit HJ (2019) Aligning microbial biodiversity for valorization of biowastes: conception to perception. Indian J Microbiol 59:391–400. https://doi.org/10.1007/s12088-019-00826-w
- Fernandes AMO, Garcia NFL, Fonseca GG, Leite SR, da Paz MF (2020) Evaluation of the fermentative capacity of *Saccharomyces cerevisiae* CAT-1 and BB9 strains and *Pichia kudriavzevii* BB2 at simulated industrial conditions. Indian J Microbiol 60:494–504. https://doi.org/10.1007/s12088-020-00891-6
- e Oliveira M, Da CTB, Rosentrater KA (2021) Environmental and economic analysis of low-moisture anhydrous ammonia (LMAA) as a pretreatment for cellulosic ethanol production. J Clean Prod 315:128173. https://doi.org/10.1016/j.jclepro.2021. 128173
- Patel H, Chapla D, Shah A (2017) Bioconversion of pretreated sugarcane bagasse using enzymatic and acid followed by enzymatic hydrolysis approaches for bioethanol production. Renew Energy 109:323–331. https://doi.org/10.1016/j.renene.2017.03. 057
- Tinco D, Genier H, Silveira W (2021) Technology valuation of cellulosic ethanol production by *Kluyveromyces marxianus* CCT 7735 from sweet sorghum bagasse at elevated temperatures. Renew Energy 173:188–196. https://doi.org/10.1016/j.renene. 2021.03.132
- Alfonsín V, Maceiras R, Gutiérrez C (2019) Bioethanol production from industrial algae waste. Waste Manage 87:791–797. https://doi.org/10.1016/j.wasman.2019.03.019
- Zhang W, Bao L (2018) Enzyme detection and metabolic process tracking of ethanol fermentation by a natural alginate fermentation strain. Braz Arch Biol Techn 61:e18160418. https://doi.org/ 10.1590/1678-4324-2018160418

- Adeniyi OM, Azimov U, Burluka A (2018) Algae biofuel: current status and future applications. Renew Sustain Energy Rev 90:316–335. https://doi.org/10.1016/j.rser.2018.03.067
- Khoo KS, Chia WY, Chew KW, Show PL (2021) Microalgalbacterial consortia as future prospect in wastewater bioremediation, environmental management and bioenergy production. Indian J Microbiol 61:262–269. https://doi.org/10.1007/s12088-021-00924-8
- Sudhakar MP, Jegatheesan A, Poonam C, Perumal K, Arunkumar K (2017) Biosaccharification and ethanol production from spent seaweed biomass using marine strain and yeast. Renew Energy 105:133–139. https://doi.org/10.1016/j.renene.2016.12.055
- Hou X, Hansen JH, Bjerre AB (2015) Integrated bioethanol and protein production from brown seaweed *Laminaria digitate*. Bioresour Technol 197:310–317. https://doi.org/10.1016/j.bior tech.2015.08.091
- Wargacki AJ, Leonard E, Win MN, Regitsky DD, Santos CNS, Kim PB, Cooper SR, Raisner RM, Herman A, Sivitz AB, Lakshmanaswamy A, Kashiyama Y, Baker D, Yoshikuni Y (2012) An engineered microbial platform for direct biofuel production from brown macroalgae. Science 335:308–313. https://doi.org/ 10.1126/science.1214547
- 16. Chu YJ, Kim HS, Kim MS, Lee EY, Kim HS (2020) Functional characterization of a novel oligoalginate lyase of *Stenotrophomonas maltophilia* KJ-2 using site-specific mutation reveals bifunctional mode of action, possessing both endolytic and exolytic degradation activity toward alginate in seaweed biomass. Front Mar Sci 7:420. https://doi.org/10.3389/fmars. 2020.00420
- Takagi T, Yokoi T, Shibata T, Morisaka H, Kuroda K, Ueda M (2016) Engineered yeast whole-cell biocatalyst for direct degradation of alginate from macroalgae and production of non-commercialized useful monosaccharide from alginate. Appl Microbiol Biot 100:1723–1732. https://doi.org/10.1007/s00253-015-7035-x
- Ji SQ, Wang B, Lu M, Li FL (2016) Direct bioconversion of brown algae into ethanol by thermophilic bacterium *Defluviitalea phaphyphila*. Biotechnol Biofuels 9:81. https://doi.org/10.1186/ s13068-016-0494-1
- Zhang W, Xia X, Zhang Z (2019) Alginate Lyase of a novel algae fermentation strain. Chem Biochem Eng Q 33:125–131. https:// doi.org/10.15255/CABEQ.2018.1291
- Usov A, Smirnova GP, Kamenarska Z, St D-K, Stefanov KL, Popov SS (2004) Polar constituents of brown seaweed *Colpomenia peregrina* (Sauv.) hamel from the black Sea. Russ J Bioorg Chem 32:161–167. https://doi.org/10.1023/B:RUBI. 0000023102.04368.3d
- Manam VK, Subbiah M (2020) Biosynthesis and characterization of silver nanoparticles from marine macroscopic brown seaweed *Colpomenia sinuosa* (Mertens ex Roth) derbes and solier. J Adv Chem Sci 6:663–666. https://doi.org/10.30799/jacs.219. 20060101
- Singhvi MS, Deshmukh AR, Kim BS (2021) Cellulase mimicking nanomaterial-assisted cellulose hydrolysis for enhanced bioethanol fermentation: an emerging sustainable approach. Green Chem 23:5064–5081. https://doi.org/10.1039/ D1GC01239H
- Guo L, Lv M, Wang S, Lu B, Lu X (2010) Determination of total sugar from cherry wine by phenol-sulfuric acid method. Food Res Develop 31:130–131. https://doi.org/10.3969/j.issn.1005-6521. 2010.06.038
- Miller GL (1959) Use of dinitrosalicylic acid reagent for determination of reducing sugar. Anal Chem 31:420–428. https://doi.org/10.1021/ac60147a030/

- Williams M, Reese D (1950) Colorimetric determination of ethyl ethanol. Anal Chem 22:1556–1561. https://doi.org/10.1021/ ac60048a025
- 26. Zhang W, Ren X, Zhang Q, Qiu C, Fan B (2019) Application of natural mixed bacteria immobilized carriers to different kinds of organic wastewater treatment and microbial community comparison. J Hazard Mater 377:113–123. https://doi.org/10.1016/j. jhazmat.2019.05.068
- Zhang W, Zhang J, Cui H (2014) The isolation and performance studies of an alginate degrading and ethanol producing strain. Chem Biochem Eng Q 28:391–398. https://doi.org/10.15255/ CABEQ.2013.1888
- Li H, Zhao G, Niu S, Luan Y (2007) Technologic parameter optimization of gas quenching process using response surface method. Comput Mater Sci 38:561–570. https://doi.org/10.1016/j. commatsci.2006.03.014
- Zhang L, Zhao B, Liu CJ, Yang E (2020) Optimization of biosynthesis conditions for the production of exopolysaccharides by *Lactobacillus plantarum* SP8 and the exopolysaccharides antioxidant activity test. Indian J Microbiol 60:334–345. https:// doi.org/10.1007/s12088-020-00865-8
- Lee SM, Lee JH (2012) Ethanol fermentation for main sugar components of brown-algae using various yeasts. J Ind Eng Chem 18:16–18. https://doi.org/10.1016/j.jiec.2011.11.097
- Chu H, Tang J (2008) Study on culture conditions for alginase production by alginate degrading bacterium *Gracillibacillus* sp. A7. Mar Sci 32:93–96. https://doi.org/10.1007/s11676-008-0012-9

Publisher's Note Springer Nature remains neutral with regard to jurisdictional claims in published maps and institutional affiliations.