

Original Article Psychiatry & Psychology





Received: Oct 7, 2020 Accepted: Mar 15, 2021

Address for Correspondence:

Jun-Won Hwang, MD, PhD

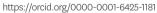
Department of Psychiatry, Kangwon National University Hospital, Kangwon University School of Medicine, 156 Baengnyeong-ro, Chuncheon 24289, Republic of Korea. E-mail: huangjw@hanmail.net

© 2021 The Korean Academy of Medical Sciences

This is an Open Access article distributed under the terms of the Creative Commons Attribution Non-Commercial License (https://creativecommons.org/licenses/by-nc/4.0/) which permits unrestricted non-commercial use, distribution, and reproduction in any medium, provided the original work is properly cited.

ORCID iDs

Si-Young Kim



KyoJin Yang

https://orcid.org/0000-0001-6152-3022

In-Hwan Oh 🔟

https://orcid.org/0000-0002-5450-9887

Saengryeol Park 🕩

https://orcid.org/0000-0002-4877-9346

Hyeon-Kyoung Cheong (D)

https://orcid.org/0000-0001-6663-7109 Jun-Won Hwang

https://orcid.org/0000-0001-5407-8514

Funding

This study was supported by a 2018 Research Grant from Kangwon National University (grant No. 520180052). We also thank the NHIS for access to the claims database.

Incidence and Direct Medical Cost of Acute Stress Disorder and Posttraumatic Stress Disorder in Korea: Based on National Health Insurance Service Claims Data from 2011 to 2017

Si-Young Kim , KyoJin Yang , In-Hwan Oh , Saengryeol Park , Hyeon-Kyoung Cheong , and Jun-Won Hwang ,

¹OKmind Psychiatry Clinic, Seoul, Korea

ABSTRACT

Background: We aimed to investigate the annual incidence of trauma and stress-related mental disorder including acute stress disorder (ASD) and post-traumatic stress disorder (PTSD) using the National Health Insurance Service Database. In addition, we estimated direct medical cost of ASD and PTSD in Korea.

Methods: To examine the incidence, we selected patients who had at least one medical claim containing a 10th revision of the International Statistical Classification of Diseases and Related Health Problems code for ASD (F43.0) and PTSD (F43.1) and had not been diagnosed in the previous 360 days, from 2010 to 2017. We estimated annual incidence and the number of newly diagnosed patients of ASD and PTSD. Annual prevalence and direct medical cost of ASD and PTSD were also estimated.

Results: The number of newly diagnosed cases of ASD and PTSD from 2011 to 2017 totaled 38,298 and 21,402, respectively. The mean annual incidence of ASD ranged from 8.4 to 13.7 per 100,000 population and that of PTSD ranged from 4.2 to 8.3 per 100,000 population, respectively. The incidence of ASD was found more in females and was highest among the 70–79 years of age group and the self-employed individuals group. The incidence of PTSD was also more common in the female group. However, the incidence of PTSD was highest in the 60–69 years of age group and in the medical aid beneficiaries group. The annual estimated medical cost per person of ASD ranged from 104 to 149 US dollars (USD). In addition, that of PTSD ranged from 310 to 426 USD.

Conclusion: From 2011 to 2017, the annual incidence and direct medical cost of ASD and PTSD in Korea were increased. Proper information on ASD and PTSD will not only allows us to accumulate more knowledge about these disorders themselves but also lead to more appropriate therapeutic interventions by improving the ability to cope with these trauma related psychiatric sequelae.

Keywords: Stress Disorders, Traumatic, Acute; Stress Disorders, Post-Traumatic; Incidence; Prevalence; Direct Service Costs

²Department of Psychiatry, Kangwon National University Hospital, Kangwon University School of Medicine, Chuncheon, Korea

³Department of Preventive Medicine, School of Medicine, Kyung Hee University, Seoul, Korea

⁴Department of Physical Education, School of Education, Chonnam National University, Gwangju, Korea



Disclosure

The authors have no potential conflicts of interest to disclose.

Author Contribution

Conceptualization: Kim SY, Oh IH, Park S, Hwang JW. Data curation: Kim SY, Oh IH, Park S, Hwang JW. Formal analysis: Oh IH, Park S, Cheong HK. Funding acquisition: Hwang JW. Investigation: Kim SY, Yang K, Oh IH, Park S, Hwang JW. Methodology: Oh IH, Park S, Hwang JW. Project administration: Kim SY, Yang K, Oh IH, Park S, Hwang JW. Software: Park S, Cheong HK. Validation: Kim SY, Yang K, Oh IH, Park S, Hwang JW. Writing - original draft: Kim SY, Oh IH, Park S, Hwang JW. Writing - review & editing: Kim SY, Yang K, Oh IH, Park S, Hwang JW.

INTRODUCTION

In DSM-5, both acute stress disorder (ASD) and post-traumatic stress disorder (PTSD) are characterized by exposure to traumatic events and resultant symptoms. Exposure to trauma is associated with directly experiencing, witnessing, learning that the events occurred to close others, and repeated or extreme exposure to aversive details of traumatic events. Symptoms of ASD and PTSD include intrusion (e.g., flashbacks, nightmares and intrusive thoughts of the traumatic events), avoidance (e.g., avoiding situations, people, and stimuli reminding of the events), negative mood and cognition (e.g., self-blame and feeling of isolation and detachment), and alterations in arousal and reactivity (e.g., hypervigilance, exaggerated startle response, poor sleep, and difficulties in concentration). Although ASD and PTSD share the same symptom criteria, there are differences between them including symptom duration and common symptoms. While duration of symptoms is not lasting for more than 1 month and less degree of overall symptoms is common, more dissociative symptoms are reported in ASD.^{1,2}

Although there have been few studies regarding the incidence or the prevalence of ASD in the general population, previous studies regarding the prevalence of PTSD in the general population existed. Since the late 1990s, the World Health Organization (WHO) has collected international epidemiological information on mental health disorders using the World Mental Health (WMH) Surveys and reported that the lifetime prevalence of PTSD in 17 countries ranged from a low of 0.3% in China to 6.1% in New Zealand.³ In the National Comorbidity Survey Replication (NCS-R) study, using the WHO WMH Survey version of the Composite International Diagnostic Interview (CIDI), the lifetime prevalence of PTSD among adults aged 18 or older was estimated at 6.8% in the U.S.^{4,5} Based on data from the National Comorbidity Survey Adolescent Supplement (NCS-A), using a modified version of the WHO CIDI, the lifetime prevalence of PTSD among adolescents aged 13-18 was estimated up to 5.0%.6 Using data from 1,986 subjects in the Northern Ireland Study of Health and Stress, Ferry et al.⁷ reported that the 1-year prevalence rate of PTSD in Northern Ireland was 5.1% in 2008. In a series of the Epidemiological Survey of Psychiatric Illnesses in Korean studies using the Korean version of CIDI, the lifetime prevalence of PTSD ranged from 1.2 to 1.6% and the 1-year prevalence ranged from 0.4 to 0.7%.8 Although the incidence of PTSD after a single traumatic event (e.g. natural disaster, combat, violence, etc.) or among selected subjects has been reported in previous studies, 9·13 however, there have been no studies regarding the annual incidence of ASD and PTSD in the general population. As incidence is defined by the number of new cases of disease among the number of susceptible persons in a given location and over a particular span of time and more useful than prevalence in understanding the etiology and the risk factors of disease, 14 we chose incidence rather than prevalence in order to identify factors related to ASD and PTSD.

Although ASD was first included in the fourth edition of the Diagnostic and Statistical Manual of Mental Disorders, ¹⁵ there have been limited information on direct medical costs of ASD in the general population. Most previous studies have been performed in order to estimate the cost of PTSD. Based on the survey of 230 clients receiving NHIS for PTSD following the London Bombings in July 2005, Buljan¹⁶ estimated direct medical cost of PTSD up to 1,495,012 US dollars (USD), which accounts for 6,500 USD per person. Wang et al.¹⁷ used the Veterans Health Association (VHA) database from 2010 to 2015 and estimated direct medical cost of PTSD as 16,750 USD per person. Based on private insurance and Medicaid data, Ivanova et al.¹⁸ suggested that direct health care costs of PTSD could be estimated at 10,960–18,753 USD



per person. Bothe et al.¹⁹ used claims data from a German research database and reported 15,537 USD per person as direct medical cost for 3 years. In Ferry et al.⁷'s study, direct medical cost was 49,133,629 USD, which accounts for 656 USD per person. To our best knowledge, the direct medical cost of PTSD in Korea has not been reported.

Because a collaborative care strategy would be essential for the successful treatment of common mental disorders like ASD and PTSD in primary care settings, ²⁰ there remains a need for overall information on ASD and PTSD across primary care settings. The Korean National Health Insurance Service (NHIS) is the only insurer and has been operating a public database, which is the National Health Insurance Database (NHID), since 2012. ²¹ NHID have contained almost all medical claims data for the Korean population and have provided information on health care utilization, health screening, socio-demographics, dates of death, and diagnostic codes using Korean Standard Classification of Diseases diagnostic codes, which has been based on International Classification of Disease, 10th edition (ICD-10). ²² Given the paucity of existing information on the incidence and economic burden of PTSD, NHID would be an important resource for examining the epidemiology of ASD and PTSD. The aims of the current study were to ascertain the number of people who were newly diagnosed with ASD and PTSD annually, and to estimate direct medical cost in people with ASD and PTSD.

METHODS

Data sources

We used data from the NHIS, which is the single insurer in Korea. ²¹ Researchers were able to utilize data regarding insurance eligibility (medical aid beneficiaries, insured self-employed individuals, insured employees), medical history (diagnosis, length of stay, treatment costs, service received of inpatient and outpatient usages), drug prescription including costs, and medical institution through the NHID. In the NHID, the diagnosis was made and recorded by medical professionals according to the diagnosis criteria in the ICD-10. Usually, in the NHID, there have been 10 diagnoses that consisted of 1 main diagnosis and 9 sub-diagnoses. All subjects were divided into 3 groups including self-employed individuals, insured employees, and medical aid beneficiaries (i.e. those who were exempted from payment of national health insurance). For detailed analyses, socio-economic status of self-employed individuals and insured employees were categorized by 5 groups (e.g., very low, low, middle, high, and very high as income level) according to the quintiles of their income. Cases where there was no information on gender or age were excluded from analyses. The currency exchange rates between Korean Won and USD were derived from Statistics Korea (http://www.index.go.kr).²³

Case definition

In the current study, PTSD was defined by using the ICD-10.²² As the same criteria except duration were used in ASD compared to PTSD, we also presented the incidence and estimated medical cost. The codes of F43.0 and F43.1 as main diagnosis in the NHID were chosen to extract patients with ASD and PTSD from 2011 to 2017.

Incidence of ASD and PTSD

To estimate incidence of ASD and PTSD per 100,000 population we included patients who visited outpatient clinics at least once or inpatient admissions. Patients exhibiting ASD or PTSD within a year before their first diagnosis were excluded. The incidence rates were calculated by dividing the number of patients by the number of population of South Korea.



Prevalence of ASD and PTSD

To estimate prevalence of ASD and PTSD per 100,000 population, patients who had records of visiting outpatient clinics or inpatient admissions were included from 2011 to 2017. The prevalence rates were also calculated by dividing the number of patients by the number of population of South Korea.

Estimation of medical costs of ASD and PTSD

The medical costs of ASD and PTSD in South Korea were estimated based on a prevalence-based approach. We calculated all costs of outpatient visits and inpatient admissions by psychiatry or non-psychiatry departments. The total medical costs were defined as the sum of both outpatient visits and inpatient admissions. The total medical costs per a person were calculated by dividing the total medical costs by the number of population of South Korea. SAS ver. 9.2 (SAS institute Inc., Cary, NC, USA) was employed for all statistical analyses.

Ethics statement

This study was approved by the Institutional Review Board (IRB) of Kangwon National University Hospital (IRB No. 2018-09-008-003). No informed consent was required from patients due to the nature of public data from NHIS.

RESULTS

From 2011 to 2017, the total number of patients with ASD and PTSD and the incidence of ASD and PTSD were increased. In case of ASD, except 2013, the number of newly diagnosed patients increased every year. The incidence rate of ASD was also increased, while there was a decrease from 2012 to 2013. In the case of PTSD, the number of newly diagnosed patients and the incidence rate were continuously increased. The incidence rate of ASD was 8.4 per 100,000 population in 2011 and reached 13.7 per 100,000 population in 2017. In addition, the total incidence rate of PTSD was 4.2 per 100,000 population in 2011 and 8.3 per 100,000 population in 2017. During this period, the number of female patients with ASD or PTSD was higher than the number of male patients (Table 1).

The incidence of ASD and PTSD according to age groups was presented in **Table 2**. The highest number of newly diagnosed patients were found in the 50–59 years of age group in both ASD and PTSD. However, considering the number of population in age groups, the incidence rate was highest in 70–79 years of age group in ASD, while the incidence rate of PTSD was highest in the 60–69 years of age group.

The incidence rate according to insurance types was presented in **Table 3**. The highest number of newly diagnosed patients was found in the self-employed individuals group in both ASD and PTSD. However, while the incidence rate of ASD was highest in self-employed individuals groups, that of PTSD was highest in the medical aid beneficiaries group.

When we divided patients with ASD into 6 groups by income (i.e., very high, high, middle, low, very low, and medical aid beneficiaries group), the number of patients was highest in the very high income group and lowest in the medical aid beneficiaries group (**Fig. 1**). However, in the case of PTSD, this tendency was not found. Although the order of the number of patients by year seemed to be mixed in part, the highest number of patients was found in the following order: medical aid beneficiaries group, very high income group, high income



Table 1. Number of patients and incidence of acute stress disorder and posttraumatic stress disorder in Korea from 2011 to 2017 (per 100,000 population)

Year	No. of newly	Incidence in	No. of newly	Incidence	Total No.	Incidence	No. of	No. of total	No. of total
	diagnosed	males (per	diagnosed	in females	of newly	in general	total male	female	population
	male patients	100,000	female	(per 100,000	diagnosed	population	population	population	
		population)	patients	population)	patients	(per 100,000 population)			
Acute stress disorder						population)			
2011	1,487	5.9	2,714	10.8	4,201	8.4	25,081,788	25,029,688	50,111,476
2012	1,764	7.0	3,214	12.8	4,978	9.9	25,187,494	25,157,831	50,345,325
2013	1,683	6.7	3,277	13.0	4,960	9.8	25,282,928	25,276,024	50,558,952
2014	1,866	7.4	3,468	13.7	5,334	10.5	25,374,486	25,388,672	50,763,158
2015	2,005	7.9	3,687	14.5	5,692	11.2	25,458,058	25,493,662	50,951,720
2016	2,218	8.7	3,878	15.2	6,096	11.9	25,527,815	25,585,157	51,112,972
2017	2,529	9.9	4,508	17.6	7,037	13.7	25,576,752	25,653,952	51,230,704
Post-traumatic stress disorder									
2011	918	3.7	1,179	4.7	2,097	4.2	25,081,788	25,029,688	50,111,476
2012	1,126	4.5	1,433	5.7	2,559	5.1	25,187,494	25,157,831	50,345,325
2013	1,211	4.8	1,578	6.2	2,789	5.5	25,282,928	25,276,024	50,558,952
2014	1,233	4.9	1,698	6.7	2,931	5.8	25,374,486	25,388,672	50,763,158
2015	1,365	5.4	1,888	7.4	3,253	6.4	25,458,058	25,493,662	50,951,720
2016	1,455	5.8	2,041	8.0	3,518	6.9	25,527,815	25,585,157	51,112,972
2017	1,742	6.8	2,513	9.8	4,255	8.3	25,576,752	25,653,952	51,230,704

Table 2. Number of patients and incidence of acute stress disorder and post-traumatic stress disorder in Korea from 2011 to 2017 by age groups

Age	No. of newly diagnosed patients with acute stress disorder	Incidence of acute stress disorder (per 100,000 population)	No. of newly diagnosed patients with post-traumatic stress disorder	Incidence of post-traumatic stress disorder (per 100,000 population)	Cumulative No. of population from 2011 to 2017
0-9	205	0.6	237	0.7	32,306,397
10-19	1,615	3.8	2,414	5.7	42,511,005
20-29	2,999	6.4	3,144	6.7	46,650,614
30-39	4,593	8.4	2,650	4.8	54,830,517
40-49	7,421	12.1	3,669	6.0	61,129,933
50-59	9,497	17.2	4,769	8.6	55,226,437
60-69	6,298	19.3	2,834	8.7	32,655,585
70-79	4,417	20.9	1,354	6.4	21,169,723
≥ 80	1,253	14.6	331	3.9	8,594,095

Table 3. Number of patients and incidence of post-traumatic stress disorder in South Korea from 2011 to 2017 by insurance type (per 100,000 population)

<u> </u>	<u> </u>			31 (1		
Insurance types	surance types No. of newly diagnosed		No. of newly diagnosed	Incidence of post-	Cumulative No. of	
	patients with acute stress	disorder (per 100,000	patients with post-	traumatic stress disorder	population from 2011 to	
	disorder	population)	traumatic stress disorder	(per 100,000 population)	2017	
Medical aid beneficiaries	2,163	20.5	4,590	43.5	10,555,637	
Self-employed individuals	24,352	23.5	10,004	9.6	103,693,069	
Insured employees	11,783	4.8	6,808	2.7	247,768,522	

group, very low income group, middle income group, and low income group in 2017 (**Fig. 2**). As the exact number of population in any groups by year was not available, therefore the changes in incidence of ASD and PTSD in 6 groups could not be presented.

We estimated prevalence and direct medical cost of patients with ASD and PTSD from 2011 to 2017. The number of all patients with ASD and PTSD and the prevalence of ASD and PTSD in 2017 were higher than those in 2011. In the case of ASD, higher number of all patients were found in order of 2017, 2016, 2012, 2015, 2011, 2014, and 2013. In addition, higher prevalence was found in order of 2017, 2016, 2012, 2011, 2015, 2014, and 2013, respectively. In the case of PTSD, the number of all patients and prevalence were continuously increased except in 2012. Total direct medical cost of ASD was continuously increased except in 2013 and the total



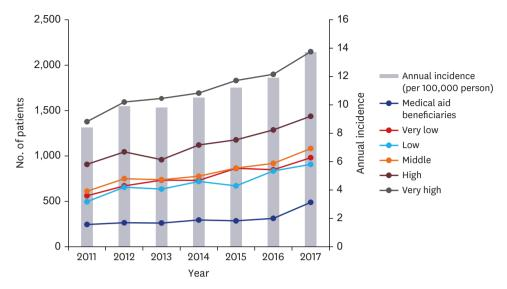


Fig. 1. Number of patients according to income level and annual incidence (per 100,000 capita) of acute stress disorder in South Korea from 2011 to 2017.

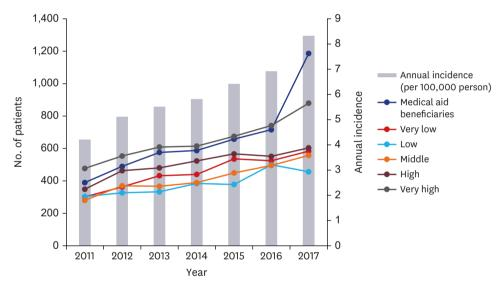


Fig. 2. Number of patients according to income level and annual incidence (per 100,000 capita) of post-traumatic stress disorder in South Korea from 2011 to 2017.

direct medical cost per person was 149 USD in 2017. In addition, total direct medical cost of PTSD was continuously increased except in 2015 and the total direct medical cost per person reached 426 USD. In both ASD and PTSD, most direct medical cost was claimed by outpatient clinics and psychiatric department inpatient units (Table 4).

DISCUSSION

To our best knowledge, the current study is the first one reporting the incidence of ASD and PTSD in the general population using the NHID in Korea. From 2011 to 2017, the annual incidence rate of ASD and PTSD in Korea increased continuously. The annual incidence of ASD was 8.4 per 100,000 population in 2011 and reached 13.7 per 100,000 population in



Table 4. Medical costs and prevalence of acute stress disorder and post-traumatic stress disorder in South Korea from 2011 to 2017

2011	2012	2013	2014	2015	2016	2017
29,424	31,241	28,180	29,175	29,871	31,867	32,317
58.7	62.1	55.7	57.5	58.6	62.3	63.1
2,520,600	2,753,469	2,624,374	2,912,896	2,954,222	3,214,506	4,073,037
2,403,240	2,634,339	2,496,280	2,788,165	2,837,299	3,088,780	4,043,674
117,360	119,131	128,095	124,731	116,923	125,725	29,363
535,676	603,120	597,191	650,665	691,096	710,109	754,533
491,596	538,533	543,620	610,667	656,669	680,366	728,343
44,081	64,587	53,571	39,999	34,427	29,743	26,190
3,056,276	3,356,589	3,221,565	3,563,561	3,645,318	3,924,615	4,827,570
104	107	114	122	122	123	149
7,013	7,539	7,257	7,687	8,040	8,736	9,176
14.0	15.0	14.4	15.1	15.8	17.1	17.9
1,365,602	1,616,960	1,728,268	1,874,488	1,914,111	2,098,635	2,683,567
1,144,365	1,353,408	1,411,218	1,544,326	1,557,501	1,724,729	2,601,003
221,237	263,552	317,050	330,162	356,610	373,906	82,565
807,545	1,289,437	1,304,792	1,293,716	1,207,019	1,227,693	1,227,716
615,203	848,000	941,386	920,808	921,695	1,007,273	927,162
192,342	441,437	363,406	372,908	285,324	220,420	300,555
2,173,148	2,906,396	3,033,059	3,168,204	3,121,130	3,326,328	3,911,283
310	386	418	412	388	381	426
	29,424 58.7 2,520,600 2,403,240 117,360 535,676 491,596 44,081 3,056,276 104 7,013 14.0 1,365,602 1,144,365 221,237 807,545 615,203 192,342 2,173,148	29,424 31,241 58.7 62.1 2,520,600 2,753,469 2,403,240 2,634,339 117,360 119,131 535,676 603,120 491,596 538,533 44,081 64,587 3,056,276 3,356,589 104 107 7,013 7,539 14.0 15.0 1,365,602 1,616,960 1,144,365 1,353,408 221,237 263,552 807,545 1,289,437 615,203 848,000 192,342 441,437 2,173,148 2,906,396	29,424 31,241 28,180 58.7 62.1 55.7 2,520,600 2,753,469 2,624,374 2,403,240 2,634,339 2,496,280 117,360 119,131 128,095 535,676 603,120 597,191 491,596 538,533 543,620 44,081 64,587 53,571 3,056,276 3,356,589 3,221,565 104 107 114 7,013 7,539 7,257 14.0 15.0 14.4 1,365,602 1,616,960 1,728,268 1,144,365 1,353,408 1,411,218 221,237 263,552 317,050 807,545 1,289,437 1,304,792 615,203 848,000 941,386 192,342 441,437 363,406 2,173,148 2,906,396 3,033,059	29,424 31,241 28,180 29,175 58.7 62.1 55.7 57.5 2,520,600 2,753,469 2,624,374 2,912,896 2,403,240 2,634,339 2,496,280 2,788,165 117,360 119,131 128,095 124,731 535,676 603,120 597,191 650,665 491,596 538,533 543,620 610,667 44,081 64,587 53,571 39,999 3,056,276 3,356,589 3,221,565 3,563,561 104 107 114 122 7,013 7,539 7,257 7,687 14.0 15.0 14.4 15.1 1,365,602 1,616,960 1,728,268 1,874,488 1,144,365 1,353,408 1,411,218 1,544,326 221,237 263,552 317,050 330,162 807,545 1,289,437 1,304,792 1,293,716 615,203 848,000 941,386 920,808 192,342 <td>29,424 31,241 28,180 29,175 29,871 58.7 62.1 55.7 57.5 58.6 2,520,600 2,753,469 2,624,374 2,912,896 2,954,222 2,403,240 2,634,339 2,496,280 2,788,165 2,837,299 117,360 119,131 128,095 124,731 116,923 535,676 603,120 597,191 650,665 691,096 491,596 538,533 543,620 610,667 656,669 44,081 64,587 53,571 39,999 34,427 3,056,276 3,356,589 3,221,565 3,563,561 3,645,318 104 107 114 122 122 7,013 7,539 7,257 7,687 8,040 14.0 15.0 14.4 15.1 15.8 1,365,602 1,616,960 1,728,268 1,874,488 1,914,111 1,144,365 1,353,408 1,411,218 1,544,326 1,557,501 221,237 26</td> <td>29,424 31,241 28,180 29,175 29,871 31,867 58.7 62.1 55.7 57.5 58.6 62.3 2,520,600 2,753,469 2,624,374 2,912,896 2,954,222 3,214,506 2,403,240 2,634,339 2,496,280 2,788,165 2,837,299 3,088,780 117,360 119,131 128,095 124,731 116,923 125,725 535,676 603,120 597,191 650,665 691,096 710,109 491,596 538,533 543,620 610,667 656,669 680,366 44,081 64,587 53,571 39,999 34,427 29,743 3,056,276 3,356,589 3,221,565 3,563,561 3,645,318 3,924,615 104 107 114 122 122 123 7,013 7,539 7,257 7,687 8,040 8,736 14.0 15.0 14.4 15.1 15.8 17.1 1,365,602 1,616,960</td>	29,424 31,241 28,180 29,175 29,871 58.7 62.1 55.7 57.5 58.6 2,520,600 2,753,469 2,624,374 2,912,896 2,954,222 2,403,240 2,634,339 2,496,280 2,788,165 2,837,299 117,360 119,131 128,095 124,731 116,923 535,676 603,120 597,191 650,665 691,096 491,596 538,533 543,620 610,667 656,669 44,081 64,587 53,571 39,999 34,427 3,056,276 3,356,589 3,221,565 3,563,561 3,645,318 104 107 114 122 122 7,013 7,539 7,257 7,687 8,040 14.0 15.0 14.4 15.1 15.8 1,365,602 1,616,960 1,728,268 1,874,488 1,914,111 1,144,365 1,353,408 1,411,218 1,544,326 1,557,501 221,237 26	29,424 31,241 28,180 29,175 29,871 31,867 58.7 62.1 55.7 57.5 58.6 62.3 2,520,600 2,753,469 2,624,374 2,912,896 2,954,222 3,214,506 2,403,240 2,634,339 2,496,280 2,788,165 2,837,299 3,088,780 117,360 119,131 128,095 124,731 116,923 125,725 535,676 603,120 597,191 650,665 691,096 710,109 491,596 538,533 543,620 610,667 656,669 680,366 44,081 64,587 53,571 39,999 34,427 29,743 3,056,276 3,356,589 3,221,565 3,563,561 3,645,318 3,924,615 104 107 114 122 122 123 7,013 7,539 7,257 7,687 8,040 8,736 14.0 15.0 14.4 15.1 15.8 17.1 1,365,602 1,616,960

Data are shown as below: 1 US dollar = 1,152 Korean won (mean exchange rate in 2011); 1,071 (2012); 1,055 (2013); 1,099 (2014); 1,173 (2015); 1,208 (2016); 1,071 (2017).²³

2017. During the same period, the annual prevalence rate of ASD was in the range from 55.7 to 63.1 per 100,000 population. The annual incidence rate of PTSD was 4.2 per 100,000 population in 2011 and 8.3 per 100,000 population in 2017. The annual prevalence rate of PTSD ranged from 14.0 to 17.9 per 100,000 population.

These increases may be partly explained by recent changes in social perception of trauma and treatment of resultant psychiatric symptoms as essential, according to increased mass media reports on trauma caused by natural or man-made disasters (e.g., Sewol ferry disaster) and their enduring sequelae including ASD and PTSD in Korea.²⁴ Although social stigma against psychiatric illness still existed.²⁵ The annual prevalence of PTSD in the general population in the current study is lower than that in previous studies in the U.S., Northern Ireland, and Korea.⁴⁸ This discrepancy might be due to differences in study methods and biased sample. As results in the current study were derived from claims data, only those who intended to be diagnosed and treated would be included as patients in NHID. Considering social stigma against psychiatric illness,²⁵ it seemed that most patients might tolerate ASD and PTSD and remain untreated. In addition, psychosocial treatment outside medical settings including public counselling centers (e.g., Sunflower Center for victims of sexual violence, Smile Center for victims of crime, Mental Health Welfare Center or Disaster Psychology Recovery Support Center for victims of natural disaster, etc.) and private counselling centers should be considered.

In partial accordance with previous studies, ^{46,8} the number of patients and the incidence rate in females was higher than those in males, in both ASD and PTSD. In the NCS-R study, the past-year prevalence was higher in females (5.2%) than in males (1.8%).^{4,5} In a previous study using data from the NCS-A, the lifetime prevalence of PTSD among adolescents was also higher in females (8.0%) than in males (2.3%).⁶ In the Epidemiological Survey of Psychiatric Illnesses in Korea in 2016, the lifetime prevalence of PTSD was higher in females (1.8%) than in males (1.3%). The 1-year prevalence of PTSD in females (0.7%) was also higher than that in



males (0.2%).⁸ In addition, higher prevalence was found in order of 60–69, 30–39, > 70 and 50–59, and 40–49 and 18–29 years of age groups. Among 3 income groups (i.e., low, middle, and high), the highest prevalence was found in the low income group.⁸ Our results that the highest incidence rate of PTSD was in the 60–69 years of age group and in the medical aid beneficiaries group were in partial accordance with the results of this study.

In the current study, while the number of patients with ASD was highest in the very high income group and lowest in the medical aid beneficiaries group consistently, a higher number of patients with PTSD was found in order of medical aid beneficiaries group, very high income group, high income group, very low income group, middle income group, and low income group in 2017. Considering that the number of population in each of the 5 income quintile groups was approximately 7 times more than that in the medical beneficiaries group, we could speculate that actual incidence of ASD and PTSD was also highest in the medical beneficiaries group among the 6 groups. In a previous study, low socioeconomic status was related to increased risk of interpersonal violence including child abuse and sexual assaults.²⁶ In addition, low income made one to live in an environment where it was easy be exposed to natural disasters.²⁷ Although it seemed to be difficult to specify a direct relationship between low socio-economic status and trauma-related psychiatric conditions including ASD and PTSD, there have been a few studies reporting an association between economic disadvantage and PTSD.²⁸⁻³⁰ Interestingly, among 5 income quintile groups in self-employed individuals and insured employees, the number of patients and incidence in both ASD and PTSD was highest in rather very high income group in the current study. This bimodal distribution in the incidence of ASD and PTSD in Korea according to income level might be explained by higher rate of traumatic experience in medical aid beneficiaries group and higher utilization rate in very high income level.

In the current study, annual direct medical cost of ASD was continuously increased except in 2013 and annual direct medical cost per person was 149 USD in 2017. In addition, annual direct medical cost of PTSD was continuously increased except in 2015 and annual direct medical cost per person reached 426 USD. In both ASD and PTSD, most direct medical cost was claimed by outpatient clinics and psychiatric department inpatient units. Compared by results from other countries, the direct medical cost for ASD and PTSD per person in Korea seemed to be low.

Based on the survey of 230 clients with NHIS for PTSD following acute and seriously life-threatening trauma, that is the London Bombings in July 2005, Buljan¹⁶ estimated direct medical cost included 167,411 USD for screening and assessment, 493,467 USD for treatment, 169,327 USD for health services, 558,690 USD for hospitalization, 6,401 USD for medicines, 77,359 USD for private sector, and 22,357 USD for voluntary sector. Total direct medical cost for 230 clients was 1,495,012 USD, which accounts for 6,500 USD per person. Using data of 492,546 patients with PTSD in the VHA database from 2010 to 2015, Wang et al.¹⁷ reported that total 16,750 USD including 5,486 USD for inpatient costs, 10,057 USD for outpatient treatment costs, and 1,207 USD for pharmacy costs per person would be needed for treatment of PTSD.

Using claims data of 18,834 patients with PTSD including Medicaid data in 3 states from 1999 to 2007 and private insurance data in 55 large, self-insured companies' data from 1999 to 2008, Ivanova et al. ¹⁸ estimated direct health care costs of PTSD as 10,960-18,753 USD including 8,637-13,183 USD for treatment in medical department and 2,422–5,569 USD for



prescription drugs per person. In this study, mental health-related direct medical cost was 3,489 USD in private insurance and 11,395 USD in Medicaid groups, respectively. Bothe et al. 19 used claims data of 12,887 patients with PTSD from a German research database and reported that PTSD subjects used 15,537 USD per person as direct medical cost for 3 years after diagnosis. In Ferry et al. 7's study, based on the estimate of approximately 74,935 individuals with PTSD, direct medical cost including cost of service visits and cost of medication was 49,133,629 USD, which accounts for 656 USD per person. However, to our best knowledge, there have been no studies regarding annual direct medical cost of ASD and PTSD in the general population. As different approaches were used to estimate the direct cost of PTSD across countries in which various health care systems and databases existed, results of previous studies should be interpreted cautiously.

There were a few limitations in the current study. As the current study used claims data from hospitals, patients who began treatment outside of a hospital were not included, therefore, the results from this study would not reflect the precise incidence of ASD and PTSD. Another limitation is that duplicates of ASD and PTSD were not removed to estimate incidence and prevalence, which could have affected the results of the current study. Thus, further research is warranted to replicate the current study by excluding duplicates of ASD and PTSD. In addition, as the current study was based on rather diagnostic codes recorded in claims data than standard interviews, diagnostic scales, and laboratory data, the diagnostic validity could be low and biased. Nevertheless, given the global lack of evidence relating to ASD and PTSD, the current study has the strength to examine the diagnosed incidence for ASD and PTSD using data recorded by physician representative of the national population.

As global interest in trauma and related sequelae has been growing recently, proper information on ASD and PTSD will not only allow us to accumulate more knowledge about these disorders themselves but also lead to more appropriate therapeutic interventions by improving the ability to cope with trauma-related psychiatric sequelae. Considering increasing incidence and direct medical cost of ASD and PTSD despite social stigma, public education regarding trauma and its related sequelae as well as evidence-based treatment in regional trauma centers should be provided.

REFERENCES

PUBMED | CROSSREF

- American Psychiatric Association. Diagnostic and Statistical Manual of Mental Disorders. 5th ed. Arlington, VA, USA: American Psychiatric Association; 2013.
- Cahill SP, Pontoski K. Post-traumatic stress disorder and acute stress disorder I: their nature and assessment considerations. *Psychiatry (Edgmont)* 2005;2(4):14-25.
- Kessler RC, Üstün TB. The WHO World Mental Health Surveys: Global Perspectives on the Epidemiology of Mental Disorders. New York, NY, USA: Cambridge University Press; 2008.
- National Comorbidity Survey (NCS). https://www.hcp.med.harvard.edu/ncs/index.php. Updated 2007. Accessed September 22, 2020.
- Kessler RC, Chiu WT, Demler O, Merikangas KR, Walters EE. Prevalence, severity, and comorbidity of 12-month DSM-IV disorders in the National Comorbidity Survey Replication. *Arch Gen Psychiatry* 2005;62(6):617-27.
- Merikangas KR, He JP, Burstein M, Swanson SA, Avenevoli S, Cui L, et al. Lifetime prevalence of mental disorders in U.S. adolescents: results from the National Comorbidity Survey Replication--Adolescent Supplement (NCS-A). J Am Acad Child Adolesc Psychiatry 2010;49(10):980-9.
 PUBMED | CROSSREF



- 7. Ferry FR, Brady SE, Bunting BP, Murphy SD, Bolton D, O'Neill SM. The economic burden of PTSD in Northern Ireland. *J Trauma Stress* 2015;28(3):191-7.
 - PUBMED I CROSSREF
- 8. Hong JP, Lee DW, Ham BJ, Lee SH, Sung SJ, Yoon T, et al. *The Survey of Mental Disorders in Korea 2016.* Sejong, Korea: Ministry of Health and Welfare; 2017.
- Dai W, Chen L, Lai Z, Li Y, Wang J, Liu A. The incidence of post-traumatic stress disorder among survivors after earthquakes:a systematic review and meta-analysis. BMC Psychiatry 2016;16(1):188.
 PUBMED | CROSSREF
- Chen L, Liu A. The incidence of posttraumatic stress disorder after floods: a meta-analysis. Disaster Med Public Health Prep 2015;9(3):329-33.
 - PUBMED | CROSSREF
- Cameron KL, Sturdivant RX, Baker SP. Trends in the incidence of physician-diagnosed posttraumatic stress disorder among active-duty U.S. military personnel between 1999 and 2008. *Mil Med Res* 2019;6(1):8.
 - PUBMED | CROSSREF
- 12. Ophuis RH, Olij BF, Polinder S, Haagsma JA. Prevalence of post-traumatic stress disorder, acute stress disorder and depression following violence related injury treated at the emergency department: a systematic review. *BMC Psychiatry* 2018;18(1):311.
- PUBMED | CROSSREF

 13. Fink DS, Cohen GH, Sampson LA, Gifford RK, Fullerton CS, Ursano RJ, et al. Incidence of and risk for post-traumatic stress disorder and depression in a representative sample of US Reserve and National
 - PUBMED | CROSSREF

Guard. Ann Evidemiol 2016:26(3):189-97.

- 14. Ward MM. Estimating disease prevalence and incidence using administrative data: some assembly required. *J Rheumatol* 2013;40(8):1241-3.
 - PUBMED | CROSSREF
- American Psychiatric Association. Diagnostic and Statistical Manual of Mental Disorders. 4th ed. Arlington, VA, USA: American Psychiatric Association; 1994.
- Buljan NF. Burden of posttraumatic stress disorder (PTSD) health, social, and economic impacts of exposure to the London bombings [dissertation]. London: London School of Economics and Political Science: 2015
- Wang L, Li L, Zhou X, Pandya S, Baser O. A real-world evaluation of the clinical and economic burden of united states veteran patients with post-traumatic stress disorder. *Value Health* 2016;19(7):PA524.

 CROSSREF
- Ivanova JI, Birnbaum HG, Chen L, Duhig AM, Dayoub EJ, Kantor ES, et al. Cost of post-traumatic stress disorder vs major depressive disorder among patients covered by medicaid or private insurance. *Am J Manag Care* 2011;17(8):e314-23.
 PUBMED
- Bothe T, Jacob J, Kröger C, Walker J. How expensive are post-traumatic stress disorders? Estimating
 incremental health care and economic costs on anonymised claims data. Eur J Health Econ 2020;21(6):917-30.
 PUBMED | CROSSREF
- Meredith LS, Eisenman DP, Han B, Green BL, Kaltman S, Wong EC, et al. Impact of collaborative care for underserved patients with PTSD in primary care: a randomized controlled trial. *J Gen Intern Med* 2016;31(5):509-17.
 - PUBMED | CROSSREF
- 21. Cheol Seong S, Kim YY, Khang YH, Heon Park J, Kang HJ, Lee H, et al. Data resource profile: the National Health Information Database of the National Health Insurance Service in South Korea. *Int J Epidemiol* 2017;46(3):799-800.
 - PUBMED
- 22. World Health Organization. ICD-10: international statistical classification of diseases and related health problems: tenth revision, 2nd ed. https://apps.who.int/iris/handle/10665/42980. Updated 2020. Accessed September 30, 2020.
- Ministry of Economy and Finance. Currency exchange statistical survey. http://www.index.go.kr/potal/ stts/idxMain/selectPoSttsIdxSearch.do?idx_cd=1068. Updated 2020. Accessed September 30, 2020.
- Kwon SJ. Disaster psychological treatment attracting attention after the Sewol ferry accident. http://monthly.chosun.com/Client/News/viw.asp?ctcd=C&nNewsNumb=201406100017. Updated 2014. Accessed September 30, 2020.
- Park JI, Jeon M. The stigma of mental illness in Korea. J Korean Neuropsychiatr Assoc 2016;55(4):299-309.

 CROSSREF



- 26. Sedlak AJ, Mettenburg J, Basena M, Petta I, McPherson K, Greene A, et al. *Fourth National Incidence Study of Child Abuse and Neglect (NIS-4): Report to Congress.* Washington, D.C., USA: U.S. Department of Health and Human Services, Administration for Children and Families; 2010.
- 27. Santiago CD, Kaltman S, Miranda J. Poverty and mental health: how do low-income adults and children fare in psychotherapy? *J Clin Psychol* 2013;69(2):115-26.

 PUBMED | CROSSREF
- 28. Pabayo R, Fuller D, Goldstein RB, Kawachi I, Gilman SE. Income inequality among American states and the conditional risk of post-traumatic stress disorder. *Soc Psychiatry Psychiatr Epidemiol* 2017;52(9):1195-204.
- 29. McLaughlin KA, Koenen KC, Hill ED, Petukhova M, Sampson NA, Zaslavsky AM, et al. Trauma exposure and posttraumatic stress disorder in a national sample of adolescents. *J Am Acad Child Adolesc Psychiatry* 2013;52(8):815-830.e14.
 - PUBMED | CROSSREF
- 30. Myers HF, Wyatt GE, Ullman JB, Loeb TB, Chin D, Prause N, et al. Cumulative burden of lifetime adversities: trauma and mental health in low-SES African Americans and Latino/as. *Psychol Trauma* 2015;7(3):243-51.

PUBMED | CROSSREF