



Article Remediation of Soil Mercury by Modified Vermiculite-Montmorillonite and Its Effect on the Growth of *Brassica chinensis* L.

Chang Li^{1,2,†}, Yuchen Li^{1,2,†}, Hua Cheng^{1,2}, Chunlu Jiang^{1,2} and Liugen Zheng^{1,2,*}

- ¹ School of Resources and Environmental Engineering, Anhui University, Hefei 230601, China
- ² Anhui Province Engineering Laboratory for Mine Ecological Remediation, Hefei 230601, China
- * Correspondence: lgzheng@ustc.edu.cn; Tel.: +86-551-63861471

† These authors contributed equally to this work.

Abstract: In this study, the surface of vermiculite-montmorillonite was modified by MnO_2 loading. The modified vermiculite-montmorillonite was added to remediate the potentially toxic trace element (PTE) Hg present in soil containing coal gangue. Pot experiments were conducted to analyze and compare the pH values, Hg contents and Hg species present in coal gangue-containing soil, with and without the modified materials added, to determine whether the addition of modified materials had an effect on the growth of *Brassica chinensis* L. Results showed that with the addition of 35 g·kg⁻¹ modified vermiculite-montmorillonite, the pH of soil increased by a value of 0.79, compared with that in the control group. When 15 g·kg⁻¹ was added, the concentration of Hg in soil decreased by 98.2%. The addition of modified materials promoted the transformation of Hg in soil from a bioavailable form to an unavailable form; that is, the content of the residual form increased. The plant height and biomass of *Brassica chinensis* L. also increased, which indicated that the addition of modifiers can increase soil productivity, reduce the effects of PTEs on organisms in soil, and promote plant growth. Therefore, the addition of modified vermiculite-montmorillonite can achieve remediation of coal gangue-containing soil.

Keywords: soil contamination; Hg; modified material; in situ remediation

1. Introduction

Coal gangue is a type of solid waste produced during coal mining, and its production accounts for approximately 10–15% of coal production [1,2]. Coal gangue includes a large number of hazardous substances, and it typically contains the potentially toxic trace element (PTE) Hg [3,4]. Coal mining can cause a series of environmental problems, including subsidence; backfilling with coal gangue is one of the main solutions to this problem. During this process, the presence of PTEs will inevitably cause soil pollution. Mercury is a globally present, persistent and bioaccumulative pollutant. Due to the prevalence of coal-fired power plants, China is the largest source of Hg emissions in the world [5,6]. Hg and its compounds are harmful to human reproduction and the immune and digestive systems [7,8]. Hg can exist in many forms in nature, among which methylmercury is the most toxic. Methylmercury is highly toxic to human nervous, cardiovascular, reproductive, and immune systems [9-12]. When the concentration of Hg exceeds a certain threshold, it can affect the permeability of plant cell membranes, inhibit the transport of water and nutrients, reduce the efficiency of photosynthesis and respiration, and interfere with enzymatic reactions in plants. Hg disrupts the metabolic processes of plants, resulting in plant dwarfism, leaf withering and, in serious cases, plant death [13]. Hg pollution in the environment mainly originates from the soil matrix, atmospheric deposition, and human activities [14–16]. At present, challenges associated with soil Hg pollution exist in many countries, especially in Asian countries such as China, Indonesia, and Malaysia [17].



Citation: Li, C.; Li, Y.; Cheng, H.; Jiang, C.; Zheng, L. Remediation of Soil Mercury by Modified Vermiculite-Montmorillonite and Its Effect on the Growth of *Brassica chinensis* L.. *Molecules* **2022**, *27*, 5340. https://doi.org/10.3390/ molecules27165340

Academic Editors: Wenbin Liu, Juan Antonio Cecilia and Cesar Mateo

Received: 5 July 2022 Accepted: 16 August 2022 Published: 22 August 2022

Publisher's Note: MDPI stays neutral with regard to jurisdictional claims in published maps and institutional affiliations.



Copyright: © 2022 by the authors. Licensee MDPI, Basel, Switzerland. This article is an open access article distributed under the terms and conditions of the Creative Commons Attribution (CC BY) license (https:// creativecommons.org/licenses/by/ 4.0/). Therefore, it is particularly important to find and develop effective and sustainable Hg remediation technologies [18–20].

According to previous studies, there are two main methods for remediating Hgcontaminated soil: one is to directly reduce the concentration of total Hg in the soil to meet environmental quality limits; and the other is to reduce the risks associated with Hg in soil by changing the existing forms of Hg [21,22]. Remediation techniques for reducing Hg concentrations include heat treatment, chemical leaching, electrochemical treatment, biotechnological treatment (including phytoremediation), vitrification to change the form of Hg, and stabilization and nanotechnology applications [23-25]. Although many remediation techniques have been developed, most of them are difficult to apply. In situ passivation technology reduces the risks from pollutants by reducing the mobility of pollutants in soil, and has been widely studied because of its low cost and wide range of applications [26,27]. For Hg, the main remediation mechanism is to fix it to adsorbents by electrostatic forces or via complexation reactions [28], or to convert it into an amalgam by metal precipitation [21]. Clay minerals are a natural, environmentally friendly material with abundant reserves and good adsorption properties [29,30]. Studies have shown that vermiculite and montmorillonite have particularly high passivation effects on PTEs in soil [31,32].

Among various PTE passivation materials, montmorillonite-based mineral materials have been widely studied because of their good adsorption properties, low price, and environmental friendliness [33]. Montmorillonite is an anhydrous aluminosilicate compound with a strong cation exchange capacity and adsorption capacity [34]; it can stabilize and reduce the concentration of PTEs through a variety of reactions, such as coordination, precipitation, and complexation [15]. To improve the ability of montmorillonite to adsorb PTE ions for remediating contaminated soil, many researchers have used a variety of methods to modify montmorillonite [35,36]. MnO₂ is a manganese oxide that has a large specific surface area and numerous hydroxyl groups on its surface, endowing it with a strong adsorption capacity for pollutants [37,38]. In many studies, MnO₂ has been loaded directly onto the surface of various materials to increase the specific surface areas and induce stronger adsorption properties in the materials [39,40]. Moreover, manganese dioxide supported on the adsorptive material can generate more hydroxyl groups, or more exchangeable ions, which can be used as adsorbents of PETs and pollutants [41–45].

In this study, MnO_2 prepared by the reaction of $MnSO_4$ and $KMnO_4$ was loaded onto vermiculite-montmorillonite, allowing the MnO_2 to be more firmly bonded to the surface of the material. MnO_2 was used to modify two types of environmentally friendly clay minerals, and modified vermiculite-montmorillonite was added to soil containing coal gangue. A pot experiment (*Brassica chinensis* L.) was conducted to verify the removal effect of the modified passivator on Hg. The objectives of this study were as follows: (1) to analyze the effects of modified materials on the soil environment; (2) to determine the degree of removal of Hg from coal gangue-containing soil by the modified materials and investigate the resultant effect on plant growth; and (3) to provide a theoretical basis for the remediation of PTEs in soil.

2. Materials and Methods

2.1. Characteristics of Vermiculite and Montmorillonite

Vermiculite and montmorillonite have large specific surface areas and large ion exchange capacities and show good adsorption of PTE ions [46]. The main component of vermiculite and montmorillonite is SiO₂, and the two clay minerals have similar structures composed of layered silicates [47,48]. The cation exchange capacities (CECs) of vermiculite and montmorillonite are 0.85 meq·g⁻¹ and 0.78 meq·g⁻¹, respectively [49]. In addition, there is no Hg present in these minerals.

2.2. General Condition of Soil in the Study Area

Soil was collected from the coal mining subsidence area of Linhuan, Huaibei, Anhui Province. Soil samples were collected from five different locations within 100 m². The surface soil samples (0–20 cm) containing coal gangue were collected from the site according to a scheme, and the mixture was uniformly collected in a sample bag to make a representative soil sample. After mixing evenly, the soil was air-dried in a cool and ventilated location, ground and screened, and its physical and chemical properties were determined. The pH value of the soil was determined by a glass electrode method, and the total nitrogen and total phosphorus contents of the soil were determined by the Kjeldahl method and Vanadium molybdate blue colorimetric method, respectively. The results are shown in Table 1.

Table 1. Basic physical and chemical properties of gangue-containing soil.

	pН	Total Nitrogen (g∙kg ⁻¹)	Total Phosphorus (g∙kg ⁻¹)	Organic Matter (g·kg ⁻¹)
Average Value	6.59	4.81	0.37	40.38

2.3. Modification of Vermiculite-Montmorillonite with MnO₂

Twenty grams each of vermiculite and montmorillonite was weighed and added to a conical bottle containing 100 mL 2 mol·L⁻¹ KMnO₄ solution, and 100 mL 3 mol·L⁻¹ MnSO₄ was added to the conical bottle to form a purple–black powder suspension. The suspension was placed on a shaker at 25 °C and 120 r·min⁻¹ for 2 h and then removed and allowed to rest for 24 h. The mixture of vermiculite and montmorillonite was poured into an anhydrous ethanol solution and a certain amount of distilled water was added at a 1:1 ratio and mixed well. The suspension was stirred for 55–65 min, the soaking solution and impurities were poured out and more anhydrous ethanol solution and distilled water were added. This procedure was repeated three times. Then, the mixture of vermiculite and montmorillonite was washed again with distilled water until the pH of the solution was neutral. Finally, the sample was dried in an oven at 70 °C, and the MnO₂-modified vermiculite-montmorillonite sample was obtained and sealed in a bag for future use.

2.4. Pot Experiment

After passing through a 20-mesh sieve, 5.0 kg of farmland soil from a gangue containing area was placed in a clean flowerpot (50 cm \times 30 cm \times 30 cm), and the modified vermiculite-montmorillonite was added to it. CK was the blank control group, that is, the soil without the modified material. Group A had different amounts of vermiculite-montmorillonite added, and group C had different amounts of modified vermiculite-montmorillonite added. Group A had 2.5, 5, 15, 25, and 35 g·kg⁻¹ vermiculite-montmorillonite added, and group B had 2.5, 5, 15, 25, and 35 g·kg⁻¹ modified vermiculite-montmorillonite added. The concentration of MnO₂ was 3 mol L⁻¹ in groups B1, B2, B3, B4, and B5. Group C had modified vermiculite-montmorillonite with MnO₂ concentrations of 0.2, 0.5, 1.0, 2.0, and 4.5 mol·L⁻¹ in groups C1, C2, C3, C4, and C5, respectively, and the amount added was 20 g·kg⁻¹.

2.5. Sample Collection and Analysis

Plant samples: After the *Brassica chinensis* L. plants had matured for 90 days, 10 healthy plants of the same size were selected from each group to measure the plant height and fresh weight of stems, leaves, and roots. The collected *Brassica chinensis* L. samples were washed with distilled water and dried, deactivated for 40 min in an oven at 105 °C, and dried to a constant weight at 80 °C. The stem and leaf portions were separated from the root portions, ground, and then passed through a 100-mesh nylon sieve. Hg in plant samples was determined by a Hg analyzer (Milestone, DMA-80, Italy). Before each determination, the quartz boat was air-burned so that its absorbance was less than 0.003, and then 0.1 g

plant samples were accurately weighed in a quartz boat. The quartz boat was placed in the sample tray of the Hg analyzer and set up according to the program [50].

Soil samples: After the Brassica chinensis L. were harvested, the soil samples collected from each group were evenly air-dried, ground and passed through a 100-mesh nylon sieve, and some of the samples were bagged using quadratic sampling (in which all the soil is spread into a circle and divided into four equal parts, then two of these parts are removed; the remaining soil is spread into a circle and divided into four equal parts again, two of the parts are removed, and this operation is repeated until the remaining sample is the required amount for the determination). The PTE species in the soils were analyzed by the Tessier (modified) five-step extraction method [51], in which the metal species are divided into the exchangeable state, carbonate state, Fe-Mn oxidizable state, organic state and residual state, according to the different extraction stages. Using the modified Tessier method, the recovery of Hg as a sum of the fractions relative to THg varied between 86 and 101%, indicating the effectiveness of this approach [52]. The sequential extraction procedure of the Tessier (modified) five-step extraction method is shown in Table 2. The content of Hg was determined directly by a Hg analyzer (Milestone DMA-80, Italy), in which a 0.1 g soil sample was accurately weighed in a quartz boat and the sample was analyzed according to procedure.

Table 2. The sequential extraction procedure of the Tessier (modified) method.

Method and Defined Fractionation		Reagent	Reaction Time and Temperature	Sample/Reagent Ratio (g/mL
T1:Exchangeable	$MgCl_2 (1 mol \cdot L^{-1} pH = 7)$		1 h, r.t. *	1:8
T2:Bound to carbonates		NaAc-Hac (1 mol·L ^{-1} pH = 5)	5 h, r.t.	1:8
T3:Bound to iron and manganese oxides		$NH_2OH \cdot HCl (0.04 \text{ mol} \cdot L^{-1})$	6 h, 96 °C	1:20
T4:Bound to organic matter	(1)	$HNO_3 + 30\% H_2O_2 (0.02 \text{ mol} \cdot L^{-1} \text{ pH} = 2)$	5 h, 85 °C	1:3/1:5
	(2)	30% H ₂ O ₂	3 h, 85 °C	1:3
	(3)	NH_4CH_3COO (3.2 mol·L ⁻¹) in 20% HNO ₃	0.5 h, r.t.	1:5
T5:Residual		Aqua regia	2 h, 96 °C	1:20

* r.t. = room temperature.

3. Results and Discussion

3.1. Effect of Modified Vermiculite-Montmorillonite on Soil pH

The changes in soil pH of the different groups are shown in Figure 1. The results showed that the pH value of the control group was the lowest, and the pH value of the soil in the groups containing different amounts of modified vermiculite-montmorillonite increased to varying degrees with varying amounts of added modifier. The pH value of soil showed an upward trend. In group A, soil pH value for the group containing $35 \text{ g} \cdot \text{kg}^{-1}$ vermiculite-montmorillonite was the highest, at 7.36, which was 0.49 higher than that of the control group. In group B, the group containing $35 \text{ g} \cdot \text{kg}^{-1}$ modified vermiculitemontmorillonite had the highest pH value at 7.66, which was 0.79 higher than that of the control group. In group C, the pH value was the highest when the concentration of MnO_2 was 4.5 mol·L⁻¹. The overall pH values of group A, group B and group C were relatively low, indicating that the modified vermiculite-montmorillonite can change the properties of soil to a great extent. The increases in soil pH values caused by the additions of vermiculitemontmorillonite may be due to the large number of soluble base ions, such as Na, K, Ca, and Mg, which are attached to the surface of the vermiculite-montmorillonite modified by MnO₂. Base ions can exchange with soil hydrogen ions, thus reducing the level of soil hydrogen ions [53]. Hong et al. (2020) [54] added a passivator to soil contaminated with PTEs; the pH of the resulting soil was significantly higher than that of the control group. Sun et al. (2016) [55] added sepiolite to soil, and the pH of soil increased compared with that of the control group. The pH is an important physical and chemical property of soil [56]. In general, the increase in soil pH can promote the formation of PTE carbonate and hydroxide precipitates, thus reducing the biological utilization of PTE [57]. Therefore, the pH value

of soil can affect not only the existing forms of PTE in soil, but also the absorption and utilization of nutrients by plants [58,59]. Houben et al. (2013) [60] studied the application of biochar to PTE-contaminated soil and found that, with the increase in biochar application, soil pH increased and the mobility of PTE decreased. Therefore, increasing the pH value of soil is an important way to remediate PTEs pollution.

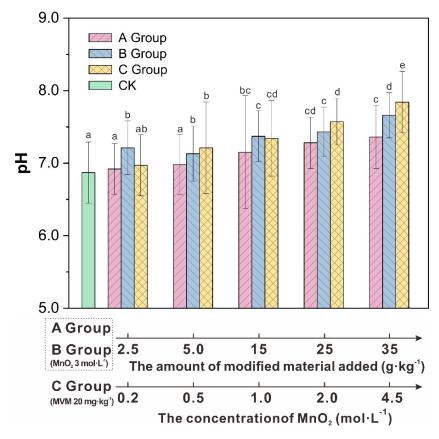


Figure 1. pH values of different groups of soil. (MVM: modified vermiculite-montmorillonite). Different letters above the bar diagram indicate the significant difference of pH in different gruops of soil. The same letters indicate significant differences in means (p < 0.05).

3.2. Remediation of Hg in Soil by Adding Modified Vermiculite-Montmorillonite

The total quantity of PTEs in soil determines the available content of the PTEs, so a change in the total quantity of PTEs will affect the growth of organisms in soil.

After the addition of vermiculite-montmorillonite, the concentration of Hg in the soil changed, as shown in Figure 2. Compared with the control group, the content of Hg in the group containing the modifier decreased significantly. When the added amount was the same, the concentration of MnO_2 was lowest in the 0.2 mol·L⁻¹ group. When the concentration of MnO_2 was the same, the concentration of Hg was lowest in the group containing 15 g·kg⁻¹. When the added amount was 2.5 g·kg⁻¹, soil Hg concentration decreased by 85.2%, compared with that in the control group. When the added amount was 5 g·kg⁻¹, the Hg concentration decreased by 87.59%, and when the added amount was 15 g·kg⁻¹, the Hg concentration decreased by 98.2%, which was the greatest change. When the added amount was 35 g·kg⁻¹, the Hg concentration decreased by 99.13%. According to these figures and data, when the amount of modifier added was 15 g·kg⁻¹, the remediation effect on soil Hg was the best, while adding greater amounts of the modified amendment led to a decrease in the remediation effect.

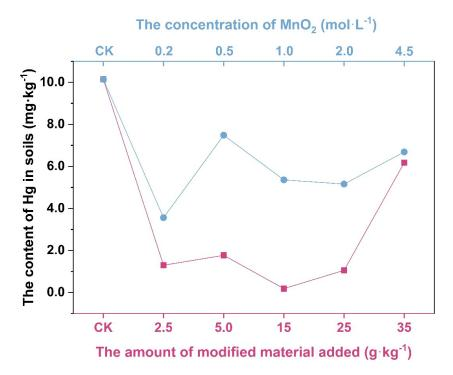


Figure 2. Mercury content of soil modified by different materials, and with different manganese dioxide concentrations.

The effects of different MnO_2 concentrations of modified vermiculite-montmorillonite, and different amounts of modified vermiculite-montmorillonite on mercury uptake by *Brassica chinensis* L., are shown in Figure 3. Among them, the best remediation effect was when the concentration of MnO_2 was 25 mol·L⁻¹, and the content of Hg absorbed by *Brassica chinensis* L. decreased by 89.1%, compared with that in the control group. In group B, with the increase in the amount of modified vermiculite-montmorillonite, the content of mercury absorbed by *Brassica chinensis* L. decreased in turn.

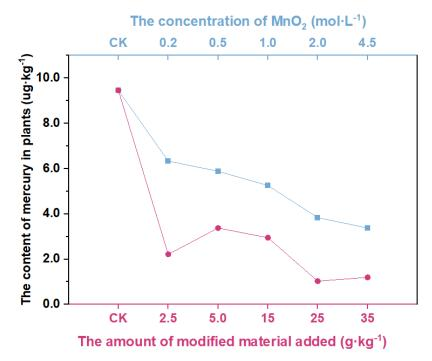


Figure 3. Mercury content of plants modified by different materials, and with different manganese dioxide concentrations.

Zhao et al. (2017) [61] used biomass charcoal to repair Hg-contaminated soil; the Hg in the soil was fixed by complexation and precipitation, and the content of Hg in the soil decreased by up to 35%. At the same time, biochar complexed with inorganic Hg to form a relatively stable macromolecular complex, which inhibited the methylation of Hg in the soil and reduced the toxicity of PTEs in the soil. Xia et al. (2021) [62] co-heated corn straw and fly ash to prepare coal ash mixed with biochar composites to remediate soil PTE contamination through surface precipitation, complexation, cation exchange and other interactions to fix soil PTEs, effectively reducing the content of PTEs in the soil. Therefore, vermiculite-montmorillonite shows good Hg removal from soil through complexation and surface adsorption reactions, and the adsorption capacity of modified vermiculite-montmorillonite is even higher. Turull et al. (2019) [63] found that the addition of biochar can reduce the availability of mercury in soil, thereby reducing the absorption of mercury in soil by lettuce. Xing et al. (2019) [64] showed that the addition of rice husk-modified biochar reduced the mobility of mercury in soil, thereby significantly reducing mercury content in various parts of rice, especially in the grains.

3.3. Effect of Modified Vermiculite-Montmorillonite on the Hg Species Present in Soil

Adding various amounts of vermiculite-montmorillonite, and vermiculite-montmorillonite produced by different modification conditions, had different effects on the forms of Hg in soil. Figure 4 shows the change in the existing forms of Hg in soil after the addition of quantitatively modified vermiculite-montmorillonite, under different manganese dioxide concentrations. Figure 4b shows that the residual content of Hg in soil modified by $0.5 \text{ mol} \cdot \text{L}^{-1} \text{ MnO}_2$ was the highest, indicating that the passivation of Hg in soil modified by $0.5 \text{ mol} \cdot \text{L}^{-1} \text{ MnO}_2$ was the best when other conditions were the same. Additionally, except for the 0.2 and $4.5 \text{ mol} \cdot \text{L}^{-1}$ groups, the proportion of the residual state increased, compared with the that of control group in each group with vermiculite-montmorillonite added, indicating that the modifier had a certain passivating effect on Hg in soil, and that it can reduce the uptake of Hg by organisms in the soil.

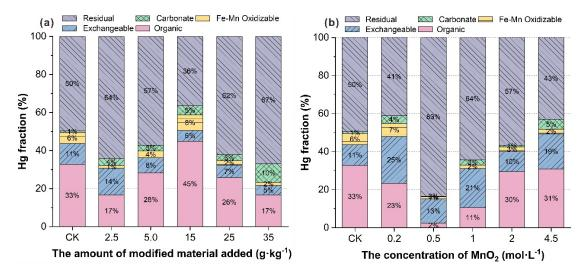


Figure 4. Speciation of mercury in soil modified by different materials, and by different manganese dioxide concentrations.

Figure 4a shows the existing forms of Hg in soil after vermiculite-montmorillonite was modified with the same MnO_2 concentration, and when different amounts of the modifiers were added to the soil. According to Figure 4a, compared with the control group, the proportion of the residual state in each group increased, while the proportion of the exchangeable state and Fe-Mn oxidizable state of Hg decreased in all groups, by 51% and 70%, respectively, except for the 25 g·kg⁻¹ group. This may be due to the increase in pH of the soil due to the addition of passivators, such that the relatively active states, such as the

exchangeable state in the soil, were fixed by coordination and precipitation reactions into the residual state [65]. It is also possible that the surface of the passivator had pores that allowed the adsorption and transformation of Hg species into the residual state, and fixing them [66]. The results showed that modified vermiculite-montmorillonite can significantly reduce the available Hg content in soil and reduce the risks associated with Hg to the environment and to organisms.

The role of PTEs in the environment is not only related to their total content, but also closely related to their existing forms in the environment [67]. There are also significant differences between the different chemical forms in terms of bioavailability and toxicity [68,69]. Studies have shown that exchangeable and carbonate-bound forms are the most easily absorbed and utilized by plants, and Fe-Mn oxide-bound states represent potentially available states for plants, which can be transformed into a plant-available state under certain conditions [70]. The bioavailability and toxicity of the organic matter binding state is low, so it is not easily absorbed and utilized by plants directly [71], and the residual state is a form that plants cannot absorb and utilize. The interconversion between different forms of Hg in soil is the key process involved in passivation remediation. Therefore, PTE remediation can be achieved by adding a passivator to convert the active forms of Hg in soil into Hg forms that are less active, or are difficult to bio-utilize.

3.4. Effect of Modified Vermiculite-Montmorillonite on the Growth of Brassica chinensis L.

The effect of passivators on plant growth, on the one hand, reduces the concentration and toxicity of available PTEs during plant growth; in addition, passivators also provide some elements needed for plant growth, such as silicon and calcium [72].

To more thoroughly explore the effects of modified vermiculite-montmorillonite on soil productivity, the effects of different groups on the growth of *Brassica chinensis* L. (plant height, fresh weight of stems and leaves, dry weight, etc.) were measured in pot experiments after ripening. After maturation, the biomass of *Brassica chinensis* L. in the control group was the lowest. The biomass of the other groups varied based on the type and quantity of materials added.

Figures 5–7 show that the plant height and biomass of *Brassica chinensis* L. increased with the increasing addition in each group, potentially because the addition of vermiculitemontmorillonite loosened the soil, absorbed water, and preserved fertilizers, improving the soil by effectively alleviating the toxicity of PTEs to organisms. The results showed that the growth of *Brassica chinensis* L. in group B was higher than that in group A, and when the addition was $15 \text{ g} \cdot \text{kg}^{-1}$, the plant height and fresh weight of stems and leaves in group B were significantly different from those in group A. The results show that the modified vermiculite-montmorillonite better inhibited the adverse effects of soil PTEs on Brassica chinensis L. This may be because after the vermiculite-montmorillonite was modified by MnO₂, the specific surface area of the material increased, and the loading with MnO₂ presented more hydroxyl groups that substantially enhanced the PTE adsorption capacity of the material. The absorption of PTEs by plants is affected by different factors, such as the pH, CEC, structure of the soil, available state of PTEs in the soil, and interaction between ions. The addition of passivators can change these factors, thus affecting the absorption of PTEs by plants [73]. In this study, the addition of modified vermiculitemontmorillonite increased the pH of soil, thus reducing the absorption of PTEs by plants. At the same time, the addition of the passivator also reduced the concentration and availability of PTEs to plant roots in the soil, thus promoting plant growth [74].

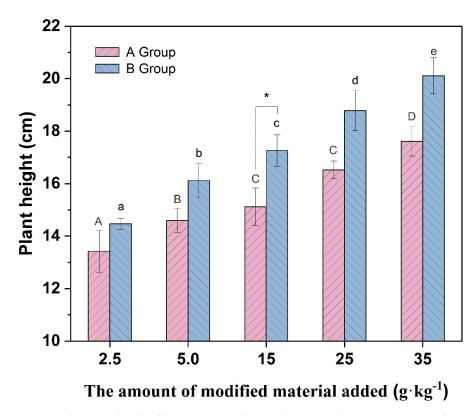


Figure 5. Plant height of different groups of vegetables. (* indicates values significant at p < 0.05). Different letters above the bar diagram indicate the significant difference of fresh weight of shoot in different groups of soil.

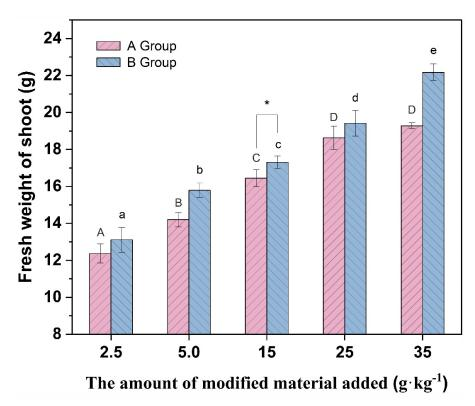


Figure 6. Fresh weight of stems and leaves of different groups of vegetables. (* indicates values significant at p < 0.05). Different letters above the bar diagram indicate the significant difference of fresh weight of shoot in different groups of soil.

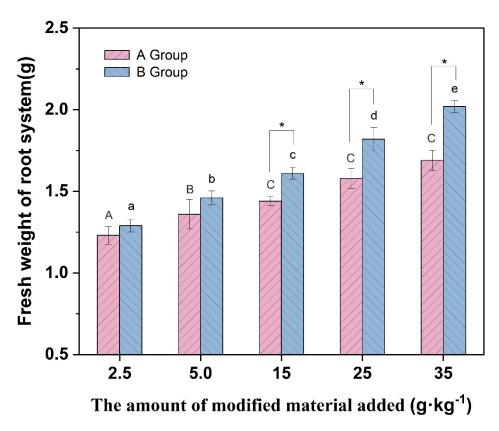


Figure 7. Root fresh weight of different groups of vegetables. (* indicates values significant at p < 0.05). Different letters above the bar diagram indicate the significant difference of fresh weight of shoot in different groups of soil.

While the plant height and biomass increased with the increase in vermiculitemontmorillonite addition, there were significant differences in *Brassica chinensis* L. plant height and biomass among the different addition levels. Bashir et al. (2018) [75] studied the effects of different passivators on the absorption of PTEs by hollow vegetables and found that sepiolite could reduce the toxicity of PTEs in soil, promote the growth of hollow vegetables, and fix nutrients. Gu et al. (2020) [76] confirmed that different modifiers had different effects on the biomass of maize, but most of the modifiers significantly increased the aboveground fresh weight and total fresh weight of maize. The above studies show that the modification of vermiculite-montmorillonite can greatly increase soil productivity, reduce the effect of PTEs on organisms, alleviate the effect of metal toxicity on *Brassica chinensis* L., and promote the growth of *Brassica chinensis* L. Xing et al. (2019) [64] showed that adding two different kinds of biochar to contaminated soil can increase the aboveground tissue biomass of rice.

Although the results of this experiment, and other research results, have shown that the addition of modified materials can reduce the toxicity of Hg in soil, the growth of plants is better than that without addition of these materials. However, it cannot be completely ruled out that the addition of modified materials reduces the proportion of Hg in soil, resulting in a decrease in the content of Hg in soil. The added modified material contains macro and trace elements needed by plants, which increases soil fertility and may be one of the reasons for promoting plant growth. In future research, we need to explore which substances in the modified materials play a decisive role in plant growth.

4. Conclusions

After vermiculite-montmorillonite was modified by MnO₂, its specific surface area increased, and its ion exchange capacity was enhanced. Modified vermiculite-montmorillonite is an effective material for removing and passivating PTEs in soil, alleviating toxicity from PTEs, and increasing soil productivity. According to the results of this study, the following conclusions can be drawn: (1) the addition of modified vermiculite-montmorillonite changed the environment of the soil, and the pH of the soil increased; (2) the addition of the passivating materials not only reduced the total content of Hg in soil but also promoted the conversion of Hg from its exchangeable and carbonate-bound forms, which have high bioavailability to its residual form, thereby reducing the availability of PTEs, and the passivators had significant effects on the remediation of PTEs in gangue-containing areas; and (3) the addition of vermiculite-montmorillonite promoted the growth of *Brassica chinensis* L. The plant height and biomass of *Brassica chinensis* L. in group A and group B were significantly greater than those in the control group, and plant growth in group B was significantly better than in group A. These findings show that modified vermiculite-montmorillonite can be effectively applied for remediating PTEs in soil.

Author Contributions: C.L.: Methodology, formal analysis, software, formal analysis, writing original draft, visualization. Y.L.: Data curation, validation, writing—review & editing. H.C., C.J.: Writing—review & editing. L.Z.: Conceptualization, resources, project administration, funding acquisition. All authors have read and agreed to the published version of the manuscript.

Funding: This project was supported by the National Natural Science Fund Project of China (No. 42072201) and the University Synergy Innovation Program of Anhui Province (GXXT-2021-017).

Institutional Review Board Statement: Not applicable.

Informed Consent Statement: Not applicable.

Data Availability Statement: The datasets used and/or analyzed during the current study are available from the corresponding author on reasonable request.

Acknowledgments: We acknowledge the editors and reviewers for improving the language of the paper and engaging in in-depth discussions.

Conflicts of Interest: The authors declare no conflict of interest.

References

- 1. Zhang, L.Q.; Zhou, H.H.; Chen, X.; Liu, G.J.; Jiang, C.L.; Zheng, L.G. Study of the micromorphology and health risks of arsenic in copper smelting slag tailings for safe resource utilization. *Ecotoxicol. Environ. Saf.* **2021**, 219, 112321. [CrossRef] [PubMed]
- Zhou, C.C.; Liu, G.J.; Cheng, S.W.; Fang, T.; Lam, P.K.S. Thermochemical and trace element behavior of coal gangue, agricultural biomass and their blends during co-combustion. *Bioresour. Technol.* 2014, 166, 243–251. [CrossRef] [PubMed]
- Li, C.; Zheng, L.G.; Jiang, C.L.; Chen, X.; Ding, S.S. Characteristics of leaching of heavy metals from low-sulfur coal gangue under different conditions. *Int. J. Coal Sci. Technol.* 2021, *8*, 780–789. [CrossRef]
- Zhou, C.X.; Qian, L.X.; Zhou, J.W. Leaching experiment and environmental effect of heavy metals of coal gangue in Heshan mining area, Guangxi province. *Hydrogeol. Eng. Geol.* 2014, 41, 135–141.
- Chen, X.; Jiang, C.L.; Zheng, L.G.; Zhang, L.Q.; Fu, X.J.; Chen, S.G.; Chen, Y.C.; Hu, J. Evaluating the genesis and dominant processes of groundwater salinization by using hydrochemistry and multiple isotopes in a mining city. *Environ. Pollut.* 2021, 283, 117381. [CrossRef]
- Pacyna, E.G.; Pacyna, J.M.; Sundseth, K.; Munthe, J.; Kindbom, K.; Wilson, S.; Steenhuisen, F.; Maxson, P. Global emission of mercury to the atmosphere from anthropogenic sources in 2005 and projections to 2020. *Atmos. Environ.* 2010, 44, 2487–2499. [CrossRef]
- Zheng, L.G.; Li, Y.; Shang, W.Q.; Dong, X.L.; Tang, Q.; Cheng, H. The inhibitory effect of cadmium and/or mercury on soil enzyme activity, basal respiration, and microbial community structure in coal mine- affected agricultural soil. *Ann. Microbiol.* 2019, 69, 849–859. [CrossRef]
- 8. Rothenberg, S.E.; Feng, X.B. Mercury cycling in a flooded rice paddy. J. Geophys. Res Biogeosci. 2012, 117, G03003. [CrossRef]
- 9. Gandhi, N.; Bhavsar, S.P.; Tang, R.W.K.; Arhonditsis, G.B. Projecting fish mercury levels in the Province of Ontario, Canada and the implications for fish and human health. *Environ. Sci. Technol.* **2016**, *49*, 14494–14502. [CrossRef]
- Liu, C.; Jia, F.F.; Wang, Q.M.; Yang, B.Q.; Song, S.X. Two-dimensional molybdenum disulfide as adsorbent for high-efficient Pb (II) removal from water. *Appl. Mater. Today* 2017, *9*, 220–228. [CrossRef]
- 11. Liu, H.; Yang, J.P.; Tian, C.; Zhao, Y.C.; Zhang, J.Y. Mercury removal from coal combustion flue gas by modified palygorskite adsorbents. *Appl. Clay Sci.* 2017, 147, 36–43. [CrossRef]
- 12. Wang, J.X.; Feng, X.B.; Anderson, C.W.N.; Wang, H.; Zheng, L.R.; Hu, T.D. Implications of mercury speciation in thiosulfate treated plants. *Environ. Sci. Technol.* **2012**, *46*, 5361–5368. [CrossRef] [PubMed]

- Songy, A.; Vallet, J.; Gantet, M.; Boos, A.; Ronot, P.; Tarnu, C.; Clement, C.; Larignon, P.; Goddard, M.L.; Fontaine, F. Sodium arsenite effect on Vitis vinifera L. Physiology. J. Plant Physiol. 2019, 238, 72–79. [CrossRef] [PubMed]
- Xin, M.; Gustin, M.S. Gaseous elemental mercury exchange with low mercury containing soils: Investigation of controlling factors. *Appl. Geochem.* 2007, 22, 1451–1466. [CrossRef]
- Pei, P.G.; Sun, T.; Xu, Y.M.; Sun, Y.B. Using thiol-functionalized montmorillonites for chemically immobilizing Hg in contaminated water and soil: A comparative study of intercalation and grafting functionalization. *Appl. Clay Sci.* 2022, 216, 106381. [CrossRef]
- Boszke, L.; Astel, A. Application of neural-based modeling in an assessment of pollution with mercury in the middle part of the Warta River. *Environ. Monit. Assess.* 2009, 152, 133–147. [CrossRef]
- 17. Ren, W.; Duan, L.; Zhu, Z.W.; Du, W.; An, Z.Y.; Xu, L.J.; Zhang, C.; Zhuo, Y.Q.; Chen, C.H. Mercury Transformation and Distribution Across a Polyvinyl Chloride (PVC) Production Line in China. *Environ. Sci. Technol.* **2014**, *48*, 2321–2327. [CrossRef]
- Wang, J.X.; Xing, Y.; Xie, Y.Y.; Meng, Y.; Xia, J.C.; Feng, X.B. The use of calcium carbonate-enriched clay minerals and diammonium phosphate as novel immobilization agents for mercury remediation: Spectral investigations and field applications. *Sci. Total Environ.* 2018, 646, 1615–1623. [CrossRef]
- Bollen, A.; Biester, H. Mercury extraction from contaminated soils by L-cysteine: Species dependency and transformation processes. *Water Air Soil Pollut.* 2011, 219, 175–189. [CrossRef]
- Wang, J.X.; Feng, X.B.; Andersons, C.W.N.; Xing, Y.; Shang, L.H. Remediation of mercury contaminated sites—A review. *J. Hazard. Mater.* 2012, 221, 1–18. [CrossRef]
- He, F.; Gao, J.; Pierce, E.; Strong, P.J.; Wang, H.L.; Liang, L.Y. In situ remediation technologies for mercury-contaminated soil. *Environ. Sci. Pollut. Res.* 2015, 22, 8124–8147. [CrossRef] [PubMed]
- 22. Biester, H.; Muller, G.; Scholer, H.F. Estimating distribution and retention of mercury in three different soils contaminated by emissions from chlor-alkali plants: Part I. *Sci. Total Environ.* **2002**, *284*, 177–189. [CrossRef]
- Kiyono, M.; Oka, Y.; Sone, Y.; Nakamura, R.; Sato, M.H.; Sakabe, K.; Pan-Hou, H. Bacterial heavy metal transporter MerC increases mercury accumulation in Arabidopsis thaliana. *Biochem. Eng. J.* 2013, 71, 19–24. [CrossRef]
- Smolinska, B.; Rowe, S. The potential of Lepidium sativum L for phytoextraction of Hg-contaminated soil assisted by thiosulphate. J. Soils Sediments 2015, 15, 393–400. [CrossRef]
- Robles, I.; Garcia, M.G.; Solis, S.; Hernandez, G.; Bandala, Y.; Juaristi, E.; Bustos, E. Electroremediation of Mercury Polluted Soil Facilitated by Complexing Agents. Int. J. Electrochem. Sci. 2012, 7, 2276–2287.
- Maantay, J.A.; Maroko, A.R. Brownfields to Greenfields: Environmental Justice Versus Environmental Gentrification. Int. J. Environ. Res. Public Health 2018, 15, 2233. [CrossRef] [PubMed]
- 27. Komarek, M.; Vanek, A.; Ettler, V. Chemical stabilization of metals and arsenic in contaminated soils using oxides: A review. *Environ. Pollut.* **2013**, *172*, 9–22. [CrossRef]
- Das, S.K.; Das, A.R.; Guha, A.K. A study on the adsorption mechanism of mercury on Aspergillus versicolor biomass. *Environ. Sci. Technol.* 2007, 41, 8281–8287. [CrossRef]
- Robles, I.; Lakatos, J.; Scharek, P.; Planck, Z.; Bustos, E. Characterization and Remediation of Soils and Sediments Polluted with Mercury: Occurrence, Transformations, Environmental Considerations and San Joaquin's Sierra Gorda Case. In *Environmental Risk Assessment of Soil Contamination*; Hernandez-Soriano, M.C., Ed.; IntechOpen: London, UK, 2014; pp. 827–850.
- 30. Rahmawati, D.; Adiansyah, J.S. An overview of remediation technology for mercury-contaminated sediment in Sekotong Sub District, Lombok, Indonesia. *IOP Conf. Ser. Earth Environ. Sci.* 2020, 413, 12017. [CrossRef]
- Xu, J.C.; Li, Y.; Xiao, H.F.; Liu, D.B.; Li, B. Effect of amendments on remediation of heavy metal compound contaminated soil. *Chin. J. Environ. Eng.* 2017, 11, 6511–6517. (In Chinese)
- 32. Liu, W.; Zhao, C.C.; Wang, S.T.; Niu, L.; Wang, Y.L.; Liang, S.X.; Cui, Z. Adsorption of cadmium ions from aqueous solutions using nano-montmorillonite: Kinetics, isotherm and mechanism evaluations. *Res. Chem. Intermed.* **2018**, *44*, 1441–1458. [CrossRef]
- Jacobs, J.D.; Koerner, H.; Heinz, H.; Farmer, B.L.; Mirau, P.; Garrett, P.H.; Vaia, R.A. Dynamics of alkyl ammonium intercalants within organically modified montmorillonite: Dielectric relaxation and ionic conductivity. J. Phys. Chem. B 2006, 110, 20143–20157. [CrossRef] [PubMed]
- Sen Gupta, S.; Bhattacharyya, K.G. Adsorption of heavy metals on kaolinite and montmorillonite: A review. *Phys. Chem. Chem. Phys.* 2012, 14, 6698–6723. [CrossRef] [PubMed]
- Bhowmick, S.; Chakraborty, S.; Mondal, P.; Van Renterghem, W.; Van den Berghe, S.; Roman-Ross, G.; Chatterjee, D.; Iglesias, M. Montmorillonite-supported nanoscale zero-valent iron for removal of arsenic from aqueous solution: Kinetics and mechanism. *Chem. Eng. J.* 2014, 243, 14–23. [CrossRef]
- Liu, N.; Wang, M.X.; Liu, M.M.; Liu, F.; Weng, L.P.; Koopal, L.K.; Tan, W.F. Sorption of tetracycline on organo-montmorillonites. J. Hazard. Mater. 2012, 225, 28–35. [CrossRef]
- Zhou, L.; Huang, Y.F.; Qiu, W.W.; Sun, Z.X.; Liu, Z.Q.; Song, Z.G. Adsorption Properties of Nano-MnO2-Biochar Composites for Copper in Aqueous Solution. *Molecules* 2017, 22, 173. [CrossRef]
- Shen, Q.B.; Wang, Z.Y.; Yu, Q.; Cheng, Y.; Liu, Z.D.; Zhang, T.P.; Zhou, S.Q. Removal of tetracycline from an aqueous solution using manganese dioxide modified biochar derived from Chinese herbal medicine residues. *Environ. Res.* 2020, 183, 109195. [CrossRef]

- 39. Liang, J.; Li, X.M.; Yu, Z.G.; Zeng, G.M.; Luo, Y.; Jiang, L.B.; Yang, Z.X.; Qian, Y.Y.; Wu, H.P. Amorphous MnO2 modified biochar derived from aerobically composted swine manure for adsorption of Pb (II) and Cd (II). *ACS Sustain. Chem. Eng.* **2017**, *5*, 5049–5058. [CrossRef]
- 40. Wang, S.; Gao, B.; Li, Y.; Mosa, A.; Zimmerman, A.R.; Ma, L.Q.; Harris, W.G.; Migliaccio, K.W. Manganese oxide-modified biochars: Preparation, characterization, and sorption of arsenate and lead. *Bioresour. Technol.* **2015**, *181*, 13–17. [CrossRef]
- 41. Zhang, Y.C.; Yue, D.B.; Wang, X.; Song, W.F. Mechanism of oxidation and catalysis of organic matter abiotic humification in the presence of MnO2. *J. Environ. Sci.* 2019, 77, 167–173. [CrossRef]
- Li, J.H.; Zhang, M.; Ye, Z.Y.; Yang, C.M. Effect of manganese oxide-modified biochar addition on methane production and heavy metal speciation during the anaerobic digestion of sewage sludge. J. Environ. Sci. 2019, 76, 267–277. [CrossRef]
- 43. Zhang, H.P.; Gu, L.Q.; Zhang, L.; Zheng, S.R.; Wan, H.Q.; Sun, J.Y.; Zhu, D.Q.; Xu, Z.Y. Removal of aqueous Pb (II) by adsorption on Al2O3-pillared layered MnO2. *Appl. Surf. Sci.* 2017, 406, 330–338. [CrossRef]
- Leong, Z.Y.; Yang, H.Y. A Study of MnO2 with Different Crystalline Forms for Pseudocapacitive Desalination. ACS Appl. Mater. Interfaces 2019, 11, 13176–13184. [CrossRef] [PubMed]
- 45. Chen, M.Q.; Wu, P.X.; Li, S.S.; Yang, S.S.; Lin, Z.; Dang, Z. The effects of interaction between vermiculite and manganese dioxide on the environmental geochemical process of thallium. *Sci. Total. Environ.* **2019**, *669*, 903–910. [CrossRef] [PubMed]
- 46. Rafiei, H.R.; Shirvani, M.; Ogunseitan, O.A. Removal of lead from aqueous solutions by a poly (*acrylic acid*)/bentonite nanocomposite. *Appl. Water Sci.* **2016**, *6*, 331–338. [CrossRef]
- Tran, L.; Wu, P.X.; Zhu, Y.J.; Liu, S.; Zhu, N.W. Comparative study of Hg(II) adsorption by thiol- and hydroxyl-containing bifunctional montmorillonite and vermiculite. *Appl. Surf. Sci.* 2015, 356, 91–101. [CrossRef]
- 48. Chen, B.Y.; Liu, G.J.; Sun, R.Y. Distribution and Fate of Mercury in Pulverized Bituminous Coal-Fired Power Plants in Coal Energy-Dominant Huainan City, China. *Arch. Environ. Contam. Toxicol.* **2016**, *70*, 724–733. [CrossRef]
- 49. Wang, Y.L.; Li, S.X.; Yang, H. In situ stabilization of some mercury-containing soils using organically modified montmorillonite loading by thiol-based material. *J. Soils Sediments* **2019**, *19*, 1767–1774. [CrossRef]
- 50. Wu, C.; Guan, D.; Cui, Y.; Hu, D.; Liu, Y.; Cheng, L. The Effect of Vermiculite Loaded with MnO2 on Adsorption of Heavy Metal Pb (II) in Wastewater. In *Chinese Materials Conference*; Han, Y.F., Ed.; Springer: Singapore, 2017; pp. 309–316.
- 51. Zheng, M.X.; Feng, L.; He, J.N.; Chen, M.; Zhang, J.W.; Zhang, M.Y.; Wang, J. Delayed geochemical hazard: A tool for risk assessment of heavy metal polluted sites and case study. *J. Hazard. Mater.* **2015**, *287*, 197–206. [CrossRef]
- 52. Dong, H.C.; Feng, L.; Qin, Y.; Luo, M.X.J. Comparison of different sequential extraction procedures for mercury fractionation in polluted soils. *Environ. Sci. Pollut. Res.* 2019, 26, 9955–9965. [CrossRef]
- 53. Dai, Z.M.; Wang, Y.N.; Muhammad, N.; Yu, X.S.; Xiao, K.C.; Meng, J.; Liu, X.M.; Xu, J.M.; Brookes, P.C. The effects and mechanisms of soil acidity changes, following incorporation of biochars in three soils differing in initial pH. *Soil Sci. Soc. Am. J.* **2014**, *78*, 1606–1614. [CrossRef]
- Hong, Y.K.; Kim, J.W.; Lee, S.P.; Yang, J.E.; Kim, S.C. Heavy metal remediation in soil with chemical amendments and its impact on activity of antioxidant enzymes in Lettuce (*Lactuca sativa*) and soil enzymes. *Appl. Biol. Chem.* 2020, 63, 1–10. [CrossRef]
- 55. Sun, Y.B.; Xu, Y.; Xu, Y.M.; Wang, L.; Liang, X.F.; Li, Y. Reliability and stability of immobilization remediation of Cd polluted soils using sepiolite under pot and field trials. *Environ. Pollut.* **2016**, *208*, 739–746. [CrossRef]
- 56. Meng, Q.F.; Zhang, J.; Li, X.L.; Qu, X.Z.; Li, W.T.; Zeng, X.N.; Ma, X.F. Soil quality as affected by long-term cattle manure application in solonetzic soils of Songnen Plain. *Trans. Chin. Soc. Agric. Eng.* **2017**, *33*, 84–91.
- Liang, Y.; Cao, X.D.; Zhao, L.; Arellano, E. Biochar-and phosphate-induced immobilization of heavy metals in contaminated soil and water: Implication on simultaneous remediation of contaminated soil and groundwater. *Environ. Sci. Pollut. Res.* 2014, 21, 4665–4674. [CrossRef]
- 58. Hang, X.S.; Gan, F.Q.; Wang, J.G.; Chen, X.Q.; Chen, Y.D.; Wang, H.Y.; Zhou, J.M.; Du, C.W. Soil mercury accumulation and transference to different crop grains. *Hum. Ecol. Risk Assess. Int. J.* **2016**, *22*, 1242–1252. [CrossRef]
- Overesch, M.; Rinklebe, J.; Broll, G.; Neue, H.U. Metals and arsenic in soils and corresponding vegetation at Central Elbe river floodplains (Germany). *Environ. Pollut.* 2007, 145, 800–812. [CrossRef]
- 60. Houben, D.; Evrard, L.; Sonnet, P. Mobility, bioavailability and pH-dependent leaching of cadmium, zinc and lead in a contaminated soil amended with biochar. *Chemosphere* **2013**, *92*, 1450–1457. [CrossRef]
- 61. Zhao, W.; Ding, Y.J.; Sun, T.P.; Tian, Z.Z.; Hao, S.; Wang, H.Y.; Sun, Y.; Gao, J.Y.; Yuan, J.H. Effect of biomass charcoal on adsorption and passivation of mercury contaminated soil. *Jiangsu Agric. Sci.* 2017, 45, 192–196. (In Chinese)
- Xia, Y.; Li, Y.; Sun, Y.T.; Miao, W.; Liu, Z.G. Co-pyrolysis of corn stover with industrial coal ash for in situ efficient remediation of heavy metals in multi-polluted soil. *Environ. Pollut.* 2021, 289, 117840. [CrossRef]
- 63. Turull, M.; Fontas, C.; Diez, S. Conventional and novel techniques for the determination of Hg uptake by lettuce in amended agricultural peri-urban soils. *Sci. Total Environ.* **2019**, *668*, 40–46. [CrossRef] [PubMed]
- Xing, Y.; Wang, J.X.; Xia, J.C.; Liu, Z.M.; Zhang, Y.H.; Du, Y.; Wei, W.L. A pilot study on using biochars as sustainable amendments to inhibit rice uptake of Hg from a historically polluted soil in a Karst region of China. *Ecotoxicol. Environ. Saf.* 2019, 170, 18–24. [CrossRef] [PubMed]
- 65. Vithanage, M.; Herath, I.; Joseph, S.; Bundschuh, J.; Bolan, N.; Ok, Y.S.; Kirkham, M.B.; Rinklebe, J. Interaction of arsenic with biochar in soil and water: A critical review. *Carbon* 2017, *113*, 219–230. [CrossRef]

- 66. Uchimiya, M.; Lima, I.M.; Klasson, K.T.; Chang, S.C.; Wartelle, L.H.; Rodgers, J.E. Immobilization of heavy metal ions (*Cull, Cdll, NiII*, and *PbII*) by broiler litter-derived biochars in water and soil. *J. Agric. Food Chem.* **2010**, *58*, 5538–5544. [CrossRef] [PubMed]
- 67. Naji, A.; Sohrabi, T. Distribution and contamination pattern of heavy metals from surface sediments in the southern part of Caspian Sea, Iran. *Chem. Speciat. Bioavailab.* **2015**, *27*, 28–42. [CrossRef]
- 68. Kim, J.Y.; Davis, A.P.; Kim, K.W. Stabilization of available arsenic in highly contaminated mine tailings using iron. *Environ. Sci. Technol.* **2003**, *37*, 189–195. [CrossRef]
- 69. Lombi, E.; Zhao, F.J.; Zhang, G.Y.; Sun, B.; Fitz, W.; Zhang, H.; McGrath, S.P. In situ fixation of metals in soils using bauxite residue: Chemical assessment. *Environ. Pollut.* **2002**, *118*, 445–452. [CrossRef]
- Zhang, J.R.; Li, H.Z.; Zhou, Y.Z.; Dou, L.; Cai, L.M.; Mo, L.P.; You, J. Bioavailability and soil-to-crop transfer of heavy metals in farmland soils: A case study in the Pearl River Delta, South China. *Environ. Pollut.* 2018, 235, 710–719. [CrossRef]
- Monteiro, R.J.R.; Rodrigues, S.M.; Cruz, N.; Henriques, B.; Duarte, A.C.; Romkens, P.F.A.M.; Pereira, E. Advantages and limitations of chemical extraction tests to predict mercury soil-plant transfer in soil risk evaluations. *Environ. Sci. Pollut. Res.* 2016, 23, 14327–14337. [CrossRef]
- Chen, S.B.; Zhu, Y.G.; Ma, Y.B. The effect of grain size of rock phosphate amendment on metal immobilization in contaminated soils. J. Hazard. Mater. 2006, 134, 74–79. [CrossRef]
- Song, A.; Li, Z.J.; Zhang, J.; Xue, G.F.; Fan, F.L.; Liang, Y.C. Silicon-enhanced resistance to cadmium toxicity in *Brassica chinensis* L. is attributed to Si-suppressed cadmium uptake and transport and Si-enhanced antioxidant defense capacity. *J. Hazard. Mater.* 2009, 172, 74–83. [CrossRef] [PubMed]
- 74. Rees, F.; Sterckeman, T.; Morel, J.L. Root development of non-accumulating and hyperaccumulating plants in metal-contaminated soils amended with biochar. *Chemosphere* **2016**, 142, 48–55. [CrossRef] [PubMed]
- 75. Bashir, S.; Zhu, J.; Fu, Q.L.; Hu, H.Q. Cadmium mobility, uptake and anti-oxidative response of water spinach (*Ipomoea aquatic*) under rice straw biochar, zeolite and rock phosphate as amendments. *Chemosphere* **2018**, *194*, 579–587. [CrossRef] [PubMed]
- 76. Gu, P.X.; Zhang, Y.M.; Xie, H.H.; Wei, J.; Zhang, X.Y.; Huang, X.; Wang, J.Y.; Lou, X.Y. Effect of cornstalk biochar on phytoremediation of Cd-contaminated soil by Beta vulgaris var. *cicla* L. *Ecotoxicol. Environ. Saf.* 2020, 205, 111144. [CrossRef] [PubMed]