

International Journal of Environmental Research and Public Health



Article Modelization of Nutrient Removal Processes at a Large WWTP Using a Modified ASM2d Model

Jakub Drewnowski ¹, Jacek Makinia ¹, Lukasz Kopec ² and Francisco-Jesus Fernandez-Morales ³,*¹

- ¹ Faculty of Civil and Environmental Engineering, Gdansk University of Technology, 80-233 Gdansk, Poland; jdrewnow@pg.edu.pl (J.D.); jmakinia@pg.edu.pl (J.M.)
- ² Ekofinn-Pol Ltd, 80-297 Banino, Poland; lk@ekofinn.pl
- ³ ITQUIMA, Chemical Engineering Department, University Castilla-La Mancha, 13071 Ciudad Real, Spain
- * Correspondence: fcojesus.fmorales@uclm.es; Tel.: +34-926-204-100 (ext. 6350)

Received: 15 November 2018; Accepted: 7 December 2018; Published: 11 December 2018



Abstract: The biodegradation of particulate substrates starts by a hydrolytic stage. Hydrolysis is a slow reaction and usually becomes the rate limiting step of the organic substrates biodegradation. The objective of this work was to evaluate a novel hydrolysis concept based on a modification of the activated sludge model (ASM2d) and to compare it with the original ASM2d model. The hydrolysis concept was developed in order to accurately predict the use of internal carbon sources in enhanced biological nutrient removal (BNR) processes at a full scale facility located in northern Poland. Both hydrolysis concepts were compared based on the accuracy of their predictions for the main processes taking place at a full-scale facility. From the comparison, it was observed that the modified ASM2d model presented similar predictions to those of the original ASM2d model on the behavior of chemical oxygen demand (COD), NH₄-N, NO₃-N, and PO₄-P. However, the modified model proposed in this work yield better predictions of the oxygen uptake rate (OUR) (up to 5.6 and 5.7%) as well as in the phosphate release and uptake rates.

Keywords: ASM2d; batch tests; denitrification; hydrolysis; internal C source; OUR

1. Introduction

In the available literature, the potential use of external substrates for the enhancement of the main Biological Nutrient Removal (BNR) processes has been described, paying special attention to the application of soluble and readily biodegradable substrates [1–4]. Nowadays, the major strategic priorities of European Union (EU) policy strongly support research activities related to the development of innovative environmental technologies for wastewater treatment plants (WWTP). One of the proposed activities is the use of slowly biodegradable internal carbon (C) sources, such as the particulate substrate (X_S), to enhance the nutrient removal from the wastewaters. The final aim of this activity is to fulfil the regulations imposed to the full-scale WWTPs by the EU Directive [5]. In this work, with the aim to study the effect of these internal C sources over the BNR processes taking place in the WWTP, the process kinetics of the biological phosphorous and nitrogen removal were studied in both: the full-scale WWTP as well as in batch tests carried out with actual wastewaters from the full-scale WWTP. The information obtained from these tests could be used in two ways: to optimize the WWTP, and to provide guidelines for retrofitting the activated sludge reactors currently operated in these plants.

The modeling of the effects of X_S at a WWTP implementing BNR processes is complicated due to the fact that municipal wastewater is composed by a complex mixture of particles, colloids, and soluble pollutants with variable compositions and concentrations. Because of that, different chemical oxygen demand (COD) fractions have to be quantified in order to adequately characterize the wastewater for its subsequent use as input data for modeling purposes. Ekama and Marais [6] divided the biodegradable COD fractions of the wastewater into two distinct fractions. The readily biodegradable fraction (S_S) mainly consists of soluble organic compounds and the slowly biodegradable particulate fraction (X_S) which consists of particles, colloids, and large molecules. The impact of the S_S in BNR processes has been extensively investigated [7], but there is still not enough study of X_S as a major part of internal C source in the wastewater on BNR processes. The biodegradation of X_S starts by a hydrolytic process usually described in the activated sludge models [3]. This concept of hydrolysis is in use for over 20 years in activated sludge models (ASM) developed by international water association (IWA) Task Scientific Group, but still requires attention because of its relevance in advanced computer simulations platforms.

According to the literature, in a conventional activated sludge process, the five-day biochemical oxygen demand to nitrogen and phosphorous ratio (BOD₅:N:P) in order to avoid nutrient deficiency is 100:5:1 [8]. However, depending on the characteristics of the C source consumed, its value could change [9,10]. A widely used experimental approach to study the hydrolysis is to evaluate this process by using different types of batch tests fed with wastewater as a source of internal C source containing different substrates, mainly biodegradable S_S and X_S, and seed the reactor with heterotrophic biomass. Experimental results obtained in these tests can be then evaluated by mathematical modeling and advanced computer simulations to describe the hydrolysis process. Finally, the results obtained should be verified in full scale experimental research, and a second stage consisting on mathematical modelling using advanced computer simulation and actual data from the full-scale WWTP.

In the first stage of the study, an innovative procedure for the evaluation of the X_S fraction over the BNR processes was implemented [11]. The results of laboratory tests were further used in the second stage to evaluate the hydrolysis process using the activated sludge model "ASM2d" [3]. This model takes into account the biological carbon removal (biological oxidation to CO_2) as well as nutrient removal processes (biological phosphorus and nitrogen removal by means of biomass storage and nitrification-denitrification respectively) including the denitrifying activity of the phosphorus accumulating organisms. Additionally, based on the dual hydrolysis model concept presented in the literature [12], a modified version of ASM2d model was used and evaluated in this work with the aim to study the effective use of internal C source to enhance BNR processes at second largest WWTP in northern Poland, the Debogorze WWTP.

2. Materials and Methods

2.1. Full-Scale WWTP

The Debogorze WWTP (54° 34′ 38.3046" N, 18° 25′ 52.8924" E) was expanded and modernized on June 2009 before the studied periods. This facility has four activated sludge reactors, each with a volume of 12,000 m³, implementing the Johannesburg BNR process configuration and six secondary clarifiers. The Johannesburg BNR configuration allows the activated sludge to remove nitrogen, by the nitrification–denitrification process, and to the removal of phosphorus, by means of the accumulation inside the biomass as poly-phosphate. The Johannesburg process configuration has a separate anoxic zone for the denitrification of the return activated sludge before it is introduced into the anaerobic compartment. Operating in this way, it is reduced the nitrate load entering the anaerobic compartment which reduced the competence for the organic substrate between the nitrogen and phosphorus removal processes. This operational configuration leads to an enhancement of the biological phosphorus removal yield.

During the fall (September–November) and spring (May) study periods, the Debogorze WWTP operated at temperatures ranging from 15.4–17.8 °C. The mixed liquor suspended solids (MLSS) concentrations was maintained at 4750 g/m³ and the sludge age was 29 d. The monthly average

concentrations of the main pollutants in the wastewater are presented in Table 1. More details concerning wastewater characteristics and operating parameters from the study plant can be found elsewhere [11,13].

Definition	Symbol	Unit	Monthly Average Value	Source of Data
Influent COD	COD _{in}	$g COD/m^3$	856	Laboratory analyses
Influent COD in filtered sample	COD _{f,in}	$g COD/m^3$	211	Laboratory analyses
Volatile Fatty Acids	VFA	g/m ³	167	Laboratory analyses
Influent BOD ₅	BOD _{5,in}	$g BOD_5/m^3$	319	Laboratory analyses
Influent Biodegradable COD	BCOD _{in}	$g COD/m^3$	545	Calculation [14]
Effluent COD	COD _{out}	$g COD/m^3$	25.4	Laboratory analyses
Effluent COD in filtered sample	COD _{f,out}	$g COD/m^3$	20.5	Laboratory analyses
BOD_5/BOD_U ratio	fBOD	_	0.67	Laboratory analyses

Table 1. Characteristics of the influent wastewater during studied periods at Debogorze WWTP.

WWTP: Wastewater treatment plant; COD: Chemical oxygen demand; BOD₅: Five days biochemical oxygen demand; BOD_u: Ultimate biochemical oxygen demand.

2.2. Batch Laboratory Study.

Laboratory tests were carried out by using activated sludge from the bioreactor of the Debogorze WWTP, and actual settled wastewater (SWW) from the average daily time-proportional sampler. According to the procedure described in the literature [15], two kinds of wastewaters were used: SWW without any pretreatment and pretreated with coagulation–flocculation (C–F) method. The wastewater pretreated with the C–F was prepared following the procedure described in the literature [16]. This wastewater only contained the soluble organic fraction. Both wastewaters were used to carry out different types of laboratory batch tests in order to determine the oxygen uptake rate (OUR), ammonia uptake rate (AUR), nitrate uptake rate (NUR), phosphorous uptake rate (PUR), and phosphorous release rate (PRR). The original and the modified ASM2d models were calibrated using results obtained from the batch tests carried out with the SWW [17,18]. The same set of model parameters were further evaluated using steady state data from Debogorze WWTP to compare predictions of the original and the modified ASM2d models at Debogorze WWTP. Organization of the modeling is presented in Figure 1.

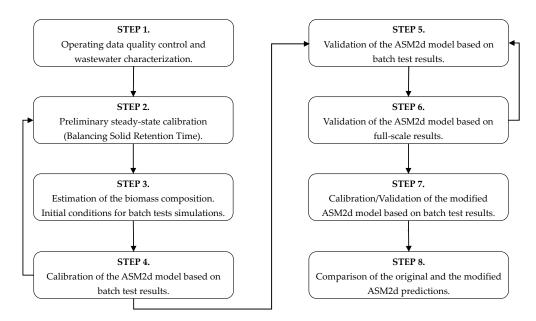


Figure 1. Scheme of the procedure followed in the modelization.

The modified ASM2d used in this work considered a two-step hydrolysis process with two rates $(k_{hyd}, k_{hyd,r})$, includes a new component (X_{SH}) , defined as the substrate readily hydrolysable and three new hydrolysis processes of X_{SH} carried out under aerobic, anoxic and anaerobic conditions. A scheme of the hydrolysis concept is presented in Figure 2.

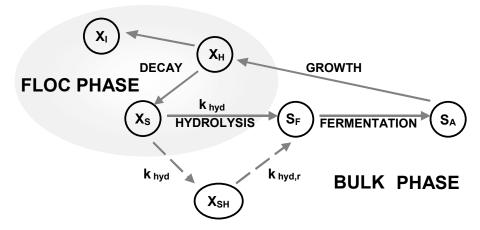


Figure 2. Scheme of the ASM2d, in continuous lines, and the modification proposed in the hydrolysis process, in dashed lines. X_I: Inert particulate substrate; X_H: Heterotrophic organisms; X_S: Particulate substrate; X_{SH}: Rapidly hydrolysable substrate; S_F: Fermentable substrate; S_A: Fermentation product; K_{hvd}: First Hydrolysis stage; K_{hvd,r}: Second Hydrolysis stage.

2.3. Analytical Methods

The wastewater characterization was carried out according to the standard methods [19]. Most of the total and soluble fractions of the COD, nitrate and phosphate were characterized by using a Xion 500 spectrophotometer (Hach Lange GmbH, Düsseldorf, Germany). Only the total nitrogen concentration was determined by using a TOC/TN analyzer (SHIMADZU Corporation, Tokyo, Japan). The gravimetric analyses also were performed in accordance with the Standard Methods procedure [19].

3. Results and Discussion

The application of the C-F method removed the colloidal and particulate COD fractions from the SWW. This removal resulted in processes rates reduction ranging in most of the cases from 10–60%. Similar results were previous obtained and reported in the literature [11]. The comparison of both examined models' predictions vs. sample results of principal processes are presented in Figure 3. The ASM2d predictions were calibrated to the experimental NURs tests by fitting two parameters: the maximum growth rate of heterotrophs ($\mu_{\rm H}$) and hydrolysis rate constant ($k_{\rm h}$). No further fitting were required to calibrate the NUR in the anoxic stage of the PRR/anoxic PUR test (Figure 3a,b). Six parameters were fitted to calibrate the PRR and PUR tests. These parameters were the rate constant for storage of PHA (q_{PHA}), half saturation coefficient of S_A for PAOs ($K_{SA, PAO}$), polyphosphate saturation coefficient for PAOs (K_{PP}), the reduction factor of the anaerobic hydrolysis (η_{fe}) , and particulate COD saturation coefficient (K_X). The nitrogen removal process, based on the PRR and the PUR batch tests, was calibrated fitting the maximum growth rate of autotrophs (μ_A) and the NH₄-N saturation coefficient ($K_{NH4,A}$). The critical step of OUR batch test fitting was to adjust average values of both stoichiometric and kinetic parameters in the modified ASM2d. To do this fitting, 10 different scenarios were evaluated. The initial ARD were determined, being the ARD of the COD profile lower than 15% in all the cases, whereas higher ARD were obtained when predicting the OUR values which presented values up to 45%. The very high ARD in the OUR parameter could be explained because of the low consumptions rates, about $0.02 \text{ g s}^{-1} \text{ VSS h}^{-1}$, which lead to high ARD even when the absolute variations were small [20]. In order to reduce these errors, the OUR

predictions were optimized by using the Nelder–Mead method [21]. Finally, using equal sets of model parameters from previous batch tests, the modified ASM2d were further evaluated by steady state and dynamic simulations of OUR batch test (Figure 3c,d).

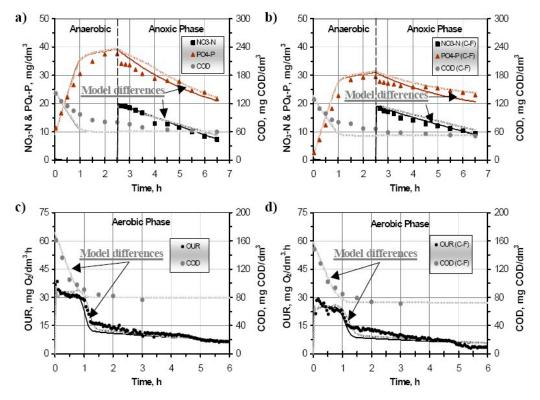


Figure 3. Experimental data and model predictions in the batch test treating SWW without pretreatment and after C–F. Solid lines corresponds to conventional ASM2d predictions and dashed ones to the modified ASM2d predictions. (**a**) PRR/anoxic PUR tests without pretreatment; (**b**) C–F treatment for PRR/anoxic PUR tests; (**c**) OUR tests without pretreatment; (**d**) C–F treatment for OUR tests.

From these tests, the values of the hydrolysis rate constants (k_{hyd} and $k_{hyd,r}$) of the two step-hydrolysis model proposed in the modified ASM2d model were mathematically determined, being their values 2.0 and 10 d⁻¹, respectively. In the case of the conventional ASM2d model the single hydrolysis rate constant was 2.5 d⁻¹. The very different hydrolysis rate of the particulate slowly biodegradable substrates, $k_{hyd,r}$ 10 d⁻¹, indicates that two different fractions can be identified as products of the hydrolysis stage. Because of that, the mechanism of the hydrolysis stage is better described by taken into account two separately rates. When identifying these two stages of the hydrolysis, the model predictions of the COD and nutrient profiles were more accurate. This higher accuracy in the nutrient profiles can be explained because the nutrient removal rates and yields clearly depends on the nature of the substrate used [22,23]. In this way, the use of the modified ASM2d model proposed in this work is an interesting option to obtain more accurate predictions at WWTP. These better predictions were expected in all the biological processes taking place in the WWTP, but a more significant effect on the nutrient removal processes was observed, mainly in the phosphate removal, because the organic substrate and the subsequent poly-phosphate accumulation inside the biomass is very sensitive to the characteristics of the organic C source used [24].

Concerning the stoichiometric parameters, they were very similar in all the cases. In the case of the heterotrophic biomass yield (Y_H) obtained in the modified ASM2d model was 0.68, being the corresponding value in the original ASM2d model slightly higher, 0.625. The similar results obtained when using both models, indicates that the model modifications, carried out in the modified ASM2d model proposed in this work, did not significantly influence the stoichiometric of the processes.

The predictive capabilities of the original and modified ASM2d have been confirmed by ARD, which were much lower for the simulation with the modified ASM2d. For comparison, the ARD for the original vs. modified ASM2d simulation of the OUR tests accounted for 11.3–29.5% and 18.9–45.8% vs. 9.7–15.8% and 11.8–30.3% for the settled wastewater without pretreatment and after coagulation–flocculation, respectively. As a summary, the most relevant stoichiometric and kinetic coefficients values in the original and the modified ASM2d models are presented in Table 2.

Symbol	Unit	Original ASM2d	Modified ASM2d				
Stoichiometric coefficients							
Y _H	gCOD/gCOD	0.625	0.68				
Kinetic coefficients							
k _{hyd}	1/d	2.5	2				
k _{hyd,r}	1/d	-	10				
η_{fe}	-	0.1	0.1				
η_{fer}	-	_	0.4				
k _x	1/d	0.2	0.1				
k _{xr}	1/d	-	0.03				
η _{NO3, Hyd}	-	0.6	0.6				
η _{NO3, Hydr}	-	_	0.4				
K _{O2}	$g O_2 / m^3$	0.2	0.2				
K _{NO3}	gN/m^3	0.5	0.5				

Table 2. Comparison of the calibration values at the original and the modified ASM2d.

After the calibration step, the quality of the predictions of the original and modified ASM2d were determined by evaluating the average relative deviation (ARD). Table 3 contains the ARD obtained with the original and the modified ASM2d models in the main processes evaluated with the SWW with and without the C–F pretreatment at Debogorze WWTP.

Test		ARD Differences between the Original and Modified ASM2d [%]			
	Process Rate	Settled Wastewater		Coagulation-Flocculation	
	-	Fall	Spring	Fall	Spring
NUR	Nitrate utilization	1.6	17.0	1.6	5.0
	Soluble COD utilization	0.3	0.4	0.2	0.0
PRR/anoxic PUR	Phosphate release	0.0	0.5	0.3	0.6
	Phosphate uptake	2.2	0.6	3.3	1.1
	Nitrate utilization	9.6	9.0	6.8	1.0
PRR/aerobic PUR	Phosphate release	0.5	0.1	0.8	0.1
	Phosphate uptake	5.9	1.9	11.3	4.4
	Ammonia utilization	0.2	0.3	0.4	0.2
	Oxygen uptake	5.4	5.6	1.5	1.2
OUR	Oxygen uptake	0.8	0.7	5.7	4.4
	SCOD utilization	0.3	0.4	0.2	1.1

Table 3. Differences in the ARD obtained with the original and modified ASM2d.

NUR: Nitrate uptake rate; PRR: Phosphorous release rate; PUR: Phosphorous uptake rate; OUR: oxygen uptake rate.

As can be seen in Table 3, the very similar results were obtained in both models when evaluating the COD consumption, phosphate release, and ammonia utilization whereas the largest one were found for nitrate utilization, up to 9.6%, phosphate uptake, up to 11.3%, and oxygen uptake, up to 5.7%. These results indicate that the modified model yields more accurate predictions.

4. Conclusions

In the present work, a modified ASM2d model, based on a novel two stage hydrolysis concept, has been evaluated. From the obtained results, the following conclusions can be extracted:

- The modified ASM2d model presented in this work allows reaching more accurate predictions of the behavior of the activated sludge systems taking place in a full scale WWTP than the original ASM2d model. Additionally, more accurate assessment of wastewater biodegradability in terms of the COD fractions was obtained which is crucial for the BNR processes modelization.
- When comparing the original and the modified ASM2d models it was observed that the largest differences in the ARD values were obtained in the predictions of nitrate utilization, up to 9.6%, phosphate uptake, up to 11.3%, and oxygen uptake, up to 5.7%.
- When comparing the original and the modified ASM2d only minor effect were observed on the behavior of COD consumption, phosphate release, and ammonia utilization.
- The effective use of internal C sources, such as slowly biodegradable substrate (X_S) for denitrification and biological phosphorous removal may help to reach the quality standards stablished in the EU regulations for large WWTPs.
- From the modelling results, it was observed that the colloidal and particulate organic fractions play a crucial role the enhancement of the denitrification and EBPR at the Debogorze WWTP.

Author Contributions: J.M. designed the experiments; J.D. and L.K. performed the experiments; J.D., J.M., and F.-J.F.-M. analyzed the data; J.D. wrote the paper; F.-J.F.-M. reviewed and edited the paper.

Funding: This research received external funding from the Polish Ministry of Science and Higher Education under the grant no. N-523-422-437 and the European Fund of Regional Development as part of the operational program "Innovative Economy" under the project "Innovative carbon source for enhancing denitrification in municipal wastewater treatment plants".

Acknowledgments: The participation of the Debogorze WWTP's staff is gratefully acknowledged.

Conflicts of Interest: The authors declare no conflict of interest.

References

- 1. Orhon, D.; Cokgor, E.U. COD fractionation in wastewater characterization The state of the art. *J. Chem. Technol. Biotechnol.* **1997**, *68*, 283–293. [CrossRef]
- Gujer, W.; Henze, M.; Mino, T.; van Loosdrecht, M.C.M. Activated Sludge Model No. 3. Water Sci. Tech. 1999, 39, 183–193. [CrossRef]
- 3. Henze, M.; Gujer, W.; Mino, T.; Matsuo, T.; Wentzel, M.C.; Marais, G.v.R.; van Loosdrecht, M. ASM No. 2d. *Water Sci. Tech.* **1999**, *39*, 165–182. [CrossRef]
- 4. Lagarde, F.; Tusseau-Vuillemin, M.-H.; Lessard, P.; Heduit, A.; Dutrop, F.; Mouchel J., M. Variability estimation of urban wastewater biodegradable fractions by respirometry. *Water Res.* **2005**, *39*, 4768–4778. [CrossRef] [PubMed]
- 5. EU Directive. *The Council Directive 91/271/EEC Concerning Urban Waste-Water Treatment;* Official Journal of the European Communities: Brussels, Belgium, 1991.
- 6. Ekama, G.A.; Marais, G.v.R. Dynamic behavior of the activated-sludge process. *J. Water Pollut. Control Fed.* **1979**, *51*, 534–556.
- 7. Gori, R.; Jiang, L.M.; Sobhani, R.; Rosso, D. Effects of soluble and particulate substrate on the carbon and energy footprint of wastewater treatment processes. *Water Res.* **2011**, *45*, 5858–5872. [CrossRef] [PubMed]
- 8. Sawyer, C.N. 1955 Bacterial nutrition and synthesis. In *Biological Treatment of Sewage and Industrial Wastes;* McCabe, J., Eckenfelder, W.W., Eds.; Reinhold Publishing Corp: New York, NY, USA, 1956; pp. 3–17.

- 9. Bakos, V.; Kiss, B.; Jobbágy, A. Problems and causes of marginal nutrient availability in winery wastewater treatment. *Acta Aliment.* **2016**, *45*, 532–541. [CrossRef]
- Jobbágy, A.; Kiss, B.; Bakos, V. Conditions favoring proliferation of Glycogen Accumulating Organisms for excess biological carbon removal in treating nutrient deficient wastewater. *Period. Polytech. Chem. Eng.* 2017, 61, 149–155.
- Drewnowski, J.; Makinia, J. The role of biodegradable particulate and colloidal organic compounds in biological nutrient removal activated sludge systems. *Int. J. Environ. Sci. Technol.* 2014, 11, 1973–1988. [CrossRef]
- 12. Orhon, D.; Cokgor, E.U.; Sozen, S. Dual hydrolysis model of the slowly biodegradable substrate in activated sludge. *Bioresour. Technol.* **1998**, *12*, 737–741.
- Drewnowski, J.; Remiszewska-Skwarek, A.; Fernandez-Morales, F.J. Model based evaluation of plant improvement at a large wastewater treatment plant (WWTP). J. Environ. Sci. Health Part A 2018, 53, 669–675. [CrossRef] [PubMed]
- 14. Grady, C.P.L., Jr.; Daigger, G.T.; Love, N.G.; Filipe, C.D.M. *Biological Wastewater Treatment*, 3rd ed; CRC Press: Boca Raton, Florida, FL, USA, 2011.
- Drewnowski, J.; Makinia, J. The role of colloidal and particulate organic compounds in denitrification and EBPR occurring in a full-scale activated sludge system. *Water Sci. Technol.* 2011, 63, 318–324. [CrossRef] [PubMed]
- 16. Mamais, D.; Jenkins, D.; Pitt, P. A rapid physical chemical method for the determination of readily biodegradable soluble COD in municipal wastewater. *Water Res.* **1993**, *27*, 195–197. [CrossRef]
- 17. Swinarski, M.; Makinia, J.; Stensel, H.D.; Czerwionka, K.; Drewnowski, J. Modeling external carbon addition in biological nutrient removal processes with an extension of the international water association activated sludge model. *Water Environ. Res.* **2012**, *84*, 646–655. [CrossRef]
- 18. Drewnowski, J.; Makinia, J. Modeling hydrolysis of slowly biodegradable organic compounds in biological nutrient removal activated sludge systems. *Water Sci. Technol.* **2013**, *67*, 2067–2074. [CrossRef] [PubMed]
- 19. *APHA Standard Methods for Examination of Water and Wastewater*, 18th ed; American Public Health Association: Washington, DC, USA, 1992.
- 20. Bennett, J.O.; Briggs, W.L. *Using and Understanding Mathematics: A Quantitative Reasoning Approach*, 6th ed.; Pearson: Boston, MA, USA, 2015.
- 21. Nelder, J.A.; Mead, R. A simplex method for function minimization. Comput. J. 1965, 7, 308–313. [CrossRef]
- 22. Rodríguez, L.; Villaseñor, J.; Buendía, I.M.; Fernández, F.J. Re-use of winery wastewaters for biological nutrient removal. *Water Sci. Technol.* **2007**, *56*, 95–102.
- 23. Fernández, F.J.; Castro, M.C.; Villasenor, J.; Rodríguez, L. Agro-food wastewaters as external carbon source to enhance biological phosphorus removal. *Chem. Eng. J.* **2011**, *166*, 559–567.
- 24. De Lucas, A.; Rodríguez, L.; Villaseñor, J.; Fernández, F.J. Biodegradation kinetics of stored wastewater substrates by a mixed microbial culture. *Biochem. Eng. J.* **2005**, *26*, 191–197. [CrossRef]



© 2018 by the authors. Licensee MDPI, Basel, Switzerland. This article is an open access article distributed under the terms and conditions of the Creative Commons Attribution (CC BY) license (http://creativecommons.org/licenses/by/4.0/).