

Evolutionary Analysis of Four Recombinant Viruses of the Porcine Reproductive and Respiratory Syndrome Virus From a Pig Farm in China

Jiankui Liu^{1,2,3*}, Liling Lai¹, Ye Xu^{1,3}, Yuan Yang¹, Jiarui Li¹, Chen Liu^{1,3}, Cuiqin Hunag^{1,2,3} and Chunhua Wei^{1,2,3*}

¹ College of Life Sciences, Longyan University, Longyan, China, ² Engineering Research Center for the Prevention and Control of Animal Original Zoonosis, Fujian Province University, College of Life Science, Longyan University, Longyan, China, ³ College of Animal Science, Fujian Agriculture and Forestry University, Fuzhou, China

OPEN ACCESS

Edited by:

Keisuke Suganuma, Obihiro University of Agriculture and Veterinary Medicine, Japan

Reviewed by:

Fei Gao, Shanghai Veterinary Research Institute (CAAS), China Gaurav Kumar Sharma, Indian Veterinary Research Institute (IVRI), India

*Correspondence:

Jiankui Liu liujiankui99@126.com Chunhua Wei weichunhua02@163.com

Specialty section:

This article was submitted to Veterinary Infectious Diseases, a section of the journal Frontiers in Veterinary Science

> Received: 01 May 2022 Accepted: 30 May 2022 Published: 24 June 2022

Citation:

Liu J, Lai L, Xu Y, Yang Y, Li J, Liu C, Hunag C and Wei C (2022) Evolutionary Analysis of Four Recombinant Viruses of the Porcine Reproductive and Respiratory Syndrome Virus From a Pig Farm in China. Front. Vet. Sci. 9:933896. doi: 10.3389/fvets.2022.933896

The porcine reproductive and respiratory syndrome virus (PRRSV) is one of the most important pathogens causing substantial economic losses to the Chinese swine industry. In this study, we analyzed the complete genome sequences of four PRRSV isolates (PRRSV2/CN/SS0/2020, PRRSV2/CN/SS1/2021, PRRSV2/CN/L3/2021, and PRRSV2/CN/L4/2020) isolated from a single pig farm from 2020 to 2021. The genomes of the four isolates were 14,962-15,023 nt long, excluding the poly (A) tails. Comparative analysis of the genome sequences showed that the four isolates shared 93.2–98.1% homology and they had no close PRRSV relatives registered in the GenBank (<92%). Furthermore, PRRSV2/CN/SS0/2020 and PRRSV2/CN/SS1/2021 had characteristic 150-aa deletions (aa481+aa537-566+aa628-747) that were identical to the live attenuated virus vaccine strain TJM-F92 (derived from the HP-PRRSV TJ). Further analysis of the full-length sequences suggests that the four isolates were natural recombinant strains between lineages 1 (NADC30-like), 3 (QYYZ-like), and 8.7 (JXA1-like). Animal experiments revealed discrepancies in virulence between PRRSV2/CN/SS0/2020 and PRRSV2/CN/L3/2021. The strain with high homology to HP-PRRSV demonstrates higher pathogenicity for pigs than the other isolate with low homology to HP-PRRSV. Taken together, our findings suggest that PRRSVs have undergone genome evolution by recombination among field strains/MLV-like strains of different lineages.

Keywords: porcine reproductive and respiratory syndrome virus (PRRSV), genome characterization, evolution, recombination, pathogenicity

INTRODUCTION

The porcine reproductive and respiratory syndrome (PRRS) is caused by the porcine reproductive and respiratory syndrome virus (PRRSV). It was first reported in 1987 and has spread rapidly since to become a worldwide menace (1, 2). The PRRSV genome is an \sim 15 kb-long positive single-stranded RNA virus that has been classified under the *Nidovirales* order and *Arteriviridae* family

1

(https://talk.ictvonline.org/taxonomy). The viral RNA contains at least ten open overlapping reading frames (ORFs): ORF1a, ORF1b, ORF2a, ORF2b, ORF3, ORF4, ORF5a, and ORF5– ORF7 (3–6). Among these ORFs, ORF1a and ORF1b comprise almost three-quarters of the viral genome and encode at least 16 nonstructural proteins (such as nsp1 α , nsp1 β , nsp2-6, nsp2TF, nsp2N, nsp7 α , nsp7 β , and nsp8–12), whereas other ORFs located at the 3' terminus code for eight structural proteins: GP2, E, GP3, GP4, GP5a, GP5, M, and N, respectively (3, 5, 7, 8).

All PRRSV strains isolated to date have been classified into two major genotypes, namely, the European (type 1) and North American (type 2) genotypes, with type 2 PRRSV being predominant in China since its initial report there in 1996 (9, 10). PRRS is considered one of the most important infectious diseases in Chinese swineherds as it causes severe economic losses in the swine industry every year. Currently, the Chinese type 2 PRRSV strains can be classified into different lineages, including lineage 1 (NADC30-like), 3 (QYYZ-like), 5 (VR2332like), and 8 (JXA1-like and CH-1a-like) based on phylogenetic analysis of ORF5 sequences (11, 12). The diversity of the Chinese type 2 PRRSV has been increasing due to recombination events among the different PRRSV lineages since the emergence of NADC30-like PRRSVs in China in 2012 (12–23). In the present study, we identify four recombinant PRRSV strains circulating in a swine farm in Fujian province, China. Phylogenetic and molecular evolutionary analyses indicated that these strains evolved from natural recombination among the NADC30-, QYYZ-, and JXA1-like variants. To further understand the four strains, we genetically characterized the complete genomes of the viruses.

MATERIALS AND METHODS

Sample Collection and Viral Isolation

From 2020 to 2021, a severe reproductive and respiratory disease was observed in pigs from four independent pens in a swine farm in Fujian province, China. This farm created a PRRSpositive stable herd by inoculating 0.05 dose/pig of MLV TJM-F92 vaccine (derived from the HP-PRRSV TJ) from 2018. The affected pigs from the two pens exhibited high fever (40.3-41.8°C), severe respiratory syndrome, and high morbidity (30%) and mortality (20%), whereas those from the other two pens exhibited fever, severe respiratory syndrome and reproductive problems, and especially high abortion rate (10%) was observed in the sows. PRRSV was detected using an RT-PCR kit (Beijing Anheal Laboratories Co., Ltd., Beijing, China) according to the manufacturer's instructions. PRRSV was positive when the CT value was \leq 30. MARC-145^{CD163} cell lines (a stable cell line highly expressing porcine CD163) were used for PRRSV isolation from the positive samples (12). The tissues (lung, lymph nodes, and serum samples) were homogenized with DMEM containing antibiotics and antimycotics to obtain a 50% (w/v) suspension. After freeze-thawing thrice, the samples were centrifuged at $10,000 \times \text{g}$ for 10 min and the supernatants were sieved through a 0.22- μ m filter. MARC-145^{CD163} cells were mixed with 100 μ L of supernatant and incubated at 37 °C with 5% CO₂ for 3–5 days. PRRSVs were passaged three times in MARC-145^{CD163} cells for subsequent analysis after being plaque-purified three times.

RNA Isolation and RT-PCR

RNA was extracted from the positive tissues (lungs, serum, and lymph nodes) and the virus using a Viral RNA Mini Kit (TIANGEN, Beijing, China) according to the manufacturer's instructions. cDNA was generated using the HiScript[®] III 1st Strand cDNA Synthesis Kit (Vazyme Biotech Co., Ltd, Nanjing, China) following the supplier's instructions. The fulllength viral genomes were amplified using six viral-specific primers (Supplementary Table 1). Subsequently, we confirmed the complete genome using other PCR primers as described previously (24, 25). The purified PCR products were cloned into the pEASY[®]-Blunt Simple Cloning Vector (TransGen Biotech, Beijing, China). To determine a consensus sequence of each fragment, at least three recombinant clones were sent to the Ruibo Life Technologies Corporation (Beijing, China) for sequencing by using the Sanger approach in both directions for each fragment.

Complete Genomic Sequence and Recombination Analysis

Forty-four representative PRRSV strains available in GenBank, including the type 1 and type 2 strains, were used for the comparative sequence analysis in this study (**Table 1**). Multiple sequence alignments and genome analyses were performed using the MEGA 7.0 software and the DNAStar 7.0 package. Phylogenetic trees were constructed using the neighbor-joining method in MEGA 7.0 and bootstrap confidence values from 1,000 replicates.

Potential recombination within the whole genome sequences was determined using seven methods (RDP, BootScan, GENECONV, Chimera, Maxchi, SiScan, and 3Seq) *via* the recombination detection program 4.10 (RDP 4.10) (26). A recombination event was identified when at least five of the seven methods reported recombination signals in RDP 4.10 with the highest acceptable p of 0.05 (27). The possible recombination event was further confirmed using the SIMPLOT software (version 3.5.1) with a 200-bp window width and a 20-bp step size (28).

Challenge Experiment

To evaluate the pathogenicity of the recombinant strains, two strains PRRSV2/CN/SS0/2020 (98.3% homology with JXA1) and PRRSV2/CN/L3/2021 (86.3% homology with JXA1) were selected for animal experiments. Fifteen 4-week-old pigs confirmed to be free of PRRSV and PCV2 were randomly divided into 3 groups (5 pigs/group). The pigs in group 1 were intranasally administered with 2 mL of PRRSV2/CN/SS0/2020 containing 2×10^5 TCID50 and those in group 2 were intranasally administered with 2 mL of PRRSV2/CN/SS0/2020 containing 2×10^5 TCID50. The pigs in the negative control group were inoculated with 2 mL of Dulbecco's Modified Eagle Medium (DMEM). Rectal temperature was recorded daily from 0 to 14 days post-challenge (dpc). Serum was collected at 0, 4, 7, 11, and 14 dpc to detect PRRSV-specific antibodies using PRRSV

No.	Name	GenBank accession no.	Origin	No.	Name	GenBank accession no.	Origin
1	JXwn06	EF641008	China	23	FJZ03	KP860909	China
2	TJ	EU860248	China	24	MN184A	DQ176019	U.S.A
3	JXA1	EF112445	China	25	MN184B	DQ176020	U.S.A
4	HUN4	EF635006	China	26	HENNAN-XINX	KF611905	China
5	JXA1 P80	FJ548855		27	MN184C	EF488739	U.S.A
6	MLV-like TJbd14-1	KP742986	China	28	FJY04	KP860910	China
7	CH-1a	AY032626	China	29	FJYR	KT804696	China
8	CH-1R	EU807840	China	30	FJM4	KY412888	China
9	HB-1(sh)/2002	AY150312	China	31	JX143	EU708726	China
10	HB-2(sh)/2002	AY262352	China	32	HLJA1	KT351739	China
11	VR-2332	U87392	China	33	NT1	KP179402	China
12	NT1	KP179402	China	34	FJZH	KP998478	China
13	PA8	AF176348	Canada	35	FJSD	KP998474	China
14	BJ-4	AF331831	China	36	1105-GD-GL	KR612137	China
15	RespPRRS MLV	AF066183	U.S.A	37	110102-GD-ST	KR018789	China
16	GD-KP	KU978619	China	38	YJ1-10	KC282627	China
17	GM2	JN662424	China	39	140116-GD-YWC	KR018799	China
18	FJFS	KP998476	China	40	140520-GD-SXB	KR018784	China
19	QYYZ	JQ308798	China	41	GDsg	KX621003	China
20	NADC30	JN654459	U.S.A	42	GXBS06-2012	KC617956	China
21	FJY04	KP860910	China	43	LV	M96262	Netherland
22	CHsx1401	KP861625	China	44	MLV TJM F-92		China

TABLE 1 | Representative PRRSV strains used in this study.

using ELISA kit (IDEXX Laboratories Inc., Westbrook, ME, USA). Viral load in the sera of each group was detected by an IFA-microtitration infectivity assay as previously described (29). All animals were euthanized at 14 dpc for necropsy. In addition, lung tissues of pigs were collected at necropsy and fixed in 10% neutral-buffered formalin and routinely processed for histological examination. The procedures of animal handling and experimentation performed in this study were approved by the Longyan University Animal Ethics Committee (Permit number: permit no.LY20210010X).

Data Analysis

Statistical analysis in this study was performed using a one- or two-way ANOVA analysis of variance in GraphPad Prism software (version 6.0), and the results were considered statistically significant when p < 0.05.

RESULTS

Complete Genome Sequence Analysis of PRRSV

Four strains of PRRSV were isolated using MARC-145^{CD163} cells and designated as PRRSV2/CN/SS0/2020 (Accession number: ON365556), PRRSV2/CN/SS1/2021 (Accession number: OL403974), PRRSV2/CN/L3/2021 (Accession number: OL416130), and PRRSV2/CN/L4/2020 (Accession number: OL422822). Typical PRRSV CPE characterized by cell fusion and shedding was observed in MARC-145CD¹⁶³

cells (**Supplementary Figure 1**). The genomes of the four isolates were 14,962–15,023 nt in length, excluding the poly (A) tails at the 3' end. Comparative analyses of genome sequences showed that the four isolates shared 93.2–98.1% homology and had a 83.7–86.8% identity with VR2332-like PRRSVs (VR-2332, RespPRRSV MLV, and BJ-4), 86.1–91.5% with JXA1-like PRRSVs (JXA1, HuN4, and TJd14-1), 81.9–86.6% with NADC30-like PRRSVs (NADC30, FJZ03, and Chsx1401), 82.9–86.5% with QYYZ-like PRRSVs (QYYZ, GM2, and FJFS), and only 59.2–59.8% with LV (**Supplementary Table 2**).

To evaluate the genomic characteristics of the four PRRSV isolates, each region of the genomes of the four strains was further compared with four viruses from different lineages, including NADC30-like strains, QYYZ-like strains, VR2332-like strains (VR-2332 and BJ-4), JXA1-like strains, and the LV (the prototype of type 1 PRRSV) strain (Table 2). The 5'-UTR of the four PRRSV isolates was 188-191 nt long and they had an identity of 87.3-91.5% with NADC30-like strains, 93.7-95.7% with QYYZ-like strains, 89.4-91.0% with VR2332-like strains, 97.4-98.4% with JXA1-like strains, and 61.5-62.2% with LV. The 3'-UTR of the four PRRSVs was found to be ${\sim}145-$ 154 nt long, excluding the poly (A) tail, and their sequence was 86.1-89.9% homologous with that of the NADC30-like strains, 89.4-92.1% with that of the QYYZ-like strains, 90.7-91.4% with that of the VR2332-like strains, 85.3-88.7% with that of the JXA1-like strains, and 74.3-75.2% with that of LV (Table 2).

TABLE 2 | Sequence distance of four isolates in this study with reference strains.

	VR2332	BJ-4	JXA1	HuN4	TJbd14-1	NADC30	CHsx1401	FJZ03	QYYZ	FJFS	GM2	LV
			% identity toPRI	RSV2/CN/SS1/2	021 /% identity	toPRRSV2/CN/L3	/2021/% identity t	o PRRSV2/CN/	(L4/2020/ PRRS)	V2/CN/SS0/2020)	
Nucleotides												
5' UTR	89.4/91.0/	89.4/91.0/	97.4/98.4/	97.4/98.4/	97.4/97.9/	89.9/91.5/	87.3/	88.9/90.4/	93.7/94.1/	95.2/94.1/	93.7/94.1/	62.0/62.0/
	90.4/90.5	90.4/90.5	97.9/98.4	97.9/98.4	97.9/98.4	91.0/91.0	88.8/88.3/88.4	89.9/89.9	94.7/94.7	95.7/95.2	94.7/94.7	61.5/61.7
ORF1a	53.2/82.7/	83.1/82.4/	89.6/84.7/	89.6/84.7/	89.6/84.9/	83.2/	82.1/85.1/	82.1/85.9/	81.2/80.0/	81.9/80.8/	80.9/79.8/	55.1/55.1/
	82.5/84.7	82.3/84.5	84.6/92.2	84.6/92.3	84.9/92.4	86.6/86.7/82.5	85.2/81.5	86.0/81.8	79.9/82.4	80.8/83.3	79.7/82.0	55.1/55.1
ORF1b	88.4/88.4/	88.5/88.5/	92.9/93.0/	92.8/92.9/	92.7/92.7/	86.3/86.3/	85.7/85.7/	85.9/85.9/	88.1/88.2/	87.6/87.7/	83.3/83.3/	63.2/63.2/
	88.5/88.5	88.5/88.6	93.2/93.1	93.1/93.1	93.0/93.0	86.4/86.4	85.8/85.8	86.0/86.0	88.4/88.2	87.7/87.8	83.4/88.3	63.2/63.1
ORF2-7	87.8/88.0/	87.6/87.8/	86.6/86.6/	86.9/86.9/	86.7/86.7/	85.7/85.4/	85.4/85.1/	85.2/84.9/	89.6/89.5/	90.0/89.9/	89.2/89.1/	65.2/65.2/
	88.8/88.3	88.6/88.1	87.3/87.1	87.5/87.4	87.4/87.2	86.4/85.6	86.1/85.3	85.6/85.1	90.1/90.0	90.7/90.3	89.7/89.6	65.3/65.2
3' UTR	90.7/90.7/	90.7/90.7/	87.3/85.3/	87.3/85.3/	87.3/85.3/	88.7/87.4/	87.4/86.1/	89.2/86.5/	90.7/92.1/	89.4/90.7/	89.4/90.7/	75.2/75.2/
	91.4/92.7	91.4/92.7	86.0/88.7	86.0/88.7	86.0/88.7	89.4/89.4	88.1/88.1	86.5/89.9	90.7/92.1	89.4/90.7	89.4/90.7	74.3/74.3
aa												
NSP1a	95.2/96.4/	95.2/96.4/	94.6/95.8/	94.6/95.8/	94.6/95.8/	95.2/96.4/	92.8/94.8/	92.8/93.4/	96.4/97.1/	92.8/93.4/	96.4/97.0/	65.1/65.1/
	95.8/97.0	95.8/97.0	95.2/97.6	95.2/97.6	95.2/97.6	95.8/95.8	93.4/95.8	92.8/94.0	96.4/97.6	92.8/95.2	96.4/83.2	64.5/65.7
NSP1β	81.6/82.5/	81.1/82.0/	93.5/94.0/	94.0/94.5/	93.1/93.5/	74.2/74.2/	72.4/72.4/	74.2/73.7/	82.5/83.4/	88.9/89.4/	82.9/83.4/	41.3/41.8/
	82.5/82.5	82.0/82.0	94.0/94.5	94.5/94.9	93.5/94.0	75.6/74.7	73.7/72.8	75.1/74.2	83.4/83.4	89.4/89.9	83.4/83.9	41.8/41.8
NSP2	71.0/69.4/	70.4/68.9/	85.3/68.2/	85.2/67.6/	86.9/65.6/	70.6/82.9/	68.7/80.1/	70.1/82.1/	69.0/63.8/	70.6/66.5/	68.4/63.8/	28.9/32.0/
	69.2/74.1	68.7/73.5	67.8/91.6	67.4/91.6	65.5/93.8	83.6/68.7	80.4/67.3	82.9/68.0	63.4/72.0	66.7/74.2	63.4/71.4	32.2/27.9
NSP3	91.5/91.7/	91.5/91.7/	92.4/91.3/	92.6/91.5/	92.6/91.7/	90.1/90.6/	93.9/96.0/	94.4/95.1/	82.2/82.7/	82.2/82.7/	82.2/82.7/	58.2/58.2/
	91.5/92.8	91.5/92.8	91.5/94.4	91.7/94.4	91.9/95.1	90.4/89.7	95.3/92.4	94.4/93.3	82.4/88.1	82.4/88.1	82.4/88.1	58.0/58.7
NSP4	94.6/94.6/	94.6/94.6/	96.6/96.6/	96.6/96.6/	96.1/96.1/	96.1/96.1/	93.1/93.1/	92.6/92.6/	93.1/93.1/	92.6/92.6/	93.6/93.6/	62.1/62.1/
	94.6/94.6	94.6/94.6	96.6/96.6	96.6/96.6	96.1/96.1	96.1/96.1	93.1/93.1	92.6/92.6	93.1/93.1	92.6/92.6	93.6/93.6	62.1/62.1
NSP5	88.8/88.2/	89.4/88.8/	91.2/91.8/	91.2/91.8/	91.2/91.8/	91.2/91.8/	88.8/89.4/	90.6/90.6/	88.2/88.2/	87.6/87.6/	87.6/87.6/	71.2/71.8/
	88.8/88.8	89.4/89.4	91.8/91.2	91.8/91.2	91.8/91.2	91.8/91.2	90.0/88.8	91.2/90.6	88.8/88.2	88.2/87.6	88.2/87.6	72.4/71.2
NSP6	87.5/87.5/	87.5/87.5/	93.8/93.8/	93.8/93.8/	93.8/93.8/	87.5/87.5/	81.2/81.2	87.5/87.5/	93.8/93.8/	93.8/93.8/	93.8/93.8/	75.0/75.0/
	87.5/87.5	87.5/87.5	93.8/93.8	93.8/93.8	93.8/93.8	87.5/87.5	/81.2/81.2	87.5/87.5	93.8/93.8	93.8/93.8	93.8/93.8	75.0/75.0
NSP7	88.0/87.3/	86.9/86.9/	92.3/93.1/	92.3/93.1/	92.3/93.1/	84.2/84.6/	83.0/83.4/	83.4/83.8/	88.8/89.6/	89.2/90.0/	88.0/88.0/	47.8/48.2/
	87.3/88.4	86.1/87.3	92.3/92.7	92.3/92.7	92.3/92.7	83.8/84.6	82.6/83.4	83.0/83.8	88.8/89.2	89.2/89.6	87.3/88.4	47.8/48.2
NSP8	95.6/97.8/	95.6/97.8/	95.6/97.8/	95.6/97.8/	95.6/97.8/	91.1/93.3/	88.9/91.1/	91.1/93.3/	95.6/97.8/	91.1/93.3/	95.6/97.8/	65.9/68.2/
	97.8/95.6	97.8/95.6	97.8/95.6	97.8/95.6	97.8/95.6	93.3/91.1	91.1/88.9	93.3/91.1	97.8/95.6	93.3/91.1	97.8/95.6	68.2/65.9
NSP9	96.9/97.2/	96.6/96.9/	98.1/98.4/	98.0/98.3/	98.1/98.4/	96.6/96.9/	95.6/95.9/	96.0/96.3/	96.4/96.7/	95.2/95.2/	96.4/96.7/	74.8/74.6/
	97.2/97.0	96.9/96.7	98.4/98.3	98.3/98.1	98.4/98.3	96.9/96.7	95.9/95.8	96.3/96.1	96.7/96.6	95.3	96.6	74.6/74.6
NSP10	95.5/95.5/	95.5/95.5/	98.2/98.2/	98.9/98.9/	98.0/98.0/	95.0/95.0/	94.8/94.8/	94.6/94.6/	97.3/97.3/	93.7/93.7/	95.7/95.7/	64.9/64.9/
	95.5/95.5	95.5/95.5	98.2/98.2	98.9/98.9	98.0/98.0	95.0/95.0	94.8/94.8	94.6/94.6	97.3/97.3	93.7/93.7	95.7/95.7	64.9/64.9
NSP11	92.8/92.8/	93.7/93.7/	96.9/96.9/	96.9/96.9/	96.9/96.9/	95.5/95.5/	93.3/93.3/	94.2/94.2/	93.3/93.3/	92.8/92.8/	93.7/93.7/	76.6/76.6/
	92.8/92.8	93.7/93.7	96.9/96.9	96.9/96.9	96.9/96.9	95.5/95.5	93.3/93.3	94.2/94.2	93.3/93.3	92.8/92.8	93.7/93.7	76.6/76.6
NSP12	92.2/91.5/	92.2/91.5/	95.4/94.8/	95.4/94.8/	95.4/94.8/	92.2/91.5/	91.5/90.8/	93.5/92.8/	92.8/92.2/	93.5/94.1/	93.5/92.8/	46.3/46.3/
	92.2/92.2	92.2/92.2	95.4/95.4	95.4/95.4	95.4/95.4	92.2/92.2	91.5/91.5	93.5/93.5	92.8/92.8	93.5/93.5	93.5/93.5	46.3/46.3
ORF2a/GP2	91.0/90.2/	90.2/89.5/	87.9/87.9/	87.5/87.5/	88.3/88.3/	89.5/87.5/	91.8/89.8/	88.7/87.5/	93.0/93.0/	89.5/89.5/	92.6/92.6/	61.4/61.8/
	91.0/91.4	90.2/90.6	88.7/88.3	88.3/87.9	89.1/88.7	88.3/88.7	90.6/91.0	87.5/87.9	93.8/93.4	90.2/89.8	93.4/93.0	62.2/61.8

(Continued)

	VR2332	BJ-4	1XA1	HuN4	TJbd14-1	NADC30	CHsx1401	FJZ03	QYYZ	FJFS	GM2	L
			% identity toPRF	% identity toPRRSV2/CN/SS1/2021 /% identity toPRRSV2/CN/L3/2021/% identity to PRRSV2/CN/L4/2020/ PRRSV2/CN/SS0/2020	021 /% identity to	PRRSV2/CN/L3	/2021/% identity	to PRRSV2/CN/	L4/2020/ PRRSV	/2/CN/SS0/2020		
DRF2b/E	91.8/93.2/	90.4/91.8/	91.8/90.4/	91.9/90.4/	91.8/90.4/	91.8/90.4/	89.0/87.7/	91.8/90.4/	94.5/93.2/	82.2/80.8/	94.5/93.2/	71.8/71.4/
	93.2/91.8	91.8/90.4	90.4/91.8	90.4/91.9	90.4/91.8	90.4/91.8	87.7/89.0	90.4/91.8	93.2/94.5	80.8/82.2	93.2/94.5	71.4/71.8
DRF3/GP3	86.6/87.4/	87.0/87.8/	84.6/85.0/	85.0/85.4/	84.6/85.0/	84.3/84.3/	84.6/84.6/	81.9/82.3/	88.2/88.2/	90.2/90.2/	87.4/87.0/	56.5/57.3/
	86.6/87.0	87.0/87.4	84.3/85.0	84.6/85.4	84.3/85.0	83.5/83.5	83.9/83.9	81.1/81.5	87.4/87.8	89.4/89.8	86.6/87.4	56.1/56.5
DRF4/GP4	89.3/89.9/	89.3/89.9/	87.1/87.6/	89.3/89.9/	89.3/89.9/	87.1/87.6/	86.0/86.5/	86.0/86.5/	87.6/88.2/	90.4/90.4/	87.1/87.6/	69.7/70.2/
	90.4/89.3	90.4/89.3	88.2/87.1	90.4/89.3	90.4/89.3	88.2/87.1	87.1/86.0	87.1/86.0	88.8/87.6	91.0/90.4	88.2/87.1	69.7/69.7
DRF5/GP5	81.0/81.5/	80.5/81.0/	82.5/83.1/	82.5/83.0/	82.5/83.0/	84.0/84.5/	83.5/83.5/	82.5/82.5/	91.5/92.0/	91.0/91.5/	90.0/90.5/	58.2/57.1/
	81.0/82.5	80.5/82.0	81.5/83.5	81.5/83.5	81.5/83.5	83.0/85.0	84.0/84.5	82.0/83.5	92.0/93.0	91.5/92.5	90.5/91.5	57.1/58.7
DRF5a	78.3/78.3/	78.3/78.3/	71.7/71.7/	71.7/71.7/	71.7/71.7/	76.1/76.1/	76.1/76.1/	78.3/78.3/	89.1/89.1/	89.1/89.1/	91.3/91.3/	46.5/46.5/
	78.3/78.3	78.3/78.3	71.7/71.7	71.7/71.7	71.7/71.7	76.1/76.1	76.1/76.1	78.3/78.3	89.1/89.1	89.1/89.1	91.3/91.3	46.5/46.5
DRF6/M	94.3/94.3/	94.3/94.3/	93.1/93.1/	93.1/93.1/	93.1/93.1/	93.1/93.1/	93.1/93.1/	93.7/93.7/	95.4/95.4/	96.0/96.0/	95.4/95.4/	78.0/78.0/
	94.8/94.3	94.8/94.3	94.3/93.1	94.3/93.1	94.3/93.1	93.7/93.1	94.8/93.1	94.3/93.7	97.1/95.4	97.1/96.0	96.6/95.4	78.0/78.0
DRF7/N	92.7/91.1/	92.7/91.1/	92.7/91.1/	92.7/91.1/	91.9/90.2/	89.4/88.6/	84.6/83.7/	88.6/87.8/	90.2/88.6/	90.3/88.6/	86.2/84.6/	62.0/60.8/
	91.1/91.9	91.1/91.9	91.1/91.9	91.1/91.9	90.2/91.1	92.7/90.2	87.8/85.4	91.9/89.4	91.7/92.7	93.5/90.2	87.8/88.6	63.3/61.7

ORF1a and ORF1b encode the non-structural proteins (Nsp) of PRRSV. A nucleotide sequence comparison of ORF1 showed that in the four strains, ORF1b was relatively conserved as compared to ORF1a. Of all the Nsp sequences, the most variable ones were from Nsp1 β and Nsp2 within ORF1a, which had 72.4–94.9% and 63.4–86.9% amino acid identity with the reference

Becombinant PBBSVs in Pig Farm

Open reading frames 2a to 7 encode the PRRSV structural proteins. Nucleotide sequence comparison of this region showed that the four strains shared 95.2–99.1% nucleotide identity, 84.9–86.4% identity with NADC30-like strains, 89.1–90.7% identity with QYYZ-like strains, 87.6–88.8% identity with VR2332-like strains, and 86.6–87.5% identity with JXA1-like strains. In contrast, these ORF regions only shared 65.2–65.3% identity with LV.

Phylogenetic Analysis of PRRSV

strains, respectively (Table 2).

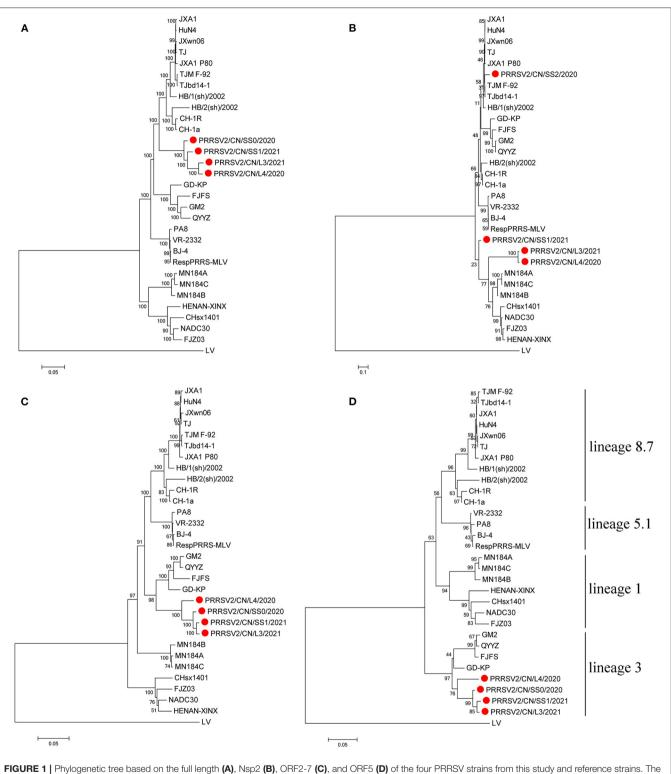
Four respective phylogenetic trees were constructed based on the full-length genome sequences, Nsp2, ORF2-7, and ORF5 nucleotide sequences of the four PRRSV isolates and 27 representative strains of type 2 PRRSV.

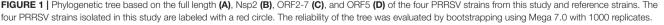
Interestingly, the tree based on the full-length genome sequences showed that the four PRRSVs formed a separate branch that was in the middle of lineages 3 and 8.7, which are represented by QYYZ and JXA1, respectively (**Figure 1A**). The tree based on the ORF2-7 or ORF5 sequences indicates that the four strains were grouped in lineage 3, together with the QYYZ-like strains (**Figures 1C,D**). The tree constructed based on Nsp2 indicates that PRRSV2/CN/L3/2021 and PRRSV2/CN/L4/2020 were clustered into lineage 1, together with the NADC30-like strains, and PRRSV2/CN/SS0/2020 was clustered into lineage 8.7, together with the JXA1-like strains; however, PRRSV2/CN/SS1/2021 was in a separate branch (**Figure 1B**).

Amino Acid Analysis of NSP2 and ORF5

The Nsp2-coding region is recognized as one of the most variable proteins with different deletions and insertions. Therefore, Nsp2 is often used to analyze the genetic variations and molecular epidemiology of PRRSV. As shown in Figure 2, two isolates, namely PRRSV2/CN/L3/2021 and PRRSV2/CN/L4/2020, had a unique discontinuous deletion of 131-aa in the Nsp2coding region, which was identical to that of the NADC30 and NADC30-like strains. Meanwhile, PRRSV2/CN/L4/2020 had an additional 1-aa deletion at the 15th aa. Interestingly, both PRRSV2/CN/L3/2021 and PRRSV2/CN/L4/2020 had two additional 2-aa insertions at amino acid positions 224-225 (Figure 2A). Notably, PRRSV2/CN/SS0/2020 and PRRSV2/CN/SS1/2021 had characteristic 150-aa deletions (aa481+aa537-566+aa628-747) that were identical to those of the live attenuated virus vaccine strain TJM-F92 (derived from the HP-PRRSV TJ) (30) and TJbd14-1 (13), which is an MLV-like strain that evolved from the HP-PRRSV vaccine virus TJM-F92 (Figure 2B). Notably, comparative sequence analysis showed that PRRSV2/CN/SS0/2020 and PRRSV2/CN/SS1/2021 exhibited the highest nucleotide similarity (89.5-95.3%) and amino acid similarity (87.0-94.0%) with TJbd14-1 and TJM-F92.

TABLE 2 | Continuec





The GP5 protein encoded by ORF5 is the most variable structural protein of the virus. At least six antigenic regions (ARs)

were reported within GP5 (AR1-15, AR27-35, AR37-51, AR149-156, AR166-181, and AR192-200) (31, 32). Three ARs (AR27-35,

	120	130	140	150	160	170	180	190	200	210	220	2
VR2332	VLKLEGEHWTV	1										
BJ-4												
RespPRRS MLV		T										
VADC30		.s.T		ES.	.s	WK.	v	NFG	GTPPV.		E.SC	.E <mark></mark> .
JZ03		.S.T		ESP	.s	WK.		SFG	GTPPV.	L	R.E.SC	.Е <mark></mark> .
CHsx1401						WR.						
PRRSV2-CN-L3-2021						WN.						
PRRSV2-CN-L4-2020	240		I 50 26			WN. 280 2						.K <mark>IK</mark> . 340
				VIDCAUNTE		RPPRVIDTFFD	I DOWN DOWER		NOCDALVDU	I DDNG		
VR2332 BJ-4												
RespPRRS MLV												
NADC30						S.LS						
FJZ03	LL.S	A.P.	RS	2VS		S.LS	GV	.V.AAELI	н.р.т.	.A.R		
CHsx1401	LL.S	A.P.	RG	2VS		S.LS	GV	.A.AAPI	R.H.P.T.	.A.R		
PRRSV2-CN-L3-2021						S.LS						
PRRSV2-CN-L4-2020	LL.S	A.P.	RS	QV		S.LS	IGV	A.AA.V.FI.	CSH.PIT.	EA.G		
	350	360	370	380	390	400	410	420	430	440	450	
VR2332		1	1			1	1		1		1	
BJ-4	DEVRHRERLIT	AVLSKLEKV	VREEIGLMPTI	SPGPRPTLPR	STDETKDÖW	EEDLLKLANAQ	TTSDMMAWAV	EQVDLKTWVF	(NIPRWIPPP	PPPRVQPRKI	TKPVKSLPERK	PVPAP.
RespPRRS MLV		N			• • • • • • • • • • •	· · · · · · · · · · · · · ·						
NADC30												
FJZ03											AES.RNR	
CHsx1401												
PRRSV2-CN-L3-2021											AESANR	
PRRSV2-CN-L4-2020										-s.vs.s#	AESANR	.L
	470	0 41	80 49	30 5	00 5	510 5	20 5	30 5	40	550	560	570
			-		-	1	1	1	1	1	1	
VR2332	KVGSDCGSPVS											
BJ-4												
RespPRRS MLV NADC30												
FJZ03												
CHsx1401				15.VLVA	K.N.						JMDL.VGILAC	· · D · L ·
			G C I	AV2 IT 2VA	P. N							DGT
							v.v	.RLKSS	S.IT.T	S.CGLEC		
PRRSV2-CN-L3-2021 PRRSV2-CN-L4-2020	R.R.V.LA	FPG.	S-GG.LH	HF.ALS.A	R R		V.V V.V	.RLKSS .KPQQKPS .KQQKPS	3.IT.T 3STTLT 3STTST	S.CGLEC	GMNL.VGTLAC GANM.VRTLAC GVNM.VRTLVC	.D.L.
PRRSV2-CN-L4-2020 VR2332	R.R.V.LA R.R.V.LA GSDCGSPVSL	FPG. FPG. 0 4 GGDVSNSWE	S-GG.LH S-GG.LH 80 4 DLAVSSPFDL	HF.ALS.A HF.ALS.A 90 5 PTPPEPATPS	R R 00 SELVIVSSP	510 5 QCIFRPATPLS	V.V V.V 20 5 EPAPIPAPRO	.RLKSS .KPQQKPS .KQQKPS	3.IT.T SSTTLT SSTTST 540 SEPIPVPAPE	S.CGLEC GLDC GLDC 550 RRKFQQVKRL	SMNL.VGTLAC SANM.VRTLAC GVNM.VRTLVC 560 SSAAAIPPYQN	570 .D.L.
PRRSV2-CN-L4-2020	R.R.V.LA R.R.V.LA 47/ GSDCGSPVSL	FPG. FPG. 0 4 GGDVSNSWE P	SDLAVSSPFDL	HF.ALS.A HF.ALS.A 90 5 PTPPEPATPS	R R 00 SELVIVSSP	510 5	V.V V.V 20 5 EPAPIPAPRO	.RLKSS .KPQQKPS .KQQKPS	S.IT.T SSTTLT SSTTST 540 SEPIPVPAPP	S.CGLEC GLDC GLDC 550 RRKFQQVKRL	SMNL.VGTLAC SANM.VRTLAC GVNM.VRTLVC 560 SSAAAIPPYQN	.D.L. .D.L. 570 NEPLDI
PRRSV2-CN-L4-2020 VR2332 RespPRRS MLV	R.R.V.LA R.R.V.LA 47 GSDCGSPVSL	FPG. FPG. 0 4 GGDVSNSWE P P	SDLAVSSPFDL	HF.ALS.A HF.ALS.A 90 5 PTPPEPATPS	R	510 5 QCIFRPATPLS	V.V V.V 20 5 EPAPIPAPRO	.RLKSS .KPQQKPS .KQQKPS	3.IT.T 3STTLT 3STTST 540 5EPIPVPAPF	S.CGLEC GLDC GLDC 550 RRKFQQVKRL	SMNL.VGTLAC SANM.VRTLAC GVNM.VRTLVC 560 SSAAAIPPYQN	.D.L. .D.L. 570 NEPLDI
PRRSV2-CN-L4-2020 VR2332 RespPRRS MLV BJ-4	R.R.V.LA R.R.V.LA 47/ GSDCGSPVSL RLM	FPG. FPG. 0 4 GGDVSNSWE P P P	S-GG.LE S-GG.LE 80 4 DLAVSSPFDL CLAVSSPFDL	HF.ALS.A HF.ALS.A 90 5 PTPPEPATPS L	R R 00 SELVIVSSP	510 5 QCIFRPATPLS	V.V V.V 20 5 V.V 20 5 	.RLKSS .KPQQKPS .KQQKPS 530 5 .TVSRPVTPLS TTTL	3.IT.T 3STTLT 3STTST 540 5EPIPVPAPF	S.CGLEC GLDC GLDC 550 RRKFQQVKRL	SMNL.VGTLAC SANM.VRTLAC GVNM.VRTLVC 560 SSAAAIPPYQN	570 570
PRRSV2-CN-L4-2020 VR2332 RespPRRS MLV BJ-4 TJbd14-1. TJbd14-1.	R.R.V.LA R.R.V.LA GSDCGSPVSL 	0 4 GGDVSNSWE P P P P P	S-GG.LH S-GG.LH 80 4 DLAVSSPFDL SDLAVSSPFDL S-T.GGLLNF E-T.GGLLNF	HF.ALS.A HF.ALS.A 90 5 PTPPEPATPS L S.M.M	R R SELVIVSSP P.L.PAS P.L.PAS	510 5 QCIFRPATPLS	V.V V.V 20 5 	.RLKSS .KPQQKPS .KQQKPS 530 5 STVSRPVTPLS RTTTL RTTTL	3.IT.T 3STTLT 3STTST 540 5EPIPVPAPF	S.CGLEC GLDC GLDC 550 RRKFQQVKRL	SMNL.VGTLAC SANM.VRTLAC SVNM.VRTLVC 560 SSAAAIPPYQN SSAAAIPPYQN H.I H.I	570 570 1EPLDI
PRRSV2-CN-L4-2020 VR2332 RespPRRS MLV BJ-4 TJbd14-1. TJM-F92 PRRSV2-CN-SS0-2020	R.R.V.LA R.R.V.LA 47 GSDCGSPVSL RLM RLM	0 4 GGDVSNSWE P P P .DN.P.GS. .DN.P.GS.	S-GG.LH S-GG.LH 80 41 DLAVSSPFDL E-T.GGLLNF E-T.GGLLNF E-T.GGLLNF	HF.ALS.A HF.ALS.A 90 5 PTPPEPATPS 	R R SELVIVSSP P.L.PAS: P.L.PAS: P.L.PAS:	510 5 OCIFRPATPLS RRVPKLM RRVPKLM RRVPKLMT.	V.V V.V 20 5 EPAPIPAPRC GSVF GSVF GSVF	.RLKSS .KPQQKPS .KQQKPS 530 5 5TVSRPVTPLS 	3.IT.T 3STTLT 3STTST 540 5EPIPVPAPF	S.CGLEC GLDC GLDC 550 RRKFQQVKRL	SMNL.VGTLAC SANM.VRTLAC SVNM.VRTLVC 560 SSAAAIPPYQN SSAAAIPPYQN H.I H.I	570 570 1EPLDI
PRRSV2-CN-L4-2020 VR2332 RespPRRS MLV BJ-4 TJbd14-1. TJM-F92 PRRSV2-CN-SS0-2020	R.R.V.LA R.R.V.LA 47 GSDCGSPVSL RLM RLM	0 4 GGDVSNSWE P P P .DN.P.GS. .DN.P.GS.	S-GG.LH S-GG.LH 80 41 DLAVSSPFDL E-T.GGLLNF E-T.GGLLNF E-T.GGLLNF	HF.ALS.A HF.ALS.A 90 5 PTPPEPATPS 	R R SELVIVSSP P.L.PAS: P.L.PAS: P.L.PAS:	510 5 OCIFRPATPLS RRVPKLM RRVPKLM RRVPKLMT.	V.V V.V 20 5 EPAPIPAPRC GSVF GSVF GSVF	.RLKSS .KPQQKPS .KQQKPS 530 5 5TVSRPVTPLS 	3.IT.T 3STTLT 3STTST 540 5EPIPVPAPF	S.CGLEC GLDC GLDC 550 RRKFQQVKRL	SMNL.VGTLAC SANM.VRTLAC SVNM.VRTLVC 560 SSAAAIPPYQN SSAAAIPPYQN H.I H.I	570 570 1EPLDL
PRRSV2-CN-L4-2020 WR2332 RespPRRS MLV BJ-4 TJbd14-1. IJM-F92 PRRSV2-CN-SS0-2020 PRRSV2-CN-SS1-2021	R.R.V.LA R.R.V.LA 47 GSDCGSPVSL 	0 4 GGDVSNSWE P .DN.P.GS. .DN.P.GS. .DN.PAGS. .DN.PAGS. .590	Souther Section Sectio	HF.ALS.A HF.ALS.A 90 5 PTPPEPATPS L S.M.M S.M.M S.M.M S.M.M S.M.M	R SELVIVSSP P.L.PAS P.L.PAS P.L.PAS P.L.PAS P.L.PAS P.L.PAS	510 5 QCIFRPATPLS RRVPKLM RRVPKLMT. RRVPKLMT.		.RLKSS .KPQQKPS .KQQKPS 530 5 5TVSRPVTPL: 	5.1T.T SSTTLT 540 SEPIPVPAPF	S.CGLEC GLDC 550 RRKFQQVKRL: 670	SANL.VGTLAC SANM.VRTLAC SVNM.VRTLVC SSAAAIPPYON H.C. H.C. H.C. H.C. SSAAAIPPYON H.C. SSAAAIPPYON H.C. SSAAAIPPYON H.C. SSAAAIPPYON H.C. SSAAAIPPYON H.C. SSAAAIPPYON SSAAAIPPYON H.C. SSAAAIPPYON SSAAAIPPYON H.C. SSAAAIPPYON	570 570 NEPLDI
PRRSV2-CN-L4-2020 VR2332 RespPRS MLV BJ-4 TJbd14-1. TJM-F92 PRRSV2-CN-SS0-2020 PRRSV2-CN-SS1-2021 VR2332	R.R.V.LA R.R.V.LA 47 GSDCGSPVSL 	0 4 GGDVSNSWE P .DN.P.GS. .DN.P.GS. .DN.PAGS. .DN.PAGS. 590 PAPPQSGGV	Solution Sol	HF.ALS.A HF.ALS.A 90 5 PTPPEPATPS L S.M.M S.M.M S.M.M 610 TLSEISDMSG	R R SELVIVSSP P.L.PAS P.L.PAS P.L.PAS P.L.PAS P.L.PAS P.L.PAS P.L.PAS P.L.PAS P.L.PAS P.L.PAS P.L.PAS	510 5 QCIFRPATPLS RRVPKLM RRVPKLMT. RRVPKLM.T. 630		.RLKSS .KPQQKPS .KQQKPS 530 5 STVSRPVTPL: 	S.IT.T. SSTTLT SSTTST 540 SEPIPVPAPF 660 QEVKETCLSV	S.CGLEC GLDC 550 78KFQQVKRL 670 70 70	SMNL.VGTLAC SANM.VRTLAC SVNM.VRTLVC 560 SSAAAIPPYQN H.T H.T H.G 680 LDDPATQEWLS	570 570 NEPLDI
PRRSV2-CN-L4-2020 VR2332 RespPRRS MLV BJ-4 TJDd14-1. TJM-F92 PRRSV2-CN-SS0-2020 PRRSV2-CN-SS1-2021 VR2332 RespPRRS MLV	R.R.V.LA R.R.V.LA 47 GSDCGSPVSL RLM RLM RLM RLM S80 SSQTEHEASP Y.	0 4 GGDVSNSWE P .DN.P.GS. .DN.P.GS. .DN.PAGS. .DN.PAGS. .DN.PAGS.	S_GG_LH 80 41 DLAVSSPFDL 	HF.ALS.A HF.ALS.A 90 5 PTPPEPATPS 	R	510 5 QCIFRPATPLS RRVPKLM RRVPKLMT. RRVPKLM.T. 630 SSSLSSVRITR	20 5 EPPAPIPAPRO GS.VF GS.VF GS.VF GS.VF GS.VF 640 PPKYSAQAIII	.RLKSS .K. PQQKPS .K. QQKPS 530 5 STVSRPVTPL: 	S.IT.T. SSTTLT SSTTST 540 SEPIPVPAPF 660 DEVKETCLSV	S.CGLEC GLDC 550 RRKFQQVKRL: 670 VMREACDATK	SANL.VGTLAC SANM.VRTLAC SVNM.VRTLVC 560 SSAAAIPPYQN H.C. H.C. H.C. 680 LDDPATQEWLS	570 570 NEPLDI
PRRSV2-CN-L4-2020 VR2332 RespPRRS MLV BJ-4 TJbd14-1. TJM-F92 PRRSV2-CN-SS0-2020 PRRSV2-CN-SS1-2021 VR2332 RespPRRS MLV BJ-4	R.R.V.LA R.R.V.LA 47 GSDCGSPVSL RLM RLM RLM RLM S80 SSQTEHEASP Y Y	0 4 GGDVSNSWE 		HF.ALS.A HF.ALS.A 90 5 PTPPEPATPS L. S.M.M S.M.M 610 TLSEISDMSG 	R R SELVIVSSP P.L.PAS P.L.PAS P.L.PAS 620 NIKPASVSS DTNP	510 5 QCIFRPATPLS RRVPKLMRRVPKLMT. RRVPKLMT. 630 SSSLSSVRITP		.RLKSS .KPQQKPS .KQQKPS 530 5 5TVSRPVTPL5 	S.IT.T. SSTTLT. SSTTST 540 SEPIPVPAPF 660 QEVKETCLSV	S.CGLEC GLDC 550 7RKFQQVKRL 670 7MREACDATK	SMNL.VGTLAC SANM.VRTLAC SVNM.VRTLVC 560 SSAAAIPPYQN H.F H.F H.F H.F H.F K K K K K K K K K K K K K K K K K K K	570 570 NEPLDI
PRRSV2-CN-L4-2020 VR2332 RespPRRS MLV BJ-4 TJbd14-1. TJM-F92 PRRSV2-CN-SS0-2020 PRRSV2-CN-SS1-2021 VR2332 RespPRRS MLV BJ-4 TJbd14-1.	R.R.V.LA R.R.V.LA 47 GSDCGSPVSL RLM RLM RLM RLM S80 SSQTEHEASP Y. Y. Y.	0 4 GGDVSNSWE P P P DN.P.GS. DN.PAGS. DN.PAGS. 		HF.ALS.A HF.ALS.A 90 5 PTPPEPATPS L S.M.M S.M.M 610 TLSEISDMSG VILN VILN	R R SELVIVSSP P.L.PAS P.L.PAS 620 NIKPASVSS DTNP. DTNP. DTNP.	510 5 QCIFRPATPLS RRVPKLMRVPKLMT. RRVPKLMT. 630 SSSLSSVRITR		.RLKSS .KPQQKPS .KQQKPS 330 5 37VSRPVTPLS TTTL 2TTTL 650 DSGGPCSGHLQ	3.IT.T SSTTLT 540 560 660 2EVKETCLSV	S.CGLEC GLDC 550 RRKFQQVKRL 670 VMREACDATK	SMNL.VGTLAC SANM.VRTLAC SVNM.VRTLVC 560 SSAAAIPPYQN H.F H.F 680 LDDPATQEWLS	570 570 NEPLDI
PRRSV2-CN-L4-2020 VR2332 RespPRRS MLV BJ-4 TJDd14-1. TJM-F92 PRRSV2-CN-SS0-2020 PRRSV2-CN-SS1-2021 VR2332 RespPRRS MLV BJ-4 TJDd14-1. TJM-F92 PRRSV2-CN-SS0-2020	R.R.V.LA R.R.V.LA 47 GSDCGSPVSL RLM RLM RLM RLM RLM SSQTEHEASP Y. Y. Y. Y.	0 4 GGDVSNSWE P P 		HF.ALS.A HF.ALS.A 90 5 PTPPEPATPS L. S.M.M S.M.M 610 TLSEISDMSG ILN VILN VILN	R R	510 5 QCIFRPATPLS RRVPKLM RRVPKLMT. 630 SSSLSSVRITF		.RLKSS .KPQQKPS .KQQKPS 330 5 37VSRPVTPLS TTTL 2TTTL 650 DSGGPCSGHLQ	3.IT.T SSTTLT 540 560 660 2EVKETCLSV	S.CGLEC GLDC 550 RRKFQQVKRL 670 VMREACDATK	SMNL.VGTLAC SANM.VRTLAC SVNM.VRTLVC 560 SSAAAIPPYQN H.F H.F 680 LDDPATQEWLS	570 570 NEPLDI
PRRSV2-CN-L4-2020 VR2332 RespPRRS MLV BJ-4 TJDd14-1. TJM-F92 PRRSV2-CN-SS0-2020 PRRSV2-CN-SS1-2021 VR2332 RespPRRS MLV BJ-4 TJDd14-1. TJM-F92 PRRSV2-CN-SS0-2020	R.R.V.LA R.R.V.LA 47 GSDCGSPVSL RLM RLM RLM RLM S80 SSQTEHEASP Y. Y. Y.	0 4 GGDVSNSWE P P 		HF.ALS.A HF.ALS.A 90 5 PTPPEPATPS L. S.M.M S.M.M 610 TLSEISDMSG ILN VILN VILN	R R	510 5 QCIFRPATPLS RRVPKLM RRVPKLMT. 630 SSSLSSVRITF		.RLKSS .KPQQKPS .KQQKPS 330 5 37VSRPVTPLS TTTL 2TTTL 650 DSGGPCSGHLQ	3.IT.T SSTTLT 540 560 660 2EVKETCLSV	S.CGLEC GLDC 550 RRKFQQVKRL 670 VMREACDATK	SMNL.VGTLAC SANM.VRTLAC SVNM.VRTLVC 560 SSAAAIPPYQN H.F H.F 680 LDDPATQEWLS	570 570 NEPLDI
PRRSV2-CN-L4-2020 VR2332 RespPRRS MLV BJ-4 TJDd14-1. TJM-F92 PRRSV2-CN-SS0-2020 PRRSV2-CN-SS1-2021 VR2332 RespPRRS MLV BJ-4 TJDd14-1. TJM-F92 PRRSV2-CN-SS0-2020	R.R.V.LA R.R.V.LA 47 GSDCGSPVSL RLM RLM RLM RLM SSQTEHEASP Y Y. Y.	0 4 GGDVSNSWE P .DN.P.GS. .DN.P.GS. .DN.PAGS. .DN.PAGS. .DN.PAGS. .IN.PAGS. .DN.PAGS. .IN.PAGS. .DN.PAG	80 4 80 4	HF.ALS.A HF.ALS.A PTPPEPATPS L. S.M.M S.M.M 610 TLSEISDMSG VILN VILN VILN VILN	R R SELVIVSSP P.L.PAS P.L.PAS 620 NIKPASVSS DTNP DTNP DTNP DTNP	510 5 QCIFRPATPLS RRVPKLMRVPKLMT. RRVPKLMT. 630 SSSLSSVRITR		.RLKSS .KPQQKPS .KQQKPS 330 5 37VSRPVTPLS TTTL 2TTTL 650 DSGGPCSGHLQ	5.1T.T SSTTLT 540 560 660 2EVKETCLSV	S.CGLEC GLDC 550 RRKFQQVKRL 670 VMREACDATK	SMNL.VGTLAC SANM.VRTLAC SVNM.VRTLVC 560 SSAAAIPPYQN H.F H.F 680 LDDPATQEWLS	570 570 10000000000000000000000000000000
PRRSV2-CN-L4-2020 VR2332 RespPRSS MLV BJ-4 TJDd14-1. TJM-F92 PRRSV2-CN-SS0-2020 PRRSV2-CN-SS1-2021 VR2332 RespPRRS MLV BJ-4 TJDd14-1. TJM-F92 PRRSV2-CN-SS0-2020 PRRSV2-CN-SS1-2021	R.R.V.LA R.R.V.LA 47 GSDCGSPVSL RLM RLM RLM RLM SSQTEHEASP Y. Y. Y. Y. Y.	0 4 GGDVSNSWE P .DN.P.GS. .DN.P.GS. .DN.PAGS. .DN.PAGS. .DN.PAGS. .IN.PAGS. .DN.PA	80 4 80 4 80 4 80 4 80 4 80 5 80 5	HF.ALS.A HF.ALS.A PTPPEPATPS L .S.M.M .S.M.M 610 TLSEISDMSG VILN VILN VILN VILN 20 7	R R SELVIVSSP P.L.PAS P.L.PAS 620 NIKPASVSS DTNP DTNP DTNP 30	510 5 QCIFRPATPLS RRVPKLM RRVPKLMT. RRVPKLMT. 630 SSSLSSVRITR 630		.RLKSE .KPQQKPS .KQQKPS 530 5 5TVSRPVTPLS TTTL TTTL 650 DSGGPCSGHLQ 	3.IT.T SSTTLT 540 5640 660 2EVKETCLSV	S.CGLEC GLDC 550 550 670 VMREACDATK 780	SMNL.VGTLAC SANM.VRTLAC SVNM.VRTLVC 560 SSAAAIPPYQN H.F H.F 680 LDDPATQEWLS CDDPATQEWLS	570 570 9
PRRSV2-CN-L4-2020 VR2332 RespPRRS MLV BJ-4 TJbd14-1. TJM-F92 PRRSV2-CN-SS0-2020 PRRSV2-CN-SS1-2021 VR2332 RespPRRS MLV BJ-4 TJbd14-1. TJM-F92 PRRSV2-CN-SS0-2020 PRRSV2-CN-SS1-2021 VR2332	R.R.V.LA R.R.V.LA 47 GSDCGSPVSL RLM RLM RLM RLM SSQTEHEASP Y. Y. Y. Y. Y.	0 4 GGDVSNSWE 	80 41 	HF.ALS.A HF.ALS.A PTPPEPATPS L .S.M.M .S.M.M 610 TLSEISDMSG VILN VILN VILN VILN 20 7	R R SELVIVSSP P.L.PAS P.L.PAS 620 NIKPASVSS DTNP DTNP DTNP 30	510 5 QCIFRPATPLS RRVPKLMRVPKLMT. RRVPKLMT. 630 SSSLSSVRITR		.RLKSE .KPQQKPS .KQQKPS 530 5 5TVSRPVTPLS TTTL TTTL 650 DSGGPCSGHLQ 	3.IT.T SSTTLT 540 5640 660 2EVKETCLSV	S.CGLEC GLDC 550 550 670 VMREACDATK 780	SMNL.VGTLAC SANM.VRTLAC SVNM.VRTLVC 560 SSAAAIPPYQN H.F H.F 680 LDDPATQEWLS CDDPATQEWLS	570 570 9
PRRSV2-CN-L4-2020 VR2332 RespPRRS MLV BJ-4 TJbd14-1. TJM-F92 PRRSV2-CN-SS0-2020 PRRSV2-CN-SS1-2021 VR2332 RespPRRS MLV BJ-4 TJbd14-1. TJM-F92 PRRSV2-CN-SS0-2020 PRRSV2-CN-SS1-2021 VR2332 RespPRRS MLV	R.R.V.LA R.R.V.LA 47 GSDCGSPVSL RLM RLM RLM RLM SSQTEHEASP Y. Y. Y. Y. Y.	0 4 GGDVSNSWE P .DN.P.GS. .DN.P.GS. .DN.PAGS. .DN.PAGS. .DN.PAGS. .DN.PAGS. .T.S.NM.I LT.S.NM.I LT.S.NM.I LT.S.NM.I UT.S.NM.I 0 7 QAICTLDGR	80 4 DLAVSSPFDL E-T.GGLLNF E-T.GGLLNF E-T.GGLLNF E-T.GGLLNF 600 PGVEGHEAEE' L LEAG.QG' LEAG.QG' LQAG.QG' 10 7. LKFLPKMILE'	HF.ALS.A HF.ALS.A PTPPEPATPS 	R R SELVIVSSP P.L.PAS P.L.PAS 620 NIKPASVSS DTNP DTNP DTNP 30	510 5 QCIFRPATPLS RRVPKLM RRVPKLMT. RRVPKLMT. 630 SSSLSSVRITR 630		.RLKSE .KPQQKPS .KQQKPS 530 5 5TVSRPVTPLS TTTL TTTL 650 DSGGPCSGHLQ 	3.IT.T SSTTLT 540 5640 660 2EVKETCLSV	S.CGLEC GLDC 550 550 670 VMREACDATK 780	SMNL.VGTLAC SANM.VRTLAC SVNM.VRTLVC 560 SSAAAIPPYQN H.F H.F 680 LDDPATQEWLS CDDPATQEWLS	570 570 12PLDI
PRRSV2-CN-L4-2020 VR2332 RespPRRS MLV BJ-4 TJDd14-1. TJM-F92 PRRSV2-CN-SS0-2020 PRRSV2-CN-SS1-2021 VR2332 RespPRS MLV BJ-4 TJDd14-1. TJM-F92 PRRSV2-CN-SS0-2020 PRRSV2-CN-SS1-2021 VR2332 RespPRS MLV BJ-4	R.R.V.LA R.R.V.LA 47 GSDCGSPVSL RLM RLM RLM RLM SSQTEHEASP Y. Y. Y. Y. Y.	0 4 GGDVSNSWE P .DN.P.GS. .DN.P.GS. .DN.PAGS. .DN.PAGS. .DN.PAGS. .DN.PAGS. .T.S.NM.I LT.S.NM.I LT.S.NM.I LT.S.NM.I UT.S.NM.I 0 7 QAICTLDGR	80 41 	HF.ALS.A HF.ALS.A PTPPEPATPS 	R R SELVIVSSP P.L.PAS P.L.PAS 620 NIKPASVSS DTNP DTNP DTNP 30	510 5 QCIFRPATPLS RRVPKLM RRVPKLMT. RRVPKLMT. 630 SSSLSSVRITR 630		.RLKSS .KPQQKPS .KQQKPS 530 5 5TVSRPVTPL: 	3.IT.T SSTTLT SSTTST 540 660 2EVKETCLSV 770 ANQGPLAFSE	S.CGLEC GLDC GLDC 550 RRKFQQVKRL: 670 VMREACDATK 780 EDKPVDDQLVI	SMNL.VGTLAC SANM.VRTLAC SVNM.VRTLVC 560 SSAAAIPPYQN H.C. H.C. H.C. H.C. B80 LDDPATQEWLS COPPATQEWLS NDPRISSRRPI	.D.L. .D.L. 570
PRRSV2-CN-L4-2020 VR2332 RespPRRS MLV BJ-4 TJDd14-1. TJM-F92 PRRSV2-CN-SS0-2020 PRRSV2-CN-SS1-2021 VR2332 RespPRRS MLV BJ-4 TJDd14-1. TJM-F92 PRRSV2-CN-SS0-2020 PRRSV2-CN-SS1-2021 VR2332 RespPRRS MLV BJ-4 TJDd14-1.	R.R.V.LA R.R.V.LA 47 GSDCGSPVSL RLM RLM RLM RLM SSQTEHEASP Y. Y. Y. Y. Y.	0 4 GGDVSNSWE P .DN.P.GS. .DN.P.GS. .DN.PAGS. .DN.PAGS. .DN.PAGS. .DN.PAGS. .T.S.NM.I LT.S.NM.I LT.S.NM.I LT.S.NM.I UT.S.NM.I 0 7 QAICTLDGR	80 4 DLAVSSPFDL E-T.GGLLNF E-T.GGLLNF E-T.GGLLNF E-T.GGLLNF 600 PGVEGHEAEE' L LEAG.QG' LEAG.QG' LQAG.QG' 10 7. LKFLPKMILE'	HF.ALS.A HF.ALS.A PTPPEPATPS 	R R SELVIVSSP P.L.PAS P.L.PAS 620 NIKPASVSS DTNP DTNP DTNP 30	510 5 QCIFRPATPLS RRVPKLMR RRVPKLMT. 630 SSSLSSVRITF 740 7 VGAESDLTIGS	20 5 EEPAPIPAPRO GS.VF GS.VF GS.VF GS.VF GS.VF 640 PKYSAQAIII	.RLKSS .KPQQKPS .KQQKPS 330 5 STVSRPVTPLS TTTL R.TTTL 650 DSGGPCSGHLG 	3.IT.T. SSTTLT SSTTST 540 540 660 2EVKETCLSV 770 ANQGPLAFSE LDRS.P.F	S.CGLEC GLDC GLDC 550 RRKFQQVKRL 670 VMREACDATK 780 EDKPVDDQLVI	SMNL.VGTLAC SANM.VRTLAC SVNM.VRTLVC 560 SSAAAIPPYQN H.C H.C H.C 680 LDDPATQEWLS 790 NDPRISSRRPI	570 570 570 570 570 570 570 570 570 570
PRRSV2-CN-L4-2020 VR2332 RespPRRS MLV BJ-4 TJbd14-1. TJM-F92 PRRSV2-CN-SS0-2020 PRSV2-CN-SS1-2021 VR2332 RespPRRS MLV BJ-4 TJbd14-1. TJM-F92 PRRSV2-CN-SS1-2021 VR2332 RespPRRS MLV BJ-4 TJbd14-1. TJbd14-1. TJM-F92	R.R.V.LA R.R.V.LA 47 GSDCGSPVSL RLM RLM RLM RLM SSQTEHEASP Y. Y. Y. Y. Y.	0 4 GGDVSNSWE P .DN.P.GS. .DN.P.GS. .DN.PAGS. .DN.PAGS. .DN.PAGS. .DN.PAGS. .T.S.NM.I LT.S.NM.I LT.S.NM.I LT.S.NM.I UT.S.NM.I 0 7 QAICTLDGR	80 4 DLAVSSPFDL E-T.GGLLNF E-T.GGLLNF E-T.GGLLNF E-T.GGLLNF 600 PGVEGHEAEE' L LEAG.QG' LEAG.QG' LQAG.QG' 10 7. LKFLPKMILE'	HF.ALS.A HF.ALS.A PTPPEPATPS 	R R SELVIVSSP P.L.PAS P.L.PAS 620 NIKPASVSS DTNP DTNP DTNP 30	510 5 QCIFRPATPLS RRVPKLMR RRVPKLMT. 630 SSSLSSVRITF 740 7 VGAESDLTIGS	20 5 V.V 20 5 EPAPIPAPRO GS.VF GS.VF 640 PKYSAQAIII 	.RLKSS .KPQQKPS .KQQKPS 330 5 STVSRPVTPLS 	S.IT.T. SSTTLT. SSTTST 540 660 2EVKETCLSV 770 ANQGPLAFSE LDRS.P.F	S.CGLEC GLDC GLDC 550 RRKFQQVKRL: 670 VMREACDATK 780 EDKPVDDQLVI KGE.C.PAI	SMNL.VGTLAC SANM.VRTLAC SVNM.VRTLVC 560 SSAAAIPPYQN H.C. H.C. H.C. H.C. B80 LDDPATQEWLS NDPRISSRRPI	
PRRSV2-CN-L4-2020 VR2332 RespPRRS MLV BJ-4 TJDd14-1. TJM-F92 PRRSV2-CN-SS0-2020 PRRSV2-CN-SS1-2021 VR2332 RespPRS MLV BJ-4 TJDd14-1. TJM-F92 PRRSV2-CN-SS0-2020 PRRSV2-CN-SS1-2021 VR2332 RespPRS MLV BJ-4 TJDd14-1. TJM-F92 PRRSV2-CN-SS0-2020	R.R.V.LA R.R.V.LA 47 GSDCGSPVSL RLM RLM RLM RLM SSQTEHEASP Y. Y. Y. Y. Y.	0 4 GGDVSNSWE P .DN.P.GS. .DN.P.GS. .DN.PAGS. .DN.PAGS. .DN.PAGS. .DN.PAGS. .T.S.NM.I LT.S.NM.I LT.S.NM.I LT.S.NM.I UT.S.NM.I 0 7 QAICTLDGR	80 4 DLAVSSPFDL E-T.GGLLNF E-T.GGLLNF E-T.GGLLNF E-T.GGLLNF 600 PGVEGHEAEE' L LEAG.QG' LEAG.QG' LQAG.QG' 10 7. LKFLPKMILE'	HF.ALS.A HF.ALS.A PTPPEPATPS 	R R SELVIVSSP P.L.PAS P.L.PAS 620 NIKPASVSS DTNP DTNP DTNP 30	510 5 QCIFRPATPLS RRVPKLMRVPKLMT. RRVPKLMT. 630 SSSLSSVRITP 	20 5 V.V V.V 20 5 EPAPIPAPRO GS.VF GS.VF GS.VF 640 PKYSAQAIII 50 7 VATEDVPRII	.RLKSS .K. PQQKPS .KQQKPS GTVSRPVTPLS 	3.IT.T. SSTTLT. SSTTST 540 660 2EVKETCLSV 770 ANQGPLAFSE LDRS.P.F LDRS.P.F	S.CGLEC GLDC GLDC 550 RRKFQQVKRL: 670 VMREACDATK 780 EDKPVDDQLVI KGE.C.PAI KGE.C.PAI	SMNL.VGTLAC SANM.VRTLAC SVNM.VRTLVC 560 SSAAAIPPYQN 	570 570 570 570 570 570 570 570 570 570
PRRSV2-CN-L4-2020 VR2332 RespPRRS MLV BJ-4 TJDd14-1. TJM-F92 PRRSV2-CN-SS0-2020 PRRSV2-CN-SS1-2021 VR2332 RespPRS MLV BJ-4 TJDd14-1. TJM-F92 PRRSV2-CN-SS0-2020 PRRSV2-CN-SS1-2021 VR2332 RespPRS MLV BJ-4 TJDd14-1. TJM-F92 PRRSV2-CN-SS0-2020	R.R.V.LA R.R.V.LA GSDCGSPVSL RLM RLM RLM RLM SSQTEHEASP Y. Y. Y. Y. Y. Y. Y.	0 4 GGDVSNSWE P .DN.P.GS. .DN.P.GS. .DN.PAGS. .DN.PAGS. .DN.PAGS. .T.S.NM.I LT.S.NM.I LT.S.NM.I LT.S.NM.I 0 7 QAICTLDGR	S-GG.LH 80 41 DLAVSSPFDL E-T.GGLLNF E-T.GGLLNF E-T.GGLLNF 600 PGVEGHEAEE' L LEAG.QG' LQAG.QG' 10 7: LKFLPKMILE'	HF.ALS.A HF.ALS.A PTPPEPATPS 	R R SELVIVSSP SELVIVSSP P.L.PAS P.L.PAS 620 NIKPASVSS DTNP DTNP DTNP DTNP 30	510 5 QCIFRPATPLS RRVPKLMRVPKLMT. RRVPKLMT. 630 SSSLSSVRITP 740 7 VGAESDLTIGS	V.V V.V V.V V.V 20 5 GS.V.V.F GS.V.F GS.V.F GS.V.F 640 PKYSAQAIII S50 7 VATEDVPRII	.RLKSS .KPQQKPS .KQQKPS GTVSRPVTPLS 	3.IT.T. SSTTLT. SSTTST 540 660 2EVKETCLSV 770 ANQGPLAFSE LDR.S.P.F. LDR.S.P.F.	S.CGLEC GLDC GLDC 550 RRKFQQVKRL: 670 VMREACDATK: 780 EDKPVDDQLVI KGE.C.PAI KGE.C.PAI	SMNL.VGTLAC SANM.VRTLAC SVNM.VRTLVC 560 SSAAAIPPYQN 	
PRRSV2-CN-L4-2020 VR2332 RespPRRS MLV BJ-4 TJDd-F92 PRRSV2-CN-SS0-2020 PRRSV2-CN-SS1-2021 VR2332 RespPRS MLV BJ-4 TJDd14-1. TJM-F92 PRRSV2-CN-SS0-2020 PRRSV2-CN-SS1-2021 VR2332 RespPRS MLV BJ-4 TJDd14-1. TJM-F92 PRRSV2-CN-SS0-2020	R.R.V.LA R.R.V.LA 47 GSDCGSPVSL RLM RLM RLM RLM SSQTEHEASP Y. Y. Y. Y. Y.	0 4 GGDVSNSWE P .DN.P.GS. .DN.P.GS. .DN.PAGS. .DN.PAGS. .DN.PAGS. .DN.PAGS. .T.S.NM.I LT.S.NM.I LT.S.NM.I LT.S.NM.I UT.S.NM.I 0 7 QAICTLDGR	80 4 DLAVSSPFDL E-T.GGLLNF E-T.GGLLNF E-T.GGLLNF E-T.GGLLNF 600 PGVEGHEAEE' L LEAG.QG' LEAG.QG' LQAG.QG' 10 7. LKFLPKMILE'	HF.ALS.A HF.ALS.A PTPPEPATPS 	R R SELVIVSSP P.L.PAS P.L.PAS 620 NIKPASVSS DTNP DTNP DTNP 30	510 5 QCIFRPATPLS RRVPKLMRVPKLMT. RRVPKLMT. 630 SSSLSSVRITP 	20 5 V.V V.V 20 5 EPAPIPAPRO GS.VF GS.VF GS.VF 640 PKYSAQAIII 50 7 VATEDVPRII	.RLKSS .K. PQQKPS .KQQKPS GTVSRPVTPLS 	3.IT.T. SSTTLT. SSTTST 540 660 2EVKETCLSV 770 ANQGPLAFSE LDRS.P.F LDRS.P.F	S.CGLEC GLDC GLDC 550 RRKFQQVKRL: 670 VMREACDATK 780 EDKPVDDQLVI KGE.C.PAI KGE.C.PAI	SMNL.VGTLAC SANM.VRTLAC SVNM.VRTLVC 560 SSAAAIPPYQN H.C. H.C. H.C. H.C. H.C. H.C. H.C. H.C	
VR2332 RespPRRS MLV BJ-4 TJbd14-1.	R.R.V.LA R.R.V.LA GSDCGSPVSL RLM RLM RLM RLM SSQTEHEASP Y. 	0 4 GGDVSNSWEP GGDVSNSWEP I.DN.P.GS. I.DN.P.GS. I.DN.PAGS. 590 PAPPQSGGV I.T.S.NM.I LT.S.NM.I LT.S.NM.I D. T.S.NM.I LT.S.NM.I C.S.NM.I LT.S.NM.I LT.S.NM.I LT.S.NM.I C.S.NM.I	S_GG_LH 80 41 DLAVSSPFDL E=T.GGLLNF E=T.GGLLNF E=T.GGLLNF 600 PGVEGHEAEE' L LEAG.QG' LLAG.QG' 10 7: LQAG.QG' 10 7: LXKFLPKMILE' L. 830 PTDGGGPFRTA	HF.ALS.A HF.ALS.A 90 5 PTPPEPATPS 	R R SELVIVSSP SELVIVSSP P.L.PAS P.L.PAS 620 NIKPASVSS DTNP DTNP DTNP 30 MMPHTPAPS 850 LSRQVFDLV	510 5 QCIFRPATPLS RRVPKLMRVPKLMT. RRVPKLMT. 630 SSSLSSVRITP 740 7 VGAESDLTIGS	20 5 V.V 20 5 EPAPIPAPRO GS.VF GS.VF 640 PKYSAQAIII S50 7 VATEDVPRII VATEDVPRII	.RLKSS .KPQQKPS .KQQKPS GTVSRPVTPLS 	S.IT.T. SSTTLT. SSTTST 540 660 2EVKETCLSV 770 ANQGPLAFSE LDR.S.P.F LDR.S.P.F LDR.S.P.F BLR.S.P.F 890	S.CGLEC GLDC GLDC 550 RRKFQQVKRL: 670 VMREACDATK: 780 EDKPVDDQLVI KGE.C.PAI KGE.C.PAI 900	SMNL.VGTLAC SANM.VRTLAC SVNM.VRTLVC 560 SSAAAIPPYQN 	
PRRSV2-CN-L4-2020 VR2332 RespPRS MLV BJ-4 TJDd14-1. TJM-F92 PRRSV2-CN-SS0-2020 PRRSV2-CN-SS1-2021 VR2332 RespPRS MLV BJ-4 TJDd14-1. TJM-F92 PRRSV2-CN-SS0-2020 PRRSV2-CN-SS1-2021 VR2332 RespPRS MLV BJ-4 TJDd14-1. TJM-F92 PRRSV2-CN-SS1-2021 VR2332 RespPRS MLV	R.R.V.LA R.R.V.LA GSDCGSPVSL RLM RLM RLM RLM SSQTEHEASP Y.	0 4 GGDVSNSWE 	80 41 2014	HF.ALS.A HF.ALS.A 90 5 PTPPEPATPS 	R R SELVIVSSP SELVIVSSP P.L.PAS P.L.PAS 620 NIKPASVSS DTNP DTNP DTNP 30 MMPHTPAPS 850 LSRQVFDLV.	510 5 QCIFRPATPLS RRVPKLM RRVPKLMT. 630 SSSLSSVRITR 630 SSSLSSVRITR 740 7 VGAESDLTIGS VGAESDLTIGS 860 SHLPVFFSRLF		.RLKSS .KPQQKPS .KQQKPS GTVSRPVTPLS 	3.IT.T. SSTTLT SSTTST 540 540 660 2EVKETCLSV 660 2EVKETCLSV 100 100 100 100 100 100 100 10	S.CGLEC GLDC GLDC 550 RRKFQQVKRL 670 VMREACDATK 780 EDKPVDDQLVI KGE.C.PAI KGE.C.PAI KGE.C.PAI KGE.C.PAI	MNL.VGTLAC SANM.VRTLAC SVNM.VRTLVC 560 SSAAAIPPYQN H.E H.E H.E H.E H.E 680 LDDPATQEWLS 	570 570 570
PRRSV2-CN-L4-2020 VR2332 RespPRRS MLV BJ-4 TJDd14-1. TJM-F92 PRRSV2-CN-SS0-2020 PRRSV2-CN-SS1-2021 VR2332 RespPRRS MLV BJ-4 TJDd14-1. TJM-F92 PRRSV2-CN-SS1-2021 VR2332 RespPRRS MLV BJ-4 TJDd14-1. TJM-F92 PRRSV2-CN-SS1-2021 VR2332 RespPRRS MLV BJ-4 VR2332 RespPRS MLV BJ-4	R.R.V.LA R.R.V.LA R.R.V.LA 	0 4 GGDVSNSWE P .DN.P.GS. .DN.P.GS. .DN.PAGS	80 41 S-GG.LH 80 41 DLAVSSPFDL E-T.GGLLNF E-T.GGLLNF E-T.GGLLNF 600 PGVEGHEAEE' L LLEAG.QG' LLQAG.QG' 10 7: LLQAG.QG' 10 7: LLXFLPKMILE' L. 830 TDGGGPFRTA AV	HF.ALS.A HF.ALS.A PTPPEPATPS S.M.M S.M.M S.M.M 610 TLSEISDMSG VILN VILN VILN VILN VILN VILN VILN VILN VILN VILN VILN VILN VILN	R R SELVIVSSP SELVIVSSP P.L.PAS P.L.PAS 620 NIKPASVSS DTN. P DTN. P DTN. P DTN. P 30 MMPHTPAPS 850 LSRQVFDLV.	510 5 QCIFRPATPLS RRVPKLM RRVPKLMT. 630 SSSLSSVRITE 740 7 VGAESDLTIGS 860 SHLPVFFSRLF	20 5 EPAPIPAPRO GS. V F GS. V	.RLKSS .KPQQKPS .KQQKPS 330 5 STVSRPVTPLS 	3.IT.T. SSTTLT. SSTTST 540 540 660 2EVKETCLSV 770 ANQGPLAFSE LDR.S.P.F LDR.S.P.F LDR.S.P.F B90 CLFLCYSYPF	S.CGLEC GLDC GLDC 550 RRKFQQVKRL 670 VMREACDATK VMREACDATK CONTRACTOR CONTRA	SMNL.VGTLAC SANM.VRTLAC SVNM.VRTLVC 560 SSAAAIPPYQN H.C. H.C. H.C. H.C. H.C. H.C. H.C. H.C	570 570 570
PRRSV2-CN-L4-2020 VR2332 RespPRRS MLV BJ-4 TJbd14-1. TJM-F92 PRRSV2-CN-SS0-2020 PRRSV2-CN-SS1-2021 VR2332 RespPRRS MLV BJ-4 TJbd14-1. TJM-F92 PRRSV2-CN-SS0-2020 PRRSV2-CN-SS1-2021 VR2332 RespPRRS MLV BJ-4 TJbd14-1. TJM-F92 PRRSV2-CN-SS0-2020 PRRSV2-CN-SS1-2021 VR2332 RespPRS MLV BJ-4 TJbd14-1. TJM-F92 PRRSV2-CN-SS1-2021	R.R.V.LA R.R.V.LA R.R.V.LA 	0 4 GGDVSNSWE P .DN.P.GS. .DN.P.GS. .DN.PAGS	S_GG_LH 80 41 DLAVSSPFDL E-T.GGLLNF E-T.GGLLNF E-T.GGLLNF 600 PGVEGHEAEE' L LEAG.QG' LEAG.QG' LLQAG.QG' LLQAG.QG' 10 7: LLQAG.QG' 10 7: MLKFLPKMILE' L 830 TDGGGPFRTAI AV VL.V	HF.ALS.A HF.ALS.A 90 5 PTPPPPPATPS S.M.M S.M.M S.M.M 610 TLSEISDMSG ILN VILN	R R SELVIVSSP SELVIVSSP P.L.PAS P.L.PAS 620 NIKPASVSS DTNP DTNP DTNP DTNP 30 MMPHTPAPS 850 LSRQVFDLV. 	510 5 QCIFRPATPLS RRVPKLM RRVPKLMT. 630 SSSLSSVRITR 630 SSSLSSVRITR 740 7 VGAESDLTIGS 860 SHLPVFFSRLF	20 5 EPAPIPAPRO GS.VF GS.VF GS.VF 640 PKYSAQAIII 50 7 VATEDVPRII 	.RLKSS .K. PQQKPS .K. QQKPS GTVSRPVTPLS 	3.IT.T STTLT STTLT STTST 540 540 660 22VKETCLSV 022VKETCLSV	S.CGLEC GLDC GLDC 550 RRKFQQVKRL: 670 VMREACDATK 780 EDKPVDDQLVI KGE.C.PAI KGE.C.PAI KGE.C.PAI 900 AFGIAPLLGV	SMNL.VGTLAC SANM.VRTLAC SVNM.VRTLAC SVNM.VRTLVC 560 SSAAAIPPYQN H.C. H.C. H.C. H.C. H.C. H.C. H.C. H.C	570 570 570 570 570 570 570 570 570 570
PRRSV2-CN-L4-2020 VR2332 RespPRSS MLV BJ-4 TJDd14-1. TJM-F92 PRRSV2-CN-SS0-2020 PRRSV2-CN-SS1-2021 VR2332 RespPRSS MLV BJ-4 TJDd14-1. TJM-F92 PRRSV2-CN-SS0-2020 PRRSV2-CN-SS1-2021 VR2332 RespPRSS MLV BJ-4 TJDd14-1. TJM-F92 PRRSV2-CN-SS1-2021 VR2332 RespPRSS MLV BJ-4 TJDd14-1. TJM-F92 VR2332 RespPRSS MLV BJ-4 TJDd14-1. TJDd14-1. TJDd14-1. TJDd14-1. TJDd14-1. TJDd14-1. TJDd14-1. TJDd14-1.	R.R.V.LA R.R.V.LA R.R.V.LA GSDCGSPVSL RLM RLM RLM RLM RLM S80 SSQTEHEASP Y.	0 4 GGDVSNSWEP DN.P.GSDN.P.GSDN.P.GSDN.PAGS590 PAPPQSGGV T.S.NM.I LT.S.NM.I LT.S.NM.I DLT.S.NM.I C.S.NM.I DLT.S.NM.I DLT.S.NM.I D 820 BLT.S.NM.I DLPPSDGAD	S_GG_LH 80 41 DLAVSSPFDL E=T.GGLLNF E=T.GGLLNF 600 PGVEGHEAEE L LEAG.QG LLAG.QG LQAG.QG LQAG.QG 10 7: L. 830 DTDGGGPFRTA AV VL.V	HF.ALS.A HF.ALS.A PTPPEPATPS 	R R SELVIVSSP SELVIVSSP P.L.PAS P.L.PAS 620 NIKPASVSS DTNP DTNP DTNP 30 MMPHTPAPS 850 LSRQVFDLV. 	510 5 QCIFRPATPLS RRVPKLM RRVPKLMT. 630 SSSLSSVRITR 630 SSSLSSVRITR 740 7 VGAESDLTIGS 860 SHLPVFFSRLF 		.RLKSS .K. PQQKPS .KQQKPS GTVSRPVTPLS 	3.IT.T. SSTTLT. SSTTST 540 540 660 2EVKETCLSV 770 2EVKETCLSV 770 2EVKETCLSV	S.CGLEC GLDC GLDC 550 RRKFQQVKRL 670 VMREACDATK 780 EDKPVDDQLVI KGE.C.PAI KGE.C.PAI KGE.C.PAI 900 AFGIAPLLGV F.F.F. F.F.F.	SMNL.VGTLAC SANM.VRTLAC SVNM.VRTLVC 560 SSAAAIPPYQN H.F H.F 680 LDDPATQEWLS 790 NDPRISSRPI KM.P.ES. KM.P.ES. KM.P.ES. 910	570 570 1222 300 300 300 300 300 300 300 300 300
PRRSV2-CN-L4-2020 VR2332 RespPRRS MLV BJ-4 TJbd14-1. TJM-F92 PRRSV2-CN-SS0-2020 PRRSV2-CN-SS1-2021 VR2332 RespPRRS MLV BJ-4 TJbd14-1. TJM-F92 PRRSV2-CN-SS0-2020 PRRSV2-CN-SS1-2021 VR2332 RespPRRS MLV BJ-4 TJbd14-1. TJM-F92 PRRSV2-CN-SS0-2020 PRRSV2-CN-SS1-2021 VR2332 RespPRS MLV BJ-4 TJbd14-1. TJM-F92 PRRSV2-CN-SS1-2021	R.R.V.LA R.R.V.LA R.R.V.LA 	0 4 GGDVSNSWE P.G. .DN.P.GS. .DN.P.GS. .DN.PAGS	80 41 	HF.ALS.A HF.ALS.A PTPPEPATPS S.M.M S.M.M S.M.M S.M.M S.M.M S.M.M S.M.M 610 TLSEISDMSG ILN VILN VILN VILN VILN VILN VILN VILN VILN VILN VILN VILN VILN VILN VILN VILN VILN VILN TL.L.	R R SELVIVSSP SELVIVSSP P.L.PAS P.L.PAS 620 00 NIKPASVSS DTN.P DTN.P DTN.P DTN.P 30 MMPHTPAPS 850 LSRQVFDLV. 	510 5 QCIFRPATPLS RRVPKLM RRVPKLMT. 630 SSSLSSVRITR 630 SSSLSSVRITR 740 7 VGAESDLTIGS 860 SHLPVFFSRLF	20 5 EPAPIPAPRO GS. V F GS. V F GS. V F GS. V F 640 PKYSAQAIII 50 7 VATEDVPRII 	.RLKSS .KPQQKPS .KQQKPS GTVSRPVTPLS .TTTL. .TTTL. 	3.IT.T. SSTTLT. SSTTLT. SSTTST 540 540 660 2EVKETCLSV 660 2EVKETCLSV 100 100 100 100 100 100 100 10	S.CGLEC GLDC GLDC 550 RRKFQQVKRL 670 VMREACDATK 780 EDKPVDDQLVI KGE.C.PAI KGE.C.PAI KGE.C.PAI KGE.C.PAI KGE.C.PAI F.F F.F F.F F.F	SMNL.VGTLAC SANM.VRTLAC SVNM.VRTLVC 560 SSAAAIPPYQN H.C. H.C. H.C. H.C. H.C. H.C. H.C. H.C	570 570 EPLDL

FIGURE 2 | Amino acids alignment for Nsp2 of the four PRRSV isolates with representative strains. (A) The 131-aa discontinuous deletions (aa324–434, aa485, and aa504–522) highlighted in gray boxes show the deletion signature of PRRSV2/CN/L3/2021, PRRSV2/CN/L4/2021, and NADC30-like strains. Additional 2-aa insertion in PRRSV2/CN/L3/2021 and PRRSV2/CN/L4/2021 is marked in the green box. (B) The 150-aa discontinuous deletions (aa481+aa537-566+aa628–747) highlighted in gray boxes show the deletion signature of PRRSV2/CN/SS0/2020, PRRSV2/CN/SS1/2021, and MLV TJM-F92 strain.

			10	20	30	40	50	60	70	80	90	1
i i	• PRRSV2-CN-SS0-2020			s	I.I.S	Y		NS	C			
	• PRRSV2-CN-SL1-2021		R	s	I.I.S	Y		NS	c		<mark>s</mark> .'	г
	PRRSV2-CN-L3-2021		R	s	I.I.S	Y		DS	<mark>с</mark>		<mark>s</mark> .:	т
	PRRSV2-CN-L4-2020		R	s	I.I.S	Y <mark></mark>		S	C <mark>L</mark>		<mark>S</mark> .	. I
	FJFS		YR	S	IS	Y		N	c	V.	<mark>S</mark> .	A.
	GM2	S.		F	1S	Y		N	C	····V.	· · · · · · · · · · · · · · · · · · ·	A.
lineage 3	QYYZ 1105-GD-GL			F	1	v.		N	C		· · · · · · · · · · · · · · · · · · ·	A.
	110102-GD-ST			F	TS	Y		N	C			
	YJ1-10			F	IS	Y		A	C		<mark>s</mark> .	
	140116-GD-YWC	s.		F	IS	Y		N.N	C <mark></mark>		<mark>s</mark> .	A.
	140520-GD-SXB			F	IS.D	Y		N	<mark>С</mark>		<mark>s</mark> .	A.
	GD-KP			S	IS	Y	• • • • • •	A	C		<mark>S</mark> .	• • • • • •
	GDsg GXBS06-2012		· · · · · L ·	£	1S	Y	•••••	N.N	C		· · · · · · · · · · · · · · · · · · ·	· · · · A ·
	RespPRRS MLV		1	5	L	1		.EAn	•••••••••••		•••••••••••••••••••••••••••••••••••••••	
	BJ-4											
lines of 1	VR2332		Y		.vsnd	.L		N	s		A.	
lineage 5.1	FJSD											
	PA8		w	G		.v						
i	JXA1		CR	YL	N	.I		Q				A
	CH-la		.TR		s	.F						• • • • • •
	TJbd14-1		CR	SYL	· · · · · · · · · N · · ·	.I	• • • • • •	· · · · · Q. · · · · · ·				A
lineage 8.7	FJYR		cR	SYL	· · · · · · · · · · · · · · · · · · ·	·⊥					• • • • • • • • • • • •	Α
meage 0./	TJ FJZH		сR С Р	YL YL		т	• • • • • •					а д
	JX143		CR		N	.I						A
	JXwn06		CR	YL	N	.I		Q				A
	NT1		cR	YL	D.N	.I		QH				A
I	HLJA1		cR	YL	K.N	.I.S		R				A
	FJZ03		Y	.PRY			I	NE				I
1. 1	CHsx1401			.P	SH	•••••	I	NE			LA	I
lineage 1	HENAN-XINX	· · · · · · · · ·	A	.PY.	· · · · · · · · · · · · · · · · · · ·		1	GSN			• • • • • • • • • • • • •	1 T
	FJM4 FJY04		· · · 1 · · · · v	· P · · · · I · · · · · ·	S	A	т т	DKK				Δ
	NADC30		Y	P	s		т	NER.Y				т
			gnal pe	1			virion		TM	1		TM
	March and these	EVICOVI	TOCTVAL	COLON TOPUT	T A KNOMONDVO	CODVONETT		ADMD CDUT TEKCC	WEWCOUT TO			FORCD
	Majority	FYHGRYV			1			YRWRSPVIIEKGG			1	
		FYHGRYV	LSSIYAV 110	/CALAALICFVII	RLAKNCMSWRYS	CTRYTNFLL	DTKGKL1	YRWRSPVIIEKGG 160	KVEVGGHLID	LKRVVLD 180	GSAATPVTKISA 190	2
I	• PRRSV2-CN-SS0-2020	FYHGRYV			1						1	
	 PRRSV2-CN-SS0-2020 PRRSV2-CN-SL1-2021 				1						1	2
	<pre>● PRRSV2-CN-SS0-2020 ● PRRSV2-CN-SL1-2021 ● PRRSV2-CN-L3-2021</pre>	FYHGRYV			1						1	2
	 PRRSV2-CN-SS0-2020 PRRSV2-CN-SL1-2021 				1						1	2
	<pre>PRRSV2-CN-SS0-2020 PRRSV2-CN-SL1-2021 PRRSV2-CN-L3-2021 PRRSV2-CN-L4-2020</pre>				1						1	2
lineage 3	<pre>PRRSV2-CN-SS0-2020 PRRSV2-CN-SL1-2021 PRRSV2-CN-L3-2021 PRRSV2-CN-L4-2020 FJFS</pre>				1						1	2
lineage 3	 PRRSV2-CN-SS0-2020 PRRSV2-CN-SL1-2021 PRRSV2-CN-L3-2021 PRRSV2-CN-L4-2020 FJFS GM2 QYYZ 1105-GD-GL 				1						1	2
lineage 3	<pre>● PRRSV2-CN-SS0-2020 ● PRRSV2-CN-SL1-2021 ● PRRSV2-CN-L3-2021 ● PRRSV2-CN-L4-2020 FJFS GM2 QYYZ 1105-GD-GL 110102-GD-ST</pre>	E 			1						1	2
lineage 3	<pre>PRRSV2-CN-SS0-2020 PRRSV2-CN-SL1-2021 PRRSV2-CN-L3-2021 PRRSV2-CN-L4-2020 FJFS GM2 QYYZ 1105-GD-GL 110102-GD-GL 110102-GD-ST YJ1-10</pre>	E .H .H .H .H .H			1						1	2
lineage 3	<pre>PRRSV2-CN-SS0-2020 PRRSV2-CN-SL1-2021 PRRSV2-CN-L3-2021 PRRSV2-CN-L4-2020 FJFS GM2 QYYZ 1105-GD-GL 110102-GD-ST YJ1-10 140116-GD-YWC</pre>				1						1	2
lineage 3	<pre>● PRRSV2-CN-SS0-2020 ● PRRSV2-CN-SL1-2021 ● PRRSV2-CN-L3-2021 ● PRRSV2-CN-L4-2020 FJFS GM2 QYYZ 1105-GD-GL 110102-GD-ST YJ1-10 140116-GD-YWC 140520-GD-SXB</pre>	E .H .H .H .H .H			1						1	2
lineage 3	<pre>PRRSV2-CN-SS0-2020 PRRSV2-CN-SL1-2021 PRRSV2-CN-L3-2021 PRRSV2-CN-L4-2020 FJFS GM2 QYYZ 1105-GD-GL 110102-GD-ST YJ1-10 140116-GD-YWC</pre>				1				1		1	2
lineage 3	<pre> • PRRSV2-CN-SS0-2020 • PRRSV2-CN-SL1-2021 • PRRSV2-CN-L3-2021 • PRRSV2-CN-L4-2020 FJFS GM2 QYYZ 1105-GD-GL 110102-GD-ST YJ1-10 140116-GD-YWC 140520-GD-SXB GD-KP</pre>				1				1		1	2
lineage 3	<pre>PRRSV2-CN-SS0-2020 PRRSV2-CN-SL1-2021 PRRSV2-CN-L3-2021 PRRSV2-CN-L4-2020 FJFS GM2 QYYZ 1105-GD-GL 110102-GD-ST YJ1-10 140116-GD-YWC 140520-GD-SXB GD-KP GDsg</pre>	E .H .H .H .H .H.E .H.E .H.R	110		130 V. A V. A V. A V. V. V. V. V. V. V. V. V. V. V. V. V. V. V.	140		160 HS	170	180 	190	2 R. H R. H
lineage 3	 PRRSV2-CN-SS0-2020 PRRSV2-CN-SL1-2021 PRRSV2-CN-L3-2021 PRRSV2-CN-L4-2020 FJFS GM2 QYYZ 1105-GD-GL 110102-GD-ST YJ1-10 140116-GD-YWC 14052-GD-SXB GD-KP GDsg GXBS06-2012 RespPRRS MLV BJ-4 	E .H	110	120 	130 .V. A V. A V. A V. A V. V. V. V. V. H. V. V. V. V. V. V. V. V. V. V. V. V. V.	140		160 4	170	180 	190	2 R. H R. H
	<pre>PRRSV2-CN-SS0-2020 PRRSV2-CN-SL1-2021 PRRSV2-CN-L3-2021 PRRSV2-CN-L3-2021 PRSV2-CN-L4-2020 FJFS GM2 QYY2 1105-GD-GL 110102-GD-ST YJ1-10 140116-GD-YWC 140520-GD-SXB GD-KP GDsg GXES06-2012 RespPRRS MLV BJ-4 VR2332</pre>	E .H	110		130 VAVA .VA .VA .VV	140	150 	160 45 15 1R.	170 R	180 	190 	2 R. H R. H
	 PRRSV2-CN-SS0-2020 PRRSV2-CN-SL1-2021 PRRSV2-CN-L3-2021 PRRSV2-CN-L4-2020 FJFS GM2 QYYZ 1105-GD-GL 110102-GD-ST YJ1-10 140116-GD-YWC 140520-GD-SXB GD-KP GDsg GXBS06-2012 RespPRRS MLV BJ-4 VR2332 FJSD 	E .H	110	120 	130 .V. A. .V. A. .V. A. .V. .V. .V. .V. .V. .V. .V.	140	150 	160 4	170 R 	180 	190 	2 .R. H .R. H .R. CH .R. CH .R. H .R. H .R. H .R. H .R. H .R. H .R. H .R. H .R. H
	 PRRSV2-CN-SS0-2020 PRRSV2-CN-SL1-2021 PRRSV2-CN-L3-2021 PRRSV2-CN-L4-2020 FJFS GM2 QYYZ 1105-GD-GL 110102-GD-ST YJI-10 140116-GD-YWC 140520-GD-SXB GD-KP GDsg GXBS06-2012 RespPRRS MLV BJ-4 VR2332 FJSD PA8 		110	120 	130 .V. A V. A V. A V. A V. V. V. V. V. H. V. V. V. V. V. V. V. V. V. V. V. V. V. V. V. V. V	140	150 	160 4	170	180 	190 	2 .R. H .R. H .R. CH .R. H .R. H .R. H .R. H .R. H .R. H .R. H .R. H
	 PRRSV2-CN-SS0-2020 PRRSV2-CN-SL1-2021 PRRSV2-CN-L3-2021 PRRSV2-CN-L4-2020 FJFS GM2 QYYZ 105-GD-GL 100102-GD-ST YJ1-10 140116-GD-YWC 140520-GD-SXB GD-KP GDsg GXBS06-2012 RespPRRS MLV BJ-4 VR2332 FJSD FA8 JXA1 	E .H .H .H .H .H .H .H .H .H .Y Y	110	120 	130 .V. A V. A V. A V. V. V. V. V. V. V. V. V. V. V. V. V. V. V	140	150 150 16 17 17 17 17 17 17 17 17 17 17	160 4	170	180 	190 	2 .R. H .R. H .R. C H .R. H .R. H .R. H .R. H .R. H .R. H .R. H .R. H .R. H .R. H
	 PRRSV2-CN-SS0-2020 PRRSV2-CN-SL1-2021 PRRSV2-CN-L3-2021 PRRSV2-CN-L3-2021 PRRSV2-CN-L4-2020 FJFS GM2 QYYZ 1105-GD-GL 110102-GD-ST YJ1-10 140116-GD-YWC 140520-GD-SXB GD-KP GDsg GXES06-2012 RespPRRS MLV BJ-4 VR2332 FJSD PA8 JXA1 CH-1a 	E .H .H .H .H .H .H .H .H .H .Y Y	110	120 	130 .V. A. .V. A. .V. A. .V. V. .V. .V. .V. .V. .V. .V.	140	150 150 16 17 17 17 17 17 17 17 17 17 17	160 4	170 R 	180 	190 	2 .R. H .R. H .R. C .R. H .R. H .R. H .R. H .R. H .R. H .R. H .R. H .R. H .R. H
lineage 5.1	 PRRSV2-CN-SS0-2020 PRRSV2-CN-SL1-2021 PRRSV2-CN-L3-2021 PRRSV2-CN-L4-2020 FJFS GM2 QYYZ 1105-GD-GL 110102-GD-ST YJ1-10 140116-GD-YWC 140520-GD-SXB GD-KP GDsg GXBS06-2012 RespPRRS MLV BJ-4 VR2332 FJSD PA8 JXA1 CH-1a TJbd14-1 	E 	110	120 	130 .V. A V. A V. A V. V	140	150 150 16 17 17 17 17 17 17 17 17 17 17	160 4	170	180 	190 	2 .R. H .R. H .R. H .R. H .R. H .R. H .R. H .R. H .R. H .R. H
lineage 5.1	 PRRSV2-CN-SS0-2020 PRRSV2-CN-SL1-2021 PRRSV2-CN-L3-2021 PRRSV2-CN-L4-2020 FJFS GM2 QYYZ 110102-GD-SL 110102-GD-ST Y11-10 140116-GD-YWC 140520-GD-SXB GD-KP GDsg GXBS06-2012 RespPRRS MLV BJ-4 VR2332 FJSD PA8 JXA1 CH-1a TJbd14-1 FJYR TJ 	E 	110	120	130 .V. A .V. A .V V.	140	150 150 14 15 15 16 17 17 17 17 17 17 17 17 17 17	160 H	170 R 	180 	190 190 	2 R. H R. H R. K R. H R. H R. H R. H R. H R. H R. H R. H R. H R. H R. H R. H
lineage 5.1	 PRRSV2-CN-SS0-2020 PRRSV2-CN-SL1-2021 PRRSV2-CN-L3-2021 PRRSV2-CN-L4-2020 FJFS GM2 QYYZ 1105-GD-GL 110102-GD-ST YJI-10 140116-GD-YWC 14052-GD-SXB GD-KP GDsg GXBS06-2012 RespPRRS MLV BJ-4 VR2332 FJSD PA8 JXA1 CH-1a TJDd14-1 FJYR TJ FJZH 	E 	110	120	130 .VA VA VA VV. VV. VV. VV. VV. VV. VV. V	140	150 150 16 17 17 17 17 17 17 17 17 17 17	160 H	170	180 	190 190 	2 R. H R. H R. H R. H R.
lineage 5.1	 PRRSV2-CN-SS0-2020 PRRSV2-CN-SL1-2021 PRRSV2-CN-L3-2021 PRRSV2-CN-L4-2020 FJFS GM2 QYYZ 105-GD-GL 100102-GD-ST YJ1-10 140116-GD-YWC 140520-GD-SXB GD-KP GDsg GXBS06-2012 RespPRS MLV BJ-4 VR2332 FJSD FA8 JXA1 CH-1a TJDd14-1 FJZH JX143 	E 	110	120 	130 .V. A V. A V. A V. V	140	150 150 16 17 17 17 17 17 17 17 17 17 17	160 H	170	180 	190 190	2 R. H R. H R. H R. H R. H R. H R. H R. H R. H R. H R. H R. H R. H
lineage 5.1	 PRRSV2-CN-SS0-2020 PRRSV2-CN-SL1-2021 PRRSV2-CN-L3-2021 PRRSV2-CN-L3-2021 PRRSV2-CN-L4-2020 FJFS GM2 QYYZ 105-GD-GL 100102-GD-ST YJ1-10 140116-GD-YWC 14052-GD-SXB GD-KP GDsg GXBS06-2012 RespPRRS MLV BJ-4 VR2332 FJSD PA8 JXA1 CH-1a TJbd14-1 FJYR TJ FJZH JXL43 JXwn06 	E 	110	120 	130 .V. A V. A V. A V	140	150 150 16 17 17 17 17 17 17 17 17 17 17	160 4	170	180 	190 190	2 .R. H .R. H .L
lineage 5.1	 PRRSV2-CN-SS0-2020 PRRSV2-CN-SL1-2021 PRRSV2-CN-L3-2021 PRRSV2-CN-L4-2020 FJFS GM2 QYYZ 110102-GD-ST Y11-10 140116-GD-YWC 140520-GD-SXB GD-KP GDsg GXBS06-2012 RespPRRS MLV BJ-4 VR2332 FJSD PA8 JXA1 CH-1a TJbd14-1 FJZH JXH43 JXwn06 NT1 	E 	110	120 	130 .VA. .VA. .VA. .V. .V. .V. .V. .V. .V. .V. .V. .V.	140	150 150 16 17 17 17 17 17 17 17 17 17 17	160 H	170	180 	190 190 	2 R. H R. H R. H R. H R. H R. H R. H R.
lineage 5.1	 PRRSV2-CN-SS0-2020 PRRSV2-CN-SL1-2021 PRRSV2-CN-L3-2021 PRRSV2-CN-L3-2021 PRRSV2-CN-L4-2020 FJFS GM2 QYYZ 1105-GD-GL 110102-GD-ST YJ1-10 140116-GD-YWC 140520-GD-SXB GD-KP GDsg GXBS06-2012 RespPRRS MLV BJ-4 VR2332 FJSD PA8 JXA1 CH-1a TJbd14-1 FJYR TJ FJZH JX143 JXwn06 NT1 HLJA1 		110	120 	130 .V. A V. A V. A V	140	150 150 16 17 17 17 17 17 17 17 17 17 17	160 H	170	180 	190 190 	2 .R. H .R. H
lineage 5.1	 PRRSV2-CN-SS0-2020 PRRSV2-CN-SL1-2021 PRRSV2-CN-L3-2021 PRRSV2-CN-L4-2020 FJFS GM2 QYYZ 105-GD-GL 100102-GD-ST YJ1-10 140116-GD-YWC 140520-GD-SXB GD-KP GDsg GXBS06-2012 RespPRRS MLV BJ-4 VR2332 FJSD PA8 JXA1 CH-1a TJD614-1 FJYR TJ FJZH JXH3 JXwn06 NT1 HJZA1 FJZ03 	·	110	120 	130 .V. A V. A V. A V. A V. V. V. V. V. H. V. V. V. V. V. V. V. V. V. V. V. V. V. V. V	140	150 150 16 17 17 17 17 17 17 17 17 17 17	160 H	170 R 	180 	190 190 	2 R. H R. H R. H R. H R. H R. H R. H R. H
lineage 5.1 lineage 8.7	 PRRSV2-CN-SS0-2020 PRRSV2-CN-SL1-2021 PRRSV2-CN-L3-2021 PRRSV2-CN-L3-2021 PRRSV2-CN-L4-2020 FJFS GM2 QYYZ 105-GD-GL 100102-GD-ST YJ1-10 140116-GD-YWC 140520-GD-SXB GD-KP GDsg GXBS06-2012 RespPRRS MLV BJ-4 VR2332 FJSD PA8 JXA1 CH-1a TJbd14-1 FJZH JXL43 JXWn06 NT1 HLJA1 FJZ03 CHsx1401 	·	110	120	130 .VA. .VA. .VA. .VV. .V. .V. .V. .V. .V. .V.	140	150 150 16 17 17 17 17 17 17 17 17 17 17	160 H S	170 R 	180 	190 190 	2 R. H R. H R. H R. H R. H R. H R. H R. H R. H R. H R. H R. H
lineage 5.1	 PRRSV2-CN-SS0-2020 PRRSV2-CN-SL1-2021 PRRSV2-CN-L3-2021 PRRSV2-CN-L3-2021 PRRSV2-CN-L4-2020 FJFS GM2 QYYZ 110102-GD-GL 110102-GD-ST YJ1-10 140116-GD-YWC 140520-GD-SXB GD-KP GDsg GXBS06-2012 RespPRRS MLV BJ-4 VR2332 FJSD FA8 JXA1 CH-1a TJbd14-1 FJYR TJ FJZH JX143 JXwn06 NT1 HLJA1 FJZ03 CH=X1401 HENAN-XINX 	E E 	110	120 	130 .VA VA VA VV. V	140		160 H	170 R 	180 	190 190 	2 R. H R. H R. H R. H R. H R.
lineage 5.1 lineage 8.7	 PRRSV2-CN-SS0-2020 PRRSV2-CN-SL1-2021 PRRSV2-CN-L3-2021 PRRSV2-CN-L3-2021 PRRSV2-CN-L3-2021 PRRSV2-CN-L4-2020 FJFS GM2 QYYZ 1105-GD-GL 110102-GD-ST YJ1-10 140116-GD-YWC 14052-GD-SXB GD-KP GDsg GXBS06-2012 RespPRS MLV BJ-4 VR2332 FJSD PA8 JXA1 CH-1a TJbd14-1 FJYR TJ FJZH JX143 JXwn06 NT1 HLJA1 FJZ03 CHSX1401 HENAN-XINX FJM4 	E E 	110	120 	130 .VA. .VA. .VA. .VV. .VV. .VV. .VV. .VV. .VV. .VV. .VV. .V	140		160 H	170 R 	180 	190 190 	2 R. H R. H R. K R. H R. H R. H R. H R. H R. H R. H R. H R. H R. H R.
lineage 5.1 lineage 8.7	 PRRSV2-CN-SS0-2020 PRRSV2-CN-SL1-2021 PRRSV2-CN-L3-2021 PRRSV2-CN-L3-2021 PRRSV2-CN-L4-2020 FJFS GM2 QYYZ 110102-GD-SL 110102-GD-ST Y11-10 140116-GD-YWC 140520-GD-SXB GD-KP GDsg GXBS06-2012 RespPRRS MLV BJ-4 VR2332 FJSD PA8 JXA1 CH-1a TJbd14-1 FJZH JXH43 JXwn06 NT1 HJJA1 FJZ03 CHsx1401 HENAN-XINX FJV4 FJV4 	·	110	120 	130 .VA. .VA. .VA. .V .V. .V. .V. .V. .V. .V. .V. .V.	140		160 H	170 R 	180 	190 190 	2 R. H R. H R. K R. H R. H R. H R. H R. H R. H R. H R. H R. H R. H R.

FIGURE 3 | Analysis and comparison of amino acid mutations in GP5 compared to reference viruses. The signal peptide and transmembrane (TM) domains in GP5 are highlighted by rectangles. Important amino acid changes between four strains (red cicrice) and QYYZ-like PRRSVs in GP5 are indicated in red.

AR37-51, and AR192-200) at the N-terminus of the four strains were the most similar to the QYYZ-like strains but differed from the JXA1-like, VR-2332-like, and NADC30-like strains. Additionally, seven unique amino acids distributed in GP5 were only identified in QYYZ-like strains and the four strains (I^{26} , Y^{38} , C^{66} , S^{92} , F^{117} , I^{152} , and H^{199}) (**Figure 3**). Studies have shown that the 13th and 151st amino acids of GP5 are related to the virulence of the virus (33). In the present study, four strains had both $R^{13}Q$ and $R^{151}G$ mutation as compared with the VR2332 strain.

Recombination Analysis

The recombination analysis using the RDP version 4.10 software revealed that the four isolates are the result of recombination between JXA1-like, QYYZ-like, and NADC30-like strains circulating in China (Table 3, Figure 4. Supplementary Figure 2). Additionally, the putative recombinant events and statistically incongruent phylogenetic trees were further confirmed using SimPlot v3.5.1 and statistically incongruent phylogenetic trees (Figure 4, Supplementary Figure 2). From the similarity plot, the breakpoints of recombination events of four strains are mainly located in nsp1, nsp2, nsp3, nsp11, and nsp12 (Figure 4, Supplementary Figure 2).

PRRSV2/CN/SS0/2020 and PRRSV2/CN/L3/2021 Exhibited Pathogenicity for Pigs

Pigs infected with PRRSV2/CN/SS0/2020 exhibited obvious clinical signs, including respiratory distress, anorexia, and coughing from 3 dpc. The body temperatures of PRRSV2/CN/SS0/2020-inoculated group began to reach above 40° C at 3–14 dpc, with a peak (>41 °C) at 8–9 dpc. In contrast, the pigs infected with PRRSV2/CN/L3/2021 had less fever and less severe clinical signs (Figure 5A). Control pigs showed normal rectal temperature and behavior throughout the experiment. One of five PRRSV2/CN/SS0/2020-infected pigs died at 10 dpc, whereas no mortality was observed in PRRSV2/CN/L3/2021-infected group and negative control group. In addition, pigs in PRRSV2/CN/SS0/2020-infected group had significantly more severe interstitial pneumonia than did pigs inoculated with PRRSV2/CN/L3/2021 (Figure 5B), which indicates that PRRSV2/CN/SS0/2020 is a highly virulent PRRSV isolate for pigs.

The PRRSV was isolated from the serum of pigs challenged with the two strains at 4 dpc. The mean virus titers of PRRSV2/CN/SS0/2020 or PRRSV2/CN/L3/2021 reached peak levels at 7 dpc ($10^{6.2}$ TCID50/mL and $10^{5.0}$ TCID50/mL, respectively) and high viremia persisted until 14 dpc in every PRRSV-infected group (**Figure 5C**). Furthermore, the mean virus loads for PRRSV2/CN/SS0/2020-infected group were significantly higher than those of the PRRSV2/CN/L3/2021infected group at 7 and 11 dpc (p < 0.05). Meanwhile, no PRRSV was detected in the control group throughout the experiment. The specific antibodies of PRRSV N protein in the sera of pigs were detected by a commercial ELISA kit. All pigs in the PRRSV2/CN/SS0/2020-infected group became

Isolate	Breakpoint position in alignment	position nent	Major parent	Minor parent				P-value			
	Beginning	Ending			RDP	GENECONV	Bootscan	MaxChi	Chimera	SiScan	3Seq
PRRSV/CN/SS0/2020	526	698	HuN4	NADC30	2.707×10^{-7}	I	4.288×10^{-8}	2.716×10^{-3}	5.675×10^{-4}	I	8.854×10^{-5}
	3,826	5,391	HuN4	NADC30	1.752×10^{-4}	I	1.565×10^{-15}	2.205×10^{-6}	1.317×10^{-8}	2.367×10^{-17}	7.579×10^{-12}
	11,788	15,411	HuN4	QYYZ	9.132×10^{-24}	I	1.827×10^{-21}	1.520×10^{-28}	1.373×10^{-9}	6.812×10^{-8}	7.327×10^{-14}
PRRSV/CN/SS1/2021	476	722	HuN4	NADC30	1.111×10^{-10}	I	5.944×10^{-11}	5.360×10^{-5}	4.379×10^{-7}		1.188×10^{-9}
	1,837	2,211	HuN4	NADC30	1.071×10^{-19}	I	4.382×10^{-19}	3.864×10^{-15}	3.221×10^{-12}	1.002×10^{-10}	3.730×10^{-14}
	3,790	5,231	HuN4	NADC30	1.335×10^{-42}	I	7.166×10^{-39}	3.607×10^{-24}	6.873×10^{-24}	1.923×10^{-24}	3.730×10^{-14}
	13,227	15,411	HuN4	FJFS	3.905×10^{-25}	I	1.803×10^{-23}	5.300×10^{-19}	8.432×10^{-22}	1.320×10^{-12}	1.865×10^{-14}
PRRSV/CN/L3/2021	480	686	JXA1	NADC30	6.014×10^{-12}	I	3.383×10^{-12}	2.429×10^{-06}	1.528×10^{-07}	I	7.946×10^{-11}
	1,845	5,390	JXA1	FJFS	2.715×10^{-99}	1.571×10^{-51}	2.248×10^{-75}	4.195×10^{-41}	1.632×10^{-24}	2.000×10^{-54}	1.332×10^{-14}
	11,600	15,411	JXA1	NADC30	6.795×10^{-21}	I	1.840×10^{-19}	1.185×10^{-18}	7.242×10^{-22}	3.896×10^{-13}	9.858×10^{-13}
PRRSV2/CN/L4/2020	1,897	5,388	JXA1	NADC30	1.284×10^{-94}	5.386×10^{-53}	2.066×10^{-88}	1.009×10^{-41}	2.533×10^{-47}	3.794×10^{-48}	3.454×10^{-14}
	11,401	15,411	JXA1	QYYZ	6.892×10^{-21}	3.818×10^{-04}	1.029×10^{-14}	2.023×10^{-06}	1.956×10^{-09}	1.320×10^{-13}	4.884×10^{-14}

TABLE 3 | Information of recombination events of four isolates

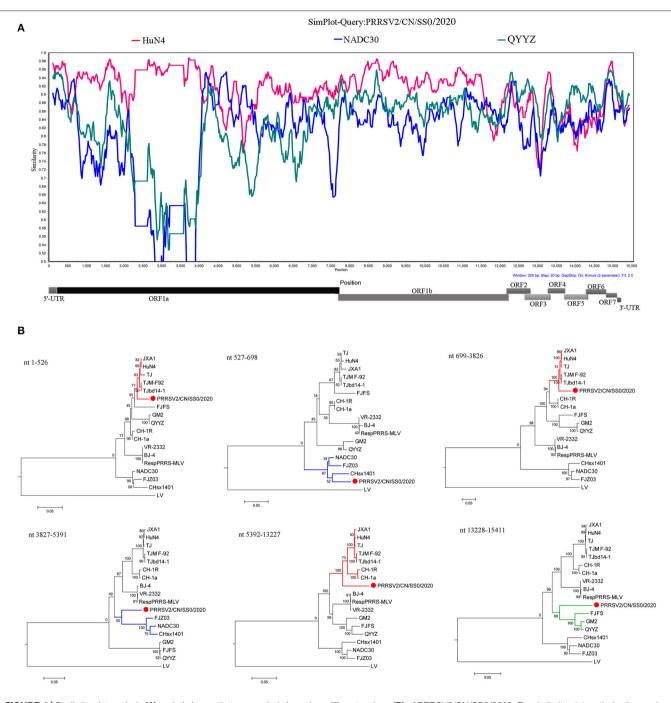
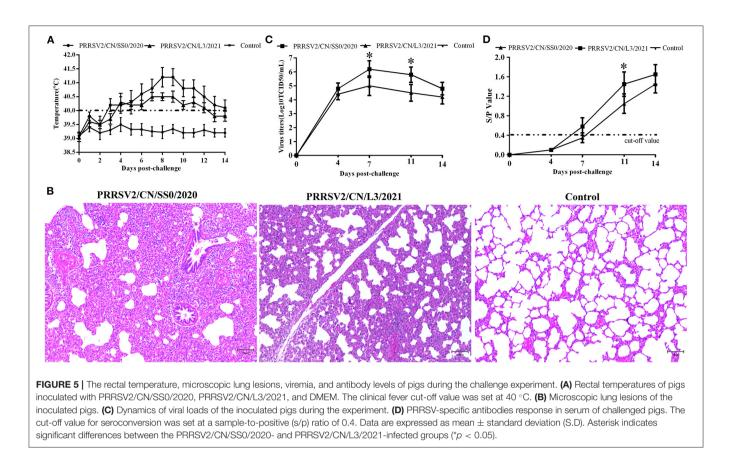


FIGURE 4 | Similarity plot analysis (A) and phylogenetic trees analysis based on different regions (B) of PRRSV2/CN/SS0/2020. For similarity plot analysis, the y-axis indicates the percentage identity between the parental sequences and the query sequence. The complete genome RRSV2/CN/SS0/2020 was chosen as the query sequence, respectively.

seroconverted at 7 dpc, whereas PRRSV2/CN/L3/2021-infected were seroconverted at 11 dpc (**Figure 5D**). In contrast, PRRSV-specific antibodies were not detected in the control group throughout the experiment.

DISCUSSION

Porcine reproductive and respiratory syndrome virus is one of the most important pathogens causing substantial economic



losses to the Chinese swine industry. According to the global PRRSV classification system, four different lineages of PRRSV (lineages 1, 3, 5, and 8) co-existed in Chinese swine herds, and two of them (lineages 1 and 8) are currently the predominant strains circulating in China. With the emergence of NADC30-like PRRSVs in China since 2012, recombinant strains have been frequently observed in the field. Notably, multiple studies have shown that PRRSV variants evolved from recombination events between lineage 1 and one or two other lineages (12-23). In this study, four PRRSV strains (PRRSV2/CN/SS0/2020, PRRSV2/CN/SS1/2021, PRRSV2/CN/L3/2021, and PRRSV2/CN/L4/2020) were also identified as recombinant viruses from three lineages of type 2 PRRSV (NADC30-like, QYYZ-like, and JXA1-like viruses). Importantly, the four strains in this study had a low wholegenome nucleotide similarity with other PRRSV sequences in GenBank (< 92%), which raised the concern of the introduction of new viruses into other large-scale pig farms. Therefore, to further our knowledge about these recombinant PRRSV strains, we characterized them genetically and phylogenetically to obtain insights that link genotypic with phenotypic data.

The natural genomic recombination between different lineages of PRRSV has been shown to play an important role in the generation of novel strains (34–36). Several studies have shown that the patterns of recombination of PRRSV in the field are becoming increasingly complex; for

instance, 14LY01-FJ, 14LY02-FJ, 15LY01-FJ, 15LY02-FJ, JL580, GXNN1839, GXYL1403, HeN1401, HeN1601, FJ1402, FJXS15, SC-d, and TJnh1501 have evolved from the recombination between two lineages (17, 18, 20, 22, 36-39), whereas SD17-38, PRRSV2/CN/N9185/2018, PRRSV2/CN/X4833/2018, SDhz1512, and SCcd16 were natural recombinant viruses among three lineages (12, 14, 16, 23). More surprisingly, FJLIUY-2017 was derived from recombinant strains of four lineages (15). Notably, the diversity of recombinant PRRSV strains poses a major obstacle to the effective control of viral transmission (38, 40). In the present study, a comparison of whole-genome sequences and recombination analysis revealed that the four recombinant isolates (PRRSV2/CN/L3/2021, PRRSV2/CN/L4/2020, PRRSV2/CN/SS02020, and PRRSV2/CN/SS1/2021) were also natural recombinant viruses among the three lineages (lineage 1, 3, and 8.7). However, full-length sequencing of the virus showed that the entire genome of the four strains had low identity with the PRRSV strains available in GenBank, suggesting that PRRSVs have undergone evolution via natural recombination in recent years. Previous studies showed that Nsp1, Nsp2, Nsp3, Nsp9, Nsp11, and ORF2 are the hot spots for PRRSV RNA recombination (12, 13, 15, 17, 22, 23, 25, 36). In the present study, breakpoints of the four recombinant strains were also mainly located in Nsp1, Nsp2, Nsp3, and Nsp11, indicating that PRRSV gains genetic diversity by increasing recombination events at specific regions.

Nsp2 and ORF5 are the most variable proteins in the viral genome and are usually used as target genes for the molecular epidemiological surveillance of PRRSV (27). Compared with VR2332, the Nsp2 gene of PRRSV contains different patterns of amino acid insertions and deletions. For example, an outbreak in China with highly pathogenic PRRSVs (HP-PRRSV, JXA1like) in 2006 had a unique 30-aa deletion in the Nsp2 region, whereas a unique 131-aa (111aa+1aa+19aa) deletion pattern in Nsp2 is the footprint of NADC30 and NADC30-like strains (11, 41). In the present study, the Nsp2 gene of the two strains (PRRSV2/CN/L3/2021 and PRRSV2/CN/L4/2020) had the 131aa deletion, which is identical to NADC30-like strains, suggesting that these two strains may belong to lineage 1. Additionally, 2-aa insertions were also found in PRRSV2/CN/L3/2021 and PRRSV2/CN/L4/2020. Previous studies showed that MLV TJM-F92 has a unique 150-aa deletion (aa481+aa537-566+aa628-747) signature in its Nsp2-coding region (30). Interestingly, two strains identified in our study (PRRSV2/CN/SS0/2020 and PRRSV2/CN/SS1/2021) had characteristic 150-aa deletions that were identical to TJbd14-1 (an MLV-like strain that evolved from TJM-F92) and TJM-F92, suggesting that the PRRSV genome may have evolved more compactly by eliminating dispensable genomic regions (42). Furthermore, the phylogenetic analysis based on the ORF5 gene demonstrated that the four strains belonged to the QYYZ-like virus. In addition, the GP5 antigenic regions in the four strains were similar to those of the related lineage 3 representative strains but different from other lineage representative strains. The discordance between Nsp2 patterns and ORF5 lineages resulted from the recombination of PRRSVs. In other words, there is limited understanding of the recombinant PRRSV genomic data, especially if quantifying PRRSV diversity has only focused on ORF5 and Nsp2 analysis. In addition, the 137th aa of the GP5 protein is assumed to differentiate the attenuated vaccine strain (A¹³⁷) and the wild strain (S137). Residue S137 was present in all four strains, suggesting that the four strains may be wild viruses (43). Additionally, a retrospective survey found that a massive vaccination with HP-PRRSV live attenuated vaccine (TJM-F92) was effective in preventing and controlling PRRS in this farm since 2018. Thus, we propose that PRRSV2/CN/SS0/2020 and PRRSV2/CN/SS1/2021 may have evolved from recombination among MLV TJM-F92 and NADC30-like or other PRRSV strains. Whether this strain directly evolved from MLV TJM-F92 needs to be further investigated.

Viremia and severity of fever are closely related to PRRSV virulence (44). In the present study, PRRSV2/CN/SS0/2020-infected pigs had higher viremia than PRRSV2/CN/L3/2021 from 4 dpc to 14 dpc, suggesting that PRRSV2/CN/SS0/2020 has higher virulence for pigs. In addition, pigs inoculated with the PRRSV2/CN/SS0/2020 strain had persistently higher fever (>40°C for 12 days) and interstitial pneumonia compared to the PRRSV2/CN/L3/2021-infected group. Notably, one pig in the PRRSV2/CN/SS0/2020 group died

within 2 weeks, whereas the pigs in the PRRSV2/CN/L3/2021 survived throughout the experiment. These data showed that PRRSV2/CN/SS0/2020 demonstrates higher pathogenicity than PRRSV2/CN/L3/2021. This finding is consistent with previous results that recombinant PRRSV strains derived from field PRRSV strains and vaccine-like strains could result in higher pathogenicity for pigs, such as FJXS15 and TJnh150 (13, 18).

In conclusion, we determined the complete genome sequences of four recombinant PRRSV isolates (PRRSV2/CN/SS0/2020, PRRSV2/CN/SS1/2021, PRRSV2/CN/L3/2021, and PRRSV2/ CN/L4/2020). Four isolates were natural recombinant among three lineages (lineage 1, 3, and 8) and have the absence of close relatives to PRRSV sequence in GenBank (<92%). PRRSV2/CN/SS0/2020 exhibits higher pathogenicity than PRRSV2/CN/L3/2021. Our findings suggest that PRRSVs have undergone genome evolution by recombination among field strains/MLV-like strains of different lineages.

DATA AVAILABILITY STATEMENT

The datasets presented in this study can be found in online repositories. The names of the repository/repositories and accession number(s) can be found in the article/**Supplementary Material**.

AUTHOR CONTRIBUTIONS

JLiu and CW performed the experiments. YX, CL, and YY conceived and designed the experiments. LL, CH, and JLi performed the data analyses. JLiu completed the writing of the manuscript. All authors contributed to the article and approved the submitted version.

FUNDING

This study was supported by Leading Project Foundation of Science Department of Fujian Province (2021N0032), Research Foundation of Engineering Research Center for the Prevention and Control of Animal Original Zoonosis, Fujian Province University, (Grant No. 2021ZN002), Qimai Foundation of Shanghang District of Longyan City, Fujian Province (2020SHQM07) and Longyan University Young Talents Program.

SUPPLEMENTARY MATERIAL

The Supplementary Material for this article can be found online at: https://www.frontiersin.org/articles/10.3389/fvets. 2022.933896/full#supplementary-material

REFERENCES

- Benfield DA, Nelson E, Collins JE, Harris L, Goyal SM, Robison D, et al. Characterization of Swine Infertility and Respiratory Syndrome (SIRS) virus (isolate ATCC VR-2332). J Vet Diagn Invest. (1992) 4:127– 33. doi: 10.1177/104063879200400202
- Wensvoort G, Terpstra D, Pol JM, ter Laak EA, Bloemraad M, de Kluyver EP, et al. Mystery swine disease in the Netherlands: the isolation of Lelystad virus. *Vet Q.* (1991) 13:121–30. doi: 10.1080/01652176.1991.9694296
- Firth AE, Zevenhoven-Dobbe JC, Wills NM, Go YY, Balasuriya UB, Atkins JF, et al. Discovery of a small arterivirus gene that overlaps the GP5 coding sequence and is important for virus production. J Gen Virol. (2011) 92:1097– 106. doi: 10.1099/vir.0.029264-0
- Johnson CR, Griggs TF, Gnanandarajah J, Murtaugh MP. Novel structural protein in porcine reproductive and respiratory syndrome virus encoded by an alternative ORF5 present in all arteriviruses. J Gen Virol. (2011) 92:1107– 16. doi: 10.1099/vir.0.030213-0
- Lunney JK, Fang Y, Ladinig A, Chen N, Li Y, Rowland B, et al. Porcine reproductive and respiratory syndrome virus (PRRSV): pathogenesis and interaction with the immune system. *Annu Rev Anim Biosci.* (2016) 4:129– 54. doi: 10.1146/annurev-animal-022114-111025
- 6. Muhlenberg JJ. PRRSV, the virus. Vet Res. (2000) 31:11– 21. doi: 10.1051/vetres:2000103
- Dokland T. The structural biology of PRRSV. Virus Res. (2010) 154:86– 97. doi: 10.1016/j.virusres.2010.07.029
- Wu WH, Fang Y, Rowland RR, Lawson SR, Christopher-Hennings J, Yoon KJ, et al. The 2b protein as a minor structural component of PRRSV. *Virus Res.* (2005) 114:177–81. doi: 10.1016/j.virusres.2005.06.014
- Nelsen CJ, Murtaugh MP, Faaberg KS. Porcine reproductive and respiratory syndrome virus comparison: divergent evolution on two continents. *J Virol.* (1999) 73:270–80. doi: 10.1128/JVI.73.1.270-280.1999
- Zhou YJ, Hao XF, Tian ZJ, Tong GZ, Yoo D, An TQ, et al. Highly virulent porcine reproductive and respiratory syndrome virus emerged in China. *Transbound Emerg Dis.* (2008) 55:152– 64. doi: 10.1111/j.1865-1682.2008.01020.x
- Guo Z, Chen XX, Li R, Qiao S, Zhang G. The prevalent status and genetic diversity of porcine reproductive and respiratory syndrome virus in China: a molecular epidemiological perspective. *Virol J.* (2018) 15:2. doi: 10.1186/s12985-017-0910-6
- Liu J, Xu Y, Lin Z, Fan J, Dai A, Deng X, et al. Epidemiology investigation of PRRSV discharged by faecal and genetic variation of ORF5. *Transbound Emerg Dis.* (2021) 68:2334–44. doi: 10.1111/tbed.13894
- Bian T, Sun Y, Hao M, Zhou L, Ge X, Guo X, et al. A recombinant type 2 porcine reproductive and respiratory syndrome virus between NADC30-like and a MLV-like: genetic characterization and pathogenicity for piglets. *Infect Genet Evol.* (2017) 54:279–86. doi: 10.1016/j.meegid.2017.07.016
- Chen N, Ye M, Li S, Huang Y, Zhou R, Yu X, et al. Emergence of a novel highly pathogenic recombinant virus from three lineages of porcine reproductive and respiratory syndrome virus 2 in China 2017. *Transbound Emerg Dis.* (2018) 65:1775–85. doi: 10.1111/tbed.12952
- Liu J, Wei C, Lin Z, Fan J, Xia W, Dai A, et al. Recombination in lineage 1, 3, 5, and 8 of porcine reproductive and respiratory syndrome viruses in China. *Infect Genet Evol.* (2019) 68:119–26. doi: 10.1016/j.meegid.2018.12.006
- Liu Y, Li J, Yang J, Zeng H, Guo L, Ren S, et al. Emergence of different recombinant porcine reproductive and respiratory syndrome viruses, China. *Sci Rep.* (2018) 8:4118. doi: 10.1038/s41598-018-22494-4
- Liu JK, Zhou X, Zhai JQ, Li B, Wei CH, Dai AL, et al. Emergence of a novel highly pathogenic porcine reproductive and respiratory syndrome virus in China. *Transbound Emerg Dis.* (2017) 64:2059–74. doi: 10.1111/ tbed.12617
- Liu J, Zhou X, Zhai J, Wei C, Dai A, Yang X, et al. Recombination in JXA1-R vaccine and NADC30-like strain of porcine reproductive and respiratory syndrome viruses. *Vet Microbiol.* (2017) 204:110– 20. doi: 10.1016/j.vetmic.2017.04.017
- Sun YK, Li Q, Yu ZQ, Han XL, Wei YF, Ji CH, et al. Emergence of novel recombination lineage 3 of porcine reproductive and respiratory syndrome viruses in Southern China. *Transbound Emerg Dis.* (2019) 66:578– 87. doi: 10.1111/tbed.13067

- Wang HM, Liu YG, Tang YD, Liu TX, Zheng LL, Wang TY, et al. A natural recombinant PRRSV between HP-PRRSV JXA1-like and NADC30-like strains. *Transbound Emerg Dis.* (2018) 65:1078–86. doi: 10.1111/tbed.12852
- Zhang Q, Xu X, You S, Li Y, Wang H, Bai J, et al. Emerging of two new subgenotypes of porcine reproductive and respiratory syndrome viruses in Southeast China. *Microb Pathog.* (2016) 97:27–33. doi: 10.1016/j.micpath.2016.05.011
- Zhao K, Ye C, Chang XB, Jiang CG, Wang SJ, Cai XH, et al. Importation and recombination are responsible for the latest emergence of highly pathogenic porcine reproductive and respiratory syndrome virus in China. *J Virol.* (2015) 89:10712–6. doi: 10.1128/JVI.01446-15
- 23. Zhou L, Kang R, Zhang Y, Ding M, Xie B, Tian Y, et al. Whole genome analysis of two novel type 2 porcine reproductive and respiratory syndrome viruses with complex genome recombination between lineage 8, 3, and 1 strains identified in Southwestern China. *Viruses.* (2018) 10:328. doi: 10.3390/v10060328
- 24. Zhang H, Leng C, Ding Y, Zhai H, Li Z, Xiang L, et al. Characterization of newly emerged NADC30-like strains of porcine reproductive and respiratory syndrome virus in China. Arch Virol. (2019) 164:401–11. doi: 10.1007/s00705-018-4080-7
- Zhou L, Kang R, Ji G, Tian Y, Ge M, Xie B, et al. Molecular characterization and recombination analysis of porcine reproductive and respiratory syndrome virus emerged in Southwestern China during 2012–2016. *Virus Genes*. (2018) 54:98–110. doi: 10.1007/s11262-017-1519-y
- Martin DP, Lemey P, Lott M, Moulton V, Posada D, Lefeuvre P. RDP3: a flexible and fast computer program for analyzing recombination. *Bioinformatics*. (2010) 26:2462–3. doi: 10.1093/bioinformatics/btq467
- Yin B, Qi S, Sha W, Qin H, Liu L, Yun J, et al. Molecular characterization of the Nsp2 and ORF5 (ORF5a) Genes of PRRSV strains in nine provinces of China during 2016–2018. *Front Vet Sci.* (2021) 8:605832. doi: 10.3389/fvets.2021.605832
- Lole KS, Bollinger RC, Paranjape RS, Gafkari D, Kulkarni SS, Novak NG, et al. Full-length human immunodeficiency virus type 1 genomes from subtype Cinfected seroconverters in India, with evidence of intersubtype recombination. *J Virol.* (1999) 73:152–60. doi: 10.1128/JVI.73.1.152-160.1999
- Zhou L, Yang B, Xu L, Jin H, Ge X, Guo X, et al. Efficacy evaluation of three modified-live virus vaccines against a strain of porcine reproductive and respiratory syndrome virus NADC30-like. *Vet Microbiol.* (2017) 207:108– 16. doi: 10.1016/j.vetmic.2017.05.031
- Leng X, Li Z, Xia M, Li X, Wang F, Wang W, et al. Mutations in the genome of the highly pathogenic porcine reproductive and respiratory syndrome virus potentially related to attenuation. *Vet Microbiol.* (2012) 157:50–60. doi: 10.1016/j.vetmic.2011.12.012
- de Lima M, Pattnaik AK, Flores EF, Osorio FA. Serologic marker candidates identified among B-cell linear epitopes of nsp2 and structural proteins of a North American strain of porcine reproductive and respiratory syndrome virus. *Virology*. (2006) 353:410–21. doi: 10.1016/j.virol.2006.05.036
- 32. Zhou YJ, Yua H, Tian ZJ, Liu JX, An TQ, Peng JM, et al. Monoclonal antibodies and conserved antigenic epitopes in the C terminus of GP5 protein of the North American type porcine reproductive and respiratory syndrome virus. *Vet Microbiol.* (2009) 138:1–10. doi: 10.1016/j.vetmic.2009.01.041
- 33. Allende R, Kutish GF, Laegreid W, Lu Z, Lewis TL, Rock DL, et al. Mutations in the genome of porcine reproductive and respiratory syndrome virus responsible for the attenuation phenotype. *Arch Virol.* (2000) 145:1149– 61. doi: 10.1007/s007050070115
- Kappes MA, Faaberg KS. PRRSV structure, replication and recombination: origin of phenotype and genotype diversity. *Virology*. (2015) 479:475– 86. doi: 10.1016/j.virol.2015.02.012
- 35. Shi M, Holmes EC, Brar MS, Leung FC. Recombination is associated with an outbreak of novel highly pathogenic porcine reproductive and respiratory syndrome viruses in China. J Virol. (2013) 87:10904– 7. doi: 10.1128/JVI.01270-13
- Zhang Z, Zhou L, Ge X, Guo X, Han J, Yang H. Evolutionary analysis of six isolates of porcine reproductive and respiratory syndrome virus from a single pig farm: MLV-evolved and recombinant viruses. *Infect Genet Evol.* (2018) 66:111–9. doi: 10.1016/j.meegid.2018.09.024
- 37. Zhang Q, Jiang P, Song Z, Lv L, Li L, Bai J. Pathogenicity and antigenicity of a novel NADC30-like strain of porcine reproductive and

respiratory syndrome virus emerged in China. Vet Microbiol. (2016) 197:93–101. doi: 10.1016/j.vetmic.2016.11.010

- Wang J, Lin S, Quan D, Wang H, Huang J, Wang Y, et al. Full genomic analysis of new variants of porcine reproductive and respiratory syndrome virus revealed multiple recombination events between different lineages and sublineages. *Front Vet Sci.* (2020) 7:603. doi: 10.3389/fvets. 2020.00603
- Sun YF, Zhou L, Bian T, Tian XX, Ren WK, Lu C, et al. Efficacy evaluation of two commercial modified-live virus vaccines against a novel recombinant type 2 porcine reproductive and respiratory syndrome virus. *Vet Microbiol.* (2018) 216:176–82. doi: 10.1016/j.vetmic.2018.02.016
- Meng XJ. Heterogeneity of porcine reproductive and respiratory syndrome virus: implications for current vaccine efficacy and future vaccine development. *Vet Microbiol.* (2000) 74:309– 29. doi: 10.1016/S0378-1135(00)00196-6
- Zhou L, Wang Z, Ding Y, Ge X, Guo X, Yang H. NADC30-like strain of porcine reproductive and respiratory syndrome virus, China. *Emerg Infect Dis.* (2015) 21:2256–7. doi: 10.3201/eid2112.150360
- Han J, Wang Y, Faaberg KS. Complete genome analysis of RFLP 184 isolates of porcine reproductive and respiratory syndrome virus. *Virus Res.* (2006) 122:175–82. doi: 10.1016/j.virusres.20 06.06.003
- 43. Wesley RD, Mengeling WL, Lager KM, Clouser DF, Landgraf JG, Frey ML. Differentiation of a porcine reproductive and respiratory syndrome virus vaccine strain from North American field strains by restriction fragment

length polymorphism analysis of ORF5. J Vet Diagn Invest. (1998) 10:140–4. doi: 10.1177/104063879801000204

44. Stadejek T, Larsen LE, Podgórska K, Bøtner A, Botti S, Dolka I, et al. Pathogenicity of three genetically diverse strains of PRRSV Type 1 in specific pathogen free pigs. *Vet Microbiol.* (2017) 209:13–9. doi: 10.1016/j.vetmic.2017.05.011

Conflict of Interest: The authors declare that the research was conducted in the absence of any commercial or financial relationships that could be construed as a potential conflict of interest.

Publisher's Note: All claims expressed in this article are solely those of the authors and do not necessarily represent those of their affiliated organizations, or those of the publisher, the editors and the reviewers. Any product that may be evaluated in this article, or claim that may be made by its manufacturer, is not guaranteed or endorsed by the publisher.

Copyright © 2022 Liu, Lai, Xu, Yang, Li, Liu, Hunag and Wei. This is an open-access article distributed under the terms of the Creative Commons Attribution License (CC BY). The use, distribution or reproduction in other forums is permitted, provided the original author(s) and the copyright owner(s) are credited and that the original publication in this journal is cited, in accordance with accepted academic practice. No use, distribution or reproduction is permitted which does not comply with these terms.