Original Paper

A 12-Month Follow-Up of the Effects of a Digital Diabetes Prevention Program (VP Transform for Prediabetes) on Weight and Physical Activity Among Adults With Prediabetes: Secondary Analysis

Ryan Batten^{1*}, MSc; Meshari F Alwashmi^{1*}, MSc, PhD; Gerald Mugford^{1*}, BSc, PhD; Misa Nuccio^{2*}, MPH; Angele Besner^{2*}, BSc, ND; Zhiwei Gao^{1*}, MD, MSc, PhD

¹Memorial University of Newfoundland, St John's, NL, Canada

²Virgin Pulse, New York, NY, United States

^{*}all authors contributed equally

Corresponding Author:

Meshari F Alwashmi, MSc, PhD Memorial University of Newfoundland 300 Prince Philip Drive St John's, NL, A1B 3V6 Canada Phone: 1 7096910728 Email: <u>mfa720@mun.ca</u>

Abstract

Background: The prevalence of diabetes is increasing rapidly. Previous research has demonstrated the efficacy of a diabetes prevention program (DPP) in lifestyle modifications that can prevent or delay the onset of type 2 diabetes among individuals at risk. Digital DPPs have the potential to use technology, in conjunction with behavior change science, to prevent prediabetes on a national and global scale.

Objective: The aim of this study is to investigate the effects of a digital DPP (Virgin Pulse [VP] Transform for Prediabetes) on weight and physical activity among participants who had completed 12 months of the program.

Methods: This study was a secondary analysis of retrospective data of adults with prediabetes who were enrolled in VP Transform for Prediabetes for 12 months of the program. The program incorporates interactive mobile computing, remote monitoring, an evidence-based curriculum, behavior tracking tools, health coaching, and online peer support to prevent or delay the onset of type 2 diabetes.

Results: The sample (N=1095) was comprised of people with prediabetes who completed at least 9 months of the VP Transform for Prediabetes program. Participants were 67.7% (n=741) female, with a mean age of 53.6 (SD 9.75) years. After 12 months, participants decreased their weight by an average of 10.9 lbs (5.5%; P<.001) and increased their physical activity by 91.2 (P<.001) minutes.

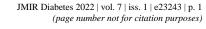
Conclusions: These results suggest that VP Transform for Prediabetes is effective at preventing type 2 diabetes through a significant reduction in body weight and increase of physical activity. Furthermore, these results suggest that the DPP remains effective 12 months after beginning the program. A prospective randomized controlled clinical study is warranted to validate these findings.

(JMIR Diabetes 2022;7(1):e23243) doi: 10.2196/23243

KEYWORDS

mHealth; mobile health; diabetes; DPP; diabetes prevention program; digital health; longitudinal study; prevention; weight loss; physical activity

RenderX



Introduction

Diabetes is associated with considerable economic and social burden [1]. It is one of the leading causes of mortality, disability, and decreased work productivity [2,3]. The global prevalence of type 2 diabetes has been increasing in recent decades [4] as well as the rate of prediabetes [5]. In 2015, 33.9% of adults 18 years or older in the United States had prediabetes [6]. According to an American Diabetes Association panel [7,8], up to 70% of adults with prediabetes will develop type 2 diabetes.

Type 2 diabetes can be managed and prevented using lifestyle change programs. Clinical trial efficacy data demonstrated a marked reduction in progression from prediabetes to type 2 diabetes mellitus among individuals who achieved modest weight loss through lifestyle change focused on dietary change and increased physical activity [9]. Based on these findings, the Centers for Disease Control and Prevention (CDC) launched the National Diabetes Prevention Program to help individuals with prediabetes achieve 5% to 7% body weight loss [10,11]. Diabetes prevention programs (DPPs) have been widely implemented and have been shown to be effective in helping individuals reduce their weight and improve health behaviors such as engaging in physical activity and eating a balanced diet [12-16].

DPPs can reduce the risk of developing type 2 diabetes and, if scaled effectively, have the potential to reduce the prevalence of diabetes [17,18]. Barriers such as transportation and time have been associated with in-person DPPs [19]. The use of digital therapeutics for the delivery of such programs may increase program accessibility and participation [20]. DPPs have also demonstrated a return on investment by preventing diabetes and reducing the need for later stage more costly interventions [21]. Due to their scalability, digital DPPs can be a cost-effective method to lower the risk of developing type 2 diabetes.

Smartphones can deliver effective interventions among various age groups and in many disease areas, including diabetes [22-24]. Mateo et al [24] conducted a systematic review and meta-analysis to compare the efficacy of mobile phone apps with other approaches that promote weight loss and increase physical activity. The authors concluded that mobile phone app-based interventions may be useful tools for weight loss [24]. Studies have shown that innovations in health technology demonstrated positive behavior changes among patients with type 2 diabetes [25,26].

DPPs delivered via mobile health technology can result in weight loss. Chin et al [27] reported 77.9% of participants had a reduction in weight due to the use of a digital DPP, with 22.7% reducing weight by 10%. Albright and Gregg [13] demonstrated the effectiveness of a digital DPP in reducing weight by 11 pounds after 4 months of beginning the program. A systematic review examining 28 studies determined that the average weight loss was approximately 4% [28]. Weight loss in the first 6 months has been associated with a decreased risk of diabetes and associated with a decreased cardiometabolic risk and predictive [27].

Virgin Pulse (VP), a global digital health company, adapted the CDC's Diabetes Prevention Program to a digital model to enable a highly scalable, convenient, and flexible delivery of the CDC program. VP Transform for Prediabetes integrates interactive mobile computing (ie, a smartphone app), wearable tracking devices (ie, activity tracker), remote health monitoring hardware (ie, digital scale), and professional health coaches to effectively address the complex factors that impact health behavior. The program components are described in detail later and outlined in Figure 1. Effectiveness of the digital DPP, VP Transform for Prediabetes (formerly known as Transform), was previously evaluated over a 4-month period resulting in an average weight loss of 13.3 pounds after 4 months [11].



Figure 1. Virgin Pulse Transform for Prediabetes components: a smartphone app with digital tracking and communication tools, a wireless scale, a professional health coach, a private peer community, and an activity tracker.



Current research has predominantly focused on either shorter-term effects of a digital delivery model or longer-term effects of a delivery model on a small sample. This study aims to build upon the 16-week study by examining a larger sample of participants over a longer study period to assess longer-term results from program completion. Using a 12-month study period may help assess the sustainability of the early (4-month) weight loss.

Methods

Design and Setting

The study is a secondary analysis of data collected via the VP Transform for Prediabetes program. Deidentified data were collected from baseline to 12 months. Two outcomes were assessed: weight loss and changes in levels of physical activity. Physical activity was calculated by adding the total reported weekly minutes of physical activity (measured from the Fitbit device).

Intervention: VP Transform for Prediabetes

VP Transform for Prediabetes is a 12-month intervention that uses the CDC's DPP program structure by delivering the program in two phases: the 4 months of high-frequency core intervention followed by 8 months of complementary maintenance programming to support the new health behaviors.

Curriculum

The DPP curriculum is presented in a digital format via a smartphone app and includes survey questions, quizzes, and open-response questions. The lesson curriculum includes topics like eating balanced meals that follow the MyPlate United States Department of Agriculture [29] guidelines, benefits of physical activity and methods to increase it, stress management, social support, and how to maintain healthy lifestyle changes.

The program matches individuals with DPP-certified health coaches who motivate and guide participants to reach their health goals. Health coaches keep participant discussions on track, provide personalized feedback on food logs and physical activity progress, and conduct individualized coaching sessions

```
XSL•FO
RenderX
```

using specialized techniques such as motivational interviewing through private messages, calls, and emails. Quiz responses and open responses are shared with the health coach. Lesson completion is defined as completing the quiz associated with each lesson that is delivered at the end of the content.

Group Support

Participants are placed into private chat groups within the smartphone app to recreate the experience of a group dynamic. An online group discussion allows participants to post questions, reply to comments, and share their experiences and progress. Group discussion is asynchronous, rather than live, to make the intervention more flexible and convenient.

Digital Tracking Tools

A wearable tracking device and digital scale are provided to participants. If a participant is active for more than 15 minutes, the amount of physical activity is automatically captured by the wearable tracking device. In addition, a photo-enabled food diary facilitates tracking of eating behaviors. Participants are asked to track their food by taking a picture of each meal, snack, or drink and uploading it to the app. The health coach reviews the tracking once a week and provides feedback.

Participant Recruitment

VP Transform for Prediabetes participants were recruited via a marketing channel partner. Participants received packages in the mail that included a wireless weight scale by BodyTrace, Inc and a wearable activity tracker by Fitbit, Inc (Flex 2 model).

Eligibility Criteria

Participants were eligible for the digital DPP if they met the following conditions: scored ≥ 9 on the online survey adapted from the CDC prediabetes screening tool or ≥ 5 on the American Diabetes Association risk screening tool and/or indicated prediabetes diagnosis through a recent blood test (self-reported, within the last 12 months); had a BMI of $\geq 25 \text{ kg/m}^2$ ($\geq 23 \text{ kg/m}^2$ if self-identified as Asian); were ≥ 18 years of age; recorded their weight during the program; had a smartphone with an up-to-date operating system; had regular access to Wi-Fi; enrolled in the program between October 2017 and October 2018; had never previously participated in the program; did not have type 1 diabetes, type 2 diabetes, or end stage renal disease; and were not pregnant at the time of enrollment.

In addition to these, the following engagement criteria requirements were applied: time from the first lesson to the last lesson is at least 9 months, where a lesson is defined as completing the quiz or completing a remote session with their coach; has at least two weight readings: a baseline weight reading and a second weight reading, which takes place within a 2-week buffer from day 1 of month 12 and the last day of month 12; and engagement in the Core Phase and Maintenance Phase where engagement events include: stepping on the scale, engaging in a coaching session with a coach, posting in a group chat, logging in at least 3 meals in a lesson period, completing the quiz in 5 of the first 22 (core and biweekly) weeks. An

individual had to have at least two engagement events in months 1 to 5, and at least two engagement events in 3 months between months 6 to 12.

The engagement criteria are adapted from the CDC's Diabetes Prevention Recognition Program (DPRP) requirements (2018). According to the DPRP, participant data must meet the following criteria to be qualified for preliminary or full recognition: attend at least 3 sessions in the first 6 months and whose time from the first session to the last session is at least 9 months, and at least 60% of participants attend at least 3 sessions in months 7 to 12.

Measures

Two outcomes were measured for this study: weight loss and physical activity. Weight loss was calculated in pounds and percent of initial body weight lost. A scale was used to measure weight, with weight loss being calculated as the weight measurement subtracted from the initial body weight. Physical activity was measured using a fitness tracker, which measured daily physical activity in minutes if the activity was at least 15 minutes long. For this study, physical activity was examined as total physical activity per week, calculated as the sum of physical activity each day for each week.

Ethics

The Health Research Ethics Board in Newfoundland and Labrador, Canada reviewed and approved this secondary analysis.

Statistical Analysis

Descriptive Statistics

Frequencies and percentages for categorical variables were used to describe participant demographics, with means and SDs for continuous variables. Analyses were conducted using SAS, version 9.4 (SAS Institute). A P value <.05 was considered statistically significant for all results.


Generalized Estimating Equations

Due to the longitudinal nature of our study design, we used a generalized linear regression with generalized estimating equations, with the exchangeable working correlation structure, to examine the significant association between time in weeks and weight and physical activity during the follow-up period. Weight loss was measured in pounds and percent of body weight lost. Data were analyzed at 6, 9, and 12 months.

Results

Sample Size

Of the 3184 individuals who enrolled in the Transform program, 2089 did not meet the inclusion criteria to be included in the study (Figure 2). After completing month 9 of the program, 13.7% (150/1095) of participants were lost to follow-up by month 12. This response rate is consistent with other studies using online surveys [30].



Batten et al

Figure 2. Participant flow diagram.

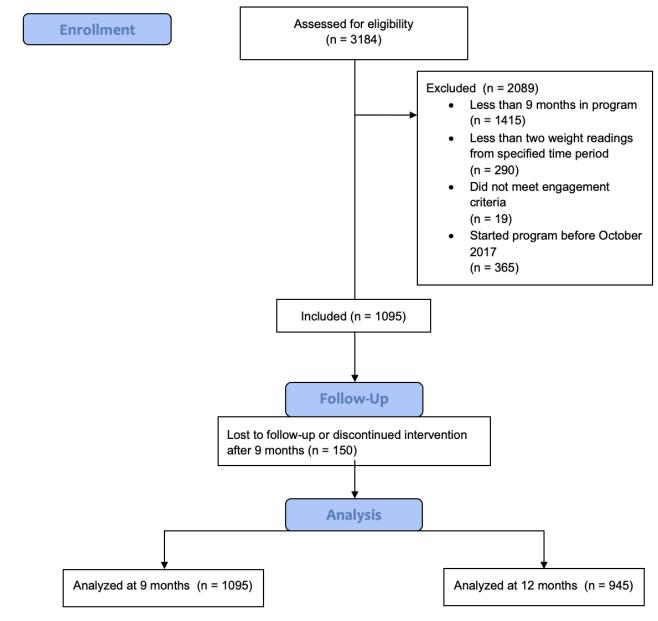
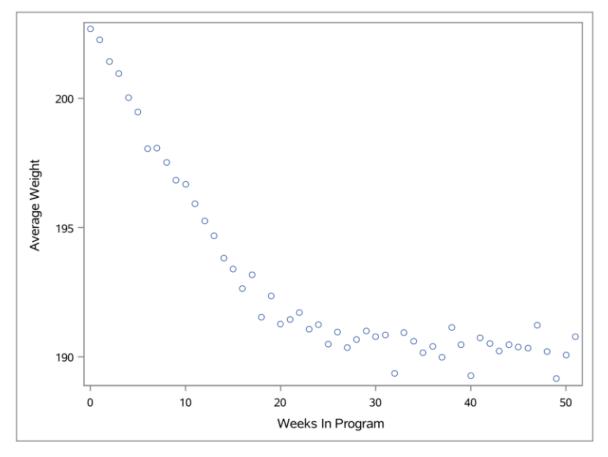




Figure 3. Graph of participants' average weight.



Demographics

A total of 1095 participants (1095/3184, 34.3%) were included in the analysis. Table 1 shows the sample demographics. Our sample had a mean age of 53.6 years and was 67.67% (n=741) female.

Table 1. Participant demographics.

Characteristic	Participants (n=1095)	
Age (years), mean (SD)	53.6 (9.75)	
Sex (female), n (%)	741 (67.67)	
Ethnicity, n (%)		
White	682 (62.28)	
Asian	73 (6.67)	
Black	95 (8.68)	
Other	195 (17.81)	
Missing ^a , n (%)	50 (4.57)	

^aThese participants had missing demographic variables.

Weight Loss

At enrollment, the average starting weight was 204.5 (SD 42.9) lbs. After participation in the VP Transform for Prediabetes program for a minimum of 9 months, the average weight was

191.4 (SD 41.27) lbs, resulting in an average weight loss of 11.4 lbs and 5.5% weight loss. Table 2 shows the results from the generalized estimating equation. Physical activity was significantly associated with weight loss (Table 3).

Table 2. Weight loss and physical activity at 9 months and 12 months.

	Baseline	Mean change baseline to 9 months ^a (n=1095)	Mean change baseline to 12 months ^a (n=945)
Weight (lbs), mean (SD)	204.49 (42.92)	-13.30 (0.56)	-10.88 (0.62)
Weight loss (%), mean (SD)	N/A ^b	-6.60 (0.28)	-5.47 (0.31)
Participants with \geq 5% weight loss, n (%)	N/A	639 (58.35)	552 (58.41)
Weekly physical activity (minutes)	66.97 (3.84)	116.45 (11.47)	91.22 (12.36)

^aAdjusted mean and SE from generalized estimating equation models.

^bN/A: not applicable.

 Table 3. Results from generalized estimating equation.

Outcome measure and parameter	β (SE)	95% CI	<i>P</i> value
Weight loss (lbs)			· · · · · · · · · · · · · · · · · · ·
Intercept	-11.44 (0.29)	-12.02 to -10.87	<.001
Weight (lbs)			
Intercept	199.88 (1.28)	197.38 to 202.39	<.001
Weeks	-0.23 (0.012)	-0.2565 to -0.2085	<.001
Weight loss (%)			
Intercept	-5.47 (0.13)	-5.71 to -5.22	<.001
Weight loss (%)			
Intercept	-3.14 (0.089)	-3.26 to -2.91	<.001
Weeks	-0.11 (0.0054)	-0.1202 to -0.0989	<.001
Physical activity ^a (minutes)			
Intercept	132.94 (4.08)	124.94 to 140.95	<.001
Physical activity ^a (minutes)			
Intercept	167.80 (5.32)	157.38 to 178.23	<.001
Weeks	-1.64 (0.13)	-1.90 to -1.38	<.001
Weight (lbs)			
Intercept	200.43 (1.28)	197.91 to 202.94	<.001
Weeks	-0.24 (0.013)	-0.26 to -0.21	<.001
Physical activity ^a	-0.0032 (0.0010)	-0.0052 to -0.0013	.001
Weight loss (%)			
Intercept	-2.87 (0.12)	-3.05 to -2.59	<.001
Weeks	-0.11 (0.0056)	-0.1230 to -0.1012	<.001
Physical activity	-0.0016 (0.0005)	-0.0025 to -0.0007	.001

^aPhysical activity measured as total weekly physical activity in minutes.

At baseline (n=1095), participant's average total physical activity per week was 66.97 minutes. After participating in the 16-week core curriculum of the program, the average increased

to 154.90 minutes per week (n=1095). At the end of the study period, the average number of physical activity minutes per week was 132.94 (n=945; Table 4).



Table 4. Physical activity results.

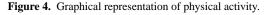
Batten et al

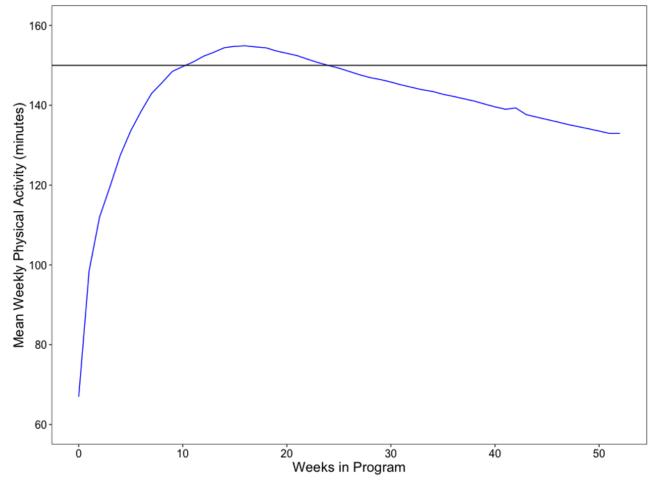
Outcome measure and parameter	β (SE)	95% CI	P value
Baseline			
Physical activity			
Intercept	66.97 (3.84)	59.45 to 74.50	<.001
End of 16-week core curriculum			
Physical activity ^a (minutes)			
Intercept	154.90 (4.80)	145.49 to 164.31	<.001
Physical activity ^a (minutes)			
Intercept	126.11 (5.50)	115.32 to 136.90	<.001
Weeks	3.76 (0.68)	2.43 to 5.10	<.001
After 6 months (24 weeks)			
Physical activity ^a (minutes)			
Intercept	149.97 (4.54)	141.06 to 158.87	<.001
Physical activity ^a (minutes)			
Intercept	148.30 (4.99)	138.53 to 158.07	<.001
Weeks	0.15 (0.27)	-0.38 to 0.6852	.57
End point			
Physical activity ^a (minutes)			
Intercept	132.94 (4.08)	124.94 to 140.95	<.001

^aPhysical activity measured as total weekly physical activity in minutes.

At baseline, the mean physical activity was 66.9 minutes per week (n=1095). After completing the first 16 weeks of the program, participant's average physical activity per week exceeded the 150 minutes per week goal at 154.9 minutes per week (n=1095). At the end of the study period, the physical activity decreased to 132.94 minutes (n=945); however,

participants improved their physical activity by 88 minutes per week compared to baseline after completing the program. Mean weekly physical activity is shown in Figure 4, with participants meeting or exceeding 150 minutes after completing the 16-week core curriculum then decreased during the maintenance phase of the program.





Discussion

Principal Findings

Overall, participants either attained or surpassed the program goals. Weight and physical activity improved after completing 12 months of the VP Transform program. Mean weight decreased throughout the program (Figure 3). Similarly physical activity increased after participating in the 16-week core curriculum, with a slight decrease between month 4 and 12 after completing the program (Figure 4). After 12 months of completing the program, mean weight declined by 10.9 lbs (5.47% of total body weight, n=945), while physical activity per week increased by 65.97 minutes (n=945) compared to baseline. This illustrates that VP Transform for Prediabetes is effective at reducing body weight and improving physical activity after completing the program.

Comparison With Previous Work

Prior data demonstrated the effectiveness of VP Transform after 4 months of completing the program [11]. We extend these findings by reporting results 12 months after beginning the program among a larger cohort of participants (n=945) compared to the previously reported study (n=273).

The mean weight declined by 10.9 lbs (5.47% of total body weight) among VP Transform for Prediabetes participants (n=945) who completed 12 months of the program. These are

```
https://diabetes.jmir.org/2022/1/e23243
```

RenderX

similar to, but slightly higher than, results reported in some previous studies. Sepah et al [31] reported a weight loss of 10 lbs after 12 months or 4.7% weight loss (n=187), Moin et al [30] found a mean weight change of 8.8 lbs after 12 months or 3.7% weight loss (n=268), and Gilis-Januszewska et al [32] found an average weight loss of 4.9 lbs at the 12-month follow-up among 105 participants (average percentage of weight loss not reported).

A systematic review of 22 studies analyzing diabetes prevention lifestyle interventions concluded an average mean weight loss of 5.1 lbs after 12 months [33]. Clinically significant weight loss is defined as at least a 5% reduction in weight from baseline levels [34] and is associated with improvements in cardiometabolic risk factors, such as reduction in blood lipids and improved insulin response [35-37]. Our results suggest that VP Transform for Prediabetes is effective at reducing participants' risk of developing type 2 diabetes through sustained and clinically meaningful weight loss from baseline to 12 months.

It is difficult to compare the results of this study with previously published literature due to different interventions and duration examined. A systematic review by Cotterez et al [37] reported that only 1 study found statistically significant differences in activity levels for participants in web-based programs compared to those in a non-web-based control group. Furthermore, there

is limited objective data regarding the effect of digital DPPs on physical activity [37].

Limitations and Strengths

This study was a retrospective longitudinal cohort study. As a result, results from this study may be due to factors other than VP Transform for Prediabetes. Participants were predominantly female, which may affect the generalizability of the study to both sexes. Additionally, there was also no control group, which would minimize the effect of all confounding variables and would strengthen the correlation between the intervention and the outcomes.

Although physical activity was measured, the intensity level was not differentiated between moderate and vigorous. This affected the ability to evaluate VP Transform for Prediabetes against the physical activity goal of 150 minutes of moderate physical activity each week. Using a Fitbit for physical activity does not account for when an individual is not wearing it. As a result, a reading of 0 may respond to an individual not wearing the device.

The primary strength of this study was the use of objective measurements from activity trackers and a weight scale. This

study had a large sample size, which increases the generalizability of the results. Additionally, the relative lack of attrition during the 12-month period indicates that the impact found in this study is likely sustainable over time, which is a key feature of success in impacting chronic conditions such as diabetes.

Future Studies

Future studies should examine other aspects of the digital DPP, such as work productivity metrics, sleep, and diet. An experimental study should be included to assess the impact of VP Transform for Prediabetes factors on additional health risk outcomes and potential confounding variables such as ethnicity, income, geography, and gender. Examining the effects of specific engagement data could also be included. Lastly, a study examining the economic impact of VP Transform for Prediabetes would be beneficial.

Conclusion

VP Transform for Prediabetes significantly reduces body weight and results in an increase in total weekly physical activity minutes. The study's findings highlight the effectiveness of the program in promoting meaningful changes to participants' behaviors, leading to a reduction in their risk for type 2 diabetes.

Conflicts of Interest

Virgin Pulse Inc funded this study through a partnership with a Mitacs Accelerate grant. MN and AB are full-time employees at Virgin Pulse, Inc. MN and AB were not involved in the analysis or reporting of the data.

References

- Seuring T, Archangelidi O, Suhrcke M. The economic costs of type 2 diabetes: a global systematic review. Pharmacoeconomics 2015 Aug;33(8):811-831 [FREE Full text] [doi: 10.1007/s40273-015-0268-9] [Medline: 25787932]
- Wu C, Hsu L, Wang S. Association of depression and diabetes complications and mortality: a population-based cohort study. Epidemiol Psychiatr Sci 2020 Jan 29;29:e96 [FREE Full text] [doi: 10.1017/S2045796020000049] [Medline: 31992379]
- American Diabetes Association. Economic costs of diabetes in the U.S. in 2017. Diabetes Care 2018 May;41(5):917-928 [FREE Full text] [doi: 10.2337/dci18-0007] [Medline: 29567642]
- 4. International Diabetes Federation. URL: <u>https://www.idf.org/aboutdiabetes/what-is-diabetes/facts-figures.html</u> [accessed 2020-08-03]
- 5. Tabák AG, Herder C, Rathmann W, Brunner EJ, Kivimäki M. Prediabetes: a high-risk state for diabetes development. Lancet 2012 Jun 16;379(9833):2279-2290. [doi: 10.1016/S0140-6736(12)60283-9] [Medline: 22683128]
- 6. National Diabetes Statistics Report, 2020. Centers for Disease Control and Prevention. URL: <u>https://www.cdc.gov/diabetes/</u> <u>data/statistics-report/index.html</u> [accessed 2020-08-03]
- Tabish SA. Is diabetes becoming the biggest epidemic of the twenty-first century? Int J Health Sci (Qassim) 2007 Jul;1(2):V-VIII [FREE Full text] [Medline: 21475425]
- 8. Tuso P. Prediabetes and lifestyle modification: time to prevent a preventable disease. Perm J 2014;18(3):88-93 [FREE Full text] [doi: 10.7812/TPP/14-002] [Medline: 25102521]
- 9. Lindström J, Louheranta A, Mannelin M, Rastas M, Salminen V, Eriksson J, Finnish Diabetes Prevention Study Group. The Finnish Diabetes Prevention Study (DPS): lifestyle intervention and 3-year results on diet and physical activity. Diabetes Care 2003 Dec;26(12):3230-3236. [doi: 10.2337/diacare.26.12.3230] [Medline: 14633807]
- Knowler WC, Barrett-Connor E, Fowler SE, Hamman RF, Lachin JM, Walker EA, Diabetes Prevention Program Research Group. Reduction in the incidence of type 2 diabetes with lifestyle intervention or metformin. N Engl J Med 2002 Mar 07;346(6):393-403 [FREE Full text] [doi: 10.1056/NEJMoa012512] [Medline: 11832527]
- 11. Alwashmi MF, Mugford G, Abu-Ashour W, Nuccio M. A digital diabetes prevention program (Transform) for adults with prediabetes: secondary analysis. JMIR Diabetes 2019 Jul 26;4(3):e13904 [FREE Full text] [doi: 10.2196/13904] [Medline: 31350833]
- 12. Delahanty LM. Weight loss in the prevention and treatment of diabetes. Prev Med 2017 Nov;104:120-123. [doi: 10.1016/j.ypmed.2017.07.022] [Medline: 28757449]

- Albright AL, Gregg EW. Preventing type 2 diabetes in communities across the U.S.: the National Diabetes Prevention Program. Am J Prev Med 2013 Apr;44(4 Suppl 4):S346-S351 [FREE Full text] [doi: 10.1016/j.amepre.2012.12.009] [Medline: 23498297]
- 14. Whittemore R. A systematic review of the translational research on the Diabetes Prevention Program. Transl Behav Med 2011 Sep;1(3):480-491 [FREE Full text] [doi: 10.1007/s13142-011-0062-y] [Medline: 24073067]
- 15. Wu T, Gao X, Chen M, van Dam RM. Long-term effectiveness of diet-plus-exercise interventions vs. diet-only interventions for weight loss: a meta-analysis. Obes Rev 2009 May;10(3):313-323. [doi: 10.1111/j.1467-789X.2008.00547.x] [Medline: 19175510]
- 16. Joe J, Demiris G. Older adults and mobile phones for health: a review. J Biomed Inform 2013 Oct;46(5):947-954 [FREE Full text] [doi: 10.1016/j.jbi.2013.06.008] [Medline: 23810858]
- 17. Diabetes Prevention Program (DPP) Research Group. The Diabetes Prevention Program (DPP): description of lifestyle intervention. Diabetes Care 2002 Dec;25(12):2165-2171 [FREE Full text] [doi: 10.2337/diacare.25.12.2165] [Medline: 12453955]
- Tuomilehto J, Lindström J, Eriksson JG, Valle TT, Hämäläinen H, Ilanne-Parikka P, Finnish Diabetes Prevention Study Group. Prevention of type 2 diabetes mellitus by changes in lifestyle among subjects with impaired glucose tolerance. N Engl J Med 2001 May 03;344(18):1343-1350. [doi: <u>10.1056/NEJM200105033441801</u>] [Medline: <u>11333990</u>]
- Kim SE, Castro Sweet CM, Cho E, Tsai J, Cousineau MR. Evaluation of a digital diabetes prevention program adapted for low-income patients, 2016-2018. Prev Chronic Dis 2019 Nov 27;16:E155 [FREE Full text] [doi: 10.5888/pcd16.190156] [Medline: 31775010]
- 20. Iyengar V, Wolf A, Brown A, Close K. Challenges in diabetes care: can digital health help address them? Clin Diabetes 2016 Jul;34(3):133-141 [FREE Full text] [doi: 10.2337/diaclin.34.3.133] [Medline: 27621530]
- 21. Herman WH, Hoerger TJ, Brandle M, Hicks K, Sorensen S, Zhang P, Diabetes Prevention Program Research Group. The cost-effectiveness of lifestyle modification or metformin in preventing type 2 diabetes in adults with impaired glucose tolerance. Ann Intern Med 2005 Mar 01;142(5):323-332 [FREE Full text] [doi: 10.7326/0003-4819-142-5-200503010-00007] [Medline: 15738451]
- 22. Juen J, Cheng Q, Schatz B. A natural walking monitor for pulmonary patients using mobile phones. IEEE J Biomed Health Inform 2015 Jul;19(4):1399-1405. [doi: 10.1109/JBHI.2015.2427511] [Medline: 25935052]
- 23. Zhang J, Song YL, Bai CX. MIOTIC study: a prospective, multicenter, randomized study to evaluate the long-term efficacy of mobile phone-based Internet of Things in the management of patients with stable COPD. Int J Chron Obstruct Pulmon Dis 2013;8:433-438. [doi: 10.2147/COPD.S50205] [Medline: 24082784]
- 24. Flores Mateo G, Granado-Font E, Ferré-Grau C, Montaña-Carreras X. Mobile phone apps to promote weight loss and increase physical activity: a systematic review and meta-analysis. J Med Internet Res 2015 Nov 10;17(11):e253 [FREE Full text] [doi: 10.2196/jmir.4836] [Medline: 26554314]
- 25. Tao D, Or CK. Effects of self-management health information technology on glycaemic control for patients with diabetes: a meta-analysis of randomized controlled trials. J Telemed Telecare 2013 Apr;19(3):133-143. [doi: 10.1177/1357633X13479701] [Medline: 23563018]
- 26. Sakane N, Sato J, Tsushita K, Tsujii S, Kotani K, Tsuzaki K, Japan Diabetes Prevention Program (JDPP) Research Group. Prevention of type 2 diabetes in a primary healthcare setting: three-year results of lifestyle intervention in Japanese subjects with impaired glucose tolerance. BMC Public Health 2011 Jan 17;11(1):40 [FREE Full text] [doi: 10.1186/1471-2458-11-40] [Medline: 21235825]
- 27. Chin SO, Keum C, Woo J, Park J, Choi HJ, Woo J, et al. Successful weight reduction and maintenance by using a smartphone application in those with overweight and obesity. Sci Rep 2016 Nov 07;6:34563. [doi: <u>10.1038/srep34563</u>] [Medline: <u>27819345</u>]
- Zapata BC, Fernández-Alemán JL, Idri A, Toval A. Empirical studies on usability of mHealth apps: a systematic literature review. J Med Syst 2015 Mar;39(2):1. [doi: <u>10.1007/s10916-014-0182-2</u>] [Medline: <u>25600193</u>]
- 29. MyPlate: United States Department of Agriculture. URL: <u>https://www.choosemyplate.gov</u> [accessed 2020-05-13]
- Moin T, Damschroder LJ, AuYoung M, Maciejewski ML, Havens K, Ertl K, et al. Results from a trial of an online diabetes prevention program intervention. Am J Prev Med 2018 Nov;55(5):583-591 [FREE Full text] [doi: 10.1016/j.amepre.2018.06.028] [Medline: 30262149]
- Sepah SC, Jiang L, Ellis RJ, McDermott K, Peters AL. Engagement and outcomes in a digital Diabetes Prevention Program: 3-year update. BMJ Open Diabetes Res Care 2017;5(1):e000422. [doi: 10.1136/bmjdrc-2017-000422] [Medline: 28948027]
- 32. Gilis-Januszewska A, Lindström J, Tuomilehto J, Piwońska-Solska B, Topór-Mądry R, Szybiński Z, et al. Sustained diabetes risk reduction after real life and primary health care setting implementation of the diabetes in Europe prevention using lifestyle, physical activity and nutritional intervention (DE-PLAN) project. BMC Public Health 2017 Feb 15;17(1):198 [FREE Full text] [doi: 10.1186/s12889-017-4104-3] [Medline: 28202029]
- 33. Dunkley AJ, Bodicoat DH, Greaves CJ, Russell C, Yates T, Davies MJ, et al. Diabetes prevention in the real world: effectiveness of pragmatic lifestyle interventions for the prevention of type 2 diabetes and of the impact of adherence to guideline recommendations: a systematic review and meta-analysis. Diabetes Care 2014 Apr;37(4):922-933. [doi: 10.2337/dc13-2195] [Medline: 24652723]

```
https://diabetes.jmir.org/2022/1/e23243
```

RenderX

- Swift DL, Johannsen NM, Lavie CJ, Earnest CP, Blair SN, Church TS. Effects of clinically significant weight loss with exercise training on insulin resistance and cardiometabolic adaptations. Obesity (Silver Spring) 2016 Apr;24(4):812-819. [doi: 10.1002/oby.21404] [Medline: 26935138]
- Douketis JD, Macie C, Thabane L, Williamson DF. Systematic review of long-term weight loss studies in obese adults: clinical significance and applicability to clinical practice. Int J Obes (Lond) 2005 Oct;29(10):1153-1167. [doi: 10.1038/sj.ijo.0802982] [Medline: 15997250]
- 36. Blackburn G. Effect of degree of weight loss on health benefits. Obes Res 1995 Sep;3 Suppl 2:211s-216s [FREE Full text] [doi: 10.1002/j.1550-8528.1995.tb00466.x] [Medline: 8581779]
- Cotter AP, Durant N, Agne AA, Cherrington AL. Internet interventions to support lifestyle modification for diabetes management: a systematic review of the evidence. J Diabetes Complications 2014;28(2):243-251 [FREE Full text] [doi: 10.1016/j.jdiacomp.2013.07.003] [Medline: 24332469]

Abbreviations

CDC: Centers for Disease Control and Prevention DPP: diabetes prevention program DPRP: Diabetes Prevention Recognition Program VP: Virgin Pulse

Edited by K Mizokami-Stout, D Griauzde; submitted 05.08.20; peer-reviewed by TV Duong; comments to author 16.09.20; revised version received 20.11.20; accepted 17.11.21; published 14.01.22

Please cite as:

PMID:

Batten R, Alwashmi MF, Mugford G, Nuccio M, Besner A, Gao Z A 12-Month Follow-Up of the Effects of a Digital Diabetes Prevention Program (VP Transform for Prediabetes) on Weight and Physical Activity Among Adults With Prediabetes: Secondary Analysis JMIR Diabetes 2022;7(1):e23243 URL: https://diabetes.jmir.org/2022/1/e23243 doi: 10.2196/23243

©Ryan Batten, Meshari F Alwashmi, Gerald Mugford, Misa Nuccio, Angele Besner, Zhiwei Gao. Originally published in JMIR Diabetes (https://diabetes.jmir.org), 14.01.2022. This is an open-access article distributed under the terms of the Creative Commons Attribution License (https://creativecommons.org/licenses/by/4.0/), which permits unrestricted use, distribution, and reproduction in any medium, provided the original work, first published in JMIR Diabetes, is properly cited. The complete bibliographic information, a link to the original publication on https://diabetes.jmir.org/, as well as this copyright and license information must be included.

