

GOPEN ACCESS

Citation: Buggisch P, Heiken H, Mauss S, Weber B, Jung M-C, Görne H, et al. (2021) Barriers to initiation of hepatitis C virus therapy in Germany: A retrospective, case-controlled study. PLoS ONE 16(5): e0250833. https://doi.org/10.1371/journal. pone.0250833

Editor: Chen-Hua Liu, National Taiwan University Hospital, TAIWAN

Received: November 13, 2020

Accepted: April 14, 2021

Published: May 10, 2021

Copyright: © 2021 Buggisch et al. This is an open access article distributed under the terms of the Creative Commons Attribution License, which permits unrestricted use, distribution, and reproduction in any medium, provided the original author and source are credited.

Data Availability Statement: All relevant data are within the manuscript, except for the raw demographic and clinical information. Demographic and clinical information cannot be shared publicly as it potentially contains sensitive information. This clinical trial data can be requested by any qualified researchers who engage in rigorous, independent scientific research, and will be provided following review and approval of a research proposal and Statistical Analysis Plan (SAP) and execution of a Data Sharing Agreement (DSA). Data requests can be submitted at any time **RESEARCH ARTICLE**

Barriers to initiation of hepatitis C virus therapy in Germany: A retrospective, casecontrolled study

Peter Buggisch^{1*}, Hans Heiken², Stefan Mauss³, Bernd Weber⁴, Maria-Christina Jung⁵, Herbert Görne⁶, Renate Heyne⁷, Holger Hinrichsen⁸, Dennis Hidde⁹, Bettina König⁹, Ana Gabriela Pires dos Santos¹⁰, Claus Niederau¹¹, Thomas Berg¹²

ifi-Institute for Interdisciplinary Medicine, Hamburg, Germany, 2 Private Practice, Hanover, Germany,
Center for HIV and Hepatogastroenterology, Düsseldorf, Germany, 4 Praxiszentrum Friedrichsplatz /
Competence Center Addiction, Kassel, Germany, 5 Liver Centre, Munich, Germany, 6 MediZentrum
Hamburg, Praxis für Suchtmedizin, Hamburg, Germany, 7 Leberzentrum am Checkpoint, Berlin, Germany,
Centre for Gastroenterology and Hepatology, Kiel, Germany, 9 AbbVie Deutschland GmbH & Co. KG,
Wiesbaden, Germany, 10 AbbVie Inc., North Chicago, Illinois, United States of America, 11 Katholisches
Klinikum Oberhausen, St. Josef-Hospital, Klinik für Innere Medizin, Akademisches Lehrkrankenhaus der
Universität Duisburg-Essen, Oberhausen, Germany, 12 Division of Hepatology, Department of Medicine II,
Leipzig University Medical Center, Leipzig, Germany

* buggisch@ifi-medizin.de

Abstract

Despite the availability of highly effective and well-tolerated direct-acting antivirals, not all patients with chronic hepatitis C virus infection receive treatment. This retrospective, multicentre, noninterventional, case-control study identified patients with chronic hepatitis C virus infection initiating (control) or not initiating (case) treatment at 43 sites in Germany from September 2017 to June 2018. It aimed to compare characteristics of the two patient populations and to identify factors involved in patient/physician decision to initiate/not initiate chronic hepatitis C virus treatment, with a particular focus on historical barriers. Overall, 793 patients were identified: 573 (72%) who received treatment and 220 (28%) who did not. In 42% of patients, the reason for not initiating treatment was patient wish, particularly due to fear of treatment (17%) or adverse events (13%). Other frequently observed reasons for not initiating treatment were in accordance with known historical barriers for physicians to initiate therapy, including perceived or expected lack of compliance (14.5%), high patient age (10.9%), comorbidities (15.0%), alcohol abuse (9.1%), hard drug use (7.7%), and opioid substitution therapy (4.5%). Patient wish against therapy was also a frequently reported reason for not initiating treatment in the postponed (35.2%) and not planned (47.0%) subgroups; of note, known historical factors were also common reasons for postponing treatment. Real-world and clinical trial evidence is accumulating, which suggests that such historical barriers do not negatively impact treatment effectiveness. Improved education is key to facilitate progress towards the World Health Organization target of eliminating viral hepatitis as a major public health threat by 2030.

and the data will be accessible for 12 months, with possible extensions considered. For more information on the process, or to submit a request, visit the following link: https://www.abbvie.com/ our-science/clinical-trials/clinical-trials-data-andinformation-sharing/data-and-information-sharingwith-qualified-researchers.html or contact Michael Brune from AbbVie Inc. (Michael.E.Brune@abbvie. com).

Funding: AbbVie sponsored the study, and also contributed to its design, and participated in the collection, analysis, and interpretation of the data and in the writing, reviewing, and approval of the manuscript. No additional external funding was received for this study. The specific roles of the authors are articulated in the 'author contributions' section.

Competing interests: PB has served as a speaker, a consultant and an advisory board member for AbbVie, Falk, Gilead, Intercept, Merck/MSD, and Norgine, and has received research funding from AbbVie, Falk, Gilead, Intercept, Merck/MSD, and Norgine. HH has served as a speaker and an advisory board member for AbbVie, Gilead, Janssen, MSD, and ViiV Healthcare. SM has served as a speaker and an advisory board member for AbbVie, Gilead, Janssen, and MSD. HG has served as a speaker and a consultant for AbbVie, Gilead, and Sanofi-Aventis; he has served as a speaker and an advisory board member for AbbVie, Gilead, and MSD. DH is an employee of AbbVie Inc and may own stocks and shares in AbbVie Inc. BK is an employee of AbbVie Inc and may own stocks and shares in AbbVie Inc. AGPS is an employee of AbbVie Inc and may own stocks and shares in AbbVie Inc. CN has served as a speaker, a consultant and an advisory board member for AbbVie, Alexion, Biogen, Bristol-Myers Squibb, Falk, Gilead, Janssen, MSD, Sanofi-Genzyme, and Shire-Takeda and has received research funding from AbbVie, Alexion, Biogen, Bristol-Myers Squibb, Falk, Gilead, Janssen, MSD, Sanofi-Genzyme, and Shire-Takeda. TB has served as a speaker and a consultant for AbbVie, Alexion, Bayer, Bristol-Myers Squibb, Eisai, Gilead, Humedics, Intercept, Ipsen, Janssen, Merck/MSD, Novartis, and Sequana Medical, and has received research funding from AbbVie, Alexion, Bayer, Bristol-Myers Squibb, Eisai, Gilead, Humedics, Intercept, Ipsen, Janssen, Merck/MSD, Novartis, and Sequana Medical. AbbVie sponsored the study, and also contributed to its design, and participated in the collection, analysis, and interpretation of the data and in the writing, reviewing, and approval of the manuscript. This does not alter our adherence to PLOS ONE policies on sharing data and

Introduction

In recent years, the treatment landscape for chronic hepatitis C (CHC) virus infection has been dramatically improved with the advent of all-oral, interferon-free, direct-acting antiviral (DAA) therapies [1, 2]. Since 2016, three pangenotypic DAA regimens–sofosbuvir/velpatasvir, sofosbuvir/velpatasvir/voxilaprevir, and glecaprevir/pibrentasvir (G/P)–have been approved for the treatment of CHC by the European Medicines Agency [3–5]. These regimens achieve high rates of sustained virologic response (>95%) with good safety profiles [2, 6-12], and as such are recommended by international guidelines [13, 14].

Effective treatment with DAAs can reduce the risk of complications of CHC, including hepatocellular carcinoma, hepatic decompensation, and liver transplantation [15–17]. Furthermore, DAAs can be prescribed by a wide range of health care professionals (HCPs) experienced in treating patients with hepatitis C virus (HCV), including general practitioners and specialists across different relevant disciplines (eg, hepatologists, infectious disease experts, and addiction specialists).

Despite these advances, 71 million people globally are chronically infected with HCV, up to 80% of whom remain undiagnosed [18]. In 2016, the World Health Organization (WHO) adopted their "Global Health Sector Strategy on Viral Hepatitis, 2016–2021," setting a target of eliminating viral hepatitis as a major public health threat by 2030 by reducing new chronic infections by 90% and mortality from CHC by 65% [19]. However, few countries are on target to meet WHO elimination targets by 2030 [20].

Germany has one of the largest number of CHC cases in Europe commensurate with its large population size [1, 21]. Most cases are reported in injecting drug users (with a high HCV prevalence in new injectors), human immunodeficiency virus (HIV) coinfected men who have sex with men, and migrants from high HCV endemicity regions [22, 23]. An integrated strategy for HIV, hepatitis B and C, and other sexually transmitted infections was published in 2016 [8]. Before the COVID-19 pandemic and its disruption to the access to health care, Germany was on track to meet the WHO elimination target of 2030 [11], likely as a result of no restrictions on access to CHC treatment for diagnosed patients and universal reimbursement [9, 23].

Globally, despite the availability of effective therapies, many patients diagnosed with CHC remain untreated [24]. It is therefore important to investigate the reasons for a lack of treatment initiation in a real-world setting, from both the patient perspective and physician perspective, who may view historical barriers as reasons not to start or to postpone therapy (eg, comorbidities, older age, and drug use) [25]. The first CURRENT-C study conducted in Germany in 2014 provided some insight, demonstrating that patient choice was the most cited reason for not initiating CHC therapy, although this was conducted in the interferon/early DAA era [25].

Here, we present the results from a study investigating the baseline characteristics of patients diagnosed with CHC who received treatment compared with those who did not in the current era of DAAs. We identified reasons for physicians not initiating CHC treatment, including for patients with postponed treatment or no treatment planned at all. In particular, our focus was on physician-based historical barriers, with the reasons identified in the first CURRENT-C study used to inform this investigation.

Methods

Study design

This was a retrospective, noninterventional, case-control study involving patients attending 43 medical centres experienced in the treatment of CHC infection in Germany. The study was

materials. There are no patents, products in development or marketed products associated with this research to declare.

conducted in compliance with local ethics committee approval, local laws and regulations, and The Guidelines for Good Pharmacoepidemiology Practices in noninterventional studies. The study protocol was approved by the Ethics Committee of Ärztekammer Westfalen-Lippe (reference number 2014-395-f-S). All participants gave written informed consent prior to study inclusion.

The overall study duration was at least 20 months and consisted of a 10-month retrospective observation period followed by a 10-month documentation period. During the retrospective observation period (1 September 2017–30 June 2018), patients attended the medical centre at least once and a treatment decision was made. These patients were then enrolled in the study during a 10-month documentation period: 9 months for patient enrolment and retrospective data collection (1 July 2018–31 March 2019) followed by a month for data correction (April 2019). The final day of data collection was 31 March 2019.

Study participants

Patient data were either collected as part of the CURRENT-C 2.0 (CC 2.0) study or from the German Hepatitis C registry (DHC-R). This study included all patients with CHC (HCV–ribo-nucleic acid positive for at least 6 months) aged 18 years or older at the start of the documentation period who consulted their HCP during the observation period at least once. Patients were excluded if they had acute HCV infection or had received treatment for CHC infection within 3 months before the start of the planned observation period.

Cases comprised patients for whom a decision not to treat the CHC infection was made by either the HCP or patient; controls were patients for whom a decision was made by HCP in agreement with the patient to start treatment. Cohorts of up to four controls for each case were selected by simple random sampling. For sites enrolling treated patients in the DHC-R, controls were selected with data from the German registry.

Study endpoints and data collection

The primary objective of this study was to assess reasons for not initiating therapy in patients with CHC infection in Germany. Secondary objectives were to analyse patient and disease characteristics of untreated patients with CHC infection, document the proportion of patients with CHC infection who did not receive treatment, and evaluate decisions not to initiate treatment by type of study site.

Patient chart review data were collected from each site via electronic case report forms. Where patients had multiple visits to the HCP during the observation period, data from the final visit were analysed. Patient baseline characteristics were evaluated and categorised according to whether or not treatment was started. This included patient demographics, vital signs, disease characteristics, risk factors, treatment history, comorbidities, and comedications.

Reasons behind treatment decisions for CHC infection were collected. When opting for no immediate start of treatment for CHC infection, physicians were asked to complete a structured, multiple-choice questionnaire, in which reasons for not treating were determined a priori. The questionnaire presented a number of possible categories (eg, comorbidity) and subreasons (eg, coronary heart disease, psychiatric disease, etc.) behind the choice. Multiple categories and subreasons could be selected and there was no possibility to include any additional response.

Study site data were collected via a site survey. This survey included site-specific characteristics such as location and specialisation, the annual and total number of patients with CHC infection, type of setting (ie, hospital- versus office-based clinic), and annual number of patients with CHC infection who were treated. To limit potential selection bias of the study sites not being representative of all HCP practices in Germany, study site selection covered a range of national regions as well as smaller and larger sites according to patient numbers, together with private practices and academic sites. The ratio of case to controls was selected to counter the potential limitation of the case-control study design.

Statistical analysis

It was expected that approximately 5–10% of patients with CHC infection would not receive treatment. Therefore, the study planned to enrol a maximum of 1,000 patients with CHC infection (not exceeding 800 controls, and 200 cases) in order to detect an association between any predictive factor and the therapy decision. A Chi-square test was used for sample size calculations based on a power of 80% at a significance level of 5%, with an odds ratio of 2. Missing data were excluded from analyses. Subgroups analysed were patients with postponed treatment or had no treatment planned among those who did not receive therapy.

Case-control data were analysed descriptively using counts and percentages for categorical variables. In a first step, linear univariate regression analyses (binary, "treated" versus "untreated") were performed to identify possible associations between patient characteristic and treatment initiation. These included the following parameters: sex, age, genotype 1a, genotype 1b, alcohol use, smoker status, cannabis use, injecting drug use, other illicit drug use, opioid substitution therapy (OST), cirrhosis status, infection with HCV via drugs, treatment history, employment status, heavy alcohol use (>40 g/d for males, >30 g/d for females), HIV coinfection, and psychiatric comorbidity. Multivariate logistics regression analyses with backward elimination were performed to assess the reasons for not initiating therapy, and only included significant parameters from the univariate linear regression analyses for which a documentation status with >75% valid information was available. The F-test for the multivariate regression analyses were set up with a minimum significance level of F as entry criterion (significance level 0.05) and a maximum significance level of F as an exclusion criterion for the elimination of a variable (significance level 0.1); up to 20 iterations were calculated.

Results

Characteristics of patients who did or did not receive treatment

In the participating centres, during the observation period, a total of 2,760 patients received HCV DAA therapy and 2,150 patients under care did not receive HCV DAA therapy. Of these, a total of 793 patients were included in the study; 394 (49.7%) and 399 (50.3%) from CC 2.0 and DHC-R, respectively. A total of 573 (72.3%; CC 2.0: n = 174, DHC-R: n = 399) patients received treatment and 220 (27.7%; CC 2.0: n = 220, DHC-R: n = 0) did not. Similar proportions of patients not initiating treatment were observed in hospital-based settings (20/95, 21%) and in office-based clinics (200/698, 29%). In total, 513 patients (64.7%) were male, 639 (80.6%) were treatment-naïve, 116 (14.6%) had compensated cirrhosis, and 2 patients (0.3%) had decompensated cirrhosis. In 25 (3.2%) patients, the cirrhosis status was not documented. The mode of infection was reported for 567 patients, of whom 65.4% were infected via drug use (intravenous/nasal); and 14.5%, 8.5%, 8.5%, and 3.2% via blood products, sexual transmission, surgical or medical intervention, and other routes, respectively.

Descriptive comparisons of the proportion of patients showed that a significantly higher proportion of untreated versus treated patients were heavy alcohol users (18.2% vs 12.2% respectively; P = 0.001). Significantly higher proportions of patients who did not receive treatment compared with those who did receive treatment had a history of cannabis use (P = 0.002) and injecting drug use (P < 0.001) and were on OST (P < 0.001), were older (<40 years or 40–

60 years vs >60 years; P < 0.001) and of female gender (P = 0.001), while significantly fewer patients who did not receive treatment were infected with genotype 3 HCV versus all other genotypes (P = 0.046) (Table 1). Furthermore, significantly more patients who did not receive therapy compared with those who did receive therapy had any comorbidity (P < 0.001), including cardiovascular disease (P = 0.001), psychiatric disease (P = 0.001) and HIV coinfection (P < 0.001) (Table 2). No difference in the rate of cirrhosis (P = 0.925) was observed between the two groups, but significantly more patients who received treatment had fibrosis (P = 0.001) (Fig 1).

Reasons against initiating treatment

Patient perspective. Patient wish against therapy was the most frequently reported patient's reason for not initiating treatment (42.3%), particularly due to fear of treatment (17.3%) or fear of adverse events (13.2%) (Table 3). However, patient wish was a reason in significantly fewer people who inject drugs compared with those who do not (29.2% [14/48] vs 50.0% [64/128]; P = 0.013), and in numerically fewer patients on OST (35.5% [33/93] vs 47.2% [60/127] respectively; P = 0.081).

Patients aged \geq 40 years expressed a wish against therapy significantly more often than patients aged <40 years because of fear of treatment (20.2% [35/173] vs 6.4% [3/47]; *P* = 0.03) or fear of side effects (16.2% [28/173] vs 2.1% [1/47]; *P* = 0.01). These reasons were also more common in patients with a longer compared with shorter duration of infection: the average duration of infection in patients not initiating treatment due to a lack of disease activity (26 years, n = 6), fear of adverse events (22 years, n = 18), fear of treatment (21 years, n = 19) or patient wish (20 years, n = 40) was, on average, numerically longer than that of the overall population (18 years, n = 106). The percentage of patients who expressed a wish against therapy was significantly higher in female patients (51.0% [50/98] than in male patients (35.2% [43/122]; *P* = 0.019).

Physician-based historical barriers. The other frequently observed reasons for not initiating treatment were in accordance with the known historical barriers for physicians not to start therapy, including perceived or expected lack of compliance (14.5%), high patient age (10.9%), comorbidities (15.0%), alcohol abuse (9.1%), hard drug abuse (7.7%) and OST (4.5%). In patients who were heavy alcohol users, 45.0% (18/40) did not receive therapy because of their alcohol abuse. Of 56 patients who had concomitant psychiatric disease, treatment was not initiated by the physician in 19 (33.9%) because of perceived or expected lack of compliance, compared with 13/164 (7.9%) of those without this comorbidity.

Historical physician-based barriers were also among significant predictors of not initiating treatment in univariate logistics regression analyses. These were high age (\leq 60 years vs >60 years; *P* < 0.001), HIV coinfection (*P* <0.001), psychiatric comorbidity (*P* = 0.001), cannabis use (*P* = 0.001), injecting drug use (*P* <0.001), other illicit drug use (*P* <0.001), and OST (*P* <0.001) (Table 4). Additional significant predictors of not initiating treatment were unemployment (*P* <0.001) and female sex (*P* = 0.001). Older age (*P* <0.001), female sex (*P* <0.001), HIV coinfection (*P* <0.001), injecting drug use (*P* = 0.001), and OST (*P* = 0.001), emission of the treatment were unemployment (*P* <0.001) and female sex (*P* = 0.001). Older age (*P* <0.001), female sex (*P* <0.001), HIV coinfection (*P* <0.001), injecting drug use (*P* = 0.001), and OST (*P* = 0.001) were still significant predictors of not initiating treatment in multivariate logistics regression analyses.

Reasons for not initiating therapy were also analysed from the perspective of the physician's medical specialisation (ie, hepatologists or gastroenterologists, infectious disease experts and addiction specialists) and type of clinical medical setting (ie, hospital- or office-based clinic). Fear of treatment or adverse events and patient age were the most common reasons for hepatologists or gastroenterologists to not initiate treatment, compared with the other specialties; use of hard drugs or continued drug use, alcohol abuse, OST, and poor compliance were also common for addiction specialists (Fig 2). Presence of other comorbidities was the most

Table 1. Clinical characteristics and demographics in patients with CHC infection.

Characteristic	Patients	ment			
	receiving treatment	Overall	Patients	Patients with	
	(n = 573)	(n = 220)	with postponed treatment (n = 88)	no treatment planned (n = 132)	
Male sex	391 (68.2)	122 (55.5) ^a	56 (63.6)	66 (50.0)	
Age, y, median (range)	50.0 (18-87)	51.5 (21–95)	47.0 (21–79)	56.0 (25–95)	
<40	150 (26.2)	47 (21.4)	26 (29.5)	21 (15.9)	
40-60	321 (56.0)	97 (44.1)	46 (52.3)	51 (38.6)	
>60	102 (17.8)	76 (34.5) ^a	16 (18.2)	60 (45.5)	
HCV genotype ^{b,c,d}					
1	328 (57.2)	130 (59.1)	42 (47.7)	88 (66.7)	
la	189 (33.0)	57 (25.9)	24 (27.3)	33 (25.0)	
1b	131 (22.9)	65 (29.5)	14 (15.9)	51 (38.6)	
2	26 (4.5)	10 (4.5)	4 (4.5)	6 (4.5)	
3	185 (32.3)	55 (25.0) ^a	27 (30.7)	28 (21.2)	
4	26 (4.5)	11 (5.0)	7 (8.0)	4 (3.0)	
5	1 (0.2)	1 (0.5)	0 (0)	1 (0.8)	
6	0 (0.0)	2 (0.9)	1 (1.1)	1 (0.8)	
HIV coinfection	40 (7.0)	39 (17.7) ^a	18 (20.5)	21 (15.9)	
HCV treatment-naïve	458 (79.9)	181 (82.3)	72 (81.8)	109 (82.6)	
Cirrhotic	86 (15.0)	32 (14.5)	16 (18.2)	16 (12.1)	
Non-cirrhotic	471 (82.2)	179 (81.4)	68 (77.3)	111 (84.1)	
Alcohol intake,	70 (12.2)	40 (18.2) ^a	24 (27.3)	16 (12.1)	
>40 g/day (men) or					
>30 g/day (women)					
History of cannabis use	53 (9.2)	37 (16.8) ^a	22 (25.0)	15 (11.4)	
History of injecting	45 (7.9)	48 (21.8) ^a	31 (35.2)	17 (12.9)	
drug use					
Opioid substitution therapy	166 (29.0)	93 (42.3) ^a	50 (56.8)	43 (32.6)	
Any comorbidity	438 (76.4)	199 (90.5) ^a	79 (89.8)	120 (90.9)	
Platelets ^e , μL, median (range)	207,000	209,000	205,000	219,000	
	(34,000-1,570,000)	(20,000-467,000)	(30,000-453,000)	(20,000-467,000)	
Employed					
Yes	215 (37.5)	48 (21.8)	25 (28.4)	23 (17.4)	
No	247 (43.1)	143 (65.0) ^a	49 (55.7)	94 (71.2)	
Unknown	111 (19.4)	29 (13.2)	14 (15.9)	15 (11.4)	
Educational level					
Secondary school certificate (Hauptschule)	104 (18.2)	43 (19.5)	26 (29.5)	17 (12.9)	
Secondary school certificate (Realschule)	91 (15.9)	22 (10.0)	11 (12.5)	11 (8.3)	
High school graduation certificate (Abitur)	28 (4.9)	10 (4.5)	4 (4.5)	6 (4.5)	
University degree	22 (3.8)	5 (2.3)	3 (3.4)	2 (1.5)	
Unknown	328 (57.2)	140 (63.6)	44 (50.0)	96 (72.7)	

Data are n (%) unless otherwise stated.

 $^{a}P < 0.05.$

 ${}^{\rm b}P$ = 0.127 (received treatment vs treatment not received, two-sided Chi-square test).

^cTreatment received, n = 570; treatment not received, n = 209; treatment postponed, n = 81; no treatment planned, n = 128.

^dPercentages refer to total group.

^eTreatment received, n = 532; treatment not received, n = 206; treatment postponed, n = 81; no treatment planned n = 125. CHC, chronic hepatitis C virus; HCV, hepatitis C virus; HIV, human immunodeficiency virus.

https://doi.org/10.1371/journal.pone.0250833.t001

Table 2. Comorbidities in patients with CHC infection.

Comorbidity ^a	Patients	Patients not initiating treatment			
	receiving treatment	Overall	Patients	Patients with	
	(n = 573)	(n = 220)	with postponed treatment	no treatment planned	
			(n = 88)	(n = 132)	
Diabetes mellitus	39 (6.8)	19 (8.6)	5 (5.7)	14 (10.6)	
Type I	4 (0.7)	2 (0.9)	0 (0.0)	2 (1.5)	
Type II	35 (6.1)	17 (7.7)	5 (5.7)	12 (9.1)	
Skin disorder	7 (1.2)	15 (6.8)	5 (5.7)	10 (7.6)	
History of any drug abuse	220 (38.4)	101 (45.9) ^b	53 (60.2)	48 (36.4)	
Current	25 (4.4)	33 (15.0)	16 (18.2)	17 (12.9)	
Former	80 (14.0)	20 (9.1)	13 (14.8)	7 (5.3)	
Opioid substitution therapy	166 (29.0)	93 (42.3) ^c	50 (56.8)	43 (32.6)	
Cardiovascular disease	95 (16.6)	59 (26.8) ^c	12 (13.6)	47 (35.6)	
Coronary heart disease/angina pectoris/myocardial infarction	12 (2.1)	22 (10.0)	3 (3.4)	19 (14.4)	
Other	89 (15.5%)	49 (22.3)	9 (10.2)	40 (30.3)	
Thyroid disorder	42 (7.3)	14 (6.4)	4 (4.5)	10 (7.6)	
Psychiatric disease	88 (15.4)	56 (25.5) ^c	29 (33.0)	27 (20.5)	
Depression	66 (11.5)	31 (14.1)	15 (17.0)	16 (12.1)	
Psychosis	15 (2.6)	8 (3.6)	6 (6.8)	2 (1.5)	
Other psychatric disease	20 (3.5)	27 (12.3)	14 (15.9)	13 (9.8)	
Chronic kidney disease	19 (3.3)	12 (5.5)	5 (5.7)	7 (5.3)	
Dialysis	10 (1.7)	12 (5.5)	5 (5.7)	7 (5.3)	
No dialysis	9 (1.6)	0 (0.0)	0 (0.0)	0 (0.0)	
Malignant disease	13 (2.3)	17 (7.7)	3 (3.4)	14 (10.6)	
Non-liver related	11 (1.9)	14 (6.4)	2 (2.3)	12 (9.1)	
Liver related	6 (1.0)	4 (1.8)	1 (1.1)	3 (2.3)	
HIV coinfection	40 (7.0)	39 (17.7) ^c	18 (20.5)	21 (15.9)	
Hepatitis B virus coinfection	16 (2.8)	10 (4.5)	2 (2.3)	8 (6.1)	
Neurological disorder	15 (2.6)	9 (4.1)	2 (2.3)	7 (5.3)	
Post stroke	1 (0.2)	5 (2.3)	0 (0.0)	5 (3.8)	
Other comorbidity	245 (42.8)	85 (38.6)	21 (23.9)	64 (48.5)	

All data are n (%).

^aMultiple comorbidities of the same overall group could be selected.

 ${}^{b}P = 0.054.$

 cP <0.05 (received treatment vs treatment not received, two-sided Chi-square test).

CHC, chronic hepatitis C virus; HIV, human immunodeficiency virus.

https://doi.org/10.1371/journal.pone.0250833.t002

common reason for hospital-based physicians to not initiate treatment; patient's preference (predominantly because of fear of treatment or adverse events), poor compliance, and continued drug abuse were the most common reasons reported in office-based clinics (Fig 3).

Characteristics of patients with postponed treatment or had no treatment planned

Of those not initiating treatment, 88 (40.0%) postponed treatment and 132 (60.0%) had no treatment planned (Table 1). A greater proportion of patients in the no-planned-treatment group were aged 60 years and older compared with the postponed treatment group (aged <40 years or 40–60 years vs >60 years; P < 0.001) and were infected with genotype 1b (P < 0.001).

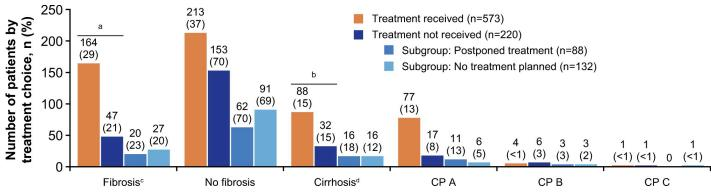


Fig 1. Fibrosis and cirrhosis status in patients with CHC virus infection. ${}^{a}P = 0.001$; ${}^{b}P = 0.925$ (received treatment vs treatment not received, two-sided Chi-square test); ^cFibrosis status was unknown in 6–196 (7–34%) of patients; ${}^{d}CP$ status was unknown in 2–8 (0.7–5%) of patients with cirrhosis. CHC, chronic hepatitis C virus; CP, Child-Pugh.

https://doi.org/10.1371/journal.pone.0250833.g001

However, a greater proportion of patients with postponed treatment compared with no treatment planned were heavy alcohol users (P = 0.025), had a history of cannabis use (P = 0.034) and injecting drug use (P < 0.001), and were on OST (P < 0.001). No difference in the rate of

Table 3. Reasons reported for not initiating CHC treatment (>4% of patients).

Reason ^a	Patients not initiating treatment					
	Overall	Patients	Patients with no treatment planned			
		with postponed treatment				
	(n = 220)	(n = 88)	(n = 132)			
Patient wish ^a	93 (42.3)	31 (35.2)	62 (47.0) ^b			
Fear of treatment ^c	38 (17.3)	11 (12.5)	27 (20.5)			
Fear of adverse events	29 (13.2)	13 (14.8)	16 (12.1)			
Lack of illness insight/acceptance	25 (11.4)	4 (4.5)	21 (15.9) ^d			
Family- or job-related reasons	17 (7.7)	11 (12.5)	6 (4.5) ^d			
Special personal reasons	22 (10.0)	8 (9.1)	14 (10.6)			
ack of compliance	32 (14.5)	14 (15.9)	18 (13.6)			
High patient age	24 (10.9)	0 (0.0)	24 (18.2) ^d			
Ongoing drug abuse ^{a,e}	33 (15.0)	23 (26.1)	10 (7.6) ^d			
Alcohol abuse	20 (9.1)	14 (15.9)	6 (4.5) ^d			
Hard drug abuse ^f	17 (7.7)	11 (12.5)	6 (4.5) ^d			
Opioid substitution therapy	10 (4.5)	8 (9.1)	2 (1.5) ^d			
Any comorbidity ^g	33 (15.0)	10 (11.4)	23 (17.4)			
Psychiatric illness	17 (7.7)	10 (11.4)	7 (5.3)			
ack of disease progression	13 (5.9)	3 (3.4)	10 (7.6)			
Other reasons	24 (10.9)	7 (8.0)	17 (12.9)			

All data are n (%)

^aMultiple selections were allowed.

 ${}^{b}P = 0.084.$

^cFear of treatment consisted of intrinsic anxiety related to treatment, eg, loss of control, disruption of daily activities, etc.

 ^{d}P <0.05 (postponed treatment vs no planned treatment, two-sided Chi-square test).

^eIncluding alcohol abuse, hard drug abuse, soft drug abuse and opioid substitution therapy.

^fHeroine, amphetamine, cocaine, designer drugs (or none of these selected).

^gExcludes drug abuse, alcohol abuse and psychiatric disease.

CHC, chronic hepatitis C virus.

https://doi.org/10.1371/journal.pone.0250833.t003

fibrosis or cirrhosis was observed between the two subgroups (P = 0.938 and P = 0.201, respectively) (Fig 1).

Reasons against initiating treatment

Patient perspective. Patient wish against therapy was the most frequently reported patient's reason for not initiating treatment in the postponed (35.2%) and not planned (47.0%) subgroups, though the difference was not significant (P = 0.084) (Table 3). A significantly higher proportion of patients with no treatment planned had a lack of illness insight/acceptance compared with those with postponed treatment (P = 0.009).

Physician-based historical barriers. The proportion of patients with older age as a reason to not receive treatment was higher for no treatment planned compared with those with postponed treatment (P < 0.001) (Table 3). Reasons that were significantly higher in the postponed treatment group were a history of alcohol abuse (P = 0.004), hard drug abuse (P = 0.030), or ongoing drug abuse including alcohol (P < 0.001) and OST (P = 0.008).

Table 4. Univariate an	d multivariate ana	lyses of pree	lictive factors f	for initiating Cl	HC treatment.
------------------------	--------------------	---------------	-------------------	-------------------	---------------

	P value	OR	95% CI
Parameter			
Univariate analysis			
Sex, male vs female	0.001	1.726	1.255-2.374
Age, \leq 60 years vs >60 years	< 0.001	2.437	1.716-3.461
Genotype 1b vs other genotypes	0.051	0.707	0.498-1.002
Genotype 1a vs other genotypes	0.054	1.407	0.994-1.994
Alcohol use, yes vs no	0.902	0.978	0.691-1.386
Smoker			
Current smoker vs nonsmoker	0.658	0.922	0.643-1.321
Current smoker vs ex-smoker	0.848	1.071	0.534-2.147
Cannabis use, yes vs no	0.001	0.443	0.276-0.711
Injecting drug use, yes vs no	< 0.001	0.234	0.149-0.368
Other illicit drug use, yes vs no	< 0.001	0.264	0.161-0.432
Opioid substitution therapy, yes vs no	< 0.001	0.557	0.403-0.769
Cirrhosis, no vs yes	0.925	1.021	0.657-1.587
Possible mode of infection with HCV: drugs (IV or nasal), no vs yes	0.261	1.195	0.876-1.632
Treatment history, no vs yes	0.456	0.926	0.758-1.133
Employment, yes vs no	< 0.001	2.593	1.783-3.772
Heavy alcohol use >40g/d (m), >30g/d (f), yes vs no	0.01	1.786	1.148-2.777
HIV coinfection, yes vs no	< 0.001	0.348	0.217-0.558
Psychiatric comorbidity yes vs no	0.001	0.531	0.364-0.776
Multivariate analysis ^a			
Age, ≤ 60 years vs > 60 years	< 0.001	6.258	3.586-10.921
Sex, male vs female	< 0.001	2.450	1.534-3.912
HIV coinfection, no vs yes	< 0.001	0.194	0.094-0.403
Injecting drug use, yes vs no	0.001	0.310	0.155-0.617
Opioid substitution therapy, yes vs no	0.001	0.373	0.205-0.678
Other illicit drug use, yes vs no	0.051	0.486	0.236-1.002
Psychiatric comorbidity, no vs yes	0.076	0.612	0.356-1.052

^aMultivariate logistics regression analyses with backward elimination for significant parameters with at least 75% valid cases (n = 585).

CHC, chronic hepatitis C virus; CI, confidence interval; HCV, hepatitis C virus; IV, intravenous; OR, odds ratio.

https://doi.org/10.1371/journal.pone.0250833.t004

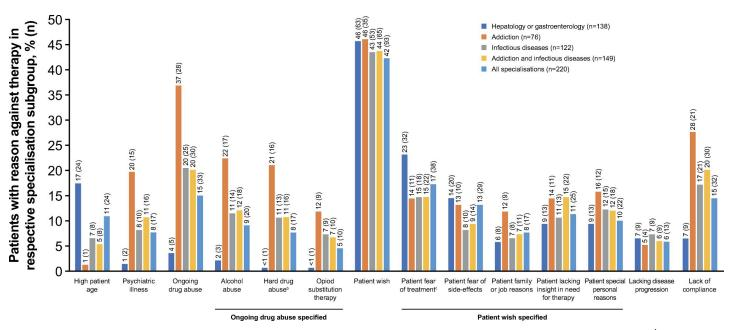


Fig 2. Reasons (>4% of patients) for not initiating treatment by physician's medical specialisation^a. ^aAs specified by site, multiple selections allowed; ^bHeroine, amphetamine, cocaine, designer drugs (or none of these selected); ^cFear of treatment consisted of intrinsic anxiety related to treatment, eg, loss of control, disruption of daily activities, etc.

https://doi.org/10.1371/journal.pone.0250833.g002

Discussion

In this real-world retrospective, noninterventional, case-control study, 27.7% of documented patients with CHC infection did not receive treatment. One of the main reasons for not initiating therapy was patient wish against treatment, particularly due to fear of treatment. However,

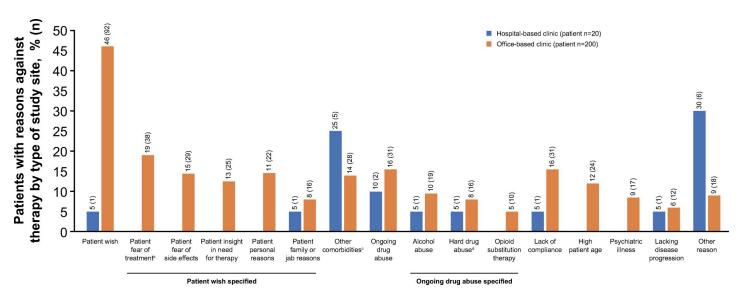


Fig 3. Reasons (>4% patients) for not initiating treatment by type of study site^a. ^aMultiple selections were allowed; ^bFear of treatment consisted of intrinsic anxiety related to treatment, eg, loss of control, disruption of daily activities, etc; ^cInclude decompensated disease, coronary heart disease, diabetes, skin disorders, immunological-inflammatory disorder, neurological disorder, and human immunodeficiency coinfection; ^dHeroine, amphetamine, cocaine, designer drugs (or none of these selected).

https://doi.org/10.1371/journal.pone.0250833.g003

known historical barriers for physicians to initiate therapy were also still common reasons for patients not to receive or to postpone treatment.

The retrospective design of this study with consecutive patient selection minimises the risk of selection bias [26]. Furthermore, the real-world setting utilising data from physicians of a range of specialties, in both private practices and academic sites, provides insight into the care cascade of patients diagnosed with CHC in clinical practice. The large number of patients included overall enhances the validity of the observations reported, albeit there were relatively low numbers of patients within the individual subgroups. Limitations of the study include the reliance on retrospectively analysed electronic patient data, which are not directly obtained from patients and may be inconsistently recorded or have missing data, a caveat of many real-world, retrospective studies. For example, further characterisation of whether active drug use affects barriers to treatment is likely to be of interest, but was not captured in this study. Furthermore, the primary objective of this study (ie, reasons for not initiating therapy) is subjective, thus inherently prone to bias. Finally, the limited follow-up duration of the study necessitates the need for further studies to characterise the patient journey related to future treatment decisions.

Despite the wide availability of effective DAAs to treat HCV, a substantial proportion of patients diagnosed with CHC infection are still not initiating indicated treatment [27-30]. Patient preference seems to play a key role in this lack of initiation in clinical practice. The original CURRENT-C study, conducted in the interferon/early DAA era [25], reported that 24% of patients diagnosed with CHC infection refused treatment, primarily for fear of treatment toxicity or for family or job reasons [25]. Of those patients delaying treatment to a later date, the vast majority (80%) were said to be waiting until the approval of broadly accessible interferon-free therapies [25]. However, our findings show that despite the availability of DAAs, many patients diagnosed with CHC still did not receive treatment. Furthermore, compared with the earlier CURRENT-C study, in a greater proportion of patients who did not receive therapy, the choice was made to not initiate therapy at all, rather than postponing to a later date [25]. In addition to this, the proportion of patients not initiating treatment as a result of patient preference in the present study is almost twice that reported in the earlier study [25]. Notably, the historical barriers to treatment initiation identified in the first CURRENT-C study (older age, drug use, and comorbidities), involving patients for whom clinical and realworld evidence now support use [31-36], were still evident in this investigation. Fear of treatment and adverse events were also important reasons for not initiating treatment, but given that DAAs are orally administered and have good safety profiles [2, 6-12], in clinical practice these are likely to be essentially the same reason.

Several other studies have also investigated potential barriers to HCV treatment. Concerns regarding adherence of patients to both treatment and care appointments are supported by other retrospective studies of patients with CHC that have shown as many as 30–67% of patients diagnosed with CHC and not initiating treatment did so as a result of poor adherence to clinic appointments or loss to follow-up [27, 37]. Similar to this study, others have also shown that advanced age [25], comorbidities (in particular psychiatric illness), as well as alcohol and drug abuse [37], can be associated with nontreatment in patients with CHC [27, 28]. One recent study detailing physician attitudes towards CHC treatment in patients receiving opioid agonist treatment (OAT) in the United States, cited the perceived need for stable alcohol use and OAT, concerns regarding adherence, and challenging and marginalised patient lives as potential barriers to CHC treatment in this population [29].

Despite differences between interferon-based and interferon-free therapy, a previous prospective cohort study of more than 13,000 patients and 434 physicians conducted in Germany during the interferon era (2003–2008) reported similar barriers to treatment with pegylated interferon- α 2a/ribavirin as seen with DAAs [38]. Patient wish was the most common reason against initiating treatment (63%). Among these patients, lack of understanding of the need of therapy, family and job problems, and fear of side effects were frequently reported reasons. The latter was mentioned more often by women than men (30% vs 19%; P < 0.001). Alcohol or drug abuse and comorbid diseases (depression was the most commonly reported) were also frequent treatment barriers. Lack of liver disease, symptoms, and fibrosis, as well as normal alanine aminotransferase levels were reasons mentioned by patients who did not see the need for treatment.

This study, as well as a US study conducted in the interferon era, showed a lower uptake of treatment in women compared with men [38, 39], in agreement with the present analysis conducted in the DAA era. The sex factor was unexpected because men have been shown to have a lower use of medical services than women both in the United States [40] and Germany [41]. Therefore, good knowledge and care about health issues per se do not necessarily increase treatment uptake for HCV in the interferon era. Interestingly and unexpectedly, the same picture is still true in the era of DAA therapy that lacks almost all side-effects previously observed with interferon-based therapies. A possible explanation behind the low treatment uptake among women in this study might be explained by the higher median age of women versus men: 56.0 vs 47.5 years; mean (standard deviation) 59.4 (17.4) vs 50.8 (15.5) years, respectively, P = 0.0001. Data in this study show that older age is a significant predictor for not initiating therapy, where the most frequent reasons against therapy were wish against treatment and old patient age.

This study provides insight into which patients do not receive treatment of CHC infection and the reasons for noninitiation. Although geographically limited to patients in Germany, the results are likely to be relevant to CHC patients in other countries, including those with a similarly high HCV burden, such as Italy, France, and the United Kingdom [1], or those with similarly open access to DAAs, such as The Netherlands [9].

A key finding of this study is that known historical barriers (eg, perceived or expected lack of compliance, high patient age, HIV coinfection, psychiatric comorbidities, alcohol abuse, hard drug use, and OST) for physicians to initiate therapy remain despite the availability of highly effective DAAs. When examining reasons for not initiating treatment by type of clinical setting (ie, hospital- or office-based clinic) and/or speciality of the physician, known barriers seem to be consistent with the typical patient populations treated in each setting/speciality rather than different access to care. For example, patients treated in hospitals tend to have more comorbidities than those attending office-based clinics, and addiction specialists will care for patients with ongoing drug/alcohol abuse and psychiatric illness. Several historical factors, such as drug or alcohol abuse, are also associated with a greater likelihood that treatment will be postponed rather than not initiated at all. However, evidence from real-world registries, postmarketing observational studies, and clinical trials suggests that DAAs are highly effective in patients whose circumstances would have historically prevented or led to postponed DAA treatment. For example, recent real-world studies report that glecaprevir/pibrentasvir achieved sustained virologic response at posttreatment Week 12 (SVR12) rates of >93.4% even in the presence of a psychiatric disorder, drug use (active, recent, or former), OST, and alcohol dependence or abuse, with a rate of \geq 90.9% reported, even in patients with lower than 90% treatment adherence [31, 34, 36]. High SVR12/24 rates were also observed in patients on OST treated with elbasvir/grazoprevir (98.4%) [33] and DAAs in general (96%) [32] in further data from the real-world DHC-R registry, and in patients on OAT in the CO-STAR clinical trial (96%) [35]. Similarly, in a Phase IV clinical trial, high SVR12 rates were observed in heavy drinkers treated with ledipasvir/sofosbuvir (93.3%) [42]. Given the effectiveness of DAA-treatment in such patient populations, there is a need to educate physicians that barriers that have historically prevented or led to postponed treatment should be removed.

Educating patients about the importance of CHC treatment is also crucial, particularly as decisions regarding treatment initiation may be based on false information. The current study has provided further insight into patient populations who should be targeted for education, and the concerns that need to be addressed (eg, fear of treatment). Such education has potential to encourage more patients to initiate CHC treatment and improve adherence to both treatment and clinic appointment schedules. Supporting this concept, a study in rural China showed that HCV education markedly improved acceptance of antiviral therapy [43]. Moreover, HCV education of drug users on methadone maintenance treatment significantly increased treatment interest (P < 0.001) in a Malaysian study [44]. Education regarding the potential consequences of disease progression in the absence of treatment is also important, especially as a fear of treatment or side effects was associated with a longer disease duration in this study. The latter increases the risk of serious complications of CHC infection, such as hepatic decompensation or hepatocellular carcinoma [17, 45, 46]. In this real-world study, 28% of the documented patients with chronic HCV infection did not receive indicated CHC treatment, despite the availability of effective pangenotypic interferon-free DAAs. Nonmedical reasons, such fear of treatment, were frequently cited as the reason for treatment noninitiation. Whilst this study confirms that historical barriers to HCV treatment remain, evidence is accumulating that not initiating or postponing treatment in such patients is unwarranted because treatment is highly effective. Overcoming known historical barriers, as well as educating hesitant patients and encouraging physician-patient discussion regarding the importance of treatment, are imperative to drive efforts towards meeting the WHO target of eliminating viral hepatitis as a major public health threat by 2030 [19].

Acknowledgments

The authors would like to express their gratitude to the patients who participated in this study and their families, as well as all the investigators and their research staff. Glecaprevir was identified by AbbVie and Enanta. Writing support was provided by Susan Brackenridge, PhD, and Jennifer Mayes, PhD, of Fishawack Communications Ltd.

Author Contributions

- **Conceptualization:** Peter Buggisch, Hans Heiken, Stefan Mauss, Bernd Weber, Maria-Christina Jung, Herbert Görne, Renate Heyne, Holger Hinrichsen, Bettina König, Claus Niederau, Thomas Berg.
- **Data curation:** Peter Buggisch, Hans Heiken, Stefan Mauss, Bernd Weber, Maria-Christina Jung, Herbert Görne, Renate Heyne, Holger Hinrichsen, Claus Niederau, Thomas Berg.
- **Formal analysis:** Peter Buggisch, Hans Heiken, Stefan Mauss, Bernd Weber, Maria-Christina Jung, Herbert Görne, Renate Heyne, Holger Hinrichsen, Dennis Hidde, Bettina König, Ana Gabriela Pires dos Santos, Claus Niederau, Thomas Berg.
- **Funding acquisition:** Peter Buggisch, Hans Heiken, Stefan Mauss, Bernd Weber, Maria-Christina Jung, Herbert Görne, Renate Heyne, Holger Hinrichsen, Bettina König, Ana Gabriela Pires dos Santos, Claus Niederau, Thomas Berg.
- **Resources:** Peter Buggisch, Hans Heiken, Stefan Mauss, Bernd Weber, Maria-Christina Jung, Herbert Görne, Renate Heyne, Holger Hinrichsen, Dennis Hidde, Bettina König, Ana Gabriela Pires dos Santos, Claus Niederau, Thomas Berg.

- Supervision: Peter Buggisch, Hans Heiken, Stefan Mauss, Bernd Weber, Maria-Christina Jung, Herbert Görne, Renate Heyne, Holger Hinrichsen, Dennis Hidde, Bettina König, Claus Niederau, Thomas Berg.
- Writing original draft: Peter Buggisch, Hans Heiken, Stefan Mauss, Bernd Weber, Maria-Christina Jung, Herbert Görne, Renate Heyne, Holger Hinrichsen, Dennis Hidde, Bettina König, Ana Gabriela Pires dos Santos, Claus Niederau, Thomas Berg.
- Writing review & editing: Peter Buggisch, Hans Heiken, Stefan Mauss, Bernd Weber, Maria-Christina Jung, Herbert Görne, Renate Heyne, Holger Hinrichsen, Dennis Hidde, Bettina König, Ana Gabriela Pires dos Santos, Claus Niederau, Thomas Berg.

References

- Cooke GS, Andrieux-Meyer I, Applegate TL, Atun R, Burry JR, Cheinquer H, et al. Accelerating the elimination of viral hepatitis: a *Lancet Gastroenterology & Hepatology* Commission. Lancet Gastroenterol Hepatol. 2019; 4(2):135–84. https://doi.org/10.1016/S2468-1253(18)30270-X PMID: 30647010
- Li G, De Clercq E. Current therapy for chronic hepatitis C: The role of direct-acting antivirals. Antiviral Res. 2017; 142:83–122. https://doi.org/10.1016/j.antiviral.2017.02.014 PMID: 28238877
- Gilead Sciences, Inc. EPCLUSA (sofosbuvir/velpatasvir) Summary of Product Characteristics [cited 2020 May]. Available from: https://www.ema.europa.eu/documents/product-information/epclusa-eparproduct-information en.pdf.
- Gilead Sciences, Inc. VOSEVI (sofosbuvir/velpatasvir/voxilaprevir) Summary of Product Characteristics [cited 2020 May]. Available from: https://www.ema.europa.eu/documents/product-information/ vosevi-epar-product-information_en.pdf.
- AbbVie, Inc. MAVIRET (glecaprevir/pibrentasvir) Summary of Product Characteristics [cited 2020 May]. Available from: https://www.ema.europa.eu/documents/product-information/maviret-epar-productinformation_en.pdf.
- Asselah T, Kowdley KV, Zadeikis N, Wang S, Hassanein T, Horsmans Y, et al. Efficacy of glecaprevir/ pibrentasvir for 8 or 12 weeks in patients with hepatitis C virus genotype 2, 4, 5, or 6 infection without cirrhosis. Clin Gastroenterol Hepatol. 2018; 16(3):417–26. <u>https://doi.org/10.1016/j.cgh.2017.09.027</u> PMID: 28951228
- Berg T, Naumann U, Stoehr A, Sick C, John C, Teuber G, et al. Real-world effectiveness and safety of glecaprevir/pibrentasvir for the treatment of chronic hepatitis C infection: data from the German Hepatitis C-Registry. Aliment Pharmacol Ther. 2019; 49(8):1052–9. https://doi.org/10.1111/apt.15222 PMID: 30874328
- Federal Ministry of Health. Integrated strategy for HIV, hepatitis B and C, and other sexually transmitted infections 2019 [October 2019]. Available from: http://www.emcdda.europa.eu/system/files/ attachments/9470/5%20DE_Integrated%20Strategy_HIV_HEP_STI.pdf.
- Leblebicioglu H, Arends JE, Ozaras R, Corti G, Santos L, Boesecke C, et al. Availability of hepatitis C diagnostics and therapeutics in European and Eurasia countries. Antiviral Res. 2018; 150:9–14. <u>https:// doi.org/10.1016/j.antiviral.2017.12.001</u> PMID: 29217468
- Puoti M, Foster GR, Wang S, Mutimer D, Gane E, Moreno C, et al. High SVR12 with 8-week and 12week glecaprevir/pibrentasvir therapy: an integrated analysis of HCV genotype 1–6 patients without cirrhosis. J Hepatol. 2018; 69(2):293–300. https://doi.org/10.1016/j.jhep.2018.03.007 PMID: 29551706
- Razavi H, Pawlotsky JM, Lazarus J, Feld JJ, Bao C, Pires Dos Santos AG, et al. Global timing of hepatitis C virus elimination in high-income countries: an updated analysis. Presented at EASL 2020. THU-365 2020 [cited 2020 May]. Available from: https://ilc-congress.eu/wp-content/uploads/2020/05/ILC-2020-Early-Released-Abstracts.pdf.
- Zeuzem S, Foster GR, Wang S, Asatryan A, Gane E, Feld JJ, et al. Glecaprevir-pibrentasvir for 8 or 12 weeks in HCV genotype 1 or 3 infection. N Engl J Med. 2018; 378(4):354–69. https://doi.org/10.1056/ NEJMoa1702417 PMID: 29365309
- EASL recommendations on treatment of hepatitis C 2016. J Hepatol. 2017; 66(1):153–94. Epub 2016/ 09/27. https://doi.org/10.1016/j.jhep.2016.09.001 PMID: 27667367
- AASLD-IDSA. HCV guidance: Recommendations for testing, managing, and treating hepatitis C. Available at: http://www.hcvguidelines.org. Accessed May 2020.
- 15. Cabibbo G, Celsa C, Calvaruso V, Petta S, Cacciola I, Cannavo MR, et al.; on behalf of Rete Sicilia Selezione Terapia–HCV (RESIST-HCV) and Italian Liver Cancer (ITA.LI.CA.) Group. Direct-acting

antivirals after successful treatment of early hepatocellular carcinoma improve survival in HCV-cirrhotic patients. J Hepatol. 2019; 71(2):265–73. https://doi.org/10.1016/j.jhep.2019.03.027 PMID: 30959157

- Kanwal F, Kramer J, Asch SM, Chayanupatkul M, Cao Y, El-Serag HB. Risk of hepatocellular cancer in HCV patients treated with direct-acting antiviral agents. Gastroenterology. 2017; 153(4):996–1005 e1. https://doi.org/10.1053/j.gastro.2017.06.012 PMID: 28642197
- Young K, Liu B, Bhuket T, Gish RG, Wong RJ. Improved liver transplant waitlist mortality and lower risk of disease progression among chronic hepatitis C patients awaiting liver transplantation after the introduction of direct-acting antiviral therapies in the United States. J Viral Hepat. 2019; 26(3):350–61. https://doi.org/10.1111/jvh.13039 PMID: 30412318
- World Health Organization (WHO). Global Hepatitis Report 2017. Geneva: World Health Organization; 2017. Licence: CC BY-NC-SA 3.0 IGO. [cited March 2019]. Available from: <u>https://apps.who.int/iris/</u> bitstream/handle/10665/255016/9789241565455-eng.pdf;jsessionid= 525893E0A2C6FEDEE194AAEBC45058A6?sequence=1.
- World Health Organization. Global health sector strategy on viral hepatitis, 2016–2021 2016 [May 2020]. Available from: https://apps.who.int/iris/bitstream/handle/10665/246177/WHO-HIV-2016.06-eng.pdf;jsessionid=B789DC827B02AF7A18F792AB221CF0D5?sequence=1.
- Razavi H, Sanchez Gonzalez Y, Pangerl A, Cornberg M. Global timing of hepatitis C virus elimination: estimating the year countries will achieve the World Health Organization elimination targets. Presented at EASL 2019. SAT-260 [cited 2020 May]. Available from: https://www.postersessiononline.eu/ 173580348_eu/congresos/ILC2019/aula/-SAT_260_ILC2019.pdf.
- Falla AM, Ahmad AA, Duffell E, Noori T, Veldhuijzen IK. Estimating the scale of chronic hepatitis C virus infection in the EU/EEA: a focus on migrants from anti-HCV endemic countries. BMC Infect Dis. 2018; 18(1):42. https://doi.org/10.1186/s12879-017-2908-5 PMID: 29338702
- 22. Enkelmann J, Gassowski M, Nielsen S, Wenz B, Ross S, Marcus U, et al.; DRUCK Study group. High prevalence of hepatitis C virus infection and low level of awareness among people who recently started injecting drugs in a cross-sectional study in Germany, 2011–2014: missed opportunities for hepatitis C testing. Harm Reduct J. 2020; 17(1):7. https://doi.org/10.1186/s12954-019-0338-y PMID: 31924208
- Zimmermann R, Kollan C, Ingiliz P, Mauss S, Schmidt D, Bremer V. Real-world treatment for chronic hepatitis C infection in Germany: Analyses from drug prescription data, 2010–2015. J Hepatol. 2017; 67 (1):15–22. https://doi.org/10.1016/j.jhep.2017.01.024 PMID: 28189752
- Lombardi A, Mondelli MU.; ESCMID Study Group for Viral Hepatitis (ESGVH). Hepatitis C: is eradication possible? Liver Int. 2019; 39(3):416–26. https://doi.org/10.1111/liv.14011 PMID: 30472772
- Huppe D, Buggisch P, Christensen S, Heiken H, Mauss S, Naumann U, et al. Chronic hepatitis C patients prior to broad access to interferon-free treatments in Germany. Z Gastroenterol. 2016; 54 (8):740–7. https://doi.org/10.1055/s-0042-106731 PMID: 27529525
- Thompson CB, Panacek EA. Research study designs: non-experimental. Air Medical Journal. 2007; 26 (1):18–22. https://doi.org/10.1016/j.amj.2006.10.003 PMID: 17210489
- 27. Al-Khazraji A, Patel I, Saleh M, Ashraf A, Lieber J, Malik R. Identifying barriers to the treatmentof chronic hepatitis C infection. Dig Dis. 2019:1–7.
- Lin M, Kramer J, White D, Cao Y, Tavakoli-Tabasi S, Madu S, et al. Barriers to hepatitis C treatment in the era of direct-acting anti-viral agents. Aliment Pharmacol Ther. 2017; 46(10):992–1000. <u>https://doi.org/10.1111/apt.14328</u> PMID: 28949020
- Litwin AH, Drolet M, Nwankwo C, Torrens M, Kastelic A, Walcher S, et al. Perceived barriers related to testing, management and treatment of HCV infection among physicians prescribing opioid agonist therapy: the C-SCOPE study. J Viral Hepat. 2019; 26(9):1094–104. <u>https://doi.org/10.1111/jvh.13119</u> PMID: 31074167
- Malespin M, Harris C, Kanar O, Jackman K, Smotherman C, Johnston A, et al. Barriers to treatment of chronic hepatitis C with direct acting antivirals in an urban clinic. Ann Hepatol. 2019; 18(2):304–9. https://doi.org/10.1016/j.aohep.2018.06.001 PMID: 31053544
- Aghemo A, Negro F, Gschwantler M, Asselah T, Bondin M, Crown E, et al. From clinical trials to realworld evidence: similar virologic cure rates and safety outcomes following treatment with glecaprevir/ pibrentasvir among patients with chronic hepatitis C virus infection and recent drug use. Poster presented at AASLD 2019. 1549.
- 32. Christensen S, Buggisch P, Mauss S, Boker KH, Muller T, Klinker H, et al.; German Hepatitis C. Registry. Alcohol and cannabis consumption does not diminish cure rates in a real-world cohort of chronic hepatitis C virus infected patients on opioid substitution therapy—data from the German hepatitis C-registry (DHC-R). Subst Abuse. 2019; 13:1178221819835847. <u>https://doi.org/10.1177/1178221819835847</u> PMID: 30944519
- Christensen S, Stoehr A, Cornberg M, Klinker H, Heyne R, John C, et al. High real-world efectiveness of elbasvir/grazoprevir (EBT/GZR) in PWID on opioid substitution therapy with HCV genotype 1 (GT1)

infection: results from the German Hepatitis C Registry (DHC-R). Poster presented at EASL 2019. THU-125.

- 34. Cornberg M, Stoehr A, Uwe N, Klinker H, Thomas L, Schiffelholz W, et al. Real-world safety, effectiveness, and patient-reported outcomes in patients with chronic hepatitis C virus infection treated with glecaprevir/pibrentasvir: data from the German Hepatitis C-Registry. Presented at EASL 2019. GS-07.
- 35. Grebely J, Conway B, Litwin AH, Dalgard O, Shibolet O, Nahass RG, et al. Drug use and reinfection during and following HCV treatment with elbasvir/grazopervir among patients receiving opioid agonist therapy: final result form the CO-STAR study. Poster presented at AASLD 2019. 1584.
- Lampertico P, Peck-Radosavljevic M, Bondin M, Włodzimierz M, Magenta L, Foucher J, et al. Addressing barriers to hepatitis C virus (HCV) elimination: real-world outcomes in historically underserved patients with chronic HCV infection treated with glecaprevir/pibrentasvir. Poster presented at AASLD 2019. 1583.
- Solund C, Hallager S, Pedersen MS, Fahnoe U, Ernst A, Krarup HB, et al.; DANHEP group. Direct acting antiviral treatment of chronic hepatitis C in Denmark: factors associated with and barriers to treatment initiation. Scand J Gastroenterol. 2018; 53(7):849–56. https://doi.org/10.1080/00365521.2018. 1467963 PMID: 29720023
- Niederau C, Huppe D, Zehnter E, Moller B, Heyne R, Christensen S, et al. Chronic hepatitis C: treat or wait? Medical decision making in clinical practice. World J Gastroenterol. 2012; 18(12):1339–47. https://doi.org/10.3748/wjg.v18.i12.1339 PMID: 22493547
- Morrill JA, Shrestha M, Grant RW. Barriers to the treatment of hepatitis C. Patient, provider, and system factors. J Gen Intern Med. 2005; 20(8):754–8. https://doi.org/10.1111/j.1525-1497.2005.0161.x PMID: 16050887
- Green CA, Pope CR. Gender, psychosocial factors and the use of medical services: a longitudinal analysis. Soc Sci Med. 1999; 48(10):1363–72. <u>https://doi.org/10.1016/s0277-9536(98)00440-7</u> PMID: 10369437
- Ladwig KH, Marten-Mittag B, Formanek B, Dammann G. Gender differences of symptom reporting and medical health care utilization in the German population. Eur J Epidemiol. 2000; 16(6):511–8. <u>https://</u> doi.org/10.1023/a:1007629920752 PMID: 11049093
- Mailliard ME, Kos MB, Schultz K, Ganesan M, Osna N. Effectiveness of ledipasvir/sofosbuvir in genotype 1 hepatitis C treatment naïve heavy alcohol drinkers. Poster presented at AASLD 2018. 630.
- **43.** Yang M, Rao HY, Feng B, Wu E, Wei L, Lok AS. Patient education improves patient knowledge and acceptance on antiviral therapy of hepatitis C in rural China. Chin Med J (Engl). 2017; 130(22):2750–1. https://doi.org/10.4103/0366-6999.218023 PMID: 29133766
- Mukherjee TI, Pillai V, Ali SH, Altice FL, Kamarulzaman A, Wickersham JA. Evaluation of a hepatitis C education intervention with clients enrolled in methadone maintenance and needle/syringe programs in Malaysia. Int J Drug Policy. 2017; 47:144–52. <u>https://doi.org/10.1016/j.drugpo.2017.05.041</u> PMID: 28652072
- Axley P, Ahmed Z, Ravi S, Singal AK. Hepatitis C virus and hepatocellular carcinoma: a narrative review. J Clin Transl Hepatol. 2018; 6(1):79–84. Epub 12/17. https://doi.org/10.14218/JCTH.2017. 00067 PMID: 29607308
- 46. Lingala S, Ghany MG. Natural history of hepatitis C. Gastroenterol Clin North Am. 2015; 44(4):717–34. Epub 08/25. https://doi.org/10.1016/j.gtc.2015.07.003 PMID: 26600216