

# G OPEN ACCESS

**Citation:** Tonen-Wolyec S, Batina-Agasa S, Muwonga J, Mboumba Bouassa R-S, Kayembe Tshilumba C, Bélec L (2019) Acceptability, feasibility, and individual preferences of bloodbased HIV self-testing in a population-based sample of adolescents in Kisangani, Democratic Republic of the Congo. PLoS ONE 14(7): e0218795. https://doi.org/10.1371/journal. pone.0218795

**Editor:** Catherine E Oldenburg, University of California, UNITED STATES

Received: February 19, 2019

Accepted: June 9, 2019

Published: July 1, 2019

**Copyright:** © 2019 Tonen-Wolyec et al. This is an open access article distributed under the terms of the Creative Commons Attribution License, which permits unrestricted use, distribution, and reproduction in any medium, provided the original author and source are credited.

Data Availability Statement: All relevant data are within the manuscript and its Supporting Information files.

**Funding:** The authors received no specific funding for this work.

**Competing interests:** The authors have declared that no competing interests exist.

RESEARCH ARTICLE

# Acceptability, feasibility, and individual preferences of blood-based HIV self-testing in a population-based sample of adolescents in Kisangani, Democratic Republic of the Congo

Serge Tonen-Wolyec<sup>1,2,3</sup>\*, Salomon Batina-Agasa<sup>3</sup>, Jérémie Muwonga<sup>4,5</sup>, Ralph-Sydney Mboumba Bouassa<sup>1,6</sup>, Charles Kayembe Tshilumba<sup>3</sup>, Laurent Bélec<sup>6</sup>

1 Ecole Doctorale Régionale D'Afrique Centrale en Infectiologie Tropicale, Franceville, Gabon, 2 Faculté de Médecine, Université de Bunia, Bunia, Democratic Republic of the Congo, 3 Faculté de Médecine et de Pharmacie, Université de Kisangani, Kisangani, Democratic Republic of the Congo, 4 Laboratoire National de Référence du Sida et des IST, Kinshasa, Democratic Republic of the Congo, 5 Programme National de lutte Contre le VIH/SIDA et les IST, Kinshasa, Democratic Republic of the Congo, 6 Laboratoire de virologie, Hôpital Européen Georges Pompidou, and Université Paris Descartes, Paris Sorbonne Cité, Paris, France

\* wolyec@gmail.com

# Abstract

# Background

Adolescents living in sub-Saharan Africa constitute a vulnerable population at significant risk of HIV infection. This study aims to evaluate the acceptability, feasibility, and accuracy of home-based, supervised HIV self-testing (HIVST) as well as their predictors among adolescents living in Kisangani, Democratic Republic of the Congo (DRC).

# Methods

A cross-sectional, door-to-door survey using a blood-based HIV self-test and a peer-based supervised HIVST approach was conducted from July to August 2018 in Kisangani, DRC. The acceptability and feasibility of HIVST were assessed among adolescents' consenting to use and interpret HIV self-test. The accuracy of HIVST was estimated by the sensibility and specificity of adolescent-interpreted HIV self-test. Factors associated with acceptability and feasibility of HIVST were analyzed with logistic regression.

# Results

A total of 628 adolescents (including 369 [58.8%] females) aged between 15 and 19 years were enrolled. Acceptability of HIVST was high (95.1%); 96.1% of participants correctly used the self-test, and 65.2% asked for verbal instructions. The majority of adolescents (93.5%) correctly interpreted their self-test results. The Cohen's  $\kappa$  coefficient between the results read by adolescents and by supervisors was 0.62. The correct interpretation decreased significantly when adolescents had no formal education or attended primary school as compared to those currently attending university (37.0% *versus* 100%; adjusted OR: 0.01 [95% CI: 0.004–0.03]). In the hands of adolescents at home, the sensitivity of the

Exacto Test HIV Self-test was estimated at 100%, while its specificity was 96.0%. The majority of participants (68.0%) affirmed that post-test counseling was essential, and that face-to-face counseling (78.9%) was greatly preferred.

# Conclusions

Home-based, supervised HIVST using a blood-based self-test and peer-based approach can be used with a high degree of acceptability and feasibility by adolescents living in Kisangani, DRC. Misinterpretation of test results is challenging to obtaining good feasibility of HIVST among adolescents with poor educational level. Face-to-face post-test counseling seems to be preferred among Kisangani's adolescents.

# Introduction

Adolescents aged between 10 and 19 years [1] constitute a vulnerable population at significant risk of HIV infection, particularly girls [2]. Nearly 90% of the world's HIV-positive adolescents live in sub-Saharan Africa [2]. Approximately 170 young adolescents aged 15–19 years become infected with HIV every day in West and Central Africa, i.e. 62, 000 new infections in 2017 (43,000 among females and 19,000 among males) [3].

Despite the need for HIV testing among adolescents, coverage and uptake seemingly remain poor [1]. Thus, less than 20% of adolescents (15–19 years of age) living in West and Central Africa are aware of their HIV status [4]. The promotion of HIV testing in adolescents requires accepted and effective strategies [5], including HIV self-testing (HIVST), which has been recommended by the WHO as a additional approach to HIV testing services since 2016 [5,6]. Few studies have focused on the acceptability, feasibility, and accuracy of HIVST among adolescents living in sub-Saharan Africa [7–9]. Some existing pilot studies reported high acceptability of HIVST among adolescents in South Africa (75%), Mozambique (85%), and Zambia (86%), especially among those not currently accessing existing HIV testing services [7–9]. Difficulties correctly interpreting invalid or negative test results have been reported among adolescents with a low educational level in Mozambique and Zambia [8,10]. Thus, WHO recommends that the directly assisted HIVST should be implemented among adolescents [5].

In the Democratic Republic of the Congo (DRC), the largest French-speaking country in Central Africa, HIV infection is characterized by its heterogeneous prevalence throughout the country estimated to 1.2%, with adolescents constituting 23% of the population but carrying 14% of the burden of the HIV epidemic [10–12]. In 2016, according to the report of the UNAIDS ALL IN initiative, more than 90% of adolescents are unaware of their HIV status in DRC [11]. Girls are two times more likely than boys to be infected with HIV [3]. HIVST has been recommended by the national program against HIV and AIDS since 2016 [12]. Generally good practicability of HIVST has been already reported among the general adult population living in the DRC [13] as well as among female sex workers living in Kisangani [14]. Yet, according to the DRC's Strategic Sector Plan for Health 2018–2021 [10], HIVST is also recommended for adolescents aged between 15 and 19 years. This study aimed to evaluate the acceptability, feasibility, and accuracy of home-based, supervised HIVST as well as their predictors and to measure individual HIV testing preferences among adolescents living in the DRC.

# Material and methods

#### Study design

This study consisted of a cross-sectional, door-to-door survey using a blood-based HIV selftest (Exacto Test HIV Self-test, Biosynex, Strasbourg, France) [6] and a peer-based supervised HIVST approach. The Exacto Test HIV Self-test (Biosynex) is an adaptation of the finger-stick whole-blood HIV self-test of the professional CE IVD, lateral flow, immunochromatographic HIV rapid test Exacto PRO Test HIV, which has been re-packaged for individual use (with the inclusion of all components necessary in the HIV self-test: disinfectant wipe, compression swab, lancet, sampler stick and dressing) [13,15]. The original instructions for use (IFU) of the Exacto Test HIV Self-test were adapted into a simplified but comprehensive version for the Congolese general public, with pictures showing African people carrying out the test. Ultimately, the pictorial and simplified instructions for use of the HIV self-test comprised an easyto-read leaflet in French, Lingala and Swahili (the most widely used languages in Kisangani), in A3 format color printing, as described previously [13].

#### Study setting

The study was conducted from July to August 2018 in Kisangani, the capital city of Tshopo province and the third-largest urbanized city in the DRC [16], comprising 1.6 million inhabitants, 20% of whom are adolescents, in a context of HIV seroprevalence of 2.3% in individuals aged 15 to 49 years [10]. The city of Kisangani is composed of six townships (Lubunga, Makiso, Kisangani, Tshopo, Kabondo, and Mangobo). Makiso, Tshopo, Kabondo, and Mangobo were arbitrarily included in the survey because of their high population density, good cadastral subdivision, and inclusion of health facilities offering HIV counseling and testing services. The *Cliniques Universitaires de Kisangani*, the *Hôpital Général de Référence de Kabondo*, and the health centers of Neema and Saint Joseph were selected for confirmatory HIV testing, counseling, and care.

# **Recruitment of participants**

The survey targeted adolescents during the vacation period. All participants volunteered to take part in the study. The inclusion criteria were as follows: ignorance of own HIV status, will-ingness to be tested for HIV infection, being between 15 and 19 years of age, ability to speak and read the French, Lingala, or Swahili languages, and signed informed consent (parents' or guardians' consent for minors [individual under the age of 18]).

Individuals who were already aware of their seropositivity for HIV, who were away from home during the visiting time of the study team, who were unable to communicate in French, Lingala, or Swahili, or who did not provide consent to participate were excluded from the study.

#### Sampling and sample size

Random sampling in clusters at three levels was used to select survey participants. The first level corresponded to the different neighborhoods in each of the four townships arbitrarily included in the study, using probability proportional to size sampling. After calculating the demographic weight of each commune and determining the size of the corresponding sub-sample, the neighborhoods (level 1 cluster) in each commune were identified and enumerated. In each neighborhood, 10 streets (level 2 cluster) were randomly selected. On each street, the number, *n*, of households (level 3 cluster), corresponding to n = N/10, was randomly selected, where *N* was the sample size of the corresponding neighborhood. The number of households

to be visited per cluster was determined in proportion to the size of the cluster. Thus, eligible adolescents who were identified at home were enrolled from the selected households at the time of the study visit by the peer educators and counsellors. The population of adolescents in Kisangani was estimated to be 300,000, with a sample size calculated at a 95% confidence level, 0.5 standard deviations, and a 5% confidence interval was estimated at 384 participants.

# Peer educators

In the study, peer educators were adolescents who conducted home-based enrollment of participants to eliminate psychological and social barriers [17,18]. The peer educators fulfilled the following criteria: (i) aged between 18 and 19 years; (ii) willing to participate full time during the study period; (iii) completed at least college or technical school; (iv) fluent in French, Swahili, or Lingala; (v) capacity for interpersonal communication; (vi) available and accessible at any time by telephone. Peer educators were retained on the basis of a favorable evaluation by at least three members of the study team, comprising the coordinator and two counselors (health care workers). Peer educators were trained for one week in HIV testing, including HIVST, pre-test and post-test counseling, HIV prevention, HIV care, practical use of the Exacto Test HIV Self-test, and study objectives. HIV prevention training was solely theoretical and was based on the fact sheets and training modules of the national HIV and STI control program in the DRC [12]. Items concerning HIVST included an overview of HIVST, approaches for HIVST, and the HIVST package.

The respondent-driven sampling method was used to recruit peer educators. A total of 80 peer educators were originally recruited. After evaluation using a post-training semi-structured questionnaire, considered successful when at least 80% of answers were correct, 36 peer educators were ultimately retained. Note that, the peer educators were also recruited during the vacation period; their participation was voluntary; and only their restoration and transportation costs were taken care of.

#### Study outcomes

The main study outcomes were the acceptability and feasibility of HIVST. Acceptability was defined as consenting to and using the provided self-test in the participants' homes. The feasibility of HIVST was evaluated according to adolescents' ability to use the finger-stick wholeblood self-test autonomously or with verbal instructionsuntil obtaining a valid test result, and to correctly interpret the HIV self-test result in a home-based, supervised setting.

The secondary outcome included adolescents' preferences for HIV testing strategy (HIVST *versus* voluntary counseling and testing [VCT]), willingness to pay for HIVST, and counseling (pre-test or post-test), as previously mentioned [19]. The willingness to recommend HIVST to a third person and to secondarily distribute the HIV self-test to a third person were evaluated as well.

Following WHO requirements for pre-qualification [20], the field sensibility/specificity and the concordance of adolescent-interpreted HIV self-test results compared to supervisors-interpreted HIV self-test result were estimated to evaluate the accuracy of the Exacto Test HIV self-test in the hand of adolescents. The positive predictive values (PPV) and negative predictive values (NPV) were estimated as well.

#### Study procedures

During the home visits, two or three trained peer educators were supervised by one health care worker (nurse) considered as counselor. Eligible members of the same household were offered the option of individual or group pre-test counseling. Thus, a peer educator provided the

standard HIV information about testing in one sitting, after which the participants were asked to give written consent to be tested. A 10-minute, face-to-face demonstration of how to use the self-test using the simplified IFU was carried out by one of the peer educators to familiarize adolescents to HIVST process. After completion of the pre-testing phase questionnaire, participants were offered the choice to perform the self-test. In a private setting away from their families and supervised by one of peer educators, participants who accepted HIVST received a self-test kit for performance and interpretation of the results. Participants were then asked to conduct the self-test by themselves. Participants who were identified as having a positive result from the self-test during the survey were advised to seek further evaluation and were referred to HIV care in one of the four selected health facilities according to their preference. Individuals who tested negative for HIV received HIV prevention counseling by counselors. The counselors also encouraged participants to disclose their HIV status to their sexual partners and/or family members, if they felt comfortable in doing so. Finally, participants were invited to complete the exit questionnaire.

#### Data collection

A face-to-face, paper-based, semi-structured questionnaire (in the chosen language: French, Lingala, or Swahili) to measure participant socio-demographic characteristics, HIV testing history, knowledge of available HIVST approach, self-reported sexual behavior, HIV risk perceptions, and pre-test acceptability and preference for HIVST was completed by adolescents before performing the self-test. Exit questionnaire measured the acceptability and preference for HIVST in the post-testing phase. All data on feasibility were independently recorded on a standardized sheets by both the participants, the peer educators, and the counselors. The standardized sheet included the information on the blood presence in the square well of the test device, the presence of a line visible adjacent to the letter C, and the interpretation of test result. Note that the peer educators received rigorous training on how to talk to participants who requested verbal instructions how to record the information on the observation sheet.

# **Reference HIV testing**

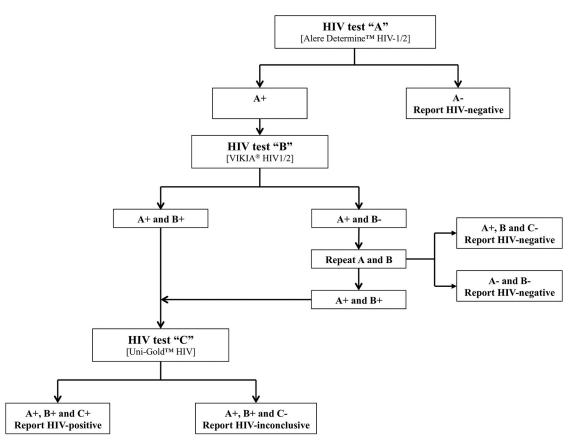
Five milliliters of blood was drawn by venipuncture by counselors (health care workers) at household visit, only for participants with reactive HIVST following the national algorithm (Fig 1) [12], which is in compliance with the 2015-revised WHO testing strategy [21].

#### **Ethical statement**

The study was conducted after obtaining ethical approval from the Ethics Committee of the School of Public Health of the University of Kinshasa, constituting the National Ethics Committee of the DRC, and from the Ethics Committee of the University of Kisangani. Further permission was obtained from the Tshopo Provincial Health Division. Written informed consent was obtained from all participants or from their parents or guardians if the participants were minors (15 to 17 years) [12]. Anonymity was ensured for all participants. Participants were also informed that they could withdraw from the study at any time without consequences.

#### Statistical analysis

Data were entered into an Excel database and analyzed using SPSS 20.0 (Chicago, IL). Proportions were calculated for all categorical variables. A one-sided Wald asymptotic test was used



**Fig 1. Flow-chart showing the national algorithm of HIV testing in the Democratic Republic of the Congo** [12]. Alere Determine HIV-1/2 (Alere, Chiba-ken, Japan), VIKIA HIV1/2 (bioMérieux, Lyon, France), and Uni-Gold HIV (Trinity Biotech, Wicklow, Ireland) were used as the first, second, and third test, respectively.

https://doi.org/10.1371/journal.pone.0218795.g001

to assess the confidence interval (CI) of difference in acceptability and preference for HIVST before and after self-testing [22]. However, the Wilson score bounds was used for any other estimate of the IC or when the one-side Wald asymptotic test produced outliers [23]. All estimations of CI were at an alpha level of 0.05, corresponding to 95% confidence limits. Categorical data were compared using Pearson's chi-squared test, while Fisher's exact test was used when the validity conditions of the latter test were not verified. Mac Nemar's chi-squared pairing test was used to assess the association between acceptability and preference for HIVST before and after self-testing. The Cohen's  $\kappa$  coefficient was used to evaluate the concordance between the results read by adolescents and by supervisors.

The sensitivity and specificity of adolescent-interpreted HIV self-test results were calculated, taking into account only the positive and negative test results. Note that, all reactive results confirmed with serologic testing algorithms were considered as a reference for "positive" results. Furthermore, the PPV and NPV were calculated with respect to the reported HIV prevalence in this study using Bayes' formulae [24].

Finally, multivariate regression was used to identify factors independently associated with main study outcomes. Only statistically significant factors at a *P*-value  $\leq 0.05$  in the bivariate analysis were entered into the multivariate analysis. Note that, missing data were assigned the null value for conservative estimates.

## Results

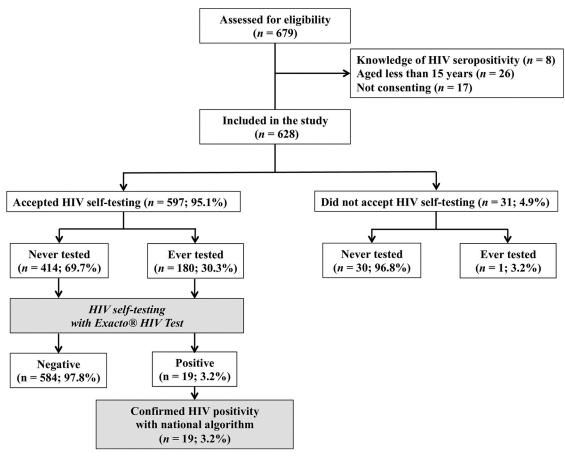
#### **Study population**

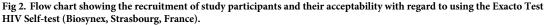
A total of 353 households were enrolled by the study teams, comprising 679 potential eligible participants. Among them, 628 (83.3%) were successfully enrolled in the study (Fig 2).

Baseline characteristics of study adolescents are shown in <u>Table 1</u>. Among 628 participants (including 369 [58.8%] females), the majority had not yet received HIV counseling and testing. In addition, among participants with a past history of sexual intercourse, majority reported being unaware of the HIV status of their sexual partner.

# Acceptability

Of the 628 adolescents, 597 (95.1%; 95% CI: 93.1–96.5) accepted the test (Fig 2). The reasons given by these adolescents for accepting HIVST, recommending HIVST, and further distributing HIVST were compared in the pre-testing phase and post-testing phase, as shown in Table 2. A large majority (95.5%) of adolescents declared in the post-testing phase that the easy use of the self-test justified their acceptability, whereas only 67.8% gave this reason in the pre-testing phase, yielding a difference of -27.7% (P < 0.0001). Confidentiality concerns were cited by a majority of participants both before and after HIVST (97.4% *versus* 98.5%; *P*: not





https://doi.org/10.1371/journal.pone.0218795.g002

significant). The rate of acceptability for recommending HIVST to others was higher (96.3%) after HIVST, whereas it was lower (82.5%) before HIVST, giving a difference of -13.8% (P = 0.004); difference was of -10% (88.8% *versus* 78.8%; P = 0.006) concerning the acceptability to further distribute the self-test.

When determining factors associated with the willingness to accept using the self-test via bivariate analyses, no association could be found.

#### Preferences

Individual preferences for HIVST strategy over conventional testing strategy (rate of substitution of voluntary counseling and testing [VCT] for HIVST), for willingness to pay, and for counseling are presented in Table 2. Individual preferences for HIVST strategy over VCT increased after performing the self-test when compared to the phase before HIVST (83.4% *versus* 55.8%; difference: -30.6%; P < 0.0001). Willingness to pay for the self-test was low in the present study's series, without a significant difference before *versus* after performing the test (42.2% *versus* 45.7%; difference: 3.6%) The majority of participants (68.0%) claimed that posttest counseling was essential after HIVST, whereas only 46.5% claimed this before HIVST (difference: -21.5%; P = 0.001); face-to-face counselling was greatly preferred over other modes of counseling, without a significant difference between the pre-test and post-test phases (78.3% *versus* 78.9%).

#### Feasibility

Overall, among the 597 adolescents who accepted the use of the HIV self-test, 574 (96.1%; 95% CI: 94.2–97.4) correctly used the self-test and succeeded in obtaining an interpretable result, whereas only 23 (3.9%; 95% CI: 2.6 to 5.8) failed. The correct use of the HIV self-test was similarly high in girls (95.2%) and boys (97.6%). Easy and correct identification of the components of the HIVST kit was observed in 94.8% (95% CI: 92.7–96.3).

Almost one-third (34.8%; 95% CI: 31.1–38.7) of the participants carried out the self-test without any help, whereas 65.2% (95% CI: 61.3–68.9) asked for verbal intructions—girls more so than boys (70.7% *versus* 57.3%; P = 0.001). Participants requested verbal instructions when interpreting the HIVST results (67.1%) or when using the lancet (42.2%).

A total of 558 (93.5%; 95% CI: 91.2–95.2) adolescents correctly interpreted their selftest results, whereas 39 (6.5%; 4.8–8.8) failed to do so. Misinterpretation of self-test results accounted for 30.4% of invalid tests (all incorrectly interpreted as negative) and 5.8% of negative tests (3.8% incorrectly interpreted as positive and 2.0% incorrectly interpreted as invalid). No positive test was misinterpreted. The Cohen's  $\kappa$  coefficient between the results read by adolescents and by supervisors was 0.62. The feasibility of HIVST is summarized in Table 3.

Concerning possible factors associated with the feasibility of HIVST, the dependent variables used for this analysis were "successful performance" and "correct interpretation of self-test result." The following factors were significant in unadjusted bivariate analysis: "age group," "educational level," "sexual intercourse in the past six months," and "knowledge about HIV self-testing's existence." Multivariate analysis followed by logistic regression showed that only the variable "educational level" remained associated with the variable "correct interpretation of self-test result" (Table 4): The correct interpretation of HIV self-test results decreased significantly when adolescents had no formal education or attended primary school as compared to those currently attending university (37.0% *versus* 100%; P < 0.0001; cOR: 0.01 [95% CI: 0.001–0.03]). Note that successful performance of HIVST was not associated with any variables in multivariate analysis.

#### Table 1. Characteristics of 628 adolescents living in Kisangani according to sex.

Characteristics	Sex groups <sup>£</sup>						
	Female [number (%)]	Male [ <i>number</i> (%)]	Total number* (%)				
Age group							
15 to 17 years	160 (43.4)	96 (37.1)	256 (40.8)				
18 to 19 years	209 (56.6)	163 (62.9)	372 (59.2)				
Partnership and civil status							
Single	301 (83.1)	238 (94.1)	539 (87.6)				
Married/partnered	61 (16.9)	15 (5.9)	76 (12.4)				
Occupation		·					
Student	310 (85.2)	253 (97.7)	563 (90.4)				
Self-employed <sup>µ</sup>	19 (5.2)	5 (1.9)	24 (3.9)				
Unemployed	35 (9.6)	1 (0.4)	36 (5.8)				
Educational level							
No formal education/ attending primary school	36 (9.8)	19 (7.3)	55 (8.8)				
Attending college or technical school	256 (69.6)	145 (56.0)	401 (64.0)				
University (currently being attended)	76 (20.7)	95 (36.7)	171 (27.3)				
Number of sex partners in the past six months							
None	118 (32.2)	62 (24.8)	180 (29.1)				
Unique	145 (39.5)	80 (32.0)	225 (36.5)				
Multiple	104 (28.3)	108 (43.2)	212 (34.4)				
Sexual orientation		·					
Heterosexual	241 (97.6)	176 (93.1)	417 (95.6)				
Homosexual	4 (1.6)	7 (3.7)	11 (2.5)				
Bisexual	2 (0.8)	6 (3.2)	8 (1.8)				
Condom use		·					
Yes, always	61 (25.4)	77 (39.1)	138 (31.6)				
Yes, sometimes	67 (27.9)	65 (33.0)	132 (30.2)				
No	112 (46.7)	55 (27.9)	167 (38.2)				
Previously tested for HIV							
Never tested	261 (70.7)	183 (70.7)	444 (70.7)				
Ever tested	108 (29.3)	76 (29.3)	184 (29.3)				
Knowledge of the HIV status of sexual partner							
Yes	12 (9.4)	7 (7.4)	19 (8.6)				
No	114 (89.1)	83 (88.3)	197 (88.7)				
Not sure	2 (1.6)	4 (4.3)	6 (2.7)				
Previous knowledge about HIV self-testing							
Yes	58 (15.9)	66 (25.6)	124 (19.9)				
No	306 (84.1)	192 (74.4)	498 (80.1)				

<sup>£</sup> Among a total of 628 evaluated participants, 369 (58.8%) were female and 259 (41.2%) were male;

\* Missing values were excluded from the Table 1;

 $^{\mu}$  Self-employed adolescents were engaged in for-profit activities such as trading, motorcycle taxi, carpentry or masonry.

NS: Not significant

https://doi.org/10.1371/journal.pone.0218795.t001

# Accuracy

All 19 adolescents confirmed as being HIV positive with the Exacto Test HIV Self-test (Biosynex) were further confirmed as positive with the national HIV testing algorithm (Fig 2), giving

Variable	Pre-testing phase <sup>µ</sup>	Post-testing phase <sup>#</sup>	Difference <sup>£</sup>	P-value*	
	n (%)	n (%)	% [95% CI]		
Reasons to accept HIVST					
• Easy to use	419 (67.8)	570 (95.5)	-27.7 [-31.4, -24.3]	< 0.0001	
◦ Fast results	347 (56.1)	383 (64.2)	-8.1 [-10.6, -6.2]	0.008	
∘ Confidential	602 (97.4)	588 (98.5)	-1.1 [-2.3, -0.5]	0.254	
◦ Others**	64 (10.4)	67 (11.2)	-0.8 [-1.9, -0.3]	0.867	
Acceptability of recommending self-testing to other	515 (82.5)	575 (96.3)	-13.8 [-16.8, -11.3]	0.004	
Acceptability of distributing the self-test to other	492 (78.8]	530 (88.8)	-10.0 [-12.7, -7.8]	0.006	
Substitution of VCT for HIV self-testing	344 (55.8)	516 (86.4)	-30.6 [-34.4, -27.0]	< 0.0001	
Willingness to buy HIV self-test	261 (42.2)	273 (45.7)	-3.6 [-5.4, -2.4]	0.196	
Preference of pre-test counseling					
∘ Not useful	101 (16.4)	274 (45.9)	-29.5 [-33.3, -26.0]	< 0.0001	
∘ Rather useful	208 (33.8)	141 (23.6)	10.2 [8.0, 12.9]	0.005	
∘ Useful	170 (27.6)	120 (20.1)	7.5 [5.6, 9.9]	0.011	
∘ Essential	137 (22.2)	62 (10.4)	11.8 [9.5, 14.6]	0.005	
Preference of post-test counseling					
∘ Not useful	33 (5.4)	9 (1.5)	3.9 [2.6, 5.8]	0.078	
∘ Rather useful	48 (7.8)	21 (3.5)	4.3 [2.9, 6.2]	0.063	
∘ Useful	248 (40.3)	161 (27.0)	13.3 [10.8, 16.3]	0.004	
• Essential	286 (46.5)	406 (68.0)	-21.5 [-25.0, -18.4]	0.001	
Preference for different ways of doing counseling					
◦ Face-to-face	482 (78.3)	471 (78.9)	-0.6 [-1.6, 0.2]	0.897	
∘ Via telephone	120 (19.4)	111 (18.6)	0.8 [0.3, 1.9]	0.886	
◦ Via internet	14 (2.3)	15 (2.5)	-0.2 [-0.68, 0.28]	0.991	

Table 2. Acceptability of and preferences for HIV self-testing according to pre-testing and post-testing phases among 597 adolescents living in Kisangani.

 $^{\mu}$  Missing values were excluded from the Table 2 in pre-testing phase;

<sup>#</sup> All of 597 participants assessed in post-testing phase evaluation without missing values;

<sup>£</sup> Difference assessed with Wald asymptotic test using only data collected from all 597 participants in the post-testing phase paired to those from the pre-testing phase;

\* P-value calculated using Mac Nemar's test of paired data;

\*\* Other reasons included such as no stigma and discrimination, and curiosity to use HIV self-testing.

CI: Confidence interval; NS: Not significant; MV: Missing values; VCT: Voluntary counseling and testing.

https://doi.org/10.1371/journal.pone.0218795.t002

an estimated HIV prevalence of 3.2% (95% CI: 2.1–4.9) among adolescents in Kisangani. The sensitivity of adolescent-interpreted HIV self-test results was estimated at 100% (95% CI: 98.8–100.0), its specificity at 96.0% (95% CI: 4.0–97.3), its PPV at 45.2% (95% CI: 41.1–49.3), and its NPV at 100% (95% CI: 98.8–100.0).

# Discussion

In the present study in Kisangani, DRC, HIVST was highly acceptable ( $\geq$  95%) among adolescents aged between 15 and 19 years. Furthermore, the vast majority ( $\geq$  96%) of participants correctly carried out the self-test. Despite frequent (65.2%) verbal instructions, only 93.5% correctly interpreted the self-test results. Finally, adolescents generally (78.9%) preferred face-toface counseling and mostly (68.0%) post-test counseling. Taken together, these observations demonstrate that adolescents constitute a target population for HIVST with a high acceptability rate, but they also indicate the intrinsic difficulties encountered in terms of both the interpretation of the results and the demand for counseling about the test. No

Yes

No

Yes

No

A. Feasibility B. Concordance between adolescents and supervisors for the interpretation of Exacto Test HIV results<sup>£</sup> Characteristics Sex Р Supervisor result<sup>#</sup> Total Female Male Total n (%) n (%) Positive Negative Invalid Easy identification of the components of the HIVST kit Adolescent result Positive 19 21 0 40 (100.0%)(3.8%) (0.0%)(6.7%)339 (96.6) 227 (92.3) Yes 566 (94.8) 0.020 No 12 (3.4) 19 (7.7) 31 (5.2) Successful performance 523 7 530 Negative 0 (0.0%)(94.2)(30.4%)(88.8%)Yes 334 (95.2) 240 (97.6) 574 (96.1) 0.133

Invalid

Total

0

(0.0%)

19

(100%)

11

(2.0%)

555

(100%)

16

(69.6%)

23

(100%)

27 (5.5%)

597

(100%)

Table 3. Analytical results of the feasibility to use the finger-stick whole blood self-test (Exacto Test HIV Self-test, Biosynex) and obtain a valid result in a homebased, supervised survey among 597 adolescents living in Kisangani.

<i>0</i> / <i>1 1 1 1 1 1 1 1 1 1</i>		<sup>£</sup> The Cohen's κ coefficient be	etween the results of rea	ading by participants a	and the results read by sup	ervisors was 0.62;
---------------------------------------	--	---	---------------------------	-------------------------	-----------------------------	--------------------

23 (3.9)<sup>µ</sup>

389 (65.2)\*

208 (34.8)

558 (93.5)

39 (6.5)

<sup>#</sup> The concordance between peer educator and counsellors (health care worker) for interpretation of HIV self-test results was 100;

0.001

0.475

<sup>4</sup> Misuse of the lancet (15/23, 65.2%) and confusion of blood versus diluent wells on the cassette of self-test (8/23, 35.8%) were the causes of performance failure;

\* Most participants have called for verbal instructionseither when interpreting HIVST results [67.1% (261/389)], or when using the lancet [42.2% (164/389)].

HIVST: HIV self-test; n: Number; NS: Not significant; SD: Standard deviation.

6 (2.4)

141 (57.3)

105 (42.7)

231 (93.9)

15 (6.1)

https://doi.org/10.1371/journal.pone.0218795.t003

17 (4.8)

248 (70.7)

103 (29.3)

327 (93.2)

24 (6.8)

Correct interpretation of HIVST results

Need for verbal instructions

Table 4. Bivariate and multivariate regression analysis of factors associated with the successful performance of Exacto Test HIV Self-test (Biosynex) and the correct interpretation of self-test results among the 597 study participants.

Characteristic	Successful performance					Correct interp	retation of	self-test result		
	n (%)	cOR [95% CI]	<b>P</b> *	aOR [95% CI]	<b>P</b> **	n (%)	cOR [95% CI]	<b>P</b> *	aOR [95% CI]	P-value**
Age group (years)										
15–17	234 (94.7)	Reference	-	NS£	NS	225 (91.1)	Reference	-	Reference	-
18–19	340 (97.1)	0.5 [0.2, 1.2]	0.132	NS	NS	333 (95.1)	0.5 [0.3, 1.0]	0.036	0.8 [0.3, 2.1]	0.649
Educational level										
No formal education/ attending primary school	48 (88.9)	0.3 [0.1, 0.7]	0.013	0.3 [0.1, 1.5]	0.165	20 (37.0)	0.01 [0.001, 0.02]	< 0.0001	0.01 [0.004, 0.03]	< 0.0001
Attending college or technical school	371 (96.4)	1.2 [0.5, 2.8]	0.695	NS	NS	379 (98.4)	11.8 [4.8, 28.6]	< 0.0001	NA	NA
University (currently being attended)	154 [98.1)	Reference	-	Reference	-	157 (100.0)	Reference	-	Reference	-
Sexual intercourse in the past six mon	ths									
Yes	410 (97.4)	Reference	-	Reference	-	399 (94.8)	Reference	-	Reference	-
No	155 (92.8)	2.9 [1.2, 6.7]	0.010	0.5 [0.2, 1.2]	0.109	150 (89.8)	2.1 [1.1, 4.0]	0.029	2.0 [0.7, 5.3]	0.179
Knowledge about HIV self-testing's ex	istence									
Yes	119 (100.0)	NA	-	NA	NA	115 (96.6)	Reference	-	NS	NS
No	451 (95.1)	NA	0.005	NA	NA	439 (92.6)	2.3 [0.8, 6.6]	0.113	NS	NS

\* *P*-value calculated using Pearson's  $\chi_2$  test or Fisher's exact test;

\*\* P-value calculated using logistic regression analysis;

 ${}^{\pounds}$  NS concerned the variable not included in the logistic regression analysis.

aOR: adjusted Odds ratios; cOR: crude Odds ratios; CI: Confidence interval; NA: Not attributable; NS: Not significant.

https://doi.org/10.1371/journal.pone.0218795.t004

A high acceptability rate for HIVST was observed among study adolescents. High acceptability for the oral fluid-based HIVST were previously reported among adolescents [8, 25–28], attributed to the test's non-invasiveness, convenience, and ease of specimen collection [19]. Furthermore, high acceptability of blood-based HIVST among adolescents has also been reported in South Africa [7]. These findings imply that the preference for oral *versus* fingerstick self-testing does not constitute a barrier against HIVST that should have been addressed prior to implementing HIVST among adolescents.

The most important factor influencing the acceptability of HIVST is individual motivation to perform HIV testing [19]. Our study showed that the greatest motivation among adolescents to accept using HIVST is the test's confidentiality, followed by test's ease of use and fast results. The rate of acceptability to distribute HIVST to others was higher after using the self-test, in keeping with previous observations that showed that secondary distribution of the self-test to other persons could increase the overall acceptability of HIVST [29].

Community-based HIV testing has greatly increased the overall rate of HIV testing in sub-Saharan Africa in the last decade [5,15]. In the present study, door-to-door, community-based HIVST using peer educators was a valuable asset for increasing acceptability of HIVST among adolescents and thus also for breaking down the psychological barriers to voluntary testing as related to stigma, discrimination, and lack of confidentiality [17,18].

The sensitivity of adolescent-interpreted HIV self-test results was estimated at 100%, with a specificity at 96.0%. The WHO recommends a success rate higher than 95% on the major items concerning HIVST practicability, including the interpretation of test results [30]. The difficulty in using a lancet may be challenging, corresponding to decreased acceptability and feasibility of HIVST [7,13]. However, this difficulty was overcome among study adolescents when verbal instructions was provided (42.2% of cases). Several reports evaluating supervised strategies among adults have documented the risk of errors in the interpretation of test results [31–33]. Among adolescents, the risk of error when completing a self-test was less frequent than when interpreting the test [31–33]. The misinterpretation of self-test results concerned mainly invalid tests, as previously reported by Ortblad and colleagues among female sex workers in Uganda [33]. In study participants, the misinterpretation of HIV test results was observed mainly among adolescents with no formal education or who only attended primary school. More generally, a low educational level constitutes the main factor associated with the misinterpretation of HIVST [13,14,34,35].

Simple and easy-to-use devices, instructions for use, and other support tools have been shown to be key to good performance in sub-Saharan Africa, yet may be highly contextual [13,14]. The risk of misinterpretation may be decreased when a brief demonstration is provided before the self-tests are carried out, as previously reported in Malawi [36]. In the present study, a brief demonstration before the provision of self-tests to adolescents was insufficient because the interpretation of self-test results still required verbal instructions among the majority (67.1%) of participants. This latter observation implies that oral assistance is likely essential to the programmatic implementation of blood-based HIVST, as currently recommended by the HIVST policies of the DRC. Mobile phone services, which can operate like hot-lines, can use short message service ("SMS"), videos, and phone calls to assist those performing the self-test and to encourage linkage [15].

Concerning preferences, the current study showed that the rate of substitution of VCT for HIVST increased after performing the self-test, although the willingness to pay for the self-test was low. In addition, face-to-face post-test counseling was greatly preferred by the participants. Many previous studies in key and general populations have also reported a preference to have counseling available [17,37–40].

#### Strengths and limitations

Our study is original because focusing on the vulnerable adolescent population, who is at high-risk for HIV infection and for whom HIV self-testing could constitute a complementary solution for HIV testing access, in the frequently poorly documented cultural context of French-speaking sub-Saharan Africa. The study has however some limitations. First, the factors associated with acceptability of HIVST were not clearly assessed because a small number (31/628, 4.9%) of study participants did not accept the HIV self-test. Second, selection bias was likely, as the study population comprised mostly women. Indeed, as the dominant emotional responses, fear and anxiety regarding HIV testing were mainly described in females [13]. Finally, providing only blood-based HIVST and supervised HIVST limited the observations in the study to only this type of self-test and distribution approach.

# Conclusions

HIVST is a novel means to make testing more accessible, confidential, and available at nontraditional venues, such as pharmacies and community venues, as well as in the home [6]. The present study demonstrated that (i) the home-based, supervised HIVST using a blood-based self-test and peer-based approach was associated with a high degree of acceptability and feasibility by Congolese adolescents; (ii) the misinterpretation of self-test results constitutes a great challenge to the feasibility of HIVST among adolescents with a poor educational level; and (iii) the face-to-face post-test counselingwas preferred among study adolescents. Future research evaluating the linkage to treatment and care after HIVST will need to complete this study.

# Supporting information

**S1 File. Raw data of the survey.** (XLS)

**S2** File. Study questionnaire 1 in French (original language). (DOCX)

**S3** File. Study questionnaire 2 in French (original language). (DOCX)

**S4** File. Study questionnaire 3 in French (original language). (DOCX)

**S5 File. Study questionnaire 1 in English.** (DOCX)

**S6 File. Study questionnaire 2 in English.** (DOCX)

**S7 File. Study questionnaire 3 in English.** (DOCX)

**S8 File. Observation sheet in English.** (DOC)

**S9** File. Observation sheet in French (original language). (DOC)

**S10** File. Standardized sheet of feasibility in French (original language). (TIF)

**S11 File. Standardised sheet of feasibility in English.** (TIF)

# Acknowledgments

The authors are grateful to the adolescents and peer educators for their willingness to participate in the study. Thanks are also due to Biosynex, Strasbourg, France, for providing Exacto Test HIV Self-tests for the study, particularly Thierry Paper and Thomas Lamy. The authors also thank the National AIDS & STI Control Program, Kinshasa, Democratic Republic of the Congo, as well as Mr. Jean-Louis Languillat, Dr. Alliance Tagoto, Dr. Désiré Djoza, and Dr. Eric Adjaye for their excellent technical assistance during the study. Finally, thanks are given to the health care workers from the Neema and Saint Joseph health centers, the Kabondo General Reference Hospital, and the *Cliniques Universitaires de Kisangani* for their support during this study.

# **Author Contributions**

**Conceptualization:** Serge Tonen-Wolyec, Salomon Batina-Agasa, Jérémie Muwonga, Laurent Bélec.

Data curation: Serge Tonen-Wolyec.

**Formal analysis:** Serge Tonen-Wolyec, Ralph-Sydney Mboumba Bouassa, Charles Kayembe Tshilumba, Laurent Bélec.

Investigation: Serge Tonen-Wolyec.

Methodology: Serge Tonen-Wolyec, Salomon Batina-Agasa.

Supervision: Salomon Batina-Agasa, Laurent Bélec.

Validation: Charles Kayembe Tshilumba.

Visualization: Jérémie Muwonga, Ralph-Sydney Mboumba Bouassa, Charles Kayembe Tshilumba, Laurent Bélec.

Writing - original draft: Serge Tonen-Wolyec, Laurent Bélec.

Writing – review & editing: Serge Tonen-Wolyec, Laurent Bélec.

#### References

- 1. World Health Organisation. HIV and adolescents: Guidance for HIV testing and counselling and care for adolescents living with HIV. October 2015. http://www.who.int/hiv/pub/guidelines/adolescents/en/. (last access 28 October 2018).
- UNICEF. The AIDS epidemic continues to take a staggering toll, especially in sub-Saharan Africa. New York: United Nations International Children's Emergency Fund. 2016. <u>http://data.unicef.org/hiv-aids/global-trends</u> (last access 28 October 2018).
- 3. UNAIDS. New HIV infection among adolescents. http://aidsinfo.unaids.org/ (last access 16 May 2019).
- UNAIDS. Ending the AIDS epidemic for adolescents, with adolescents. http://www.unaids.org/sites/ default/files/media\_asset/ending-AIDS-epidemic-adolescents\_en.pdf. (last access 28 October 2018).
- World Health Organization. Guidelines on HIV self-testing and partner notification: supplement to consolidated guidelines on HIV testing services. December 2016. http://apps.who.int/iris/bitstream/handle/ 10665/251655/9789241549868-eng.pdf;jsessionid=B043673B59952F021C313F076554ABA6? sequence=1 (last access 28 October 2018).
- World Health Organization & UNITAID. Market and Technology Landscape. HIV rapid diagnostic tests for self-testing, 4th Edition. July 2018. https://unitaid.org/assets/HIVST-landscape-report.pdf (last access 18 September 2018).

- Smith P, Wallace M, and Bekker L-G. Adolescents' experience of a rapid HIV self-testing device in youth-friendly clinic settings in Cape Town South Africa: a cross-sectional community based usability study. J Int AIDS Soc. 2016, 23; 19(1):21111. https://doi.org/10.7448/IAS.19.1.21111 PMID: 28406597
- Hector J, Davies M-A, Dekker-Boersema J, Aly MM, Abdalad CCA, Langa EBR, et al. Acceptability and performance of a directly assisted oral HIV self-testing intervention in adolescents in rural Mozambique. PLoS ONE. 2018, 13(4): e0195391. https://doi.org/10.1371/journal.pone.0195391 PMID: 29621308
- Zanolini A, Chipungu J, Vinikoor MJ, Bosomprah S, Mafwenko M, Holmes CB, et al. HIV self-testing in Lusaka province, Zambia: acceptability, aomprehension of testing instructions, and individual Preferences for self-test kit distribution in a population-based sample of adolescents and adults. AIDS Res Hum Retroviruses. 2018 Mar; 34(3):254–260 https://doi.org/10.1089/AID.2017.0156 PMID: 28969432
- Programme National de la Santé des Adolescents (PNSA). Plan stratégique national de la santé et du bien-être des adolescents et des jeunes 2016–2020. 2016. https://www.prb.org/wp-content/uploads/ 2018/05/Plan-Strate%CC%81gique-National-de-la-Sante%CC%81-et-du-Bien-Etre-des-Adolescentset-des-Jeunes-2016-2020.RDC\_.pdf (last access 28 October 2018)
- UNAIDS&UNICEF. A progress report: ALL IN to end the adolescent AIDS epidemic. 2016. http://www. unaids.org/sites/default/files/media\_asset/ALLIN2016ProgressReport\_en.pdf. (last accessed 14 May 2019).
- 12. Programme National de Lutte contre le Sida. Guide de prise en charge intégrée du VIH en République Démocratique du Congo. 2016. http://www.pnmls.cd/doc/guide-de-prise-en-charge-integree-du-vih-enrepublique-democratique-du-congo.pdf (last access 28 October 2018).
- Tonen-Wolyec S, Batina-Agasa S, Muwonga J, Fwamba N'kulu F, Mboumba Bouassa RS, Belec L. Evaluation of the practicability and virological performance of finger-stick whole-blood HIV self-testing in French-speaking sub-Saharan Africa. PLoS One 2018; 13: e0189475. https://doi.org/10.1371/ journal.pone.0189475 PMID: 29320504
- Tonen-Wolyec S, Batina-Agasa S, Longo JDD, Mboumba Bouassa RS, Bélec L. Insufficient education is a key factor of incorrect interpretation of HIV self-test results by female sex workers in Democratic Republic of the Congo: a multicenter cross-sectional study. Medicine (Baltimore). 2019 Feb; 98(6): e14218.
- World Health Organization & UNITAID. Market and Technology Landscape. HIV rapid diagnostic tests for self-testing, 3rd Edition. July 2017. https://unitaid.eu/assets/HIV-Rapid-Diagnostic-Tests-for-Self-Testing\_Landscape-Report\_3rd-edition\_July-2017.pdf (last access 18 September 2018).
- World Bank Document. Republique Democratique du Congo, Etude sur le decoupage. 2010. <u>http://</u> documents.banquemondiale.org/curated/fr/915621468245668283/pdf/ 506750ESW0P1041Box353763B001PUBLIC1.pdf (last access 28 October 2018).
- Africaid Zvandiri. Engaging adolescents in HIV treatment and care: approaches for improved service delivery. Session at 18th International Conference on AIDS and STIs in Africa; 2015 Nov 29 –Dec 4; Harare, Zimbabwe;
- MacQueen KM. Young people, HIV, and life goals. J Int AIDS Soc. 2017; 20:22267 <u>https://doi.org/10.7448/IAS.20.1.22267 PMID: 28812339</u>
- Pant Pai N, Sharma J, Shivkumar S, Pillay S, Vadnais C, Joseph L, et al. Supervised and unsupervised self-testing for HIV in high- and low-risk populations: a systematic review. PLoS Med. 2013; 10(4): e1001414. https://doi.org/10.1371/journal.pmed.1001414 PMID: 23565066
- World Health Organization. Human immunodeficiency virus (HIV) rapid diagnostic tests for professional use and/or self-testing–TSS-1. https://www.who.int/biologicals/expert\_committee/TSS-1\_FINAL\_Post\_ ECBS.pdf (last access 16 May 2019).
- 21. World Health Organization. Consolidated guidelines on HIV testing services. Geneva: World Health Organization. July 2015. http://www.who.int/hiv/pub/guidelines/hiv-testing-services/en/ (last access 28 October 2018).
- Hernández MÁ, Andrés AM, Tejedor IH. One-tailed asymptotic inferences for the difference of proportions: Analysis of 97 methods of inference. J Biopharm Stat. 2018; 28(6):1090–1104. <u>https://doi.org/10. 1080/10543406.2018.1452028 PMID: 29608389</u>
- Brown DL, Cai TT, DasGupta A. Interval Estimation for a Binomial Proportion. Statistical Science. 2001; 16(2):101–117.
- Jaeschke R, Guyatt GH, Sackett DL. Users' guides to the medical literature. III. How to use an article about a diagnostic test. B. What are the results and will they help me in caring for my patients? The Evidence-Based Medicine Working Group. JAMA 1994; 271(9):703–7. PMID: 8309035
- HIVST.org. Policy&Regulations for HIVST. HIVST.org. <u>http://www.hivst.org/policy-regulations-for-hivst-1</u> (last access January 2019).

- Njau B, Ostermann J, Brown D, Muhlbacher A, Reddy E, Thielman N. HIV testing preferences in Tanzania: a qualitative exploration of the importance of confidentiality, accessibility, and quality of service. BMC Public Health 2014; 14:838. https://doi.org/10.1186/1471-2458-14-838 PMID: 25124140
- Sarkar A, Mburu G, Shivkumar PV, Sharma P, Campbell F, Behera J, et al. Feasibility of supervised self-testing using an oral fluid-based HIV rapid testing method: a cross-sectional, mixed method study among pregnant women in rural India. J Int AIDS Soc 2016; 19(1):20993. <u>https://doi.org/10.7448/IAS. 19.1.20993 PMID: 27630096</u>
- Mugo PM, Micheni M, Shangala J, Hussein MH, Graham SM, Rinke de Wit TF, et al. Uptake and Acceptability of Oral HIV Self-Testing among Community Pharmacy Clients in Kenya: A Feasibility Study. PLoS One 2017; 12(1):e0170868. https://doi.org/10.1371/journal.pone.0170868 PMID: 28125699
- Masters SH, Agot K, Obonyo B, Napierala Mavedzenge S, Maman S, Thirumurthy H. Promoting Partner Testing and Couples Testing through Secondary Distribution of HIV Self-Tests: A Randomized Clinical Trial. PLoS Med 2016; 13(11): e1002166. https://doi.org/10.1371/journal.pmed.1002166 PMID: 27824882
- 30. World Health Organization (WHO). WHO prequalification: Sample product dossier for an IVD intended for HIV self-testing. SIMU<sup>™</sup> self-test for HIV 12O working document, December 2015. <u>http://www.who.int/sample\_dos\_self\_testinghiv\_for\_public\_c\_\_comment\_v1\_pdf</u> (last access 29 October 2018).
- Choko AT, Desmond N, Webb EL, Chavula K, Napierala-Mavedzenge S, et al. The uptake and accuracy of oral kits for HIV self-testing in high HIV prevalence setting: a cross-sectional feasibility study in Blantyre, Malawi. PLoS Med 2011; 8: e1001102. <u>https://doi.org/10.1371/journal.pmed.1001102</u> PMID: 21990966
- Belza MJ, Rosales-Statkus ME, Hoyos J, Segura P, Ferreras E, et al. Supervised blood-based selfsample collection and rapid test performance: a valuable alternative to the use of saliva by HIV testing programmes with no medical or nursing staff. Sex Transm Infect 2012; 88: 218–221. <u>https://doi.org/10. 1136/sextrans-2011-050131 PMID: 22328646</u>
- Ortblad KF, Musoke DK, Ngabirano T, Nakitende A, Haberer JE, McConnell M, et al. Female Sex Workers Often Incorrectly Interpret HIV Self-Test Results in Uganda. J Acquir Immune Defic Syndr. 2018 Sep 1; 79(1):e42–e45. https://doi.org/10.1097/QAI.000000000001765 PMID: 29847478
- 34. Grésenguet G, Longo JD, Tonen-Wolyec S, Mboumba Bouassa RS, Belec L. Acceptability and Usability Evaluation of Finger-Stick Whole Blood HIV Self-Test as An HIV Screening Tool Adapted to The General Public in The Central African Republic. Open AIDS J. 2017 Nov 21; 11:101–118. https://doi. org/10.2174/1874613601711010101 PMID: 29290887
- Tonen-Wolyec S, Mboup S, Gresenguet G, Mboumba Bouassa RS, Belec L. Insufficient education is a challenge for HIV self-testing. Lancet HIV 5(7):e341, 2018
- 36. Choko AT, MacPherson P, Webb EL, et al.: Uptake, accuracy, safety, and linkage into care over two years of promoting annual self-testing for HIV in Blantyre, Malawi: A community-based prospective study. PLoS Med 2015; 12: e1001873. https://doi.org/10.1371/journal.pmed.1001873 PMID: 26348035
- Lee VJ, Tan SC, Earnest A, Seong PS, Tan HH, Leo YS. User acceptability and feasibility of self-testing with HIV rapid tests. J Acquir Immune Defic Syndr. 2007; 45(4):449–53. <u>https://doi.org/10.1097/QAI.0b013e318095a3f3</u> PMID: 17554213
- Bilardi JE, Walker S, Read T, Prestage G, Chen MY, Guy R, et al. Gay and bisexual men's views on rapid self-testing for HIV. AIDS Behav. 2013; 17(6):2093–9. https://doi.org/10.1007/s10461-012-0395-7 PMID: 23297083
- Figueroa C, Johnson C, Verster A, Baggaley R. Attitudes and Acceptability on HIV Self-testing Among Key Populations: A Literature Review. AIDS Behav (2015) 19:1949–1965 <u>https://doi.org/10.1007/</u> s10461-015-1097-8 PMID: 26054390
- Tonen-Wolyec S, Filali M, Mboup S, Bélec L. HIV self-testing in Africa: stakes and challenges. Med Sante Trop. 2018 May 1; 28(2):144–149. https://doi.org/10.1684/mst.2018.0777 PMID: 29997071