Chronic Pain and Mortality: A Systematic Review

Diane Smith¹*, Ross Wilkie¹, Olalekan Uthman², Joanne L. Jordan¹, John McBeth¹

1 Arthritis Research UK Primary Care Centre, Research Institute for Primary Care and Health Sciences, Keele University, Staffordshire, United Kingdom, 2 Warwick Centre for Applied Health Research and Delivery (WCAHRD), Division of Health Sciences, Warwick Medical School, University of Warwick, Coventry, United Kingdom

Abstract

Background: Chronic pain is common, often widespread and has a substantial impact on health and quality of life. The relationship between chronic pain and mortality is unclear. This systematic review aimed to identify and evaluate evidence for a relationship between chronic pain and mortality.

Methods: A search of ten electronic databases including EMBASE and MEDLINE was conducted in March 2012, and updated until March 2014. Observational studies investigating the association between chronic or widespread pain (including fibromyalgia) and mortality were included. Risk of bias was assessed and a meta-analysis was undertaken to quantify heterogeneity and pool results. A narrative review was undertaken to explore similarities and differences between the included studies.

Results: Ten studies were included in the review. Three reported significant associations between chronic or widespread pain and mortality in unadjusted results. In adjusted analyses, four studies reported a significant association. The remaining studies reported no statistically significant association. A meta-analysis showed statistically significant heterogeneity of results from studies using comparable outcome measures $(n = 7)(l^2 = 78.8\%)$ and a modest but non-significant pooled estimate (MRR1.14,95%CI 0.95–1.37) for the relationship between chronic pain and all-cause mortality. This association was stronger when analysis was restricted to studies of widespread pain $(n = 5, l^2 = 82.3\%)$ MRR1.22(95%CI 0.93–1.60). The same pattern was observed with deaths from cancer and cardiovascular diseases. Heterogeneity is likely to be due to differences in study populations, follow-up time, pain phenotype, methods of analysis and use of confounding factors.

Conclusion: This review showed a mildly increased risk of death in people with chronic pain, particularly from cancer. However, the small number of studies and methodological differences prevented clear conclusions from being drawn. Consistently applied definitions of chronic pain and further investigation of the role of health, lifestyle, social and psychological factors in future studies will improve understanding of the relationship between chronic pain and mortality.

Citation: Smith D, Wilkie R, Uthman O, Jordan JL, McBeth J (2014) Chronic Pain and Mortality: A Systematic Review. PLoS ONE 9(6): e99048. doi:10.1371/journal. pone.0099048

Editor: Dmitri Zaykin, NIH - National Institute of Environmental Health Sciences, United States of America

Received November 15, 2013; Accepted May 10, 2014; Published June 5, 2014

Copyright: © 2014 Smith et al. This is an open-access article distributed under the terms of the Creative Commons Attribution License, which permits unrestricted use, distribution, and reproduction in any medium, provided the original author and source are credited.

Funding: The authors' work was supported by Arthritis Research UK Primary Care Centre, Primary Care Sciences, Keele University. The funders had no role in study design, data collection and analysis, decision to publish, or preparation of the manuscript.

Competing Interests: The authors have declared that no competing interests exist.

* E-mail: d.smith4@keele.ac.uk

Introduction

Musculoskeletal pain is one of the most common complaints in adults [1]. It has a major impact on physical and mental health, daily activities and is a frequent reason for health care consultation [2–4]. Musculoskeletal pain may be associated with increased mortality although the relationship is unclear. Studies of single site pain (e.g. back pain [5,6]), hip and shoulder [7,8]) and simple counts of the number of pain sites [9,10] have produced conflicting results. A lack of consistency in case definitions of pain makes it difficult to compare studies and may explain some of the variation in findings.

Chronic pain may be a more useful starting point to examine the relationship between pain and mortality. There is potential for greater uniformity in case definition with use of recognised criteria [11]. Chronic pain, that is pain that lasts for three months or longer [11], is experienced by up to 30% of adults [12] and commonly occurs in multiple body sites [13]. Widespread pain, a sub-group of chronic pain and the cardinal symptom of fibromyalgia is linked with a greater impact than that of pain that is not widespread [3]. This review focusses on chronic pain, but additionally examined the relationship between chronic widespread pain and mortality. Chronic widespread pain is a phenotype that captures people with more severe pain that has a greater impact on outcomes [14,15]. We hypothesised that if chronic pain was associated with mortality that relationship would be strongest in those with chronic widespread pain.

To determine if chronic pain was associated with mortality, a systematic review was undertaken. The aims of the review were to identify and evaluate evidence to determine the strength of association between chronic pain and mortality, and in particular in the subgroup of studies investigating chronic widespread pain.

Methods

A protocol for the conduct of this systematic review and metaanalysis was developed with reference to Centre for Reviews and Dissemination (CRD) guidelines [16] and consisted of four phases:



Study	c	Age	% female Location	Location	Follow-up	Pain phenotype	All-cause mortality	Cause specific mortality (adjusted results)	Adjusted for
Macfarlane, G.J. et al. (2001)	6569	18-85	28	NW England	8yrs	Widespread pain ACR (1990) criteria	MRR (95%Cl) 1.31 (1.05-1.65)	MRR (95%CI) Cancer 2.07 (1.37–3.13) Cancer without prior diagnosis 2.27 (1.46–3.54) Cardiovascular disease 1.12 (0.78–1.61) Respiratory disease 1.01 (0.57–1.79) Other diseases 0.91 (0.45–1.85) All external causes 5.21 (0.94–28.78)	age, sex, study location
Macfarlane, G.J. et al. (2007)	7182	30 and over	54	Finland	14–16yrs	Widespread pain - in at least 4 sites (face validity with ACR (1990) criteria)	MRR (95%CI) 0.86 (0.74–1.00)	MRR (95%CI) Cardiovascular disease 0.83 (0.68–1.02) Cancer 0.64 (0.46–0.91) Respiratory diseases 0.89 (0.54–1.49) Other disease related 1.39 (0.88–2.19) Non disease related 1.39 (0.75–2.58)	age, gender, education, physical work stress, mental work stress, alcohol consumption, tobacco smoking, BMI
Andersson, H.I. (2009)	1609	25-74	20	Sweden	14 yrs	Widespread pain - in more than four pain locations including upper and axial pain (to get close to ACR criteria)	MRR (95%CI) Crude 1.95 (1.26-3.03) Adjusted 1.09 (0.62-1.90)	MRR (95%CI) Cardiovascular disease 2.17 (1.12-4.21) Cancer 1.15 (0.52-2.55) Other 1.18 (0.47-2.99)	Age, sex, living alone, contact with friends, club membership, chronic disease, smoking, physical activity, perception of stress, BMI, insomnia (cause specific results adjusted for age and sex)
McBeth, J. et al. (2009)	4515	16 and over 51.6	51.6	NW England	8.2yrs	Widespread pain ACR (1990) criteria. Number of pain sites	MRR (95%CI) Crude 2.4 (1.9–2.9) Adjusted 1.3 (1.1–1.5)	MRR (95%CI) Cancer 1.8 (1.3–2.6) Cardiovascular disease 1.3 (0.99–1.6) Respiratory disease 1.0 (0.7–1.6) All external causes 0.6 (0.1–3.8) Other 0.8 (0.5–1.4)	age, sex, practice, ethic group, Townsend score of deprivation
Sjøgren P. et al. (2010)	2242	16 and over 51.3	51.3	Denmark	8 years	Chronic pain (6 months or more)	MRR (95%Cl) Adjusted 1.21 (1.02–1.44)		age, sex, education, marital status, BMJ, smoking, antidepressant use, anxiolytic use, self-reported circulatory diseases, infectious or parasitic diseases, diabetes and mental disorders

Table 1. Cont.	Cont.								
Study	Ę	Age	% female Location	Location	Follow-up	Pain phenotype	All-cause mortality	Cause specific mortality (adjusted results)	Adjusted for
Torrance N. et al. (2010)	5853	Mean 58.43	52.7	NE Scotland	10 years	Chronic pain (more than 3 months)	MRR (99%CI) Crude 1.32 (1.14-1.54) Adjusted 0.90 (0.74-1.07)	MRR (99% CI) All circulatory system 0.86 (0.65-1.14) Acute MI 1.11 (0.67-1.83) Ischaemic heart disease 1.04 (0.51-2.12) Cerebrovascular disease 0.58 (0.35-0.97) Other circulatory system 0.88 (0.47-1.66) All neoplasms 0.91 (0.64-1.28) Digestive organ neoplasms 0.97 (0.50-1.87) Respiratory organ neoplasms 0.981 (0.43-1.54) Other malignant neoplasms 0.95 (0.58-1.59) All respiratory disease 1.23 (0.67-2.25) Pneumonia 1.44 (0.57-3.61) Chronic lower respiratory disease 1.08 (0.29-4.04) Diseases of the digestive system 0.90 (0.35-2.34) Diseases of the nervous system 0.42 (0.14-1.26) Other 0.96 (0.57-1.62)	age, sex, education, housing, long term limiting illness
Nitter A.K. & Forseth K.Ø. (2013)	2038	20- 68 years	0	Arendal, Norway	18 years	Chronic widespread pain (in muscles and joints and biotk body for 3 months or longer)	MRR (95%CI) 2.8 (1.3–6.1)		age, sleep problems, feeling anxious, frightened or nervous, number of non-specific health complaints
Dreyer, L. et al. (2010)	1353	19 and over	94	Denmark	15 yrs (Mean 3.9 years)	ACR (1990) definition of FM	SMR (95%CI) 1.25 (0.9–1.7)	SMR (95%C1) Female only: Ischemic heart disease 0.3 (0.0-1.6). Other heart disease 3.1 (0.4-8.9) Cerebrovascular disease 3.1 (1.1-6.8) Cancer 0.6 (0.3-1.2) (1.1-6.8) Cancer 0.6 (0.3-1.2) Liver cirrhosis 6.4 (2.3-13.9) Mental disorders 2.3 (0.0-12.6) Suicide 10.5 (4.5-20.7) Other external causes 3.9 (0.1-21.7) Other 0.4 (0.1-1.5)	Standardised to Danish population (according to age, sex, calendar month)

Table 1. Cont.	Cont.								
Study	۶	Age	% female Location	Location	Follow-up	Pain -up phenotype	All-cause mortality	Cause specific mortality (adjusted results)	Adjusted for
Wolfe, F. et al. (2011)	8186	Mean 50.5, (SD 12.4)	6	NSA	35yrs (Mean 7.3 years) years)	Fibromyalgianess scale. Widespread pain index. ACR definition of FM 1990, 2010.	SMR (95%CI) 0.90 (0.61–1.26)	SMR (95%CI) Heart diseases 0.84 (0.68–1.04) Cancer 0.95 (0.76–1.18) Accidents 1.45 (1.02–2.06) Chronic lower respiratory diseases 1.09 (0.74–1.62) Influenza and pneumonia 1.69 (1.12–2.57) Septicaemia 2.49 (1.61–3.68) Suicide 3.31 (2.15–5.11) Cerebrovascular diseases 0.75 (0.48–1.17) Nephritis/nephrotic syndrome/nephrosis 0.93 (0.50–1.72) Alzheimer's disease 0.97 (0.29–1.13) Essential hypertension/hypertensive renal disease and cirrhosis 0.47 (0.16–1.38) Parkinson's disease 0.22 (0.00–1.23) Assault (homicide) 0.26 (0.00–1.51)	Standardised to U.S. population (according to age, sex, calendar month)
Smith, B.H. et al. (2003)	10073	42–81 years	100	UK wide	6 years	Chronic pain (more than 3 months)	AOR (95%CI) 1.1 (0.81–1.26)	AOR (95%CI) All cancers 0.85 (0.62–1.18) Cardiovascular disease 0.95 (0.63–1.44) Respiratory disease 2.22 (1.12–4.39) Other diseases 1.08 (0.52–2.27) All external causes 0.99 (0.16–5.93)	age, social class, smoking
doi:10.1371/j	journal.pone	doi:10.1371/journal.pone.0099048.t001							

Study	Participation		Non-response	Û	Factor Measurement		Outcome Measurement		Confounding Measurement and Account	asurement	Analysis		Overall	Overall Kappa (95% Cl)
	% agreement	Agreed level of bias	% agreement	Agreed level of bias	% agreement	Agreed level of bias	% agreement	Agreed level of bias	% agreement	Agreed level of bias	% agreement	Agreed level of bias	% agreement	
Macfarlane, G.J., et al. (2001)	67%	Moderate	100%	Moderate	100%	Low	100%	Low	88%	High	80%	Low	89%	0.85* (0.70, 0.99)
Smith B.H. et al., (2003)	100%	Moderate	100%	Moderate	100%	Low	100%	Low	88%	Moderate	80%	High	94%	0.86* (0.73, 0.99)
Macfarlane, G.J. et al. (2007)	83%	Low	67%	Moderate	100%	Low	100%	Low	88%	Moderate	60%	Moderate 83%	83%	0.73* (0.54, 0.92)
Andersson, H.I. (2009)	67%	Moderate	83%	Moderate	100%	Low	100%	Low	100%	Low	100%	Low	95%	0.85* (0.70, 1.00)
McBeth, J., et al. (2009)	100%	Low	50%	Moderate	100%	Low	100%	Low	100%	Moderate	80%	Low	89%	0.79* (0.62, 0.97)
Dreyer, L., et al. (2010)	83%	Low	67%	Low	86%	Low	75%	Low	75%	High	80%	Moderate	78%	0.66* (0.47, 0.86)
Sjogren, P. et al. (2010)	83%	Moderate	67%	Moderate	100%	Moderate	100%	Low	63%	Low	100%	Low	83%	0.69* (0.48, 0.89)
Torrance, N. et al. (2010)	100%	Moderate	83%	Moderate	100%	Low	100%	Low	100%	Low	100%	Low	97%	0.96* (0.88, 1.04)
Wolfe, F., et al. (2011)	100%	Low	100%	Low	100%	Low	100%	Moderate 88%	88%	Moderate	80%	Low	92%	0.88* (0.74, 1.00)
Nitter, A.K. et al. (2013)	100%	Moderate	100%	Moderate	86%	Moderate	75%	Moderate 75%	75%	Moderate	60%	Moderate 83%		0.80* (0.64, 0.97)

5 of hise -;+o f his _ ų ¢ ſ 1

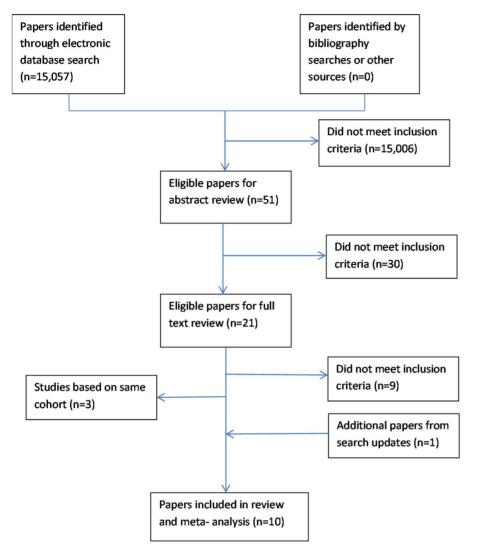


Figure 1. Literature search and selection. doi:10.1371/journal.pone.0099048.g001

Phase 1: Search strategy and identification of studies

A comprehensive search strategy was conducted by a single observer (DS). Broad search terms were used to maximise the identification of all observational studies that have examined the link between mortality and chronic and/or widespread pain. The search strategy used subject headings (e.g. MeSH where possible) and text words for death (e.g. mortality, death, survival), pain (e.g. musculoskeletal pain, fibromyalgia, joint pain) and study type (e.g. cohort studies, longitudinal studies and cross-sectional studies) (see Appendix S1 for full search strategy). The following databases were searched in March 2012: Ageline, AMED, CINAHL, EMBASE, MEDLINE, PSYCHINFO, Social Sciences Citation Index (SSCI) and Science Citation Index Expanded (SCI-EXPANDED) using ISI Web of Science. The Cochrane databases (Cochrane Database of Systematic Reviews (Cochrane Reviews) and the Database of Abstracts of Reviews of Effects (Other Reviews) (DARE) were searched for relevant reviews. Citation searches and reference list searches were undertaken to identify other possible relevant studies. A search of the Open Grey database for grey literature [17] was undertaken in April 2012 to identify any relevant papers. Searches in AMED, CINAHL,

EMBASE, MEDLINE and PSYCHINFO were updated until March 2014.

Phase 2: Study Selection

Identified studies were initially filtered with a title search by a single observer (DS) based on the following inclusion criteria:

- Study type observational studies
- Participants community dwelling adults
- Exposure chronic (>3months) or widespread pain including fibromyalgia
- Outcome mortality
- Papers published in English

A review of abstracts and keywords was then undertaken by two reviewers (DS) (RW) before the retrieval of full text articles for further screening. Disagreements were discussed during a consensus meeting with a third reviewer (JM) for final selection of studies to be included in the review.

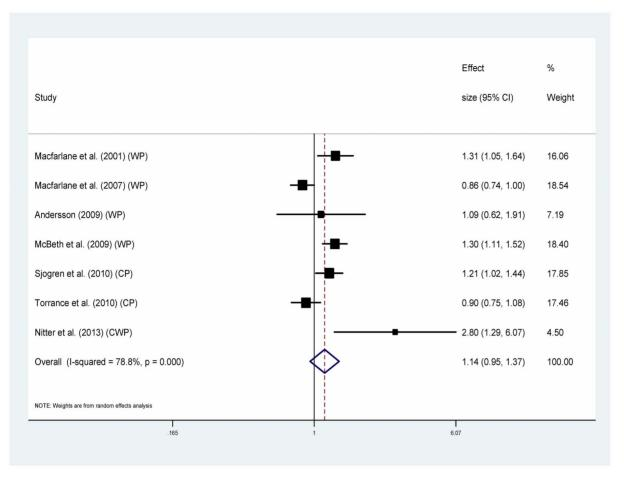


Figure 2. Chronic pain and all-cause mortality (using studies that reported MRR only). doi:10.1371/journal.pone.0099048.g002

Phase 3: Data Extraction and Quality Assessment

From each included study, data on study population, follow-up period, pain phenotype, outcome, cause of death and potential confounding factors, were extracted by one reviewer (DS) and checked by two others (RW) (JM) for omissions and accuracy (Table 1). Two reviewers (DS, RW) then used the Quality in Prognosis Studies tool (QUIPs) [18] to assess for selection, non-response and information bias and confounding in studies. A third reviewer (JJ) reviewed selected studies to ensure consistency and consensus on judgements. Agreement between the two reviewers was also assessed by actual agreement and by agreement beyond chance (unweighted Kappa) and these were interpreted as; $\leq 0 = \text{poor}$ agreement, 0.01-0.20 = slight agreement, 0.21-0.40 = fair agreement, 0.41-0.60 = moderate agreement, 0.61-0.80 = substantial agreement, and 0.81-1.00 = almost perfect agreement [19] (Table 2).

Phase 4: Data Synthesis and Analysis

A meta-analysis was conducted to quantify heterogeneity using the I^2 statistic and considered low if less than 25%, moderate if between 25% and 75% and high if over 75% [20]. To allow for expected heterogeneity between studies a random effects model [21] was used which applies less weight to large studies than fixed effects models [22]. Variation in the definition of chronic pain (pain phenotype) was expected to be a main source of heterogeneity and was therefore explored in a sensitivity analysis, only including studies using the stricter definition of widespread pain. A narrative review was undertaken to explore differences and similarities between included studies for age and gender, followup time, pain phenotype, population characteristics, methods of analysis and potential confounding factors included. Sources of heterogeneity are presented and linked to the study findings descriptively and in tabular form (Table 3).

Crude results were not available for all studies so the metaanalysis used the maximally adjusted results for each study. Two of the studies used standardised mortality ratios (SMRs) as their measures of effect [23,24] and one used adjusted odds ratios (AORs) [10]. These are not directly comparable to mortality rate ratios (MRRs) so results from these studies were not included in the calculation of pooled estimates.

Results

Identification of studies

The search identified 15,057 articles. 15,006 were excluded during the review of titles as they did not meet the inclusion criteria (Figure 1). The review of abstracts and keywords resulted in the exclusion of a further 30 articles. The full texts of 21 articles were retrieved for further screening and 9 of these were excluded; for 6 of these studies it was not possible to determine the presence of widespread pain or chronic pain lasting beyond 3 months [7,8,25–28], one study was focussed on inpatients in a pain management clinic [29], one study focussed on disease incidence as the outcome measure [30] and one examined the relationship

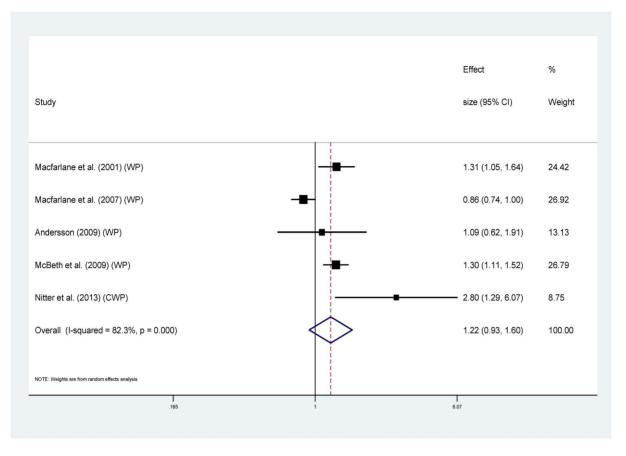


Figure 3. Chronic widespread pain and all-cause mortality (using studies that reported MRR only). doi:10.1371/journal.pone.0099048.g003

between lifestyle factors and chronic widespread pain [31]. Twelve articles describing nine studies remained; three articles were excluded to avoid using results from the same cohort multiple times in the analysis [32–34] leaving nine studies for the analysis. An additional study was added from the automated database search updates in 2013 [35] resulting in 10 studies for the analysis. There was wide variation between included studies in terms of pain phenotype, follow-up time, population characteristics and inclusion of confounders (Table 1).

Data quality. All ten studies were of good methodological quality. Reviewers agreed the risk of selection, measurement and non-response bias was low and the greatest risk of potential bias was due to deficiencies in inclusion of putative confounders. Substantial or almost perfect agreement between reviewers regarding the level of bias was reached for all studies (Kappa statistic range 0.66 (95%CI 0.47, 0.86) to 0.96 (95%CI 0.88–1.04) (Table 2).

Study findings. Based on crude, unadjusted analyses one study reported chronic pain to be associated with mortality MRR 1.32 (95%CI 1.14–1.54) [36] and two studies reported that widespread pain was associated with all-cause mortality; MRR 2.4 (95%CI 1.9–2.9) [9] and MRR 1.95 (95%CI 1.26–3.03) [37]. In the first of these studies the association between chronic pain and mortality was no longer significant following adjustment for age and sex (MRR 1.15, 95%CI 0.97–1.35) [12]. In the second of these studies the association remained significant following adjustment for age, sex, medical practice, ethnic group and Townsend score of deprivation (MRR 1.3 95%CI 1.1–1.5) [9]. In the third study, the association remained significant after

adjustment for age and sex (MRR 1.54, 95%CI 1.01-2.35) but was not significant following adjustment for living alone, contact with friends, club membership, comorbidity, smoking, physical activity, BMI, perception of stress and insomnia (MRR 1.09, 95%CI 0.62-1.90) [37]. Macfarlane et al., (2001) did not report crude results but did report a significant association between widespread pain and all cause-mortality following adjustment for age, sex and study location (MRR 1.31, 95%CI 1.05-1.65) [38]. In adjusted analyses Sjøgren et al., (2010) reported a significant association between chronic pain and mortality (MRR 1.21, 95%CI 1.02-1.44) [39] and where pain was determined to be both chronic and widespread Nitter and Forseth (2013) reported a greater increased risk of mortality (MRR 2.80, 95%CI 1.3-6.1). Drever et al (2010) reported borderline significantly increased mortality in participants with fibromyalgia (SMR 1.25 (95%CI 0.9-1.7) [23]. The remaining three studies did not report significant or strong associations between chronic or widespread pain and all-cause mortality [10,24,40].

Evidence synthesis: meta-analysis

Seven of the ten studies used the same outcome measure (MRR) and were combined to give pooled estimates. For the association between chronic pain and all-cause mortality, the analysis showed high statistical heterogeneity ($I^2 = 78.8\%$) [20], with MRRs ranging from 0.86 to 2.80. The pooled estimate was small and not significant; MRR 1.14 (95%CI 0.95–1.37) (p=0.162) (Figure 2). The sensitivity analysis including only studies measuring widespread pain indicated a slightly higher risk of mortality although the association was not significant and heterogeneity

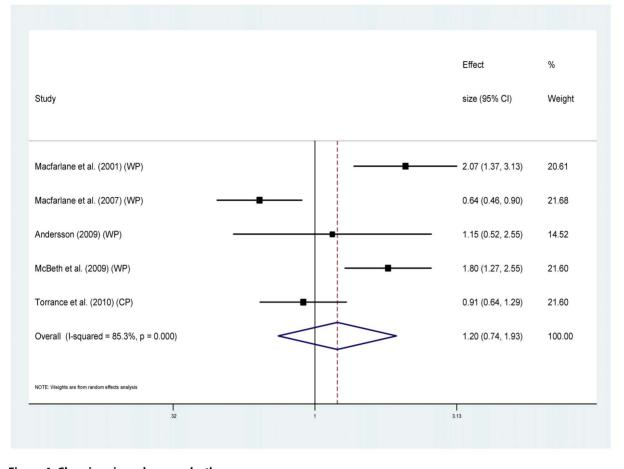


Figure 4. Chronic pain and cancer deaths. doi:10.1371/journal.pone.0099048.g004

remained high (MRR range 0.86–2.8, I^2 82.3%, pooled MRR 1.22 (95%CI 0.93–1.60) (p = 0.157)) (Figure 3).

Eight of the studies provided information regarding cause specific mortality [9,10,23,24,36-38,40] (Table 1). Five of these used MRRs and could be combined to provide pooled estimates. For cancer (Figure 4), the MRRs ranged from 0.64 to 2.07 $(I^2 = 85.3\%)$, pooled estimate MRR1.20 (95% CI 0.74–1.93) (p = 0.459). For the sub-group of studies measuring widespread pain and cancer mortality (Figure 5) MRRs ranged from 0.64-2.07 ($I^2 = 87.9\%$), pooled estimate MRR 1.29 (95% CI 0.70–2.39) (p = 0.417). For cardiovascular disease mortality (Figure 6), the MRRs ranged from 0.83 to 2.17 ($I^2 = 72.5\%$) pooled estimate MRR 1.09 (95%CI 0.84-1.41) (p = 0.536). In the widespread pain subgroup (Figure 7) the MRRs ranged from 0.83 to 2.17 $(I^2 = 76.8\%)$, pooled estimate MRR 1.17 (95% CI 0.85–1.63) (p = 0.338). Only four studies provided information about respiratory disease mortality (Figure 8). The effect sizes ranged from 0.89 to 1.23 (I² = 0.0%), pooled estimate MRR 1.01, (95%CI 0.78) to 1.30 (p = 0.944). For the widespread pain subgroup (Figure 9) the MRRs ranged from 0.89 to 1.01 ($I^2 = 0.0\%$), pooled estimate MRR 0.97 (95% CI 0.73–1.28) (p = 0.817). Of the studies not included in the meta-analysis, the only study reporting an increased risk of mortality from one of these three main causes of death was Smith et al., (2003) who reported an increased risk of respiratory disease mortality for women with chronic pain (AOR 2.22, 95%CI 1.1-4.39).

Evidence synthesis: narrative review of potential sources of heterogeneity

The high heterogeneity between studies may be explained by the small number of included studies and differences in the age and gender distribution of study samples, follow-up time, pain phenotype, population characteristics, methods of analysis and potential confounding factors included (Table 3).

Age and gender distribution. The age and gender distribution of the study samples varied between studies but there were no clear differences in the results that could be attributed to this. The meta-analysis was conducted using results which were adjusted for age and gender limiting the influence of these factors on the observed heterogeneity.

Follow up time. Follow up time varied between studies (see Table 3). The shortest was 6 years [10] and in the longest participants were followed for up to 35 years [24] but this was not clearly associated with the differences in findings between studies.

Pain phenotype. All studies measuring widespread pain reported how closely their phenotype adhered to the criteria proposed by the American College of Rheumatology (ACR) in 1990, [41] however there were inconsistencies between studies (see Table 1). The least stringent definition of widespread pain was applied by Macfarlane et al (2007) who did not find an association between widespread pain and mortality [40]. In contrast, the three studies that defined widespread pain similar to the ACR 1990 definition [9,37,38] did report an association between widespread pain and mortality. Nitter and Forseth (2013) who were able to

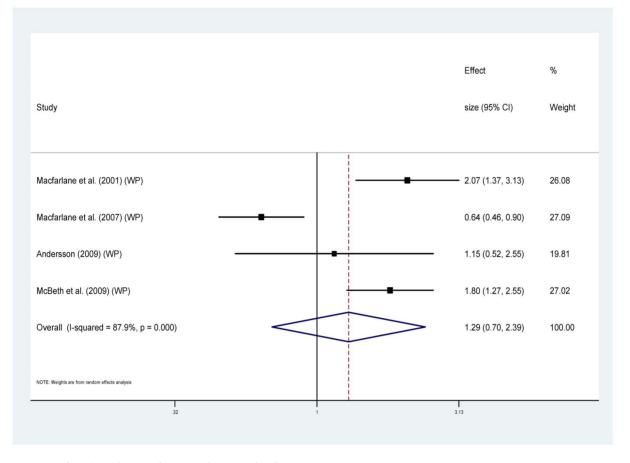


Figure 5. Chronic widespread pain and cancer deaths. doi:10.1371/journal.pone.0099048.g005

determine chronic widespread pain in all participants reported the greatest increased risk of mortality in adjusted analyses [35]. Differences in pain phenotype were explored in the sensitivity analysis in the meta-analysis, where a slight increase in the pooled estimate was observed when the analysis was restricted to studies measuring pain that was widespread.

Population characteristics. The study setting is likely to explain some of the heterogeneity. Four of the studies were carried out in the UK [9,10,36,38], two in Denmark [23,39], one in Finland [40], one in Sweden [37], one in Norway [35] and one in the USA [24]. A greater proportion of the participants in the Macfarlane et al., (2007) study lived in rural settings [40] compared to the Macfarlane et al., (2001) and the McBeth et al., (2009) studies which although different cohorts, were both carried out in the same urban area of the UK [9,38]. These two studies in the urban area reported an increased risk of cancer mortality which were not supported by the study in a rural setting [40].

Eight of the studies were carried out in population cohorts [9,10,35–40] and two were clinical cohorts [23,24]. Both clinical cohorts reported no significant increased risk of mortality for fibromyalgia patients.

Inclusion of confounders. There was wide variability in the type and number of factors adjusted for between studies. Only three of the studies reported crude results [9,36,37], all indicating a significant association between chronic or widespread pain and mortality. It was difficult to determine a clear pattern of how differences in the factors adjusted for determined variability in the

findings between the studies. Andersson (2009) measured and adjusted for the highest number of potentially confounding factors (see Table 3 for details) and concluded their observed increased risk of mortality for people with widespread pain could be explained by lifestyle factors such as smoking and physical activities together with reported stress and disturbed sleep [37]. McBeth et al., (2009), and Nitter and Forseth (2013) did not include any lifestyle factors in their analyses and the increased risk of mortality observed in these studies was robust to adjustment of the factors they included [9,35]. However, Torrance et al., (2010) reported the association between chronic pain and mortality attenuated to non-significance following adjustment without including lifestyle factors [36] (Table 3).

Discussion

Summary of findings

The results of this systematic review and meta-analysis suggest that there is a modest relationship between chronic pain and increased mortality but this is not significant. The results also suggest this relationship may be explained by cancer mortality. Confidence in these findings is restricted due to the small number of included studies and heterogeneity between them.

Restricting the analysis to studies measuring widespread pain and mortality resulted in an increase in the size of the pooled estimates for all-cause, cancer and cardiovascular disease mortality but these remained non-significant. Very few studies have examined the relationship between chronic pain and mortality.

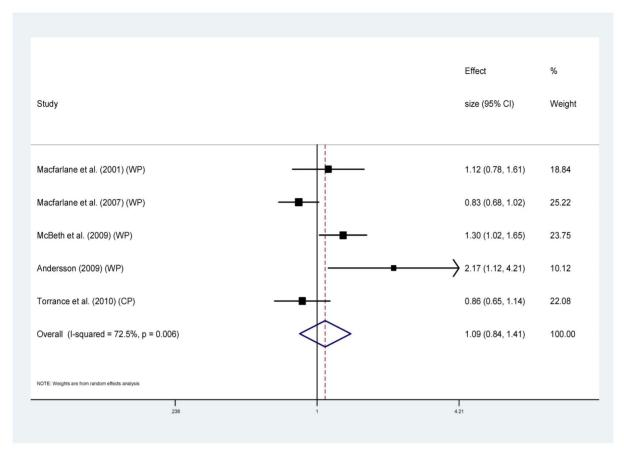


Figure 6. Chronic pain and cardiovascular disease deaths. doi:10.1371/journal.pone.0099048.g006

Only three studies reported crude results, all of which suggested there was an association between chronic or widespread pain and an increased rate of all-cause mortality [9,36,37]. However adjustment for confounders led to attenuation of the relationship. This suggests that adults with chronic or widespread pain have an increased mortality rate and this is explained by socio-demographic and lifestyle factors, however the low number of studies and high heterogeneity reduces the certainty of this. Significant associations between chronic or widespread pain and increased risk of death from cancer, cardiovascular disease, cerebrovascular disease, liver cirrhosis, suicide, accidents, influenza and pneumonia, septicaemia were reported in single studies.

Differences between studies

The differences between the ten studies led to high levels of heterogeneity. The study populations differed on a number of characteristics which will have contributed to the variance in prevalence rates of widespread pain and mortality, and the relationship between them.

Definition of chronic or widespread pain. Information regarding the location of pain was lacking in three of the included studies so the presence of widespread pain could not be confirmed although chronic pain often occurs in multiple sites [13]. Similarly, details regarding the chronicity of pain were not available in all studies measuring widespread pain but in 80–90% of persons reporting widespread pain, the pain has been present for more than three months [38]. Although this means a small proportion of participants may have been misclassified it would also lead to an underestimation of the true effect. More rigorous definitions of

widespread pain were more strongly associated with mortality. In additional analysis, Wolfe et al. (2011) reported that within those with fibromyalgia, those satisfying the more stringent ACR 2010 criteria [42] had an increased risk of mortality than those who did not meet the new criteria but met the 1990 criteria (HR1.62, 95%CI 1.19–2.21) [24]. The ACR 2010 criteria extend the scope of defining widespread pain beyond the location of pain by including an assessment of the severity of accompanying symptoms [43]. Increasing severity and duration of pain, in addition to extent, increases the risk of mortality [36,44]. The revised ACR 2010 criteria, which can be measured using self-report tools in epidemiological and clinical studies, offers the potential to harmonise definitions of widespread pain in future studies [43].

Methods of analysis. There were differences in the referent group between studies which prevented clear comparisons. Eight studies used participants with no pain as the referent group and two used standardised populations, one in Denmark [23] and one in the US [24] which include people both with and without pain. In an additional analysis, Wolfe and colleagues (2011) compared mortality rates between fibromyalgia and osteoarthritis patients and reported no significant difference [24]. Mortality risk is increased in those with osteoarthritis compared to the general population [45] therefore this finding is not comparable to the mortality rate ratios used in other studies. The comparison group (osteoarthritis patients) cannot be considered analogous to a no pain group.

Different methods of analysis were used to calculate the outcome measures (SMR, MRR and AOR) due to variations in referent groups. Sufficient data were not available to enable

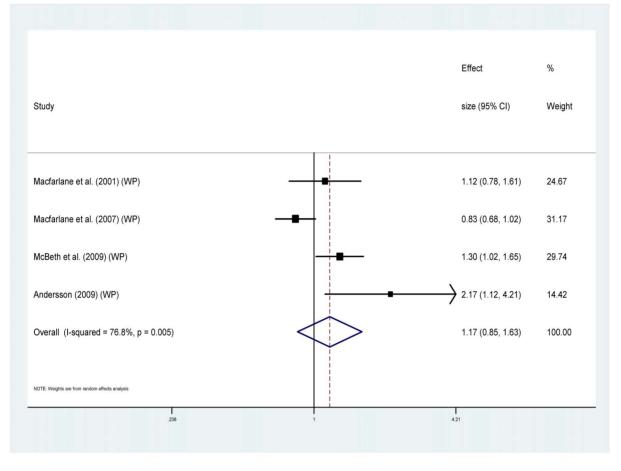


Figure 7. Chronic widespread pain and cardiovascular disease deaths. doi:10.1371/journal.pone.0099048.g007

conversion to comparable outcome measures for all studies. The effects of these different analysis techniques is demonstrated by McBeth et al (2009), who reported a 30% increased risk of mortality for people with widespread pain compared to a no pain group but when compared to the mortality rate for North West England mortality risk was lower and not significant (SMR = 1.14 95% CI 0.99–1.30) [9]. The more similar the referent group, the less likely a relationship will be observed. Use of general population cohorts in which a clear no-pain group can be identified will allow a purer examination of the link of increased mortality for those with widespread pain as it would enable comparison between a group most at risk (those with widespread pain).

Follow-up time. Variations in follow-up time between studies may influence mortality rates although this was not clear from this review. The mortality rate in those with pain has been shown to be higher in the earlier periods of follow-up [8]. Jordan et al., (2013) have also demonstrated the strength of associations between pain in different musculoskeletal sites and cancer diminished with time indicating pain may be a marker of rather than a cause of cancer [46]. However, McBeth et al., (2009) reported no change in the relationship between widespread pain and both cancer and cardiovascular death after excluding participants who had died in the first year of follow up [9]. Standard periods of follow-up, allowing both short and long term assessment of risk would enable comparisons between studies and allow a more accurate picture of the relationship to be determined.

Mechanisms. Differences in study setting may contribute to variations in factors associated with the presence of pain and mortality. Pain experienced by those in rural settings may be more likely to be related to physical labour than those in urban settings [9], although this may mean they are more physically active. Physical activity is known to reduce the risk of chronic diseases and premature death [47]. Clinical and population cohorts will also have different characteristics of pain, health and socio-demographic factors. Depending on how healthcare is accessed, the clinical cohorts may have more severe symptoms and comorbidities compared to general population samples, which will impact on mechanisms to and rates of mortality. Wolfe and colleagues (2011) report that the fibromyalgia patients in their study may have higher socioeconomic status than the general population as the majority had medical insurance and received care from specialists rather than general physicians [24]. Higher socioeconomic status and access to care are associated with survival and may explain why no relationship between fibromyalgia and mortality was found in these studies [48].

The studies included in this review treated covariates as confounders and adjusted for them in their analyses. Information regarding the relative contribution of individual confounders to the models was not available. However, it may be that these factors are instead moderating or mediating the relationship between pain and mortality. Simply adjusting for such factors may lead to spurious associations between predictor and outcome [49]. Adjustment for confounders in the ten studies, such as age, gender

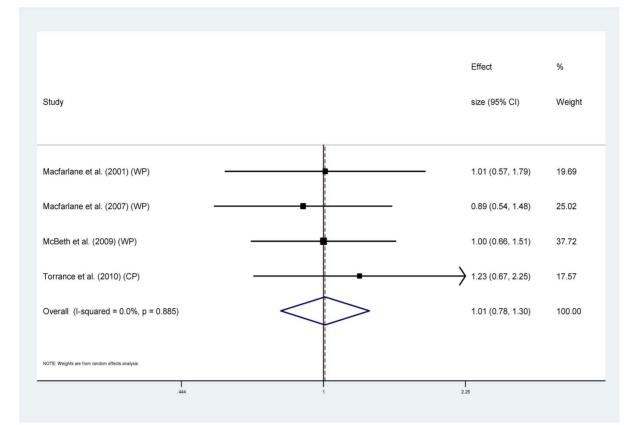


Figure 8. Chronic pain and respiratory disease deaths. doi:10.1371/journal.pone.0099048.g008

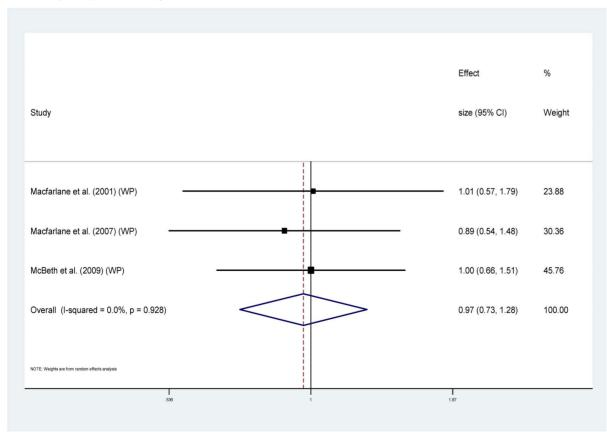


Figure 9. Chronic widespread pain and respiratory disease deaths. doi:10.1371/journal.pone.0099048.g009

Table 3. Summary of main sources of heterogeneity.

Study	Pain phenotype	Age	Location	Gender distribution (% female)	Follow-up	Outcome (all-cause mortality)	Factors adjusted for
Macfarlane, G.J. et al. (2001)	WP	18– 85years	NW England	58%	8yrs	MRR (95%CI) Adjusted 1.31 (1.05-1.65)	age, sex, study location
Macfarlane, G.J. et al. (2007)	WP	30 years and over	Finland	54%	14–16yrs	MRR (95%CI) Adjusted 0.86 (0.74–1.00)	age, gender, education, physical work stress, mental work stress, alcohol consumption, tobacco smoking, BMI
Andersson, H.I. (2009)	WP	25–74 years	Sweden	50%	14 yrs	MRR (95%CI) Crude 1.95 (1.26-3.03) Adjusted 1.09 (0.62–1.90)	Age, sex, living alone, contact with friends, club membership, chronic disease, smoking, physical activity, perception of stress, BMI, insomnia
McBeth, J. et al. (2009)	WP	16 years and over	NW England	51.6%	8.2yrs	MRR (95%CI) Crude 2.4 (1.9–2.9) Adjusted 1.3 (1.1–1.5)	age, sex, practice, ethic group, Townsend score of deprivation
Sjøgren P. et al. (2010)	Ð	16 years and over	Denmark	51.3%	8 yrs	MRR (95%CI) Adjusted 1.21 (1.02–1.44)	age, sex, education, marital status, BMI, smoking, antidepressant use, anxiolytic use, self-reported circulatory diseases, infectious or parasitic diseases, diabetes and mental disorders
Torrance N. et al. (2010)	CP	Mean 58.43 years	NE Scotland	52.7%	10 yrs	MRR (95%CI) Crude 1.32 (1.14-1.54) Adjusted 0.90 (0.74-1.07)	age, sex, education, housing, long term limiting illness
Nitter A.K. & Forseth K.Ø. (2013)	CWP	20–68 years	Arendal, Norway	100%	18 yrs	MRR (95%CI) Adjusted 2.8 (1.3-6.1)	age, sleep problems, feeling anxious, frightened or nervous, number of non-specific health complaints
Dreyer, L et al. (2010)	FM	19 years and over	Denmark	94%	15 yrs (Mean 3.9 years)	SMR (95%CI) 1.25 (0.9–1.7)	Standardised to Danish population (according to age, sex, calendar month)
Wolfe, F. et al. (2011)	FM	Mean 50.5 years, (SD 12.4)	USA	94%	35yrs (Mean 7.3 years)	SMR (95%CI) 0.90 (0.61–1.26)	Standardised to U.S. population (according to age, sex, calendar month)
Smith, B.H. et al. (2003)	CP	42–81 years	UK	100%	6 years	AOR (95%CI) 1.1 (0.81–1.26)	age, social class, smoking
doi:10.1371/journal.pone.0099048.t003	one.0099048.t003						

and socio-demographic status, indicated that they had a role in the relationship between widespread pain and mortality. Comparing similarly adjusted results will control for some of the variance in the associations between studies due to different population characteristics (e.g. differences in age and gender distributions). However differences in how these factors were measured and classified will have contributed to the heterogeneity. For example, one study used the Townsend score of deprivation as a measure of socioeconomic status; this is an area-level measure which is derived from variables representing unemployment, overcrowding within households, non-home ownership and lack of car ownership [9]. In contrast the other studies included individual level measures of socio-economic status, such as educational attainment and owning medical insurance [24].

There were substantial differences in the number of additional factors measured and adjusted for between studies (Table 3). Notably the significant relationship reported in the crude analysis by Andersson and colleagues (2009) attenuated and was no longer significant when adjusted for living alone, contact with friends, club membership, comorbidity, smoking, physical activity, BMI, perception of stress and insomnia [37] indicating possible pathways between pain and mortality. Pain is associated with depression, obesity, a reduction in physical activity [50] and smoking motivation [51]. Wolfe et al., (2011) found BMI and smoking to be significant predictors of mortality in a sub-section of participants [24]. Many of the diseases where increased mortality was observed have links to lifestyle factors. For example, cancer and cardiovascular disease are associated with reduced physical activity [47] and cancer with smoking [52]. A follow up to the Macfarlane et al., (2001) study using the same cohort reported the association they observed was with both cancer incidence and survival; specifically with breast and prostate cancers [34], both of which have been shown to be associated with physical inactivity [53,54].

Consideration of potential mechanisms between pain and mortality with the appropriate designation of mediators and moderators rather than simple adjustment for confounders would further the understanding of whether a relationship between pain and mortality exists and why. Such analysis would enable potentially modifiable characteristics to be determined that could be targeted to reduce any identified risk of mortality. There are a number of potential confounders and mediators that were not considered in the identified studies in this review which are associated with both pain and mortality, such as anxiety and depression [55,56] social participation and social isolation [57,58] and fatigue [59,60].

Strengths and Limitations

There were a number of strengths in this current study. A systematic approach was undertaken to maximise the chances of identifying all relevant studies of chronic pain and mortality. The quality of the identified studies was assessed using an established appraisal tool designed to focus on potential bias within studies [18]. Agreement between reviewers of the risk of bias was high (Table 2). Study weaknesses include: this review only included papers that were published in English and it is possible some relevant findings may have been missed. However a recent search of CINAHL, Medline and EMBASE did not find any relevant non-English studies.

The small number of studies (k < 20) means that I² values should be interpreted with caution as there is little power to detect true heterogeneity and as such any pooled calculation of effect may be misleading [61]. A more complex meta-analysis could have been undertaken to include the studies with multiple follow-ups and account for the correlation between them. However, even with a greater number of studies, there is general concern regarding the appropriateness of the use of meta-analyses in reviews of observational studies due to the likelihood for high heterogeneity as a result of difficulties in overcoming selection and confounding biases common to this type of study [62]. The estimates of pooled effects calculated in meta-analyses of observational studies are likely to be flawed and it is therefore more useful to have an assessment of the potential sources of heterogeneity as the focus of such systematic reviews (which has been included here) rather than a statistical combination of the data [63].

Implications for research

This review indicated a modest association between chronic or widespread pain and increased mortality, particularly cancer mortality but further research is needed to confirm this. As stated in a commentary by Crombie (2001) even a small increased risk of cancer mortality is serious when it applies to a large proportion of the population [64]. The findings of this systematic review indicate lifestyle factors may have an important role and these may be specific to particular conditions [34]. Future research should also investigate potential mechanisms for a relationship between widespread pain and mortality directly in large population studies where specific mediators and moderators can be assessed using appropriate statistical methods. Attention should also be given to previously unmeasured social, physiological and psychological factors. The identification of pathways between pain and mortality would facilitate the identification of individuals at risk.

Conclusions

Following this systematic review, a modest but non-significant relationship between chronic pain and mortality is suggested, particularly cancer mortality. Harmonised data collection, consistent pain phenotypes, sample populations and methods of analyses are required to robustly determine whether chronic pain increases the risk of mortality, and if so to identify the pathways by which this occurs. This combined with an investigation of the role of health, lifestyle, social and psychological factors could provide a clearer picture of the relationship between chronic pain and mortality.

Supporting Information

Appendix S1 Full search strategy. (DOCX)

Checklist S1 PRISMA checklist. (DOC)

Acknowledgments

Professor Danielle Van der Windt, Dr Donna F Stroup and Dr Yerkebulan Talzhanov for their comments on earlier drafts.

Author Contributions

Analyzed the data: DS OU. Wrote the paper: DS. Design of review protocol: DS JJ. Establish search strategies: DS JJ. Study selection: DS RW JM. Quality assessment of included studies: DS RW JJ. Advice on structure and content of paper: JM RW.

References

- Woolf AD, Erwin J, March L (2012) The need to address the burden of musculoskeletal conditions. Best Pract Res Clin Rheumatol 26: 183–224. Elsevier website. Available: http://linkinghub.elsevier.com/retrieve/pii/ S1521694212000368. Accessed 2012 July 16.
- McBeth J, Jones K (2007) Epidemiology of chronic musculoskeletal pain. Best Pract Res Clin Rheumatol 21: 403–425. NCBI website. Available: http://www. ncbi.nlm.nih.gov/pubmed/17602991. Accessed 2013 June 3.
- Kamaleri Y, Natvig B, Ihlebaek CM, Bruusgaard D (2008) Localized or widespread musculoskeletal pain: does it matter? Pain 138: 41–46. NCBI website. Available: http://www.ncbi.nlm.nih.gov/pubmed/18077092. Accessed 2012 Aug 20.
- Bergman S (2005) Psychosocial aspects of chronic widespread pain and fibromyalgia. Disabil Rehabil 27: 675–683. NCBI website. Available: http:// www.ncbi.nlm.nih.gov/pubmed/16012060. Accessed 2013 July 5.
- Penttinen J (1994) Back pain and risk of fatal ischaemic heart disease: 13 year follow up of Finnish farmers. BMJ 309: 1267–1268. BMJ website. Available: http://www.bmj.com/content/309/6964/1267.short. Accessed 2012 Aug 29.
- Heliövaara M, Mäkelä M, Aromaa A, Impivaara O, Knekt P, Reunanen A, (1995) Low back pain and subsequent cardiovascular mortality. Spine (Phila Pa 1976) 20: 2109–2111. PubMed website. Available: http://ukpmc.ac.uk/ abstract/MED/8588167. Accessed 2012 Aug 29.
- Kåreholt I, Brattberg G (1998) Pain and mortality risk among elderly persons in Sweden. Pain 77: 271–278. NCBI website. Available: http://www.ncbi.nlm.nih. gov/pubmed/9808352. Accessed 2014.
- Jordan K, Croft P (2010) Mortality and cancer in patients with new musculoskeletal episodes: a cohort study. Br J Gen Pract: 105–112. NCBI website. Available: http://www.ncbi.nlm.nih.gov/pmc/articles/PMC2828857/ . Accessed 2012 Aug 29.
- McBeth J, Symmons DP, Silman a J, Allison T, Webb R, et al. (2009) Musculoskeletal pain is associated with a long-term increased risk of cancer and cardiovascular-related mortality. Rheumatology (Oxford) 48: 74–77. PubMed website. Available: http://www.pubmedcentral.nih.gov/articlerender. fcgi?artid = 2639482&tool = pmcentrez&rendertype = abstract. Accessed 2012 Aug 29.
- Smith BH, Elliott AM, Hannaford PC (2003) Pain and subsequent mortality and cancer among women in the Royal College of General Practitioners Oral Contraception Study. Br J Gen Pract 53: 45–46. PubMed website. Available: http://www.pubmedcentral.nih.gov/articlerender.fcgi?artid = 1314492&tool = pmcentrez&rendertype = abstract. Accessed 2014 May.
- Merskey H, Boduk N (1994) Classification of Chronic Pain. Seatle: International Association for the Study of Pain, IASP Press. IASP website. http://www.iasppain.org/files/Content/ContentFolders/Publications2/FreeBooks/ Classification-of-Chronic-Pain.pdf. Accessed 2014 May.
- Breivik H, Collett B, Ventafridda V, Cohen R, Gallacher D (2006) Survey of chronic pain in Europe: prevalence, impact on daily life, and treatment. Eur J Pain 10: 287–333. NCBI website. Available: http://www.ncbi.nlm.nih.gov/ pubmed/16095934. Accessed 2012 July 15.
- Carnes D, Parsons S, Ashby D, Breen a, Foster NE, et al. (2007) Chronic musculoskeletal pain rarely presents in a single body site: results from a UK population study. Rheumatology (Oxford) 46: 1168–1170. NCBI website. Available: http://www.ncbi.nlm.nih.gov/pubmed/17488750. Accessed 2012 Aug 20.
- Croft P, Rigby AS, Boswell R, Schollum J, Silman A The prevalence of chronic widespread pain in the general population. J Rheumatol 20: 710–713. Refdoc website. Available: http://cat.inist.fr/?aModele = afficheN&cpsidt = 4695935. Accessed 16 April 2014.
- Hunt IM, Silman A J, Benjamin S, McBeth J, Macfarlane GJ (1999) The prevalence and associated features of chronic widespread pain in the community using the "Manchester" definition of chronic widespread pain. Rheumatology (Oxford) 38: 275–279. NCBI website. Available: http://www.ncbi.nlm.nih.gov/ pubmed/10325667. Accessed 2014 May.
- Systematic reviews: CRD's guidance for undertaking reviews in health care (2009). Centre for Reviews and Dissemination, University of York. University of York website. Available: http://www.york.ac.uk/inst/crd/pdf/Systematic_ Reviews.pdf. Accessed 2014 May.
- 17. OpenGrey website. Available: http://www.opengrey.eu/. Accessed 2014 May.
- Hayden J, Côté P, Bombardier C (2006) Evaluation of the quality of prognosis studies in systematic reviews. Ann Intern Med: 427–438. NCBI website. Available: http://www.ncbi.nlm.nih.gov/pubmed/16549855. Accessed 2014 May.
- Landis JR, Koch GG (1977) The measurement of observer agreement for categorical data. Biometrics 33: 159–174. NCBI website. Available: http:// www.ncbi.nlm.nih.gov/pubmed/843571. Accessed 2012 July 13.
- 20. Higgins JPT, Thompson SG, Decks JJ, Altman DG (2003) Measuring inconsistency in meta-analyses. BMJ 327: 557–560. PubMed website. Available: http://www.pubmedcentral.nih.gov/articlerender.fcgi?artid = 192859&tool = pmcentrez&rendertype = abstract. Accessed 2014 May.
- DerSimonian R, Laird N (1986) Meta-analysis in clinical trials. Control Clin Trials 7: 177–188. PubMed website. Available: http://www.ncbi.nlm.nih.gov/ pubmed/3802833. Accessed 2014 May.

- 22. Ryan R (2014) Heterogeneity and subgroup analyses in Cochrane Consumers and Communication Review Group reviews: Planning the analysis at protocol stage. Cochrane Consum Commun Rev Gr 2014. Cochrane website. Available: http://cccrg.cochrane.org. Accessed 11 April 2014.
- Dreyer L, Kendall S, Danneskiold-Samsøe B, Bartels EM, Bliddal H (2010) Mortality in a cohort of Danish patients with fibromyalgia: increased frequency of suicide. Arthritis Rheum 62: 3101–3108. NCBI website. Available: http:// www.ncbi.nlm.nih.gov/pubmed/20583101. Accessed 2012 Aug 2.
- Wolfe F, Hassett AL, Walitt B, Michaud K (2011) Mortality in fibromyalgia: a study of 8,186 patients over thirty-five years. Arthritis Care Res (Hoboken) 63: 94–101. NCBI website. Available: http://www.ncbi.nlm.nih.gov/pubmed/ 20662040. Accessed 2012 Aug 29.
- Sha MC, Callahan CM, Counsell SR, Westmoreland GR, Stump TE, et al. (2005) Physical symptoms as a predictor of health care use and mortality among older adults. Am J Med 118: 301–306. NCBI website. Available: http://www. ncbi.nlm.nih.gov/pubmed/15745729. Accessed 2012 Aug 17.
- Khang Y, Kim H (2010) Gender differences in self-rated health and mortality association: role of pain-inducing musculoskeletal disorders. J Women's Heal 19: 109–117. Mary Ann Liebert website. Available: http://online.liebertpub.com/ doi/abs/10.1089/jwh.2009.1413. Accessed 2012 Aug 29.
- 27. Elliott AM, Hannaford PC, Smith BH, Wyke S, Hunt K (2006) Symptom experience and subsequent mortality: results from the West of Scotland Twenty-07 study. BMC Health Serv Res 6: 158. PubMed website. Available: http:// www.pubmedcentral.nih.gov/articlerender.fcgi?artid = 1702541&tool = pmcentrez&rendertype = abstract. Accessed 2012 Aug 29.
- Ahmad R, Bath PA (2005) Identification of risk factors for 15-year mortality among community-dwelling older people using Cox regression and a genetic algorithm. J Gerontol A Biol Sci Med Sci 60: 1052–1058. NCBI website. Available: http://www.ncbi.nlm.nih.gov/pubmed/16127112. Accessed 2014 May.
- Maruta T, Malinchoc M, Offord KP, Colligan RC (1998) Status of patients with chronic pain 13 years after treatment in a pain management center. Pain 74: 199–204. NCBI website. Available: http://www.ncbi.nlm.nih.gov/pubmed/ 9520234. Accessed 2014 May.
- Dreyer L, Mellemkjaer L, Kendall S, Jensen B, Danneskiold-Samsøe B, et al. (2007) Increased cancer risk in patients referred to hospital with suspected fibromyalgia. J Rheumatol 34: 201–206. NCBI website. Available: http://www. ncbi.nlm.nih.gov/pubmed/17216687. Accessed 2014 May.
- 31. Vandenkerkhof EG, Macdonald HM, Jones GT, Power C, Macfarlane GJ (2011) Diet, lifestyle and chronic widespread pain: results from the 1958 British Birth Cohort Study. Pain Res Manag 16: 87–92. PubMed website. Available: http://www.pubmedcentral.nih.gov/articlerender.fcgi?artid = 3084409&tool = pmcentrez&rendertype = abstract. Accessed 2014 May.
- Andersson HI (2004) The course of non-malignant chronic pain: a 12-year follow-up of a cohort from the general population. Eur J Pain 8: 47–53. NCBI website. Available: http://www.ncbi.nlm.nih.gov/pubmed/14690674. Accessed 2012 Aug 29.
- 33. Mäkelä M, Heliövaara M (1991) Prevalence of primary fibromyalgia in the Finnish population. BMJ 303: 216–219. PubMed website. Available: http:// www.pubmedcentral.nih.gov/articlerender.fcgi?artid = 1670522&tool = pmcentrez&rendertype = abstract. Accessed 2014 May.
- 34. McBeth J, Silman ÄJ, Macfarlane GJ (2003) Association of widespread body pain with an increased risk of cancer and reduced cancer survival: a prospective, population-based study. Arthritis Rheum 48: 1686–1692. NCBI website. Available: http://www.ncbi.nlm.nih.gov/pubmed/12794837. Accessed 2012 Aug 29.
- 35. Nitter AK, Forseth KØ (2013) Mortality rate and causes of death in women with self-reported musculoskeletal pain: Results from a 17-year follow-up study. Scand J Pain 4: 86–92. Elsevier website. Available: http://linkinghub.elsevier. com/retrieve/pii/S1877886012002443. Accessed 8 May 2013. Accessed 2014 May.
- Torrance N, Elliott A, Lee AJ, Smith BH, (2010) Severe chronic pain is associated with increased 10 year mortality. A cohort record linkage study. Eur J Pain 14: 380–386. Wiley online website. Available: http://onlinelibrary.wiley. com/doi/10.1016/j.ejpain.2009.07.006/full. Accessed 2012 Aug 29.
- Andersson HI (2009) Increased mortality among individuals with chronic widespread pain relates to lifestyle factors: a prospective population-based study. Disabil Rehabil 31: 1980–1987. NCBI website. Available: http://www.ncbi. nlm.nih.gov/pubmed/19874076. Accessed 2012 Aug 20.
- Macfarlane GJ, McBeth J, Silman AJ (2001) Widespread body pain and mortality: prospective population based study. BMJ 323: 1–5. BMJ website. http://www.bmj.com/content/323/7314/662. Accessed 2014 May.
- Sjøgren P, Grønbæk M, Peuckmann V & Ekholm O (2010) A population-based cohort study on chronic pain: the role of opioids. Clin J pain 26: 763–769. Lippincott Williams & Wilkins website. Available: http://journals.lww.com/ clinicalpain/Abstract/2010/11000/A_Population_based_Cohort_Study_on_ Chronic_Pain_5.aspx. Accessed 2014 March 29.
- Macfarlane GJ, Jones GT, Knekt P, Aromaa A, McBeth J, et al. (2007) Is the report of widespread body pain associated with long-term increased mortality? Data from the Mini-Finland Health Survey. Rheumatology (Oxford) 46: 805–

807. NCBI website. Available: http://www.ncbi.nlm.nih.gov/pubmed/ 17189245. Accessed 2012 Aug 29.

- 41. Wolfe F, Smythe H, Yunus M, Bennett R, Bombardier C, et al. (1990) The American College of Rheumatology 1990 criteria for the classification of fibromyalgia. Arthritis Rheum 33: 160–172. Wiley online website. Available: http://onlinelibrary.wiley.com/doi/10.1002/art.1780330203/abstract. Accessed 2012 Aug 20.
- 42. Wolfe F, Clauw DJ, Fitzcharles M-A, Goldenberg DL, Katz RS, et al. (2010) The American College of Rheumatology preliminary diagnostic criteria for fibromyalgia and measurement of symptom severity. Arthritis Care Res (Hoboken) 62: 600–610. NCBI website. Available: http://www.ncbi.nlm.nih. gov/pubmed/20461783. Accessed 2012 July 12.
- 43. Wolfe F, Clauw DJ, Fitzcharles M-A, Goldenberg DL, Häuser W, et al. (2011) Fibromyalgia criteria and severity scales for clinical and epidemiological studies: a modification of the ACR Preliminary Diagnostic Criteria for Fibromyalgia. J Rheumatol 38: 1113–1122. NCBI website. Available: http://www.ncbi.nlm.nih. gov/pubmed/21285161. Accessed 2013 July 24.
- 44. Tang NKY, Crane C (2006) Suicidality in chronic pain: a review of the prevalence, risk factors and psychological links. Psychol Med 36: 575–586. NCBI website. Available: http://www.ncbi.nlm.nih.gov/pubmed/16420727. Accessed 2012 Aug 2.
- Hochberg MC (2008) Mortality in osteoarthritis. Clin Exp Rheumatol 26: S120–
 NCBI website. Available: http://www.ncbi.nlm.nih.gov/pubmed/19026154. Accessed 2014 May.
- 46. Jordan KP, Hayward RA, Blagojevic-Bucknall M, Croft P (2013) Incidence of prostate, breast, lung and colorectal cancer following new consultation for musculoskeletal pain: a cohort study among UK primary care patients. Int J Cancer 133: 713–720. PubMed website. Available: http://www.pubmedcentral. nih.gov/articlerender.fcgi?artid = 3708122&tool = pmcentrez&rendertype = abstract. Accessed 2013 Sept 2.
- 47. Warburton DER, Nicol CW, Bredin SSD (2006) Health benefits of physical activity: the evidence. CMAJ 174: 801–809. PubMed website. Available: http:// www.pubmedcentral.nih.gov/articlerender.fcgi?artid = 1402378&tool = pmcentrez&rendertype = abstract. Accessed 2014 May.
- Alter DA, Naylor CD, Austin P, Tu J V (1999) Effects of socioeconomic status on access to invasive cardiac procedures and on mortality after acute myocardial infarction. N Engl J Med 341: 1359–1367. NCBI website. Available: http:// www.ncbi.nlm.nih.gov/pubmed/10536129. Accessed 2014 May.
- Greenland S, Pearl J, Robins JM (1999) Causal diagrams for epidemiologic research. Epidemiology 10: 37–48. NCBI website. Available: http://www.ncbi. nlm.nih.gov/pubmed/9888278. Accessed 2014 May.
- Ray L, Lipton RB, Zimmerman ME, Katz MJ, Derby CA (2011) Mechanisms of association between obesity and chronic pain in the elderly. Pain 152: 53–59. PubMed website. Available: http://www.pubmedcentral.nih.gov/articlerender. fcgi?artid = 3004990&tool = pmcentrez&rendertype = abstract. Accessed 2012 Sept 1.
- Ditre JW, Brandon TH (2008) Pain as a motivator of smoking: effects of pain induction on smoking urge and behavior. J Abnorm Psychol 117: 467–472.

NCBI website. Available: http://www.ncbi.nlm.nih.gov/pubmed/18489224. Accessed 2012 Aug 20.

- Fagerström K (2002) The epidemiology of smoking: health consequences and benefits of cessation. Drugs 62 Suppl 2: 1–9. NCBI website. Available: http:// www.ncbi.nlm.nih.gov/pubmed/12109931. Accessed 2014 May.
- Monninkhof EM, Elias SG, Vlems F a, van der Tweel I, Schuit AJ, et al. (2007) Physical activity and breast cancer: a systematic review. Epidemiology 18: 137– 157. NCBI website. Available: http://www.ncbi.nlm.nih.gov/pubmed/ 17130685. Accessed 2012 July 16.
- Liu Y, Hu F, Li D, Wang F, Zhu L, et al. (2011) Does physical activity reduce the risk of prostate cancer? A systematic review and meta-analysis. Eur Urol 60: 1029–1044. NCBI website. Available: http://www.ncbi.nlm.nih.gov/pubmed/ 21802197. Accessed 2012 Sept 1.
- Bair M, Robinson R, Katon W, Kroenke K (2003) Depression and pain comorbidity: a literature review. Arch Intern Med 163: 2433–2445. NCBI website. Available: http://www.ncbi.nlm.nih.gov/pubmed/14609780. Accessed 2012 Aug 29.
- Mykletun A, Bjerkeset O, Øverland S, Prince M, Dewey M, et al. (2009) Levels of anxiety and depression as predictors of mortality: the HUNT study. Br J Psychiatry 195: 118–125. NCBI website. Available: http://www.ncbi.nlm.nih. gov/pubmed/19648541. Accessed 2012 Aug 6.
- House JS (2001) Social isolation kills, but how and why? Psychosom Med 63: 273–274. NCBI website. Available: http://www.ncbi.nlm.nih.gov/pubmed/ 11292275. Accessed 2014 May.
- Moulin DE, Clark AJ, Speechey M, Morley-Forster PK (2002) Chronic pain in Canada-prevalence, treatment, impact and the role of opioid analgesia. Pain Res Manag 7: 179–184. NCBI website. Available: http://www.ncbi.nlm.nih. gov/pubmed/12518174. Accessed 2014 May.
- Fishbain D, Cole B, Cutler R et al. (2003) Is Pain Fatiguing? A Structured Evidence Based Review. Pain 4: 51–62. Wiley online website. Available: http:// onlinelibrary.wiley.com/doi/10.1046/j.1526-4637.2003.03008.x/full. Accessed 2012 Aug 29.
- Hardy S, Studenski S (2008) Fatigue predicts mortality in older adults. J Am Geriatr Soc 56: 1910–1914. Wiley online website. Available: http:// onlinelibrary.wiley.com/doi/10.1111/j.1532-5415.2008.01957.x/full. Accessed 2012 Aug 29.
- Huedo-Medina TB, Sánchez-Meca J, Marín-Martínez F, Botella J (2006) Assessing heterogeneity in meta-analysis: Q statistic or I2 index? Psychol Methods 11: 193–206. NCBI website. Available: http://www.ncbi.nlm.nih.gov/ pubmed/16784338. Accessed 2013 March 11.
- Dickersin K (2002) Systematic reviews in epidemiology: why are we so far behind? Int J Epidemiol 31: 6–12. NCBI website. Available: http://www.ncbi. nlm.nih.gov/pubmed/11914282. Accessed 2014 May.
- Egger M, Smith G, Altman DG (2001) Systematic Reviews in Healthcare: Metaanalysis in context. Second edi. London: BMJ Publishing Group.
- Crombie IK (2001) Widespread body pain and mortality: Prospective population based study. Commentary: An interesting finding, but what does it mean? BMJ 323: 662. BMJ website. Available: http://dx.doi.org/10.1136/bmj.323.7314. 662. Accessed 2014 May.