OPEN ACCESS **NUTRIENTS** ISSN 2072-6643 www.mdpi.com/journal/nutrients

Review

Oral Zinc Supplementation for the Treatment of Acute Diarrhea in Children: A Systematic Review and Meta-Analysis

Laura M. Lamberti¹, Christa L. Fischer Walker^{1,*}, Kit Y. Chan^{2,3}, Wei-Yan Jian² and Robert E. Black¹

- ¹ Department of International Health, Johns Hopkins Bloomberg School of Public Health, 615 N. Wolfe St, Baltimore, MD 21205, USA; E-Mails: llambert@jhsph.edu (L.M.L.); rblack@jhsph.edu (R.E.B.)
- ² Department of Health Policy and Management, School of Public Health, Peking University Health Science Centre, 38 Xueyuan Rd. in Haidian District, Beijing 10083, China; E-Mails: k.chan@ed.ac.uk (K.Y.C.); jianweiyan@bjmu.edu.cn (W.-Y.J.)
- ³ Centre for Population Health Sciences, University of Edinburgh Medical School, Teviot Place, Edinburgh, Scotland EH8 9AG, UK
- * Author to whom correspondence should be addressed; E-Mail: cfischer@jhsph.edu; Tel.: +1-410-502-3478; Fax: +1-410-955-7159.

Received: 4 September 2013; in revised form: 9 October 2013 / Accepted: 4 November 2013 / Published: 21 November 2013

Abstract: Evidence supporting the impact of therapeutic zinc supplementation on the duration and severity of diarrhea among children under five is largely derived from studies conducted in South Asia. China experiences a substantial portion of the global burden of diarrhea, but the impact of zinc treatment among children under five has not been well documented by previously published systematic reviews on the topic. We therefore conducted a systematic literature review, which included an exhaustive search of the Chinese literature, in an effort to update previously published estimates of the effect of therapeutic zinc. We conducted systematic literature searches in various databases, including the China National Knowledge Infrastructure (CNKI), and abstracted relevant data from studies meeting our inclusion and exclusion criteria. We used STATA 12.0 to pool select outcomes and to generate estimates of percentage difference and relative risk comparing outcomes between zinc and control groups. We identified 89 Chinese and 15 non-Chinese studies for the review, including studies in 10 countries from all WHO geographic regions, and analyzed a total of 18,822 diarrhea cases (9469 zinc and 9353 control). None of the included Chinese studies had previously been included in

published pooled effect estimates. Chinese and non-Chinese studies reported the effect of therapeutic zinc supplementation on decreased episode duration, stool output, stool frequency, hospitalization duration and proportion of episodes lasting beyond three and seven days. Pooling Chinese and non-Chinese studies yielded an overall 26% (95% CI: 20%-32%) reduction in the estimated relative risk of diarrhea lasting beyond three days among zinc-treated children. Studies conducted in and outside China report reductions in morbidity as a result of oral therapeutic zinc supplementation for acute diarrhea among children under five years of age. The WHO recommendation for zinc treatment of diarrhea episodes should be supported in all low- and middle-income countries.

Keywords: zinc; children; global health; China

1. Introduction

In response to mounting evidence supporting the efficacy and effectiveness of therapeutic zinc supplementation for diarrhea among children under five years of age, the World Health Organization (WHO) and the United Nation's Children Fund (UNICEF) issued a global recommendation in 2004, which advised zinc supplementation in addition to oral rehydration solution (ORS) for the treatment of all diarrhea episodes among children <5 years of age [1,2]. Systematic reviews have quantified the association between therapeutic zinc supplementation and a reduction in the duration and severity of childhood diarrhea episodes in low- and middle-income countries (LMICs) [1,3,4]. Many of the studies contributing to this body of evidence were conducted in South Asia [5–7], but literature stemming from East Asia has not been included in past reviews. In 2011, Zhang published a systematic review which identified 11 Chinese studies assessing zinc treatment for diarrhea and signified the need to update previous meta-analyses with literature published in languages other than English [8].

We sought to conduct an extensive search for studies of oral therapeutic zinc supplementation published in Chinese and any other language. We also aimed to combine evidence across regions in order to generate global estimates of the effect of oral therapeutic zinc supplementation on selected morbidity and mortality outcomes among children under five years of age.

2. Methods

We conducted a systematic literature search for studies published in any language between 1980 and November 2012 using the MeSH search terms "zinc" and "diarrhea" limited to "humans" in the following databases: Biosis, Cumulative Index to Nursing and Allied Health (CINAHL), Cochrane Central Register of Controlled Trials (CENTRAL), Embase, the WHO International Clinical Trials Registry Platform (ICTRP), Global Health, Latin American and Caribbean Health Sciences Literature (LILACS), PubMed, Scopus, Web of Science, IndMed, Egyptian Universities Library Consortium, Index Medicus for the Eastern Mediterranean Region (IMEMR), China National Knowledge Infrastructure (CNKI), WanFang, and Chinese BioMedical (CBM) database. Titles and abstracts were reviewed by two independent reviewers, and complete manuscripts were obtained for further review of pertinent studies. Discrepancies were resolved in consultation with a third reviewer. We restricted inclusion to individually randomized controlled trials (RCTs) of children under five years of age with acute diarrhea, including dysentery, where diarrhea was defined as the passage of at least three loose or watery stools in a 24-h period. We excluded cluster RCTs, studies that exclusively enrolled a particular subgroup of children (e.g., HIV-infected children; preterm infants), and studies of persistent diarrhea. We included RCTs assessing oral zinc supplementation of any zinc salt in comparison to a control group receiving placebo supplement. For studies conducted in China, where placebo supplements may not have been readily available, we included trials in which cases received the same supportive therapy regardless of zinc allocation. For all studies, administration of minerals (excluding iron), vitamins, and supporting therapy beyond zinc were only considered acceptable if these were received by both the intervention and control groups. Studies that used supplements that included iron, zinc-fortified foods were excluded.

Included studies were reviewed for the following outcomes: diarrhea duration; the proportion of diarrhea episodes lasting >3 and >7 days; duration of hospitalization; duration of fever; duration of vomiting; proportion of cases vomiting; stool frequency (number per day); stool output (mL); and death from diarrhea or any cause. Two independent reviewers entered data into structured tables, and discrepancies were resolved in consultation with a third reviewer.

We conducted independent analyses for studies assessing diarrhea due to unspecified causes and those assessing specific pathogens (e.g., rotavirus) that were laboratory confirmed prior to enrollment. All data analyses were conducted in STATA 12.0 [9]. We fit Poisson and logistic regression models to continuous and binary outcomes, respectively, weighting all outcomes by sample size. These models generated pooled estimates and 95% confidence intervals lower bound by zero for all outcomes and upper bound by one for proportions.

For continuous outcomes, we calculated the overall percentage difference between the pooled estimates for the zinc and control groups. For binary outcomes, we calculated estimates of relative risk (RR) with placebo as the reference group and conducted random effects meta-analyses to combine RRs across studies [9].

We conducted hypothesis testing to assess the equivalence of pooled outcomes and of effect estimates by placebo and non-placebo controlled trials. To compare effect estimates, we tested the difference of mean percentage differences for continuous outcomes and the ratio of relative risks (RRR) for binary outcomes [10]. We subsequently pooled placebo and non-placebo controlled trials for outcomes with no statistically significant difference in effect size.

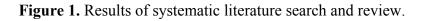
We assessed the association between the dose of oral zinc supplement and diarrhea duration by regressing the mean percentage difference in diarrhea duration comparing the zinc and control groups onto a categorical variable which indicated whether zinc dose was lower than, equal to, or greater than the WHO recommendation.

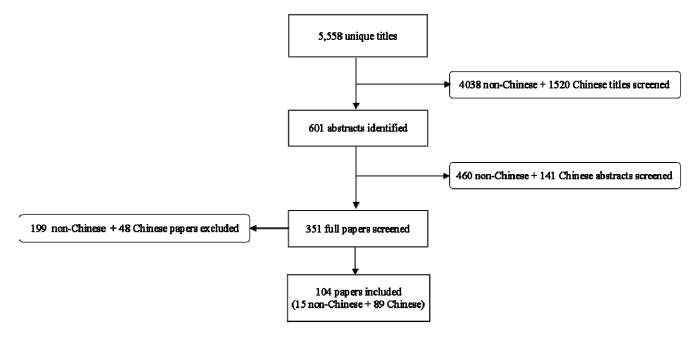
During the course of our analyses, we identified a zinc product called Licorzinc that appeared to be unique to China. To determine whether outcomes for Chinese studies were generalizable comparing Licorzinc to other better established zinc products, we conducted hypothesis testing to assess the equivalence of the mean percentage difference in episode duration between zinc and placebo. We also calculated the RRR to compare the RR of episodes lasting >3 days between studies using Licorzinc and other zinc products.

We plotted funnel plots to assess our primary outcomes for publication bias. We also employed the Child Health Epidemiology Reference Group (CHERG) grading system to assess the quality of evidence for each outcome on a four-point scale ("high", "moderate", "low", "very low") [11].

3. Results

The systematic literature search of the non-Chinese databases uncovered 4038 titles, and 15 were included after subsequent review of abstracts and full manuscripts for inclusion and exclusion criteria (Figure 1) [5–7,12–23]. Of the included studies, 13 were conducted in a hospital setting and two assessed episodes occurring in the community. Included studies were conducted in sites located within 10 countries: India (n = 6); Bangladesh (n = 5); Nepal (n = 1); Turkey (n = 1); Brazil (n = 1); Pakistan (n = 1); Ethiopia (n = 1); Yemen (n = 1); and Poland (n = 1). These studies enrolled a total of 3271 zinc-allocated and 3314 placebo-allocated diarrhea cases. The systematic literature search for Chinese studies resulted in 1520 titles, of which 89 were included (Figure 1) [24–112]. All included studies were conducted in a hospital setting, and 33 studies focused on diarrhea attributable to laboratory confirmed rotavirus. None of the included studies identified through the Chinese database were placebo-controlled; for Chinese studies, zinc and control groups received a range of supportive treatments, including fluid infusion, probiotics and antivirals. The total enrolment of included Chinese studies was 6198 zinc group and 6039 control group diarrhea cases. Table 1 describes the trial setting, sample size, and zinc intervention for all included studies.





Nutrients **2013**, 5

Table 1. Characteristics of included studies.

A 4h	Veen		Tatal	Specific	A an Carrent	Samp	ole Size		Tablet		Length of
Author	Year	Country	Trial	Causative	Age Group	Zinc	Control	Zinc Salt	or	Daily Zinc Dose	Supplementation
[Reference]	Published		Setting	Organisms	(months)	Group	Group		Syrup		(days)
Al Sonboli [17]	2003	Brazil	Hospital	Unknown	3–60	37	37	Not Listed	Tablet	3–5 mos: 22.5 mg 6–60 mos: 45 mg	5
Bahl [7]	2002	India	Community	Unknown	6–35	404	401	Zinc Gluconate	Syrup	6–11 mos: 15 mg 12–35 mos: 30 mg	14
Brooks [16]	2005	Bangladesh	Hospital	Unknown	1–6	91	93	Zinc Acetate	Syrup	20 mg	Duration of episode
Brooks [16]	2005	Bangladesh	Hospital	Unknown	1–6	91	93	Zinc Acetate	Syrup	5 mg	Duration of episode
Dutta [23]	2011	India	Hospital	Unknown	6–24	44	41	Not Listed	Syrup	40 mg	14
Elnemr [21]	2007	Yemen	Hospital	Unknown	3–24	88	92	Zinc Acetate	Syrup	20 mg	14
Faruque [12]	1999	Bangladesh	Hospital	Unknown	6–24	343	341	Zinc Acetate	Syrup	14.2 mg	15
Fischer Walker [19]	2006	Pakistan	Hospital	Unknown	1-5	281	279	Zinc Sulfate	Tablet	10 mg	14
Fischer Walker [19]	2006	India	Hospital	Unknown	1-5	186	187	Zinc Sulfate	Tablet	10 mg	14
Fischer Walker [19]	2006	Ethiopia	Hospital	Unknown	1-5	87	90	Zinc Sulfate	Tablet	10 mg	14
Larson [18]	2005	Bangladesh	Hospital	Unknown	3–59	267	266	Zinc Sulfate	Tablet	20 mg	10
Patel [20]	2009	India	Hospital	Unknown	6–59	264	271	Zinc Sulfate	Syrup	20 mg	14
Patro [22]	2010	Poland	Hospital	Unknown	3–48	81	79	Zinc Sulfate	Syrup	3–5 mos: 10 mg 6–48 mos: 20 mg	10
Polat [15]	2003	Turkey	Hospital	Unknown	2–29	52	54	Zinc Sulfate	Syrup	20 mg	10
Roy [13]	1999	Bangladesh	Hospital	Unknown	3–24	32	35	Zinc Acetate	Syrup	20 mg	14
Sachdev [5]	1988	India	Hospital	Unknown	6–18	25	25	Zinc Sulfate	Tablet	40 mg	Not Listed
Sazawal [6]	1995	India	Hospital	Unknown	6–35	456	481	Zinc Gluconate	Syrup	20 mg	Not Listed
Strand [14]	2002	Nepal	Community	Unknown	6–35	442	449	Not Listed	Syrup	6–11 mos: 15 mg 12–35 mos: 30 mg	From enrolment until 7 days after episode subsided

 Table 1. Cont.

						• •• •••					
Zhao [24]	2011	China	Hospital	Unknown	4–36	40	40	Licorzinc	Tablet	4–5 mos: 10.8 mg 6–12 mos: 14.4 mg	Not Listed
			-							13–36 mos: 21.6 mg	
Zhang [25]	2009	China	Hospital	Rotavirus	6–24	60	60	Zinc Gluconate	Not Listed	20 mg	Duration of episode
Lin [26]	2010	China	Hospital	Rotavirus	1.5–36	58	58	Zinc Gluconate	Syrup	1.5–5 mos: 10 mg 6–36 mos: 20 mg	Duration of episode
Zhou [27]	2010	China	Hospital	Rotavirus	6–24	42	40	Zinc Gluconate	Not Listed	20 mg	14
Yang [28]	2011	China	Hospital	Unknown	3–36	42	40	Zinc Gluconate	Tablet	3–5 mos: 10 mg 6–36 mos: 20 mg	10–14
Liu [29]	2010	China	Hospital	Unknown	5-18	40	40	Zinc Gluconate	Not Listed	5 mos: 10 mg 6–18 mos: 20 mg	10–14
Chen [30]	2006	China	Hospital	Rotavirus	0–24	30	30	Zinc gluconate	Not Listed	10 mg	Not Listed
Liu [31]	2011	China	Hospital	Unknown	6.8–22	90	90	Zinc Gluconate	Tablet	20 mg	Not Listed
Liu [32]	2009	China	Hospital	Unknown	6–36	112	108	Zinc Gluconate	Tablet	20 mg	10
Fu [33]	2010	China	Hospital	Rotavirus	2–24	98	102	Zinc Gluconate	Syrup	5 mg	Not Listed
Zhou [34]	2008	China	Hospital	Unknown	2–48	40	40	Licorzinc	Not Listed	2–5 mos: 7.5 mg 6–12 mos: 11.25 mg 13–48 mos: 18.75 mg	10–14
Chen [35]	2008	China	Hospital	Rotavirus	4-48	60	60	Licorzinc	Not Listed	4–5 mos: 7.2 mg 6–48 mos: 10.8 mg	Not Listed

 Table 1. Cont.

Guan [36]	2012	China	Hospital	Rotavirus	1.5-45.6	45	45	Licorzine	Not Listed	1.5–5 mos: 7.5 mg 6–11 mos: 11.25 mg 12–45.6 mos:	10–14
									Listed	18.75 mg	
Wu [37]	2010	China	Hospital	Rotavirus	4–13	46	46	Licorzinc	Not	4–5 mos: 10 mg	Not Listed
wu [37]	2010	China	поѕрна	Kotavirus	4-15	40	40	Licoizine	Listed	6–13 mos: 20 mg	Not Listed
Zhou [38]	2010	China	Hospital	Unknown	6–24	65	60	Licorzinc	Tablet	20 mg	Not Listed
Luo [39]	2009	China	Hospital	rotavirus	6–36	55	50	Licorzinc	Tablet	18.75 mg	Not Listed
Zhang [40]	2010	China	Hognital	Unknown	5–48	50	50	Licorzinc	Not	Not Listed *	Not Listed
Zhang [40]	2010	China	Hospital	UIIKIIOWII	3-48	30	30	Licoizine	Listed	Not Listed	Not Listed
Ju [41]	2007	China	Hospital	Unknown	6–36	40	38	Licorzinc	Tablet	6-12 mos: 11-25 mg	Not Listed
Ju [41]	2007	China	nospitai	Ulikilowii	0-30	40	38	Licoizine	Tablet	13-36 mos: 15 mg	Not Listed
Wang [42]	2012	China	Hospital	Unknown	6–36	30	30	Licorzinc	Tablet	Not Listed *	3
										3-11 mos: 20 mg	
Hong [43]	2009	China	Hospital	Rotavirus	3–60	140	120	Zinc Sulfate	Syrup	12-36 mos: 30 mg	Not Listed
										37–60 mos: 40 mg	
Lin [44]	1994	China	Hospital	Unknown	0.5-24	46	58	Zinc Sulfate	Syrup	10–14 mg/kg *	Not Listed
Von [45]	2011	China	Heavital	Untraction	5-36	70	50	Zinc Sulfate	Comm	5 mos: 50 mg	Not Listed
Yan [45]	2011	China	Hospital	Unknown	5-50	70	30	Zilic Sullate	Syrup	6-36 mos: 100 mg	Not Listed
He [46]	1997	China	Hospital	Unknown	6–36	52	58	Zinc Gluconate	Not	20 mg	Not Listed
ne [40]	1997	China	nospitai	Ulikilowii	0-30	52	58	Zine Oluconate	Listed	20 mg	Not Listed
Wei [47]	2011	China	Hospital	Unknown	3–36	44	42	Zinc Gluconate	Syrup	3–5 mos: 10 mg	10–14
	2011	China	Hospitai	Olikilowii	5 50		72	Zine Gluconate	Syrup	6-36 mos: 20 mg	10 14
Yang [48]	2012	China	Hospital	Unknown	0-36	80	80	Zinc Gluconate	Tablet	0–5 mos: 10 mg	10
1 mig [10]	2012	Chillia	nospitui	Chikhowh	0.50	00	00	2me Graconate	ruoret	6-36 mos: 20 mg	10

 Table 1. Cont.

Pu [49]	2010	China	Hospital	Rotavirus	0–24	38	34	Zinc Gluconate	Not	0–5 mos: 10 mg	Not Listed
Iu[I)]	2010	China	Hospitai	Rotuvirus	0 21	50	51	Zine Gluconuce	Listed	6–24 mos: 20 mg	Not Elsted
Zhang [50]	2011	China	Hospital	Rotavirus	3–36	53	53	Zinc Gluconate	Not	3–5 mos: 10 mg	10
Zhung [50]	2011	China	nospitui	100001105	5 50	55	55	Zine Gluconute	Listed	6–36 mos: 20 mg	10
Sun [51]	2008	China	Hospital	Unknown	1.5-36	45	45	Zinc Gluconate	Syrup	1.5–5 mos: 10 mg	Not Listed
5411 [01]	2000	China	1100p1001	e innie (inn	1.0 00				Sjrup	6–36 mos: 20 mg	
Zhang [52]	2011	China	Hospital	Unknown	3–36	90	90	Zinc Gluconate	Syrup	3–5 mos: 10 mg	Not Listed
			1100p1001	e innie (inn					Sjrup	6–36 mos: 20 mg	
Lin [53]	2010	China	Hospital	Rotavirus	6–54	28	20	Zinc Gluconate	Tablet	6–54 mos: 20 mg	14
Liu [54]	2009	China	Hospital	Unknown	3–36	95	91	Zinc Gluconate	Not	3–5 mos: 10 mg	10–14
214 [0 1]		C	1100p1001	e innie (inn	5 50	20			Listed	6–36 mos: 20 mg	10 11
Qiao [55]	2011	China	Hospital	Unknown	6–36	73	72	Zinc Gluconate	Tablet	6–36 mos: 20 mg	14
Zhang [56]	2007	China	Hospital	Unknown	0–24	85	90	Zinc Gluconate	Not	0–5 mos: 10 mg	10
8[00]									Listed	6–24 mos: 20 mg	
Zhao [57]	2012	China	Hospital	Unknown	0–24	70	70	Zinc Gluconate	Syrup	0–5 mos: 10 mg	10–14
2.1.00 [0 /]		C	1100p1001	e innie (inn	• = ·	, 0	70		Sjrup	6–24 mos: 20 mg	10 11
Cai [58]	2011	China	Hospital	Unknown	0–24	88	84	Zinc Gluconate	Not	0–5 mos: 10 mg	14
0[00]	-011	C	1100p1001	e innie (inn	• = ·	00	0.		Listed	6–24 mos: 20 mg	
Zhang [59]	2012	China	Hospital	Rotavirus	6–17	120	120	Zinc Gluconate	Tablet	20 mg	10–14
Qiao [60]	2012	China	Hospital	Unknown	0–24	85	85	Zinc Gluconate	Not	0–5 mos: 10 mg	10
Z.mo [00]		China	1100p1001	e innie (inn	• = ·	00	00		Listed	6–24 mos: 20 mg	10
Zhong [61]	2012	China	Hospital	Rotavirus	3–48	50	50	Zinc Gluconate	Tablet	3-5 mos: 10 mg	10
g[01]		China	1100p1001	1101011100	5 10	00	00		140100	6–48 mos: 20 mg	10
Wang [62]	2011	China	Hospital	Rotavirus	0–24	60	60	Zinc Gluconate	Not	0–5 mos: 10 mg	10
() ung [0_]	-011	China	1100p1001	1101011100	• = ·	00	00		Listed	6–24 mos: 20 mg	10
Yang [63]	2008	China	Hospital	Rotavirus	0–36	164	168	Zinc Gluconate	Not	0–5 mos: 10 mg	10
	2000	Chillia	nospiun	1.com/11/ub	0.00	101	100	2e Shubbhulb	Listed	6–36 mos: 20 mg	10

 Table 1. Cont.

Zhao [64]	2012	China	Hospital	Rotavirus	6–36	60	60	Zinc Gluconate	Syrup	35 mg	10
Ma [65]	2012	China	Hospital	Rotavirus	4–42	41	41	Zinc Gluconate	Not Listed	20 mg	Not Listed
Char [(()	2012	China	II. mital	Datasima	0.26	02	93	Zinc Gluconate	Not	0–5 mos: 10 mg	10
Chen [66]	2012	China	Hospital	Rotavirus	0–36	93	93	Zinc Gluconale	Listed	6–36 mos: 20 mg	10
Hu [67]	2009	China	Hospital	Rotavirus	4–36	60	60	Zinc Gluconate	Tablet	4–5 mos: 10 mg	10
110 [07]	2007	China	Hospitai	Rotavirus	4 50	00	00	Zine Gluconate	Tublet	6-36 mos: 20 mg	10
Yuan [68]	2011	China	Hospital	Unknown	1–36	100	100	Zinc Gluconate	Tablet	1-12 mos: 70 mg	14
[]										13-36 mos: 140 mg	
Tan [69]	2011	China	Hospital	Unknown	3-36	50	35	Zinc Gluconate	Tablet	3–5 mos: 10 mg	10–14
			1							6–36 mos: 20 mg	
Liu [70]	2010	China	Hospital	Unknown	0–36	89	77	Zinc Gluconate	Syrup	0–5 mos: 10 mg	10
			-							6–36 mos: 20 mg	
Hu [71]	2011	China	Hospital	Unknown	3–60	108	100	Zinc Gluconate	Tablet	3–5 mos: 10 mg	14
										6–60 mos: 20 mg	
Li [72]	2008	China	Hospital	Unknown	6–36	40	38	Zinc Gluconate	Tablet	6–12 mos: 7.5 mg 13–36 mos: 15 mg	3
									Not	3–5 mos: 10 mg	
Gao [73]	2012	China	Hospital	Unknown	3–36	74	74	Zinc Gluconate	Listed	6–36 mos: 20 mg	14
Wu [74]	2011	China	Hospital	Unknown	3–60	20	20	Zinc Sulfate	Syrup	10 mg	10
									Not	C C	
Wu [74]	2011	China	Hospital	Unknown	3–60	20	20	Zinc Sulfate	Listed	10 mg	10
Liu [75]	2011	China	Hospital	Unknown	3–60	54	53	Zinc Gluconate	Tablet	3–5 mos: 10 mg 6–60 mos: 20 mg	3–5

 Table 1. Cont.

					1 401						
Chen [76]	2010	China	Hospital	Unknown	5–36	42	20	Zinc Gluconate	Not Listed	5 mos: 10 mg 6–36 mos: 20 mg	10–14
Ma [77]	2012	China	Hospital	Unknown	2–36	63	63	Zinc Gluconate	Not Listed	2–5 mos: 70 mg 6–36 mos: 140 mg	10–14
Lu [78]	2012	China	Hospital	Unknown	6–18	120	140	Zinc Gluconate	Not Listed	140 mg	10–14
Ma [79]	2012	China	Hospital	Unknown	6–36	58	52	Zinc Gluconate	Syrup	6-36 mos: 20 mg	10
Ao [80]	2012	China	Hospital	Rotavirus	0–24	87	80	Zinc Gluconate	Syrup	0–5 mos: 10 mg 6–24 mos: 20 mg	Not Listed
Gu [81]	2011	China	Hospital	Unknown	3–60	56	60	Zinc Gluconate	Syrup	3–5 mos: 10 mg 6–60 mos: 20 mg	10
Wen [82]	2006	China	Hospital	Unknown	0–24	30	29	Zinc Gluconate	Not Listed	20 mg	10–14
Wang [83]	2011	China	Hospital	Unknown	3–36	60	60	Licorzinc	Not Listed	10–20 mg *	Duration of episod
Liu [84]	2012	China	Hospital	Rotavirus	8–30	90	90	Licorzinc	Not Listed	8–30 mos: 20 mg	Not Listed
Liu [85]	2012	China	Hospital	Unknown	3–60	100	100	Licorzinc	Tablet	3–5 mos: 10 mg 6–60 mos: 20 mg	Not Listed
Tong [86]	2011	China	Hospital	Unknown	2–36	98	98	Licorzinc	Not Listed	2–5 mos: 10 mg 6–36 mos: 20 mg	Not Listed
Qiu [87]	2010	China	Hospital	Rotavirus	1–24	53	52	Licorzinc	Tablet	1–5 mos: 10 mg 6–24 mos: 20 mg	14
Kong [88]	2011	China	Hospital	Unknown	3–30	35	35	Zinc Gluconate	Tablet	3–5 mos: 10 mg 6–11 mos: 15 mg 12–30 mos: 20 mg	14
He [89]	2007	China	Hospital	Rotavirus	5–22	60	63	Zinc Gluconate	Not Listed	20 mg	Not Listed

Table 1. Cont.

Kang [90]	2010	China	Hospital	Rotavirus	6–36	92	80	Zinc Gluconate	Tablet	20 mg	14
Su [91]	2012	China	Hospital	Rotavirus	6–36	97	97	Zinc Gluconate	Not Listed	20 mg	Not Listed
Huang [92]	2010	China	Hospital	Rotavirus	2–36	100	100	Not Listed	Tablet	2–5 mos: 10 mg 6–36 mos: 20 mg	Not Listed
Zhang [93]	2006	China	Hospital	Unknown	0–36	83	63	Licorzinc	Syrup	0–5 mos: 10 mg 6–36 mos: 20 mg	10–14
Wang [94]	2012	China	Hospital	Unknown	4-30	60	60	Zinc Gluconate	Syrup	10 mg	Not Listed
Lin [95]	2008	China	Hospital	Unknown	0.5–34	60	60	Zinc Gluconate	Tablet	0.5–5 mos: 140 mg 6–34 mos: 280 mg	10–14
Yan [96]	2011	China	Hospital	Unknown	6–60	57	57	Zinc Gluconate	Tablet	20 mg	10
Yu [97]	2012	China	Hospital	Unknown	0–36	40	40	Zinc Gluconate	Tablet	0–5 mos: 10 mg 6–36 mos: 20 mg	10–14
Zhang [98]	2011	China	Hospital	Rotavirus	4–36	128	128	Zinc Gluconate	Syrup	4–5 mos: 10 mg 6–36 mos: 20 mg	14
Xu [99]	2010	China	Hospital	Rotavirus	2–36	84	83	Zinc Gluconate	Not Listed	2–5 mos: 10 mg 6–36 mos: 20 mg	14
Tan [100]	2010	China	Hospital	Unknown	3.5-60	55	55	Zinc Gluconate	Syrup	3.5–5 mos: 10 mg 6–60 mos: 20 mg	10–14
Shen [101]	2012	China	Hospital	Rotavirus	2.5–40	46	42	Zinc Gluconate	Not Listed	2.5–5 mos: 10 mg 6–40 mos: 20 mg	Duration of episode
Wang [102]	2010	China	Hospital	Unknown	6–48	52	51	Zinc Gluconate	Tablet	20 mg	Not Listed

Chen [103]	2011	China	Hospital	Unknown	1–36	50	50	Zinc Gluconate	Tablet	1–5 mos: 5 mg 6–36 mos: 10 mg	Not Listed
										0–5 mos: 2.5 mg	
Meng [104]	2012	China	Hospital	Unknown	0–24	90	90	Zinc Gluconate	Tablet	6–12 mos: 5 mg 13–24 mos: 10 mg	Not Listed
										1–5 mos: 2.5 mg	
Zhong [105]	2010	China	Hospital	Unknown	1–24	60	60	Zinc Gluconate	Tablet	6–12 mos: 5 mg	5–7
Xie [106]	2010	China	Hospital	Rotavirus	6–36	128	124	Zinc Gluconate	Tablet	13–24 mos: 7.5 mg 20 mg	Not Listed
Fan [107]	2012	China	Hospital	Unknown	0–36	163	121	Not Listed	Not	0–5 mos: 10 mg	10
			-						Listed	6–36 mos: 20 mg	
Zhou [108]	2012	China	Hospital	Rotavirus	6–24	75	75	Zinc Gluconate	Syrup	20 mg	10–14
Zhao [109]	2008	China	Hospital	Unknown	0–36	44	43	Zinc Gluconate	Tablet	0–5 mos: 10 mg 6–24 mos: 20 mg	Not Listed
Wan [110]	2006	China	Hospital	Unknown	6–36	26	24	Not Listed	Not Listed	Not Listed	Not Listed
Yang [111]	2012	China	Hospital	Unknown	6–60	60	60	Not Listed	Not Listed	20 mg	Not Listed
Luo [112]	2012	China	Hospital	Unknown	0–36	168	196	Not Listed	Not Listed	0–5 mos: 10 mg 6–36 mos: 20 mg	Not Listed

* Study not included in dose analyses.

The results of the studies identified through non-Chinese databases are summarized in Tables 2 and 3. Acute episodes were 4% (95% CI: 1%–8%) shorter in duration among children treated with zinc compared to those receiving placebo (Table 2). Among children hospitalized for diarrhea, the duration of hospitalization was reduced by 37% (95% CI: 21%–53%) comparing the zinc and control groups (Table 2). Stool frequency was decreased by 6% (95% CI: 2%–10%) among zinc-treated children. Zinc-treated children had a reduced relative risk (RR) of acute diarrhea lasting beyond three and seven days and an increased risk of vomiting (RR: 1.83; 95% CI: 1.40–2.39) (Table 3).

Outcome	Study Sites ¹	Pooled (95%	Mean CI) ²	Percent Difference ³
	N	Zinc Group	Control Group	(%)
Duration of Episode (days)	13	3.51 (3.43–3.60)	3.67 (3.59–3.76)	-4.4 (-7.8, -1.0)
Duration of Hospitalization (days)	1	2.00 (1.99–2.01)	3.17 (2.38–3.96)	-36.9 (-52.6, -21.2)
Stool Output (mL)	2	391.2 (388.5–393.8)	388.8 (386.2–391.5)	0.6 (-0.3, 1.6)
Stool Frequency (Number per day)	6	5.04 (4.88–5.19)	5.36 (5.20-5.52)	-6.0 (-9.9, -2.0)

 Table 2. Pooled means of select outcomes for non-Chinese studies.

¹ Individual studies may contribute more than one study site (*N*) to each estimate; ² Estimates for ≥ 2 study sites generated by Poisson regression model weighted by sample size; ³ Percent difference calculated by: 100 × ((Pooled Zinc Estimate – Pooled Control Estimate)/Pooled Control Estimate); 95% CI calculated by: Percent Difference $\pm 1.96 \times \{|(\text{mean}_{zinc}/\text{mean}_{control})| \times \text{sqrt}[(\text{std error}_{zinc})^2 + (\text{std error}_{control})^2/((\text{mean}_{zinc})^2 + (\text{std error}_{control})^2)] \times 100.$

Outcome	Study Sites ¹		Estimate ge (95% CI) ²	Pooled Relative Risk ³		
	N	Zinc Group	Control Group	RR (95% CI)		
Episodes > 3 days (%)	3	29.7 (26.7-32.7)	39.5 (36.3-42.7)	0.78 (0.67-0.90)		
Episodes > 7 days (%)	6	10.3 (8.9–11.7)	14.9 (13.2–16.5)	0.74 (0.55-0.99)		
Vomiting (%)	3	18.8 (16.0–21.6)	9.4 (7.3–11.4)	1.83 (1.40–2.39)		

Table 3. Pooled relative risk of select outcomes for non-Chinese studies.

¹ Individual studies may contribute more than one study site (*N*) to each estimate; ² Estimates for ≥ 2 study sites generated by logistic regression model weighted by sample size; ³ Estimates for ≥ 2 studies generated by random effects meta-analysis.

Outcomes pooled across studies conducted in China showed reductions in the duration of diarrhea, hospitalization, fever, vomiting, stool output and stool frequency among zinc-treated children with acute diarrhea attributable to rotavirus and to non-specific causes (Table 4). The reduction in the duration of diarrhea was 37% (95% CI: 35%–39%) among non-specific episodes and 31% (95% CI: 29%–34%) among rotavirus episodes (Table 4). The RR of diarrhea lasting beyond three days was reduced among zinc-treated patients with non-specific (RR: 0.73; 95% CI: 0.66–0.79) and rotavirus (RR: 0.70; 95% CI: 0.63–0.78) diarrhea (Table 5; Figures 2 and 3).

Outcome	Specific Causative	Study Sites ¹	Pooled (95%	l Mean CI) ²	Percent Difference ³
	Pathogens	N	Zinc Group	Control Group	(%)
Duration of	Unknown	40	2.96 (2.90-3.03)	4.68 (4.60-4.77)	-36.8 (-38.7, -34.8)
Episode (days)	Rotavirus	24	3.45 (3.36–3.54)	5.01 (4.89-5.12)	-31.1 (-33.5, -28.8)
Duration of	Unknown	10	4.65 (4.50-4.80)	6.43 (6.25-6.61)	-27.7 (-30.8, -24.6)
Hospitalization (days)	Rotavirus	2	4.15 (3.79–4.51)	6.1 (5.66–6.54)	-32.0 (-39.6, -24.3)
Duration of	Unknown	13	1.90 (1.80–1.99)	2.81 (2.70-2.92)	-32.4 (-36.5, -28.2)
Fever (days)	Rotavirus	4	1.96 (1.78–2.14)	3.18 (2.95–3.41)	-38.4 (-45.6, -31.2)
Duration of	Unknown	6	1.15 (1.05–1.25)	1.53 (1.41–1.64)	-24.8 (-33.3, -16.4)
Vomiting (days)	Rotavirus	3	1.84 (1.64–2.04)	2.49 (2.26-2.72)	-26.1 (-36.6, -15.6)
Stool Output (mI)	Unknown	1	40 (38.1–41.9)	70 (68.0–72.0)	-42.9 (-46.0, -39.7)
Stool Output (mL)	Rotavirus	1	278.4 (256.8-300.0)	425.4 (382.1–468.7)	-34.6 (-42.9, -26.2)
Stool Frequency	Unknown	1	4 (3.8–4.2)	8 (7.6–8.4)	-50.0 (-53.5, -46.5)
(Number per day)	Rotavirus	2	3.74 (3.30-4.18)	4.27 (3.77-4.77)	-12.4 (-27.0, 2.1)

Table 4. Pooled means of select outcomes for Chinese studies.

¹ Individual studies may contribute more than one study site (*N*) to each estimate; ² Estimates for ≥ 2 study sites generated by Poisson regression model weighted by sample size; ³ Percent difference calculated by: 100 × ((Pooled Zinc Estimate – Pooled Control Estimate)/Pooled Control Estimate); 95% CI calculated by: Percent Difference $\pm 1.96 \times \{|(\text{mean}_{zinc}/\text{mean}_{control})| \times \text{sqrt}[(\text{std error}_{zinc})^2 + (\text{std error}_{control})^2/(\text{mean}_{control})^2]\} \times 100.$

Outcome	Specific Causative	Study Sites ¹		ate Percentage o CI) ²	Relative Risk ³	
	Pathogens	N	Zinc Group	Control Group	RR (95% CI)	
Episodes > 3	Unknown	44	31.4 (29.4–33.5)	49.2 (46.6–51.8)	0.73 (0.66–0.79)	
days (%)	Rotavirus	29	31.8 (29.5–34.1)	50.3 (47.4–53.3)	0.70 (0.63-0.78)	
Episodes > 7 days (%)	Unknown	1	26.9 (-)	39.2 (-)	0.75 (0.42–1.37)	

Table 5. Pooled relative risk of select outcomes for Chinese studies.

¹ Individual studies may contribute more than one study site (*N*) to each estimate; ² Estimates for ≥ 2 study sites generated by Poisson regression model weighted by sample size; ³ Estimates for ≥ 2 studies generated by random effects meta-analysis.

We did not identify any studies reporting diarrhea-specific or all-cause mortality for inclusion in this review. Nor did we identify non-Chinese studies reporting duration of fever or vomiting, or Chinese studies reporting the proportion of children vomiting.

The mean episode duration and proportion of episodes lasting >3 days were not statistically significantly different comparing zinc-treated children in Chinese and non-Chinese studies. There was no statistically significant difference between the estimated relative risk of an episode lasting >3 days (RRR: 1.07; 95% CI: 0.90–1.27) comparing Chinese and non-Chinese studies; therefore, we pooled this outcome across regions (RR: 0.74; 95% CI: 0.68–0.80) (Figure 3). The percentage difference between the mean episode duration of zinc-treated and control group children was statistically significantly larger for Chinese compared to non-Chinese studies (p < 0.05), so this outcome was not pooled across regions. We did not have sufficient power to compare other commonly reported outcomes by region.

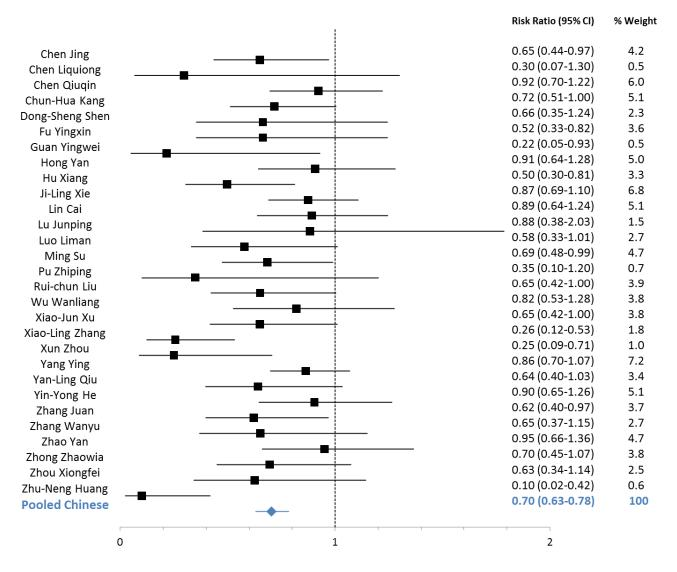
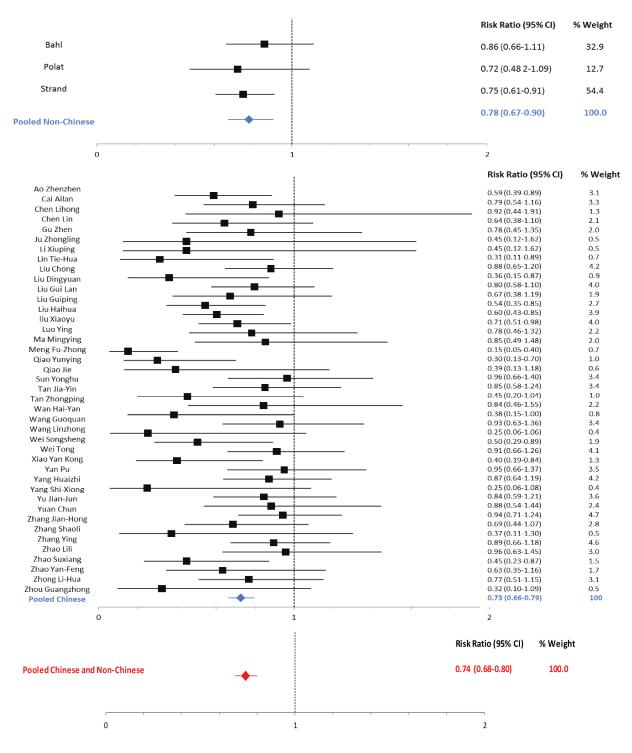


Figure 2. Forest plot for the effect of therapeutic zinc supplementation on Rotavirus diarrhea episodes >3 days.

Zinc dose was not associated with the mean percent difference in diarrhea duration comparing zinc and control children for non-Chinese (p = 0.50) or Chinese (p = 0.12) studies. Comparing Chinese studies that used Licorzinc to those that used other zinc supplements, there were no statistically significant differences in the mean percent difference in the duration of rotavirus episodes (p = 0.56), the RR of non-specific episodes lasting >3 days (RRR: 0.99; 95% CI: 0.72–1.35), or the RR of rotavirus episodes lasting >3 days (RRR: 0.93; 95% CI: 0.68–1.26). The percentage difference in the mean duration of non-specific episodes comparing zinc and control group children was statistically significantly higher for Licorzinc compared to "other zinc" studies (p = 0.01).

Our assessment of publication bias yielded largely symmetrical funnel plots for all outcomes.

Under the CHERG grading system, the studies included in this review were of moderate quality (Table 6) [11]. Effect estimates were largely consistent in directionality for all outcomes.



Number of Studies	Design	Limitations	Consistency	Directness	
				Generalizability to	Generalizability to
				Population of Interest	Intervention of Interest
		Diarrhea	Duration (mean): Moderate outcome-specifi	c quality ¹	
53 non-specific 24 Rotavirus	RCT	Chinese studies not placebo-controlled (-0.5)	All but 4 studies showing decreased mean duration of diarrhea among zinc-treated children (+1)	Mostly South Asia and China (-0.5)	Generalizable
		Diarrhea 1	Duration (>3 days): Moderate outcome-specij	fic quality ¹	
47 non-specific 29 Rotavirus	RCT	Chinese studies not placebo-controlled (-0.5)	All studies showing decreased risk of diarrhea duration >3 days among zinc-treated children (+1)	Mostly South Asia and China (-0.5)	Generalizable
		Diarrhea I	Duration (>7 days): Moderate outcome-specij	fic quality ¹	
7 non-specific	RCT	Chinese studies not placebo-controlled (-0.5)	All but one study showing decreased risk of diarrhea duration >7 days among zinc-treated children (+1)	Mostly South Asia and China (-0.5)	Generalizable
		Hospitali	zations Duration: Moderate outcome-specific	c quality ¹	
11 non-specific 2 Rotavirus	RCT	Chinese studies not placebo-controlled (-0.5)	All studies showing decreased mean duration of hospitalization among zinc-treated children (+1)	Only one non-Chinese study (-0.5)	Generalizable
		Ste	ool Output: Moderate outcome-specific quali	<i>ty</i> ¹	
3 non-specific 1 Rotavirus	RCT	Chinese studies not placebo-controlled (-0.5)	All but one study showing decreased stool output among zinc-treated children (+1)	Only South Asia and China (-0.5)	Generalizable
		Stoo	l Frequency: Moderate outcome-specific qua	lity ¹	
7 non-specific 2 Rotavirus	RCT	Chinese studies not placebo-controlled (-0.5)	All but three studies showing decreased stool frequency among zinc-treated children (+1)	Mostly South Asia and China (-0.5)	Generalizable

Table 6. Quality assessment of studies measuring the association between therapeutic zinc supplementation and selected outcomes.

Table 6. Cont.

		Į	<i>Yomiting: Moderate outcome-specific quality</i>	, ¹	
3 non-specific	RCT	None	All studies showing increased vomiting among zinc-treated children (+1)	No Chinese studies (-0.5)	Generalizable
		Vomit	ting Duration: Moderate outcome-specific q	uality ¹	
6 non-specific 3 Rotavirus	RCT	Chinese studies not placebo-controlled (-0.5)	All but one study showing decreased duration of vomiting among zinc-treated children (+1)	No non-Chinese studies (-0.5)	Generalizable
		Feve	er Duration: Moderate outcome-specific qua	ulity ¹	
13 non-specific 4 Rotavirus	RCT	Chinese studies not placebo-controlled (-0.5)	All studies showing decreased duration of fever among zinc-treated children (+1)	No non-Chinese studies (-0.5)	Generalizable

¹ Quality assessment scoring based on previously published criteria [11].

4. Discussion

The findings of our systematic review confirm and highlight the benefits of therapeutic zinc supplementation for diarrhea among children under five years of age in low- and middle-income countries. The effects of zinc treatment, which include reductions in episode duration, stool output, stool frequency and length of hospitalization, were consistent across Chinese and non-Chinese studies and non-specific and rotavirus diarrhea. These results suggest that zinc therapy of diarrhea is largely beneficial and important in both low- and middle-income settings.

The results of the large number of Chinese trials in rotavirus diarrhea are a substantial addition to the global evidence base because there have been no non-Chinese trials. One study in India based on a post-hoc subgroup analysis suggested that zinc treatment was not beneficial for rotavirus diarrhea [113]; however, the evidence from China demonstrates that therapeutic zinc supplementation reduces the duration and severity of rotavirus episodes. As rotavirus is the predominant cause of severe acute diarrhea worldwide and most likely the leading cause of diarrhea mortality [114], zinc treatment of rotavirus diarrhea could potentially yield large reductions in hospitalizations and deaths.

In comparison to non-Chinese studies, the difference between the mean episode duration of zinc-treated and control group children was statistically significantly higher for Chinese studies (p < 0.05). It is possible that this difference resulted from lack of placebo-controlled groups and blinding among Chinese studies. However, estimates of the effects of therapeutic zinc supplementation on other outcomes were largely consistent across study locations and we were able to generate a pooled global effect size for the proportion of episodes >3days. The consistency of effect estimates between studies conducted in and outside China suggests that the lack of placebo-controlled groups in Chinese studies did not greatly bias the results.

Zinc dose did not affect the estimate of the effect of zinc supplementation on the duration of diarrhea for non-Chinese or Chinese studies. Although Licorzinc was associated with slightly greater reductions in the mean duration of non-specific diarrhea than other zinc products, zinc effect sizes were generally comparable across Chinese studies regardless of type of zinc preparation.

There is a dearth of literature meeting our inclusion criteria that assessed diarrhea-specific and all-cause mortality. Although a previous review published mortality effect estimates [4], the sole study reporting diarrhea-specific deaths was cluster-randomized and thus violated our inclusion criteria [115]. In addition, three studies of all-cause mortality were also excluded from our review; one was on persistent diarrhea [116], and two others were review papers [3,117].

Using previously published scoring criteria, the studies included in our review yielded pooled estimates of overall moderate quality [11]. The majority of studies contributing to this review were conducted in China and South Asia; however, studies conducted outside Asia were consistent in the directionality of effect estimates. The consistency and quality of all outcomes bolsters the evidence in support of oral zinc supplementation for the treatment of acute diarrhea among children under five in low- and middle-income countries.

5. Conclusions

Oral therapeutic zinc supplementation reduces the morbidity of acute diarrhea among children under five in and outside China. Global efforts should be made to support scale-up of the WHO recommended regimen of therapeutic zinc in all regions.

Authors' Contributions

LML conducted the systematic review of non-Chinese studies, analysis and led the initial manuscript preparation. CLFW assisted with the analysis and the manuscript preparation. KC and WYJ conducted the systematic review of Chinese studies. REB conceptualized the idea and assisted with the interpretation of the analysis and the final manuscript preparation.

Acknowledgments

We would like to thank Wei-Ju Chen, Xun Luo and Wenze Zhang for reviewing and abstracting data from Chinese publications. Financial support for this review was provided by the Bill and Melinda Gates Foundation to the US Fund for UNICEF for the ongoing work of the Child Health Epidemiology Reference Group (CHERG).

Conflicts of Interest

The authors declare no conflict of interest.

References

- 1. Fischer-Walker, C.; Lamberti, L.; Roth, D.; Black, R. Zinc and Infectious Diseases. In *Zinc in Human Health*; Rink, L., Ed.; IOS Press: Amsterdam, The Netherlands, 2011; pp. 234–253.
- 2. WHO/UNICEF. Joint Statement: Clinical Management of Acute Diarrhoea; WHO/UNICEF: New York, NY, USA, 2004.
- Lazzerini, M.; Ronfani, L. Oral zinc for treating diarrhoea in children. *Cochrane Database Syst. Rev.* 2013, *1*, doi:10.1002/14651858.CD005436.
- 4. Fischer Walker, C.L.; Black, R.E. Zinc for the treatment of diarrhoea: Effect on diarrhoea morbidity, mortality and incidence of future episodes. *Int. J. Epidemiol.* **2010**, *39*, i63–i69.
- Sachdev, H.P.; Mittal, N.K.; Mittal, S.K.; Yadav, H.S. A controlled trial on utility of oral zinc supplementation in acute dehydrating diarrhea in infants. *J. Pediatr. Gastroenterol. Nutr.* 1988, 7, 877–881.
- 6. Sazawal, S.; Black, R.E.; Bhan, M.K.; Bhandari, N.; Sinha, A.; Jalla, S. Zinc supplementation in young children with acute diarrhea in India. *N. Engl. J. Med.* **1995**, *333*, 839–844.
- Bahl, R.; Bhandari, N.; Saksena, M.; Strand, T.; Kumar, G.T.; Bhan, M.K.; Sommerfelt, H. Efficacy of zinc-fortified oral rehydration solution in 6- to 35-month-old children with acute diarrhea. *J. Pediatr.* 2002, 141, 677–682.
- 8. Zhang, J.S. Efficacy and effectiveness of 20 child health interventions in China: Systematic review of Chinese literature. *J. Glob. Health* **2011**, *1*, 87–95.

- 9. Stata Statistical Software, release 12; StataCorp LP: College Station, TX, USA, 2011.
- 10. Altman, D.G.; Bland, J.M. Interaction revisited: The difference between two estimates. *BMJ* **2003**, *326*, 219.
- 11. Walker, N.; Fischer-Walker, C.; Bryce, J.; Bahl, R.; Cousens, S. Standards for CHERG reviews of intervention effects on child survival. *Int. J. Epidemiol.* **2010**, *39*, i21–i31.
- 12. Faruque, A.S.; Mahalanabis, D.; Haque, S.S.; Fuchs, G.J.; Habte, D. Double-blind, randomized, controlled trial of zinc or vitamin A supplementation in young children with acute diarrhoea. *Acta Paediatr.* **1999**, *88*, 154–160.
- 13. Roy, S.K.; Tomkins, A.M.; Haider, R.; Behren, R.H.; Akramuzzaman, S.M.; Mahalanabis, D.; Fuchs, G.J. Impact of zinc supplementation on subsequent growth and morbidity in Bangladeshi children with acute diarrhoea. *Eur. J. Clin. Nutr.* **1999**, *53*, 529–534.
- Strand, T.A.; Chandyo, R.K.; Bahl, R.; Sharma, P.R.; Adhikari, R.K.; Bhandari, N.; Ulvik, R.J.; Molbak, K.; Bhan, M.K.; Sommerfelt, H. Effectiveness and efficacy of zinc for the treatment of acute diarrhea in young children. *Pediatrics* 2002, *109*, 898–903.
- Polat, T.B.; Uysalol, M.; Cetinkaya, F. Efficacy of zinc supplementation on the severity and duration of diarrhea in malnourished Turkish children. *Pediatr. Int. Off. J. Jpn. Pediatr. Soc.* 2003, 45, 555–559.
- Brooks, W.A.; Santosham, M.; Roy, S.K.; Faruque, A.S.; Wahed, M.A.; Nahar, K.; Khan, A.I.; Khan, A.F.; Fuchs, G.J.; Black, R.E. Efficacy of zinc in young infants with acute watery diarrhea. *Am. J. Clin. Nutr.* 2005, *82*, 605–610.
- 17. Al-Sonboli, N.; Gurgel, R.Q.; Shenkin, A.; Hart, C.A.; Cuevas, L.E. Zinc supplementation in Brazilian children with acute diarrhoea. *Ann. Trop. Paediatr.* **2003**, *23*, 3–8.
- 18. Larson, C.P.; Hoque, A.B.; Khan, A.M.; Saha, U.R. Initiation of zinc treatment for acute childhood diarrhoea and risk for vomiting or regurgitation: A randomized, double-blind, placebo-controlled trial. *J. Health Popul. Nutr.* **2005**, *23*, 311–319.
- Fischer Walker, C.L.; Bhutta, Z.A.; Bhandari, N.; Teka, T.; Shahid, F.; Taneja, S.; Black, R.E. Zinc supplementation for the treatment of diarrhea in infants in Pakistan, India and Ethiopia. *J. Pediatr. Gastroenterol. Nutr.* 2006, 43, 357–363.
- 20. Patel, A.; Dibley, M.J.; Mamtani, M.; Badhoniya, N.; Kulkarni, H. Zinc and copper supplementation in acute diarrhea in children: A double-blind randomized controlled trial. *BMC Med.* **2009**, *7*, 22.
- 21. Elnemr, M.A.M.; Abdullah, A.K. Effect of zinc supplementation on morbidity due to acute diarrhoea in infants and children in Sanaa, Yemen: A randomized controlled double blind clinical trial. *Sultan Qaboos Univ. Med. J.* **2007**, *7*, 219–225.
- Patro, B.; Szymanski, H.; Szajewska, H. Oral zinc for the treatment of acute gastroenteritis in Polish children: A randomized, double-blind, placebo-controlled trial. J. Pediatr. 2010, 157, 984–988. e1.
- 23. Dutta, P.; Mitra, U.; Dutta, S.; Naik, T.N.; Rajendran, K.; Chatterjee, M.K. Zinc, vitamin A, and micronutrient supplementation in children with diarrhea: A randomized controlled clinical trial of combination therapy versus monotherapy. *J. Pediatr.* **2011**, *159*, 633–637.
- Zhao, L.; Li, X.; Sun, W. 40 Cases of oral licorzinc asist treatment of diarrhea. *Chin. J. Esthet. Med.* 2011, 20, 455 (in Chinese).

- Zhang, L. The effect of supplement zinc orally assist treatment on autumal diarrhea. *Mod. Hosp.* 2009, 9, 54–56 (in Chinese).
- 26. Lin, C.; Li, Q.; Zhang, M. Observation of the therapeutic efficiacy of oral zinc supplement with infantile rotaviral enteritis. *Contemp. Med.* **2010**, *16*, 8–10 (in Chinese).
- 27. Zhou, X.; Sun, Y.; Ouyang, J. Analysis on the therapeutic and preventative effects of zinc supplement on rotavirus enteritis in children. *J. Xianning Univ.* **2010**, *24*, 401–403 (in Chinese).
- 28. Yang, H. Clinical analysis of oral zinc adjuvant treatment for infants with acute diarrhea. *China Mod. Med.* **2011**, *18*, 7 (in Chinese).
- 29. Liu, G. Clinical observation on the therapeutic efficacy of oral zinc supplement in infants with acute diarrhea. *J. Qiaihar Med. Coll.* **2010**, *31*, 1416 (in Chinese).
- 30. Chen, L.; Bao, Y.; Gao, S. The comparison of the therapeutic effects on children diarrhea treated with smecta and oral zinc. *J. Pediatr. Pharm.* **2006**, *12*, 26–27 (in Chinese).
- 31. Liu, H.; Nie, X. Chinical observation on the therapeutic efficacy of oral zinc supplement in infants with diarrhea. *Pract. Clin. Med.* **2011**, *12*, 86–88 (in Chinese).
- 32. Liu, X.; Lan, X. Therapeutic effect of oral Zinc preparation on infantile diarrhea. *Int. Med. Health Guid. News* **2009**, *15*, 74–75 (in Chinese).
- 33. Fu, Y.; Zhang, W. Chinical analysis on the therapeutic efficacy of oral zinc supplement in infants with rotavirus enteritis. *Guide China Med.* **2010**, *8*, 260–262 (in Chinese).
- Zhou, G. Clinical efficacy of licorzinc in treatment of infantile acute diarrhea. *Youjiang Med. J.* 2008, *36*, 573–574 (in Chinese).
- Chen, J. Clinical efficacy of licorzinc in treatment of infantile autumal diarrhea. *J. Huaihai Med.* 2008, 26, 442 (in Chinese).
- 36. Guan, Y.; Yingwei, Y.; Yu, J.; Zhou, Y. Clinical efficacy of licorzinc in treatment of infantile rotavirus enteritis. *Stud. Trace Elem. Health* **2012**, *29*, 21–22 (in Chinese).
- Wu, W.; Li, F. 46 Cases of licorzinc in treatment of infantile rotavirus enteritis. *Shaanxi J. Tradit. Chin. Med.* 2010, *31*, 296–297 (in Chinese).
- Zhou, Y. Clinical observation of licorzinc treatment for children with diarrhea. *Contemp. Med.* **2010**, *16*, 20–21 (in Chinese).
- 39. Luo, L.E.A. Clinical observations on curative effects of licorzinc particles in adjuvant treating rotavirus enteritis. *Clin. J. Med. Off.* **2009**, *37*, 862–863 (in Chinese).
- 40. Zhang, S.; Wei, M. Observation of therapeutic effect of licorzinc granules adjuvant treatment for children with autumn diarrhea. *Gems Health* **2010**, *5*, 127–128 (in Chinese).
- 41. Ju, Z.; Zhang, Y.; Teng, L. Observation of therapeutic effect of licorzinc granules adjuvant treatment for children with autumn diarrhea. *Shanxi Med. J.* **2007**, *36*, 661 (in Chinese).
- 42. Wang, L. Observation of therapeutic effect of licorzinc granules treatment for 30 cases of children with autumn diarrhea. *Chin. Pediatr. Integr. Tradit. West. Med.* **2012**, *4*, 168–169 (in Chinese).
- 43. Hong, Y.; Wang, Z.; Shen, C. Clinical analysis of zinc sulfate adjuvant treatment for children with rotavirus enteritis. *Zhejiang Clin. Med. J.* **2009**, *11*, 845–846 (in Chinese).
- 44. Lin, G.; Wang, J.; Zhou, T. Observation of therapeutic effect of zinc sulfate treatment for 46 cases of autumn diarrhea. *Stud. Trace Elem. Health* **1994**, *11*, 61–62 (in Chinese).
- 45. Yan, M.; Liu, Y. Clinical analysis on efficacy of zinc sulfate in adjuvant treating 120 children with diarrhea. *J. Taishan Med. Coll.* **2011**, *32*, 303 (in Chinese).

- 46. He, S.; Quan, Y.; Li, S. Determination of zinc in hair from infant patients with diarrhea and observation of curative effect with a supply of zinc. *Guangdong Trace Elem. Sci.* **1997**, *4*, 42–43 (in Chinese).
- 47. Wei, S. Observation of therapeutic effect of zinc gluconate treatment for children with acute diarrhea. *Youjiang Med. J.* **2011**, *39*, 50–52 (in Chinese).
- 48. Yang, C.; Xu, L.; Huang, Z. Observation of therapeutic effect of zinc gluconate adjuvant treatment for children with acute diarrhea. *Chin. Community* **2012**, *14*, 186 (in Chinese).
- 49. Pu, Z. Observation of therapeutic effect of zinc gluconate adjuvant treatment for children with autumn diarrhea. J. Clin. Exp. Med. 2010, 9, 1016–1017 (in Chinese).
- 50. Zhang, W. Analysis of therapeutic effect of zinc gluconate adjuvant treatment for children with rotavirus enteritis. *China Mod.* **2011**, *49*, 123–124 (in Chinese).
- 51. Sun, Y.; Sun, H.; Bian, X. Rotavirus enteritis suooprtive treated by glucoside zinc. *J. Appl. Clin. Pediatr.* **2008**, *23*, 1532–1533 (in Chinese).
- 52. Zhang, Y.; He, J. Observation of therapeutic effect of zinc gluconate adjuvant treatment for children with rotavirus enteritis. *J. Med. Theory Pract.* **2011**, *24*, 2319–2320 (in Chinese).
- 53. Lin, T.; Deng, J. Effect of zinc gluconate tablets on serum zinc and diarrhea of children with rotariras enteritis. *J. Hainan Med. Univ.* **2010**, *16*, 491–493 (in Chinese).
- Liu, D. Clinical observation of zinc gluconate's effect on acute diarrhea of children. *Sichuan Med. J.* 2009, *30*, 696–697 (in Chinese).
- 55. Qiao, J.; Wu, B. Observation of therapeutic effect of zinc gluconate treatment for children with acute diarrhea. *Shanghai J. Prev. Med.* **2011**, *23*, 581–582 (in Chinese).
- 56. Zhang, P.; Wu, J. Observation of therapeutic effect of zinc gluconate treatment for children with autumn diarrhea. *Chin. Pract. J. Rural.* **2007**, *14*, 29–30 (in Chinese).
- 57. Zhao, S.; Gao, Z. Observation of therapeutic effect of zinc gluconate treatment for children with autumn diarrhea. *Chin. J. Clin. Res.* **2012**, *25*, 463–464 (in Chinese).
- 58. Cai, A. The effect of zinc gluconate on infants with acutie diarrhea. *Med. J. Qilu* 2011, *26*, 255–256 (in Chinese).
- 59. Zhang, J. Observation of curative effect of zinc gluconate in treatment of children rotavirus enteritis. *Guide China Med.* **2012**, *10*, 218–219 (in Chinese).
- 60. Qiao, R. Observation of therapeutic effect of zinc gluconate treatment for children with autumn diarrhea. *Shanxi Med. J.* **2012**, *41*, 380–381 (in Chinese).
- Zhong, Z. Therapeutic effect of zinc gluconate on infantile rotavirus enteritis. *Contemp. Med.* 2012, 18, 130–131 (in Chinese).
- 62. Wang, Z. Observation of clinical efficacy of zinc gluconate on infantile rotavirus enteritis. *China Med. Pharm.* **2011**, *1*, 94–95 (in Chinese).
- 63. Ying, Y.; Mei, Q. Clinical observation of therapeutic effect of zinc gluconate on infantile rotavirus diarrhea. *Chongqing Med.* **2008**, *37*, 2442–2443 (in Chinese).
- 64. Zhao, Y. Clinical observation of therapeutic effect of zinc gluconate on infantile rotavirus diarrhea. *China Foreign Med. Treat.* **2012**, *13*, 113 (in Chinese).
- Ma, Z. Validity and security of zinc gluconate on infantile rotavirus diarrhea. *China J. Pharm. Econ.* 2012, *2*, 273–274 (in Chinese).

- 66. Chen, Q.; Su, H. Efficacy and safety analysis of zinc gluconate in treatment of children with rotavirus diarrhea. *Contemp. Med.* **2012**, *18*, 144–145 (in Chinese).
- 67. Hu, X.; Zhang, X.; Chen, A. Observation of clinical efficacy of zinc gluconate on 60 cases with infantile acute duarrhea. *Pract. Clin. Med.* **2009**, *10*, 85 (in Chinese).
- 68. Yuan, C.; Guan, J. Therapeutic effect of zinc gluconate adjuvant treatment on infantile acute diarrhea. *Pract. Clin. Med.* **2011**, *12*, 76–77 (in Chinese).
- 69. Tan, Z. Observation of therapeutic effect of zinc gluconate adjuvant treatment for children with autumn diarrhea. *Anhui Med. J.* **2011**, *32*, 802–803 (in Chinese).
- 70. Liu, J. Clinical treatment and analysis in 69 Children with chronic diarrhea. *Chin. Manip. Rehabil. Med.* **2012**, *3*, 245–246 (in Chinese).
- 71. Hu, Y.; Deng, H. Observation of therapeutic effect of zinc gluconate granules for children with acute diarrhea. *Chin. Foreign Women Health* **2011**, *19*, 205 (in Chinese).
- 72. Li, X.; Wang, H.; Feng, G. Observation of therapeutic effect of zinc gluconate granules for children with autumn diarrhea. *China Pharm.* **2008**, *11*, 218–219 (in Chinese).
- 73. Gao, R. Clinical observation of supplemental zinc to treat 74 children with acute diarrhea. *Asia Pac. Tradit. Med.* **2012**, *8*, 58–59 (in Chinese).
- 74. Wu, H. The effect of zinc supplementation on children with diarrhea. *Strait Pharm. J.* **2011**, *23*, 156–158 (in Chinese).
- 75. Liu, J. Observation of therapeutic effects of zinc supplementation in treatment of children with acute diarrhea. *Chin. J. Mod. Drug Appl.* **2011**, *5*, 27–28 (in Chinese).
- 76. Chen, L.; Wang, P. Clinical analysis of zinc supplementation to treat infant diarrhea. *Chin. J. Misdiagn.* **2010**, *10*, 7582 (in Chinese).
- 77. Ma, K. Clinical observation of zinc supplementation to treat children with acute diarrhea. *Chin. Foreign Med. Res.* **2012**, *10*, 32–33 (in Chinese).
- Lu, J. Clinical observation of zinc supplementation in treatment of autumn diarrhea. *Med. Recapitul.* 2012, 18, 1101–1102 (in Chinese).
- 79. Ma, M.; Yang, H. Clinical analysis of zinc preparation adjuvant treatment for children with acute diarrhea. *Matern. Child Health Care China* **2012**, *27*, 3847–3848 (in Chinese).
- 80. Ao, Z.; Wang, J.; Lin, L. Formulation adjuvant therapy efficacy in children with diarrhea. *Hebei Med.* **2012**, *18*, 1091–1093 (in Chinese).
- Gu, Z.; Shen, H.; Zhao, P. Effect of zinc gluconate on acute diarrhea in children. J. Clin. Pediatr. 2011, 29, 249–251 (in Chinese).
- 82. Wen, Y.; Wang, W.; Yang, C. Zinc supplement in adjuvant treatment of children acute diarrhea. *Chin. J. Prim. Med. Pharm.* **2006**, *13*, 1208 (in Chinese).
- 83. Wang, G.; Wu, X. Observation of therapeutic effect of zinc adjuvant treatment for infantile autumn diarrhea. *China Med. Pharm.* **2011**, *1*, 66–98 (in Chinese).
- 84. Liu, R. Zinc therapy in the treatment of children with rotavirus enteritis. *Jilin Med. J.* **2012**, *33*, 5648 (in Chinese).
- 85. Liu, G. Observation of therapeutic effects of zinc supplementation in treatment of children with acute diarrhea. *J. Med. Theory Pract.* **2012**, *25*, 2287–2288 (in Chinese).
- 86. Tong, W. Observation of therapeutic effects of zinc supplementation in treatment of children with diarrhea. *China Health Ind.* **2011**, *8*, 84 (in Chinese).

- 87. Qiu, Y. Serum zinc level of children with rotaviral diarrhea before and after zinc supplementation and clinical efficacy of the therapy. *Chin. J. Woman Child Health Res.* **2010**, *21*, 616–617 (in Chinese).
- Kong, X. Cinical analysis of combination of lysine hydrochloride and zinc gluconate granules with ribavirin for children with diarrhea in autumn and winter. *Inn. Mong. J. Tradit. Chin. Med.* 2011, 30, 8 (in Chinese).
- 89. He, Y. Observation of therapeutic effects of oral zinc supplementation adjuvant treatment for 60 cases of rotavirus enteritis. *Zhejiang J. Clin. Med.* **2007**, *9*, 1635 (in Chinese).
- 90. Kang, C. Serum zinc levels and zinc supplementation treatment of young children with rotaviral enteritis. *J. Kunming Med. Univ.* **2010**, *31*, 109–113 (in Chinese).
- 91. Su, M. Observation of effect of serum zinc levels and zinc supplementation treatment of young children with rotaviral enteritis. *China Health Ind.* **2012**, *6*, 76–77 (in Chinese).
- 92. Huang, Z. Observation of therapeutic effects of zinc adjuvant treatment for 200 cases of infantile rotavirus enteritis. *Chin. J. Ethnomed. Ethnopharm.* **2010**, *19*, 80 (in Chinese).
- 93. Zhang, J. Observation of therapeutic effect of licorzinc granules with smectite powder for infantile diarrhea. *Jiangxi Med. J.* **2006**, *41*, 500–501 (in Chinese).
- 94. Wang, D. Observation of therapeutic effect of zinc treatment for infantile diarrhea. *China Health Care Nutr.* **2012**, *5*, 249 (in Chinese).
- 95. Lin, T. Observation of therapeutic effect of zinc gluconate adjuvant treatment for 60 cases of infantile acute diarrhea. *Chin. Community* **2008**, *24*, 29 (in Chinese).
- 96. Yan, P. Observation of therapeutic effect of zinc gluconate adjuvant treatment for children with acute diarrhea. *China Foreign Med. Treat.* **2011**, *30*, 118–119.
- 97. Yu, J. Clinical observation of therapeutic effect of zinc gluconate adjuvant treatment for 80 cases of children with diarrhea. *Jilin Med. J.* **2012**, *26*, 5644 (in Chinese).
- 98. Zhang, X. Effect of zinc gluconate among the treatment for infantile rotavirus diarrhea. *Chin. J. Midiagn.* **2011**, *11*, 7848 (in Chinese).
- 99. Xu, X. Observation of therapeutic effect of zinc gluconate treatment for children with rotavirus enteritis. *Jiangsu Med. J.* **2010**, *36*, 2327–2328 (in Chinese).
- 100. Tan, J. Observation of therapeutic effect of zinc gluconate treatment for children with autumn diarrhea. *Med. J. Chin. People Health* **2010**, *22*, 1122 (in Chinese).
- 101. Shen, D. Clinical observation of therapeutic Effect of zinc gluconate on infantile rotavirus enteritis. *Guide China Med.* **2012**, *10*, 46–47 (in Chinese).
- 102. Wang, J. Study of effect of zinc gluconate combined with *Saccharomyces boulardii* Sachets in treatment for children with autumn diarrhea. *Contemp. Med.* **2010**, *16*, 141–142 (in Chinese).
- 103. Chen, L. Clinical observation of therapeutic effect of Lysine and zinc gluconate adjuvant treatment for infantile acute diarrhea. *Chin. J. Mod. Drug Appl.* **2011**, *5*, 85–86 (in Chinese).
- 104. Meng, F. Observation of therapeutic effect of Lysine and zinc gluconate treatment for infantile autumn and winter diarrhea. *Chin. Community* **2012**, *14*, 152 (in Chinese).
- 105. Zhong, L. Observation of therapeutic effect of Lysine and zinc gluconateadjuvant treatment for infantile acute diarrhea. *Chin. J. Aesthet. Med.* **2010**, *19*, 258 (in Chinese).
- 106. Xie, J. Serum zinc level of rotaviral enteritis in children and the significance of zinc treatment. *J. Pediatr. Pharm.* **2010**, *16*, 18–20 (in Chinese).

- 108. Zhou, X. Therapeutic effect of zinc in the prevention and treatment of children rotvirus enteritis. *Chin. Gen. Pract.* **2012**, *15*, 1393–1394 (in Chinese).
- 109. Zhao, Y. Observation of effect of zinc preparation adjuvant treatment for infantile acute diarrhea. *Zhejiang J. Prev. Med.* **2008**, *20*, 44 (in Chinese).
- 110. Wan, H. Observation of therapeutic effect of Treasured zinc and selenium in adjuvant treatment for infantile diarrhea. *Shandong Med. J.* **2006**, *46*, 65 (in Chinese).
- 111. Yang, S. Observation of therapeutic effect of zinc preparation in adjuvant treatment for infantile autumn diarrhea. *Health World* **2012**, *2*, 244 (in Chinese).
- 112. Luo, Y. Observation of therapeutic effect of zinc adjuvant treatment for 168 cases of infantile acute diarrhea. *Public Med. Forum Mag.* **2012**, *16*, 3338 (in Chinese).
- 113. Patel, A.B.; Dibley, M.J.; Mamtani, M.; Badhoniya, N.; Kulkarni, H. Influence of zinc supplementation in acute diarrhea differs by the isolated organism. *Int. J. Pediatr.* 2010, 2010, doi:10.1155/2010/671587.
- 114. Fischer Walker, C.L.; Rudan, I.; Liu, L.; Nair, H.; Theodoratou, E.; Bhutta, Z.A.; O'Brien, K.L.; Campbell, H.; Black, R.E. Global burden of childhood pneumonia and diarrhoea. *Lancet* 2013, 381, 1405–1416.
- 115. Baqui, A.H.; Black, R.E.; El Arifeen, S.; Yunus, M.; Chakraborty, J.; Ahmed, S.; Vaughan, J.P. Effect of zinc supplementation started during diarrhoea on morbidity and mortality in Bangladeshi children: Community randomised trial. *BMJ* 2002, *325*, 1059.
- 116. Roy, S.K.; Tomkins, A.M.; Mahalanabis, D.; Akramuzzaman, S.M.; Haider, R.; Behrens, R.H.; Fuchs, G. Impact of zinc supplementation on persistent diarrhoea in malnourished Bangladeshi children. *Acta Paediatr.* **1998**, *87*, 1235–1239.
- 117. Fontaine, O. Effect of zinc supplementation on clinical course of acute diarrhoea. J. Health Popul. Nutr. 2001, 19, 339–346.

© 2013 by the authors; licensee MDPI, Basel, Switzerland. This article is an open access article distributed under the terms and conditions of the Creative Commons Attribution license (http://creativecommons.org/licenses/by/3.0/).