

Communication

# MDPI

## Synthesis of New 2-Arylbenzo[*b*]furan Derivatives via Palladium-Catalyzed Suzuki Cross-Coupling Reactions in Aqueous Media

Qianqian Chen<sup>1</sup>, Panli Jiang<sup>2</sup>, Mengping Guo<sup>2,\*</sup> and Jianxin Yang<sup>1,\*</sup>

- <sup>1</sup> Laboratory of Green Catalysis and Reaction Engineering of Haikou, Hainan Provincial Fine Chemical Engineering Research Center, College of Chemistry and Chemical Engineering, Hainan University, Haikou 570228, China; chenqq9297@sina.com
- <sup>2</sup> Institute of Coordination Catalysis, College of Chemistry and Bio-Engineering, Yichun University, Yichun 336000, China; jiangpanli1991@163.com
- \* Correspondence: guomengping65@163.com (M.G.); yangjxmail@hainu.edu.cn (J.Y.); Tel.: +86-079-5320-0535 (M.G.)

Received: 16 August 2018; Accepted: 21 September 2018; Published: 25 September 2018



**Abstract:** A series of novel benzofuran derivatives containing biaryl moiety were designed and synthesized by the Suzuki cross-coupling reactions. The reactions, performed in the presence of  $K_2CO_3$ , EtOH/H<sub>2</sub>O and Pd(II) complex as catalyst, gave the corresponding products in good to excellent yields. The methodology allows the facile production of heterobiaryl compounds, a unique architectural motif that is ubiquitous in medicinal chemistry.

**Keywords:** heterobiaryl compounds; palladium(II) complex catalyst; Suzuki cross-coupling; aqueous phase

### 1. Introduction

2-Arylbenzo[b]furan moiety is a common structural subunit found in natural products [1–3] and synthetic compounds with important biological activities [4–7]. For example, a representative complex of the natural 3-deformylated 2-arylbenzo[b]furan is ailanthoidol in (Figure 1, 1), which was isolated from the chloroform-soluble fraction of the tree of Zanthoxylum ailanthoides, was found to have a broad range of biological activities such as anticancer [8], immunosuppressive [9–11], antivirus [12–15], antioxidant [10,11], antifungal [16], and antifeedant activities [17]. Meanwhile, 5-(3-hydroxypropyl-7-methoxy-2-(3'-methoxy-4'-hydroxyphenyl)benzo[b]furan-3-carbaldehyde (XH-14) (Figure 1, 2), which has been widely used in China for the treatment of coronary heart diseases such as myocardial infarction and angina pectoris [18], was isolated from the plant Salvia miltorrhiza Bunge (Chinese name "Danshen"). Jun [19] obtained three XH-14 analogues whose anti-inflammatory effects were examined in lipopolysaccharide(LPS)-stimulated RAW 264-7 macrophages. The results showed that three structurally modified derivatives (Figure 1, 3a-3c) inhibited significantly the production of inflammatory mediator nitric oxide without showing cytotoxicity. Moreover, Nishi and coworkers synthesized a series of 2-phenylbenzofuran derivatives with both carboxy and 5- or 6-diphenylmethylcarbamoyl groups (Figure 1, 4a-4c), which showed inhibitory activities against both enzymes and were more active against human type I enzyme than against type II enzyme [20].

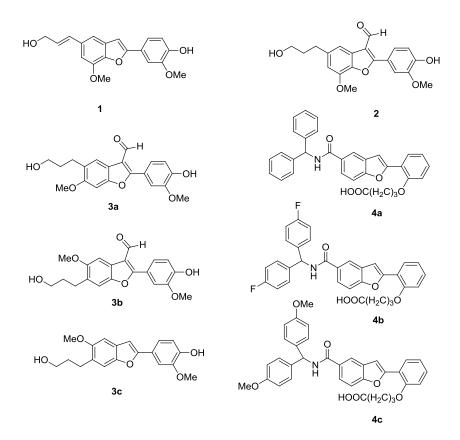
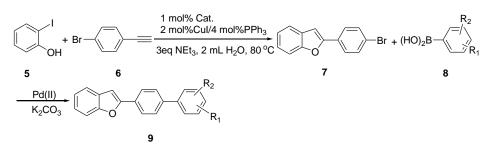


Figure 1. Relevant molecules with a 2-arylbenzo[*b*]furan moiety.

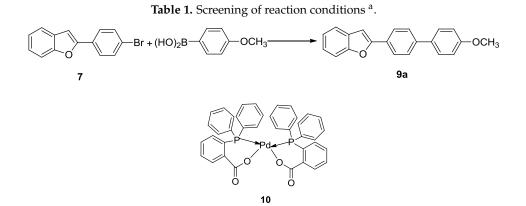
Motivated by the above-mentioned 2-arylbenzo[*b*]furan derivatives as valuable building blocks with a wide range of biological activities, to discover new potentially active agents, in this research, a series of novel benzofuran derivatives containing biaryl moiety were designed and synthesized. Biaryls are recurring functional groups in many natural products, pharmaceuticals and bioactive compounds [21–23]. Palladium-catalyzed cross-coupling of aryl halides with organoboronic acids, known as the Suzuki cross-coupling reaction, is a versatile and highly utilized reaction for the selective formation of carbon-carbon bonds, in particular for the synthesis of biaryls [24–28]. This paper describes the Suzuki reaction applied to the synthesis of novel benzofuran derivatives containing biaryl moiety.

#### 2. Results and Discussion

The designed novel benzofuran derivatives containing biaryl moiety (9) were prepared in two steps (Scheme 1). First, 2-(4-bromophenyl)benzofuran (7) was obtained following the method, Pd(II)/CuI/PPh<sub>3</sub>-co-catalyzed coupling-cyclization reaction of the commercially available 2-iodophenol (5) with 4-bromo-1-ethynylbenzene (6) in the presence of NEt<sub>3</sub> in water at 80 °C, reported by the Guo group [29]. Second, the optimal reaction conditions were studied by employing the Suzuki cross-coupling of 2-(4-bromophenyl)benzofuran (7) with 4-methoxyphenylboronic acid as model reaction for the synthesis of the 2-arylbenzo[*b*]furan derivatives. As can be seen in Table 1, we first examined the catalytic activity using common palladium salts PdCl<sub>2</sub> or Pd(OAc)<sub>2</sub> as catalyst in the presence of K<sub>2</sub>CO<sub>3</sub> in EtOH/H<sub>2</sub>O (1:1) at 80 °C, only moderate yields of 55% or 61% were achieved (Table 1, entries 1–2), but the reaction proceeded well in 91% yield in the presence of our newly developed Pd(II) complex catalyst (**10**) [30] (Table 1, entry 3). Compared to loading of catalyst 1 mol%–4 mol%, the yield was obviously enhanced to 97% when 3 mol% Pd(II) complex catalyst was used (Table 1, entry 5). The effects of base on the reaction were next examined. 28%, 40%, 53%, 78% and 63% yield of the desired product was obtained when using NEt<sub>3</sub>, NaF, NaHCO<sub>3</sub>, NaOH and  $Cs_2CO_3$  as a base, respectively (Table 1, entries 7–11). Replacing co-solvent EtOH/H<sub>2</sub>O (1:1) with H<sub>2</sub>O, EtOH, DMF or DMSO further optimized the reaction condition respectively, giving the product in only trace amounts (Table 1, entries 12–15). Further optimizations showed that increasing the reaction time did not improve the reaction outcome (Table 1, entries 17–21) and decreasing reaction temperature obtained poor yields (Table 1, entries 16–17).



Scheme 1. Synthesis of benzofuran derivatives containing biaryl moiety 9.



Entry	Catalyst	Loading of Catalyst (mol%)	Base (mmol)	Solvent (mL) (1:1)	Temperature (°C)	Time (h)	Yield <sup>b</sup> (%)
1	PdCl <sub>2</sub>	2	K <sub>2</sub> CO <sub>3</sub>	$EtOH + H_2O$	80	4	55
2	Pd(OAc) <sub>2</sub>	2	$K_2CO_3$	$EtOH + H_2O$	80	4	61
3	Pd(II) (10)	2	$K_2CO_3$	$EtOH + H_2O$	80	4	91
4	Pd(II) (10)	1	$K_2CO_3$	$EtOH + H_2O$	80	4	62
5	Pd(II) (10)	3	$K_2CO_3$	$EtOH + H_2O$	80	4	97
6	Pd(II) (10)	4	$K_2CO_3$	$EtOH + H_2O$	80	4	95
7	Pd(II) (10)	3	NEt <sub>3</sub>	$EtOH + H_2O$	80	4	28
8	Pd(II) (10)	3	NaF	$EtOH + H_2O$	80	4	40
9	Pd(II) (10)	3	KHCO3	$EtOH + H_2O$	80	4	53
10	Pd(II) (10)	3	NaOH	$EtOH + H_2O$	80	4	78
11	Pd(II) (10)	3	$Cs_2CO_3$	$EtOH + H_2O$	80	4	63
12	Pd(II) (10)	3	$K_2CO_3$	EtOH	80	4	32
13	Pd(II) (10)	3	K <sub>2</sub> CO <sub>3</sub>	H <sub>2</sub> O	80	4	0
14	Pd(II) (10)	3	$K_2CO_3$	DMSO	80	4	0
15	Pd(II) (10)	3	$K_2CO_3$	DMF	80	4	trace
16	Pd(II) (10)	3	K <sub>2</sub> CO <sub>3</sub>	$EtOH + H_2O$	40	4	13
17	Pd(II) (10)	3	K <sub>2</sub> CO <sub>3</sub>	$EtOH + H_2O$	60	4	47
18	Pd(II) (10)	3	$K_2CO_3$	$EtOH + H_2O$	80	1	71
19	Pd(II) (10)	3	K <sub>2</sub> CO <sub>3</sub>	$EtOH + H_2O$	80	2	93
20	Pd(II) (10)	3	K <sub>2</sub> CO <sub>3</sub>	$EtOH + H_2O$	80	3	95
21	Pd(II) (10)	3	K <sub>2</sub> CO <sub>3</sub>	$EtOH + H_2O$	80	5	98

<sup>a</sup> Reaction conditions: 0.05 mmol 2-(4-bromophenyl)benzofuran, 0.08 mmol 4-methoxyphenylboronic acid, 0.1 mmol base, 6 mL solvent, in air. <sup>b</sup> Isolated yield.

Then, under the best conditions, the use of different arylboronic acid for efficient synthesis of new 2-arylbenzo[*b*]furan derivatives was examined. The desired products were obtained in good to excellent yields (92%–98%) with substrates that contained electron-withdrawing and donating groups (Table 2, entries 1–4). The effect of steric hindrance was also tested with *ortho*-substituted boronic acid showing slightly lower yield (85%) (Table 2, entry 5).

Entry	Arylboronic Acid (8)	Product (9)	Yield <sup>b</sup> (%)	
1	H <sub>3</sub> CO-B(OH) <sub>2</sub>		97	
	8a	9a		
2	H <sub>3</sub> COC B(OH) <sub>2</sub> 8b		97	
3	B(OH)2		92	
	8c	9c		
4	B(OH) <sub>2</sub>		95	
	8d	9d		
5	B(OH)2		85	
	8e	9e		
6	F B(OH) <sub>2</sub>	F	78	
	8f	9f		
7	F F B(OH) <sub>2</sub>	F F	96	
	8g	9g		

 Table 2. Synthesis of new 2-arylbenzo[b]furan derivatives <sup>a</sup>.

<sup>a</sup> Reaction conditions: 0.05 mmol 2-(4-bromophenyl)benzofuran, 0.08 mmol arylboronic acid, 0.1 mmol K<sub>2</sub>CO<sub>3</sub>, 3% mmol Pd(II) (10), 6 mL EtOH +  $H_2O$  (1:1), 80 °C, 4 h, in air. <sup>b</sup> Isolated yield.

#### 3. Experimental

#### 3.1. General Information

Commercial reagents employed in the synthesis were analytical grade, obtained from Alfa Aesar (Ward Hill, MA, USA) and used as received without any prior purification. Silica gel GF254 (Qingdao Haiyang Chemical Co., Ltd., Qingdao, China) was used for analytical thin-layer chromatography (TLC) (glass coating 0.25 mm thick) using hexane and dichloromethane as the eluent. <sup>1</sup>H-NMR, <sup>13</sup>C-NMR spectra were recorded on a BRUKER DRX (400 MHz) spectrometer (Billerica, MA, USA) using tetramethylsilane as the internal standard and CDCl<sub>3</sub> or CD<sub>2</sub>Cl<sub>2</sub> as the solvent. Low-resolution mass-spectra were recorded on an Agilent gas chromatography mass spectrometry 7890A-5795C instrument. High-resolution mass spectra (HRMS) were obtained using Agilent 6210 ESI/TOF mass spectrometer (Santa Clara, CA, USA). Melting points were determined using a Mettler FP5 melting

point apparatus (Columbus, OH, USA) in open capillaries and were uncorrected. The <sup>1</sup>H-NMR, <sup>13</sup>C-NMR and HRMS for all the synthesized compounds are available in the supplementary materials.

#### 3.2. General Procedure for Suzuki Coupling

2-(4-Bromophenyl)benzofuran (0.05 mmol, 0.0137 g), palladium(II) (**10**) (0.0015 mmol, 0.0012 g),  $K_2CO_3$  (0.1 mmol, 0.0138 g) and relevant arylboronic acid (0.08 mmol) were dissolved in EtOH +  $H_2O$  (v/v = 1:1, 6 mL) and the resulting suspension stirred at 80 °C for 4 h. After cooling to ambient temperature brine (10 mL) was added to the mixture, the aqueous layer was extracted with dichloromethane (3 × 10 mL). The combined organic layers were dried (Na<sub>2</sub>SO<sub>4</sub>) and concentrated, and the residue was purified by thin layer chromatography to give the 2-arylbenzo[*b*]furan derivatives **9a–9g**.

2-(4'-*Methoxybiphenyl*-4-yl)*benzofuran* (**9a**). White powder m.p. 270–271 °C; <sup>1</sup>H-NMR (400 MHz, CDCl<sub>3</sub>):  $\delta$  7.92 (d, *J* = 8.0 Hz, 2H), 7.65 (d, *J* = 8.0 Hz, 2H), 7.60–7.51 (m, 4H), 7.27–7.25 (m, 2H), 7.04 (s, 1H), 7.01 (d, *J* = 8.0 Hz, 2H), 3.86 (s, 3H). <sup>13</sup>C-NMR (100 MHz, CDCl<sub>3</sub>):  $\delta$  159.4, 155.8, 154.9, 140.8, 132.9, 129.3, 128.7, 128.0, 126.9, 125.3, 124.2, 122.9, 120.8, 114.3, 111.1, 101.1, 55.3. GC-MS (EI): 300.1 ([M]<sup>+</sup>). HRMS (ESI) *m*/*z*: calcd for C<sub>21</sub>H<sub>16</sub>O<sub>2</sub> [M + H]<sup>+</sup> 301.1223; found 301.1227.

1-(4'-Benzofuran-2-ylbiphenyl-4-yl)ethanone (**9b**). White powder m.p. 273–275 °C; <sup>1</sup>H-NMR (400 MHz, CD<sub>2</sub>Cl<sub>2</sub>):  $\delta$  7.97 (d, *J* = 8.0 Hz, 2H), 7.91 (d, *J* = 8.0 Hz, 2H), 7.69 (d, *J* = 8.0 Hz, 4H), 7.55 (d, *J* = 8.0 Hz, 1H), 7.47 (d, *J* = 8.0 Hz, 1H), 7.25–7.15 (m, 2H), 7.05 (s, 1H), 2.53 (s, 3H). <sup>13</sup>C-NMR (100 MHz, CD<sub>2</sub>Cl<sub>2</sub>):  $\delta$  197.2, 155.3, 155.0, 144.6, 139.7, 136.1, 130.2, 129.1, 128.9, 127.5, 126.9, 125.3, 124.5, 123.0, 120.9, 111.0, 101.9, 26.4. GC-MS (EI): 312.2 ([M]<sup>+</sup>). HRMS (ESI) *m/z:* calcd for C<sub>22</sub>H<sub>16</sub>O<sub>2</sub> [M + H]<sup>+</sup> 313.1223; found 313.1219.

2-(4'-*Propylbiphenyl-4-yl)benzofuran* (**9c**). Pale yellow solid m.p. 244–246 °C; <sup>1</sup>H NMR (400 MHz, CDCl<sub>3</sub>):  $\delta$  7.91 (d, *J* = 8.4 Hz, 2H), 7.66 (d, *J* = 8.5 Hz, 2H), 7.57 (d, *J* = 10.0 Hz, 2H), 7.53 (dd, *J* = 9.3, 1.3 Hz, 2H), 7.32–7.19 (m, 4H), 7.03 (d, *J* = 0.5 Hz, 1H), 2.70–2.56 (m, 2H), 1.77–1.59 (m, 2H), 0.98 (t, *J* = 7.3 Hz, 3H). <sup>13</sup>C NMR (100 MHz, CDCl<sub>3</sub>):  $\delta$  155.80, 154.93, 142.25, 141.21, 137.75, 129.30, 129.08, 128.99, 127.23, 126.78, 125.31, 124.22, 122.94, 120.85, 111.15, 101.26, 37.72, 24.54, 13.88. GC-MS (EI): 312.1 ([M]<sup>+</sup>). HRMS (ESI) *m/z*: calcd for C<sub>23</sub>H<sub>20</sub>O [M + H]<sup>+</sup> 313.1587; found 313.1593.

2-(3'-Methylbiphenyl-4-yl)benzofuran (9d). Pale yellow solid mp 168–169 °C (lit. 162–164 °C [7]); <sup>1</sup>H-NMR (400 MHz, CDCl<sub>3</sub>):  $\delta$  7.93 (d, *J* = 8.0 Hz, 2H), 7.68 (d, *J* = 8.0 Hz, 2H), 7.59 (d, *J* = 8.0 Hz, 1H), 7.54 (d, *J* = 8.0 Hz, 2H), 7.35 (t, *J* = 12.0 Hz, 1H), 7.30–7.17 (m, 3H), 7.05 (s, 1H), 2.43 (s, 3H). <sup>13</sup>C-NMR (100 MHz, CDCl<sub>3</sub>):  $\delta$  155.7, 154.9, 141.4, 140.4, 138.4, 131.9, 129.3, 128.7, 128.3, 127.7, 127.4, 125.3, 124.2, 124.1, 122.9, 120.8, 111.1, 101.3, 21.5. GC-MS (EI): 284.1 ([M]<sup>+</sup>).

2-(2'-*Methylbiphenyl*-4-*yl*)*benzofuran* (**9e**). Pale yellow solid m.p. 80–81 °C; <sup>1</sup>H-NMR (400 MHz, CDCl<sub>3</sub>):  $\delta$  7.84 (d, *J* = 8.0 Hz, 2H), 7.53 (d, *J* = 8.0 Hz, 1H), 7.47 (d, *J* = 8.0 Hz, 1H), 7.35 (d, *J* = 8.0 Hz, 2H), 7.23–7.14 (m, 6H), 6.97 (s, 1H), 2.24 (s, 3H). <sup>13</sup>C-NMR (100 MHz, CDCl<sub>3</sub>):  $\delta$  154.8, 153.9, 141.2, 140.2, 134.3, 130.9, 129.4, 128.6, 128.2, 127.9, 126.4, 124.8, 123.6, 123.2, 121.9, 119.8, 110.1, 100.2, 19.4. GC-MS (EI): 284.1 ([M]<sup>+</sup>). HRMS (ESI) *m/z*: calcd for C<sub>21</sub>H<sub>16</sub>O [M + H]<sup>+</sup> 285.1274; found 285.1279.

2-(3',4'-*Difluorobiphenyl*-4-*yl*)*benzofuran* (**9f**). White powder m.p. 195–197 °C; <sup>1</sup>H-NMR (400 MHz, CDCl<sub>3</sub>):  $\delta$  7.93 (d, *J* = 8.5 Hz, 2H), 7.61 (d, *J* = 8.4 Hz, 2H), 7.60 (d, *J* = 8.3 Hz, 1H), 7.54 (d, *J* = 8.0 Hz, 1H), 7.43 (ddd, *J* = 11.5, 7.5, 2.2 Hz, 1H), 7.38–7.33 (m, 1H), 7.33–7.28 (m, 1H), 7.28–7.19 (m, 2H), 7.07 (s, 1H). <sup>13</sup>C-NMR (100 MHz, CDCl<sub>3</sub>):  $\delta$  155.27 (s), 154.96 (s), 150.58 (dd, *J* = 248.0, 12.8 Hz), 150.07 (dd, *J* = 248.8, 12.8 Hz), 139.01 (s), 137.54 (dd, *J* = 5.9, 3.9 Hz), 129.94 (s), 129.15 (s), 127.27 (s), 125.44 (s), 124.49 (s), 123.05 (s), 122.87 (dd, *J* = 6.2, 3.5 Hz), 120.97 (s), 117.64 (d, *J* = 17.2 Hz), 115.84 (d, *J* = 17.7 Hz), 111.20 (s), 101.78 (s). GC-MS (EI): 306.1 ([M]<sup>+</sup>). HRMS (ESI) *m/z:* calcd for C<sub>20</sub>H<sub>12</sub>F<sub>2</sub>O [M + Na]<sup>+</sup> 329.0748; found 329.0751.

2-(3',5'-Difluorobiphenyl-4-yl)benzofuran (**9g**). White powder m.p. 163–165 °C; <sup>1</sup>H-NMR (400 MHz, CDCl<sub>3</sub>):  $\delta$  7.93 (d, *J* = 8.5 Hz, 2H), 7.62 (d, *J* = 8.6 Hz, 2H), 7.59 (dd, *J* = 8.0, 0.7 Hz, 1H), 7.53 (br d,

J = 8.0 Hz, 1H), 7.35-7.27 (m, 1H), 7.27-7.21 (m, 1H), 7.19-7.09 (m, 2H), 7.07 (s, 1H), 6.80 (tt, J = 8.8, 2.3 Hz, 1H).<sup>13</sup>C-NMR (100 MHz, CDCl<sub>3</sub>):  $\delta$  163.38 (dd, J = 248.2, 13.1 Hz), 155.15 (s), 155.01 (s), 143.72 (t, J = 9.5 Hz), 138.69 (t, J = 2.5 Hz), 130.55 (s), 129.13 (s), 127.33 (s), 125.45 (s), 124.58 (s), 123.08 (s), 121.02 (s), 111.23 (s), 109.96-109.52 (m), 102.75 (t, J = 25.4 Hz), 102.02 (s). GC-MS (EI): 306.1 ([M]<sup>+</sup>). HRMS (ESI) <math>m/z: calcd for C<sub>20</sub>H<sub>12</sub>F<sub>2</sub>O [M + H]<sup>+</sup> 307.0929; found 307.0934.

#### 4. Conclusions

In summary, a series of novel benzofuran derivatives containing biaryl moiety were designed and synthesized. This work establishes that 2-(4-bromophenyl)benzofuran are suitable substrates for Suzuki cross-coupling reactions with relevant arylboronic acids. We found that in the presence of Pd(II) (**10**) as palladium catalyst, the Suzuki reactions proceed in relatively good yields in aqueous medium. This could provide a promising access to new heterobiaryl compounds, valuable building blocks for use in medicinal chemistry.

**Supplementary Materials:** The <sup>1</sup>H-NMR, <sup>13</sup>C-NMR and HRMS for all the synthesized compounds are available online.

Author Contributions: Data Curation, Q.C. and P.J.; Writing—Original Draft Preparation, Q.C.; Writing—Review & Editing, M.G. and P.J.; Project Administration, M.G. and J.Y.; Funding Acquisition, M.G. and J.Y.

**Funding:** This research was funded by the National Natural Science Foundation of China (Grant No. 51663009, 21063015) and Hainan Provincial Natural Science Foundation of China (Grant No. 20162017).

Conflicts of Interest: The authors declare no conflict of interest.

#### References

- 1. Donnelly, D.M.X.; Meegan, M.J.I. Comprehensive Heterocyclic Chemistry; Pergamon: New York, NY, USA, 1984.
- 2. Maddali, L.N.R.; Dheeraj, K.; Awasthi, J.B.T. Palladium-catalyzed cross-couplings of functionalized 2-bromobenzofurans for atom-economic synthesis of 2-arylbenzofurans using triarylbismuth reagents. *Tetrahedron Lett.* **2012**, *53*, 2662–2666.
- 3. Ruan, L.-B.; Shi, M.; Mao, S.-W.; Yu, L.-F.; Yang, F.; Tang, J. An efficient approach to construct 2-arylbenzo[*b*]furans from 2-methoxychalcone epoxides. *Tetrahedron* **2014**, *70*, 1065–1070. [CrossRef]
- 4. Pieters, L.; Van, D.S.; Gao, M.; Bai, R.; Hamel, E.; Vlietinck, A.; Lemière, G. Synthesis and biological evaluation of dihydrobenzofuran lignans and related compounds as potential antitumor agents that inhibit tubulin polymerization. *J. Med. Chem.* **1999**, *42*, 5475–5481. [CrossRef] [PubMed]
- Apers, S.; Paper, D.; Bùrgermeister, J.; Baronikova, S.; Dyck, S.V.; Lemière, G.; Vlietinck, A.; Pieters, L. Antiangiogenic activitity of synthetic dihydrobenzofuran lignans. *J. Nat. Prod.* 2002, 65, 718–720. [CrossRef] [PubMed]
- 6. Che, J.-X.; Li, J.-J.; Su, W.-K. Palladium-catalyzed tandem reaction of 2-hydroxyarylacetonitriles with sodium sulfinates: One-pot synthesis of 2-arylbenzofurans. *Org. Biomol. Chem.* **2014**, *12*, 4078–4083.
- 7. Mandali, P.K.; Chand, D.K. Palladium nanoparticles catalyzed synthesis of benzofurans by a domino approach. *Synthesis* **2015**, *47*, 1661–1668.
- 8. Sheen, W.-S.; Tsai, I.-L.; Teng, C.-M.; Chen, I.-S. Nor-neolignan and phenyl propanoid from Zanthoxylum ailanthoides. *Phytochemistry* **1994**, *36*, 213–235.
- Iwasaki, T.; Kondo, K.; Kuroda, T.; Moritani, Y.; Yamagata, S.; Sugiura, M.; Kikkawa, H.; Kaminuma, O.; Ikezawa, K. New selective PDE IV inhibitors as antiasthmatic agents. Synthesis and biological activities of a series of 1-aryl-2,3-bis(hydroxymethyl)naphthalene lignans. *J. Med. Chem.* 1996, 39, 2696–2704. [CrossRef] [PubMed]
- Gordaliza, M.; Castro, M.A.; Miguel del Corral, J.M.; López-Vázquez, M.L.; Feliciano, A.S.; Faircloth, G.T. In vivo immunosuppressive activity of some cyclolignans. *Bioorg. Med. Chem. Lett.* 1997, 7, 2781–2786. [CrossRef]
- 11. Gordaliza, M.; Faircloth, G.T.; Castro, M.A.; Miguel del Corral, J.M.; López-Vázquez, M.L.; Feliciano, A.S. Immunosuppressive cyclolignans. *J. Med. Chem.* **1996**, *39*, 2865–2868. [CrossRef] [PubMed]

- 12. Tsai, I.-L.; Hsien, C.-F.; Duh, C.-Y. Additional cytotoxic neolignans from persea obovatifolia. *Phytochemistry* **1998**, *48*, 1371–1375. [CrossRef]
- 13. Jenab, M.; Thompson, L.U. The influence of flaxseed and lignans on colon carcinogenesis and beta-glucuronidase activity. *Carcinogenesis* **1996**, *17*, 1343–1348. [CrossRef] [PubMed]
- Thompson, L.U.; Richard, S.E.; Orcheson, L.J.; Seidl, M.M. Flaxseed and its lignan and oil components reduce mammary tumor growth at a late stage of carcinogenesis. *Carcinogenesis* 1996, 17, 1373–1376. [CrossRef] [PubMed]
- 15. Thompson, L.U.; Seidl, M.M.; Ríchard, S.E.; Orcheson, L.J.; Fong, H.H.S. Antitumorigenic effect of a mammalian lignan precursor from flaxseed. *Nutr. Cancer* **1996**, *26*, 159–165. [CrossRef] [PubMed]
- 16. Lu, H.; Liu, G.-T. Antioxidant activity of dibenzocyclooctene lignans isolated from Schisandraceae. *Planta Med.* **1992**, *58*, 311–313. [CrossRef] [PubMed]
- 17. Zacchino, S.; Rodriguez, G.; Pezzenati, G.; Orellana, G. In Vitro evaluation of antifungal properties of 8.O.4'-neolignans. J. Nat. Prod. **1997**, 60, 659–662. [CrossRef] [PubMed]
- Sally, A.H.; Henning, L.; Peter, J.S. A new synthesis of the benzofuran adenosine antagonist XH-14. *Bioorg. Med. Chem. Lett.* 1997, 7, 3081–3084.
- 19. Hwang, J.W.; Choi, D.H.; Jeon, J.-H.; Kim, J.-K.; Jun, J.-G. Facile preparation of 2-arylbenzo[*b*]furan molecules and their anti-inflammatory effects. *Bull. Korean Chem. Soc.* **2010**, *31*, 965–970. [CrossRef]
- Ishibashi, K.; Nakajima, K.; Sugoika, N.; Sugiyama, M.; Hamada, T.; Horikoshi, H.; Nishi, T. Synthesis and 5α-reductase inhibitory activities of benzofuran derivatives with a carbamoyl group. *Bioorg. Med. Chem. Lett.* 1998, *8*, 561–566. [CrossRef]
- 21. Liu, S.-W.; Lv, M.-Y.; Xiao, D.-A.; Li, X.-G.; Zhou, X.-L.; Guo, M.-P. A highly efficient catalyst of a nitrogen-based ligand for the Suzuki coupling reaction at room temperature under air in neat water. *Org. Biomol. Chem.* **2014**, *12*, 4511–4516. [CrossRef] [PubMed]
- 22. Guo, M.-P.; Jian, F.-F.; He, R. The air-stable and highly efficient P, N-chelated palladium(II) complexes as catalysts for the Suzuki cross-coupling reaction at room temperature. *Tetrahedron Lett.* **2006**, *47*, 2033–2036. [CrossRef]
- 23. Guo, M.-P.; Jian, F.-F.; He, R. Cross-coupling reactions catalyzed by P, O chelate palladium complexes at room temperature. *Tetrahedron Lett.* **2005**, *46*, 9017–9020. [CrossRef]
- 24. Li, J.-X.; Yang, S.-R.; Wu, W.-Q.; Jiang, H.-F. Recent advances in Pd-catalyzed cross-coupling reaction in ionic liquids. *Eur. J. Org. Chem.* **2018**, *11*, 1284–1306. [CrossRef]
- Veisi, H.; Mirshokraie, S.A.; Ahmadian, H. Synthesis of biaryls using palladium nanoparticles immobilized on metformine-functionalized polystyrene resin as a reusable and efficient nanocatalyst. *Int. J. Biol. Macromol.* 2018, 108, 419–425. [CrossRef] [PubMed]
- 26. Irene, M.; Oscar, N. Recent developments in the Suzuki-Miyaura reaction: 2010–2014. *Molecules* 2015, 20, 7528–7557.
- Hu, H.-N.; Ge, C.-H.; Zhang, A.-J.; Ding, L.-S. Synthesis of novel 3,5-dichloro-2-arylpyridines by palladium acetate-catalyzed ligand-free Suzuki reactions in aqueous media. *Molecules* 2009, 14, 3153–3160. [CrossRef] [PubMed]
- 28. Malose, J.M.; Mamasegare, M.M. One-pot synthesis of 2,3,4-triarylquinolines via Suzuki-Miyaura cross-coupling of 2-aryl-4-chloro-3-iodoquinolines with arylboronic acids. *Molecules* **2010**, *15*, 7423–7437.
- Jiang, P.L.; Guo, M.P.; Fu, L.Q.; Wen, Y.J.; Shen, X.L.; Zhou, L.J. [(PhCH<sub>2</sub>O)<sub>2</sub>P(CH<sub>3</sub>)<sub>2</sub>CHNCH(CH<sub>3</sub>)<sub>2</sub>]<sub>2</sub>PdCI<sub>2</sub>/CuI as cocatalyst for coupling-cyclization of 2-iodophenol with terminal alkynes in water. *Catalysts* 2018, *8*, 136. [CrossRef]
- 30. Guo, M.P.; Jian, F.F.; He, R. Efficient synthesis of fluorinated biphenyl derivatives via Pd-catalyzed Suzuki coupling reactions in aqueous solvents at room temperature. *J. Fluor. Chem.* **2006**, 127, 177–181. [CrossRef]

Sample Availability: Samples of the compounds are not available from the authors.



© 2018 by the authors. Licensee MDPI, Basel, Switzerland. This article is an open access article distributed under the terms and conditions of the Creative Commons Attribution (CC BY) license (http://creativecommons.org/licenses/by/4.0/).