Check for updates

OPEN ACCESS

EDITED BY Shuxin Li, Temple University, United States

REVIEWED BY

Michael G. Fehlings, Toronto Western Hospital, Canada Gayatri Saberwal, Institute of Bioinformatics and Applied Biotechnology, India

*CORRESPONDENCE Jennifer N. Dulin idulin@bio.tamu.edu

SPECIALTY SECTION

This article was submitted to Cellular Neuropathology, a section of the journal Frontiers in Cellular Neuroscience

RECEIVED 24 June 2022 ACCEPTED 15 August 2022 PUBLISHED 07 September 2022

CITATION

Dietz VA, Roberts N, Knox K, Moore S, Pitonak M, Barr C, Centeno J, Leininger S, New KC, Nowell P, Rodreick M, Geoffroy CG, Stampas A and Dulin JN (2022) Fighting for recovery on multiple fronts: The past, present, and future of clinical trials for spinal cord injury. *Front. Cell. Neurosci.* 16:977679. doi: 10.3389/fncel.2022.977679

COPYRIGHT

© 2022 Dietz, Roberts, Knox, Moore, Pitonak Barr Centeno Leininger New Nowell, Rodreick, Geoffroy, Stampas and Dulin. This is an open-access article distributed under the terms of the Creative Commons Attribution License (CC BY) The use distribution or reproduction in other forums is permitted, provided the original author(s) and the copyright owner(s) are credited and that the original publication in this journal is cited, in accordance with accepted academic practice. No use, distribution or reproduction is permitted which does not comply with these terms.

Fighting for recovery on multiple fronts: The past, present, and future of clinical trials for spinal cord injury

Valerie A. Dietz¹, Nolan Roberts¹, Katelyn Knox¹, Sherilynne Moore¹, Michael Pitonak¹, Chris Barr², Jesus Centeno², Scott Leininger², Kent C. New², Peter Nowell², Matthew Rodreick², Cedric G. Geoffroy^{3,4}, Argyrios Stampas⁵ and Jennifer N. Dulin^{1,4*}

¹Department of Biology, Texas A&M University, College Station, TX, United States, ²Unite 2 Fight Paralysis, Minneapolis, MN, United States, ³Department of Neuroscience and Experimental Therapeutics, Texas A&M University, College Station, TX, United States, ⁴Texas A&M Institute for Neuroscience, Texas A&M University, College Station, TX, United States, ⁵Department of Physical Medicine and Rehabilitation, UTHealth Houston McGovern Medical School, Houston, TX, United States

Through many decades of preclinical research, great progress has been achieved in understanding the complex nature of spinal cord injury (SCI). Preclinical research efforts have guided and shaped clinical trials, which are growing in number by the year. Currently, 1,149 clinical trials focused on improving outcomes after SCI are registered in the U.S. National Library of Medicine at ClinicalTrials.gov. We conducted a systematic analysis of these SCI clinical trials, using publicly accessible data downloaded from ClinicalTrials.gov. After extracting all available data for these trials, we categorized each trial according to the types of interventions being tested and the types of outcomes assessed. We then evaluated clinical trial characteristics, both globally and by year, in order to understand the areas of growth and change over time. With regard to clinical trial attributes, we found that most trials have low enrollment, only test single interventions, and have limited numbers of primary outcomes. Some gaps in reporting are apparent; for instance, over 75% of clinical trials with "Completed" status do not have results posted, and the Phase of some trials is incorrectly classified as "Not applicable" despite testing a drug or biological compound. When analyzing trials based on types of interventions assessed, we identified the largest representation in trials testing rehab/training/exercise, neuromodulation, and behavioral modifications. Most highly represented primary outcomes include motor function of the upper and lower extremities, safety, and pain. The most highly represented secondary outcomes include quality of life and pain. Over the past 15 years, we identified increased representation of neuromodulation and rehabilitation trials, and decreased representation of drug trials. Overall, the number of new clinical trials initiated each year continues to grow, signifying a hopeful future for the clinical treatment of SCI. Together, our work provides a comprehensive glimpse into the past, present, and future of SCI clinical trials, and suggests areas for improvement in clinical trial reporting.

KEYWORDS

clinical trial, spinal cord injury, systematic analysis, trends, outcomes, interventions

Introduction

Spinal cord injury (SCI) is a devastating event, typically resulting in lifelong neurological deficits, which affects an estimated 253,000-378,000 persons in the US alone (National Spinal Cord Injury Statistical Center, 2022). Individuals living with SCI and their loved ones face physical, emotional, social, and financial strain. It is estimated that the lifetime cost of SCI ranges from \$1.2 to \$5.4 million USD per person, with 30% of people undergoing re-hospitalizations one or more times during any given year following injury (National Spinal Cord Injury Statistical Center, 2022). To date, a large number of clinical trials have been initiated in an effort to improve the lives of individuals with SCI. However, there remain no FDA-approved treatments that can even partially improve neurological dysfunction after injury (Ahuja et al., 2016, 2017a, 2020; Elizei and Kwon, 2017; Hachem et al., 2017). In recent years, the establishment of various animal models has redefined our understanding of the mechanisms underlying SCI pathophysiology (Jakeman et al., 2000; Metz et al., 2000; Basso, 2004; Iwanami et al., 2005; Nout et al., 2012; Cheriyan et al., 2014; Kwon et al., 2015; Sharif-Alhoseini et al., 2017; Alizadeh et al., 2019; Fouad et al., 2020b). In addition, novel engineering applications ranging from cellular reprogramming (Fehlings and Vawda, 2011; Khazaei et al., 2016; Bartlett et al., 2020), to the development of sophisticated technology (Collinger et al., 2013; Courtine and Sofroniew, 2019; Squair et al., 2021), have opened new promising therapeutic avenues.

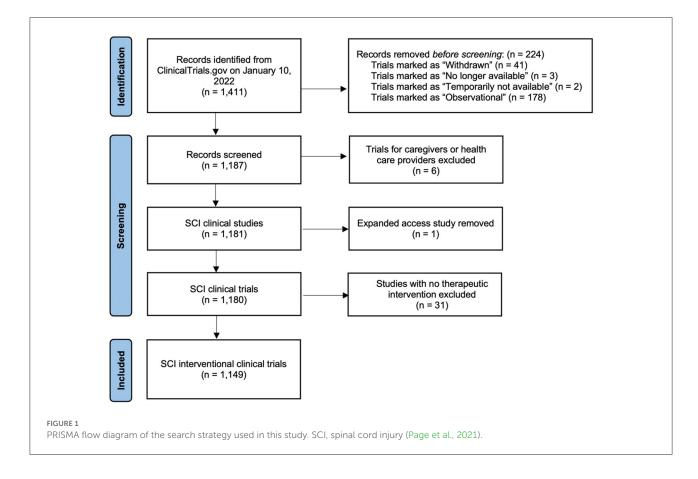
Since 2016, the National Institutes of Health has spent over \$530 million on SCI research, and a substantial portion of that has gone toward supporting SCI clinical studies. Indeed, in 2021 more than 25% of NIH-funded projects related to spinal cord injury involved human subjects as reported by report.nih.gov/funding/categorical-spending#/. While there is still no FDA-approved, proven effective treatment for SCI, some clinical studies have shown great promise, and research priorities of individuals living with SCI have been identified (Anderson, 2004). There have been several excellent reviews published discussing advances in key areas of SCI therapeutics, such as stem cell transplantation and neuromodulation (Hawryluk et al., 2008; Gensel et al., 2011; James et al., 2018; Hofer and Schwab, 2019; Bartlett et al., 2020; Platt et al., 2020). However, these reviews typically focus on outcomes and not general conclusions about the priorities, or evolution, of SCI clinical trials. To address this, we have conducted a systematic review of 1,149 SCI clinical trials using data extracted from ClinicalTrials.gov and annotated by a team of investigators. We reviewed clinical trial characteristics including enrollment, phase, results, status, types and numbers of interventions and primary/secondary outcomes, as well as trends over time for the past 15 years. Collectively, this data provides the first comprehensive, systematic analysis of spinal cord injury clinical trials that will be of broad use for researchers, community members, and clinicians. Ultimately, the insights gained from this information highlight the need to continue pushing toward therapeutic interventions in such a way that is more efficient, held to higher reporting standards, and is overall more informative to the broad community.

Methods

Search parameters and exclusion criteria

On January 10, 2022, a search was performed on ClinicalTrials.gov using "spinal cord injuries" as the keyword under the "Condition or disease" category. This broad search resulted in 1,411 clinical trials. We downloaded and exported all 1,411 studies with all available data columns as tab-delimited text files. The exported 'raw' data included the following data categories: Rank, NCT Number, Title, Acronym, Status, Study Results, Conditions, Interventions, Outcome Measures, Sponsor/Collaborators, Gender, Age, Phases, Enrollment, Funded Bys, Study Type, Study Designs, Other IDs, Start Date, Primary Completion Date, Completion Date, First Posted, Results First Posted, Last Update Posted, Locations, Study Documents, and URL. Data was reviewed, classified, and annotated by a team of six investigators (V.A.D., N.R., K.K., S.M., M.P., J.N.D.), with each clinical trial listing reviewed by at least two independent investigators. Any discrepancies during this process were resolved through consultation between the reviewing investigators and a third reviewer from the team.

Prior to screening, we first excluded listings with Status that was classified as "Withdrawn," "No longer available," or "Temporarily unavailable," as well as trials that were classified as Study Type "Observational" (Figure 1). Clinical trials with the status "Withdrawn" are defined by ClinicalTrials.gov as a trial that ended early before enrolling its first patient. Next, we excluded clinical trial listings that were targeted toward caregivers or healthcare providers, but not individuals with SCI.



We removed one listing that was not a clinical trial but rather an expanded access program for an investigational new drug. Finally, we refined the list of clinical trials to exclude those that did not include a therapeutic intervention (intended to have a therapeutic or beneficial effect on patients with SCI), as judged by the investigating team. This led to the exclusion of trials that were focused on generation or validation of a diagnostic tool, identification of biomarkers, or development of an intervention without testing the effects of the intervention. A total of 262 clinical trial listings were excluded based on these criteria, leaving 1,149 clinical trials used for analysis.

Clinical trial annotation and classification

We generated categories for interventions and outcomes based on common themes that emerged upon reviewing the list of clinical trials. Categories are defined with examples in Tables 1, 2. For intervention type, we formulated 14 unique categories: Acupuncture/needle therapy, Antibody therapy, Assistive/wearable technology, Behavioral, Biomaterials transplantation, Cell or tissue transplantation, Drug, Implanted/internal medical device, Nerve transfer/tendon transfer, Neuromodulation/electrical stimulation, Radiation

therapy/laser therapy, Rehab/training/exercise, Surgical intervention/medical procedure, and Other (Table 1). The "Drug" category was further broken down into 15 subcategories according to the class or group of drug being tested. For types of primary and secondary outcome measures, we formulated 37 unique categories: Activity Level, Autonomic dysreflexia, Biomechanics/kinematics, Bladder function/bladder health, Blood pressure/cardiovascular function, Body mass/composition, Bone health, Bowel function/bowel health, Cognition, Depression/Anxiety, Employment/occupational performance, Fatigue, Fertility/sexual function, Independence, Medical imaging, Metabolism, Motor (lower extremities/locomotor function), Motor (not specified), Motor (trunk), Motor (upper extremities/hand function), Muscle and/or nerve function, Neurological score, Pain, Pharmacokinetics, Pressure injuries/pressure sores/wound healing, Psychological/social, Pulmonary function/breathing/cough, Quality of life, Safety, Sensory function, Sleep, Spasticity, Survival, Thermoregulation, Usability/feasibility/satisfaction of the intervention, Wheelchair propulsion/mobility, and Other (Table 2).

The 1,149 clinical trials that met our inclusion criteria were then annotated according to the types of interventions used and the types of primary and secondary outcomes

Intervention type	Definition and examples
Acupuncture/needle therapy	Definition: Puncturing or pricking the skin with needles as a therapeutic practice.
Antibody therapy	Definition: Treatment with a monoclonal antibody.
Assistive/wearable technology	Definition: Any technology that is worn on the person or used by the person, which does not provide electrical stimulation or
	directly modulate the nervous system.
	Examples: Wearable garments, robotic gloves, prosthetics, orthoses, vibration/mechanical stimulation devices, CPAP,
	tongue-control devices, exoskeleton, adaptive robotic devices, adapted furniture, adapted environment.
Behavioral	Definition: Interventions that require the individual to modify their behavior, either short-term (during a study visit) or
	long-term (at home throughout the duration of the study), to produce a desired therapeutic effect.
	Examples : Phone apps, wellness or therapy groups, telemedicine programs, counseling programs, music therapy, educational
	programs, community programs, modifying diet or exercise routines, self-management routines, cognitive
	behavioral therapy, hypnosis, virtual reality programs presenting a different environment, visual illusions (e.g.,
	phantom hand).
Biomaterials transplantation	Definition: Transplantation of a bioengineered material or biological scaffold, which may or may not contain cells or tissue,
	into the spinal cord.
	Examples: NeuroRegen scaffold, polyethylene glycol, hyaluronic acid.
Cell or tissue transplantation	Definition: Transplantation of living tissue or cells, either into the spinal cord or somewhere else into the body. This excludes biomaterials.
	Examples: Neural stem cells, bone marrow stem cells, mesenchymal stem cells, umbilical cord blood-derived cells, Schwann
	cells, oligodendrocyte precursor cells.
Drug	Definition: A pharmaceutical compound, medicine, supplement, or biological compound that is ingested or delivered into the
	body. Definitions for some of the subcategories are included below.
	Subcategories: Adenosine receptor agonist/antagonist: A compound that modulates activity of
	adenosine receptors.
	Adrenergic receptor agonist/antagonist: A compound that modulates activity of adrenergic receptors.
	Anti-inflammatory: Non-steroidal anti-inflammatory drugs.
	Antibiotic
	Botulinum toxin
	Cannabinoid : Natural or synthetic compounds within the cannabinoid family.
	Growth factor : Recombinant growth factor such as FGF, EGF, NGF, BDNF.
	Herbal/natural/supplement: Includes vitamins, homeopathic treatments, probiotics, dietary supplements,
	herbal supplements.
	Hormone
	Lidocaine
	Neuromodulatory: A drug, not falling into the other subcategories, that exerts a direct effect on the nervous
	system; examples include neurotransmitter reuptake inhibitor or a compound that mimics the effect of
	a neurotransmitter.
	Opioid
	Statin
	Vasoactive: A drug that exerts effects on blood vessel dilation/constriction and blood pressure.
	Other: Any drug not falling into one of these subcategories.
Implanted/internal medical device	Definition: An implanted device that is worn inside the body, but does not provide electrical stimulation. This does not include
	software or assistive devices that are not worn, or worn on the outside of the body. The implanted device can either
	be permanent or removable.
	Examples : Indwelling catheters, bowel irrigation devices, recording or monitoring devices, colonic tubes, implanted array to
	monitor but not stimulate brain activity.
Nerve transfer/tendon transfer	Definition : A surgical procedure in which either nerves or tendons are surgically cut and transferred to another nerve or
	muscle.
Norman a dulation (alertai anl	
Neuromodulation/electrical	Definition: An intervention in which electrical or magnetic stimulation is used to elicit activity of the nervous system.
stimulation	Electrodes or electrical fields can be used. The effect is that some part of the nervous system is stimulated.
	Examples: Functional electrical stimulation, epidural stimulation, peripheral nerve stimulation, transcranial magnetic
	stimulation, direct current stimulation, transcutaneous stimulation, transcranial stimulation with ultrasound.

(Continued)

TABLE 1 (Continued)

Intervention type	Definition and examples
Radiation therapy/laser therapy	Definition: Treatment with ionizing radiation, UV light, X-ray, or lasers.
Rehab/training/exercise	Definition: Any type of intervention comprised of exercise, activity-based training, or physical rehabilitation.
	Examples: Exoskeleton-mediated walking, treadmill training, stepping training, walking training, upper limb cycling,
	intermittent hypoxia, breathing training, high-intensity interval training, exercise regimens, passive
	motion exercises.
Surgical intervention/medical	Definition: Surgical manipulations, surgical interventions, medical procedures, or procedure done during a spinal cord
procedure	decompression surgery, except for nerve and tendon transfers. The surgery or procedure must be the primary
	intervention to be performed/evaluated.
	Examples: Surgical decompression, controlled surgical lesions of the nervous system, bladder surgeries, comparing or
	validating different methods of performing surgery, sustained induced hypertension/hypotension,
	hypothermia, bronchoscopy.
Other	Definition: Any intervention that does not clearly fit into the above categories.
	Examples: Passive heat stress, hypothermia, extracorporeal shockwave therapy, ischemic conditioning.

List of 14 classes of intervention used to classify spinal cord injury clinical trials. Each intervention type is defined and in some cases, examples of interventions are listed. Note that the "Drug" category encompasses 15 subcategories for different types of drugs and biological compounds.

assessed (Supplementary Table 1). For each trial, annotation was performed by at least two independent investigators. Only the information that was listed on the ClinicalTrials.gov webpage for a given clinical trial was used to categorize interventions and outcomes; no outside information (for example, information on other websites or published papers) was used to annotate trials. Interventions, primary outcome measures, and secondary outcome measures were annotated independently of each other, using the information available on the provided URL. If a clinical trial used multiple intervention types, each intervention type was listed once. For a given trial, if multiple outcome measures fell into the same category, that category was listed only once as an outcome for that trial. For example, a trial that lists several different measures of sexual function under Primary Outcomes on ClinicalTrials.gov would have "Fertility/sexual function" listed only once as a primary outcome type in our dataset. Primary and secondary outcomes are independent from one another, so it is possible that, e.g., "Fertility/sexual function" could be listed once under primary outcomes and once under secondary outcomes.

Results

General attributes and demographics of spinal cord injury clinical trials

Of the 1,411 clinical trial listings identified, we excluded 262 trials that did not meet our eligibility criteria (Figure 1). We identified a total of 1,149 interventional clinical trials for

spinal cord injury listed on ClinicalTrials.gov from 1996 to 2021, which we annotated according to types of intervention and outcome measures (Supplementary Table 1). We first analyzed general demographics and other attributes of the clinical trial data. We found that the numbers of new clinical trials per year have steadily increased over time, with 50% of all SCI clinical trials initiated between 2016 and 2021 (Figure 2A). In 2021, 112 new clinical trials were initiated, the most of any year in history.

We next analyzed enrollment. ClinicalTrials.gov lists either estimated enrollment or actual enrollment; however, it is not clear whether estimated enrollments were actually met for most listings, if results are not posted. The majority of clinical trials have low enrollments; 73.0% of trials had enrollment of 50 subjects or less (Figure 2B). Notably, only 9 of the 1,149 clinical trials had enrollment of over 500 participants. Among these were studies examining behavioral community wellness programs on the effects of lifestyle changes and transitions after injury (e.g., NCT03653390, "A Community Wellness Program for Adults Living With Long-term Physical Disability"; NCT02746978, "A Patient-centered Approach to Successful Community Transition After Catastrophic Injury"), as well as prospective studies examining the effects of surgical manipulations on outcomes such as survival rate (NCT01188447, "Evaluation of the Safety of C-Spine Clearance by Paramedics"; NCT03632005, "Negative Pressure Wound Therapy vs. Sterile Dressing for Patients Undergoing Thoracolumbar Spine Surgery"). Only three clinical trials ranked in the top 20 of enrollment are focused on testing the effects of experimental interventions (methylprednisolone,

TABLE 2 Outcome measure categories.

Outcome type	Definition and examples
Activity level	Definition: Assessments of physical activity level.
	Examples: Level of physical activity; the Physical Activity Scale for Individuals with Physical Disabilities (PASIPD);
	Physical Activity Questionnaire for People with Spinal Cord Injury (LTPAQ-SCI), International Physical Activity Questionnaire.
Autonomic dysreflexia	Definition : Adverse events resulting from overactivity of the autonomic nervous system in response to stimulation. This does not include autonomic function-related outcomes such as autonomic classification, autonomic control of respiratory or cardiovascular function.
Biomechanics/kinematics	Definition : Measurements of joint position, joint angles, torque, forces, and/or movement of the limbs during motor activity.
	Examples : Torque, resistance to stretching, degrees of flexion/extension of the arm or leg muscles, foot trajectory, propulsion, echogenicity ratio, load, contact time, muscle activity patterns during motion, joint forces.
Bladder function/bladder health	Definition: Measurements of bladder function or bladder health.
	Examples: Bladder filling, bladder voiding, bladder emptying, bladder pressure, compliance, leakage, frequency of
	urination, frequency of catheterization, neurogenic bladder, urinary tract infections.
Blood pressure/cardiovascular function	Definition: Measurements of blood flow, blood pressure, or heart function.
	Examples: Blood pressure, systolic blood pressure, hypotension, hypertension, heart rate, cerebral blood flow,
	arterial stiffness, Cerebral Vascular Resistance Index, VO_2 peak (peak oxygen consumption), autonomic
	control of cardiovascular function, head-up tilt test, aerobic capacity.
Body mass/composition	Definition: Assessments of body mass or body composition.
	Examples: Body weight, body mass index, whole body skeletal muscle and fat mass, percentage of body fat, fat
	mass/fat-free mass.
Bone health	Definition : Assessments of bone health.
	Examples: Bone mineral density, bone health, bone mass, DXA scanning, osteoporosis, fracture, integral volumetric
	bone mineral content.
Bowel function/bowel health	Definition : Assessments of bowel function or health.
	Examples: Bowel function, bowel emptying, frequency of bowel movements, bowel management, bowel care
	routine, constipation, Knowles Eccersley Scott Symptom (KESS), Patient Assessment of Constipation
	Quality Of Life scale (PAC-QOL), Neurogenic Bowel Dysfunction (NBD) score.
Cognition	Definition: Assessments of cognitive ability.
	Examples: Memory, d2 Test of attention, any cognitive tests including, verbal learning test, word association tests,
	Stroop test, Cognitive Functioning as Measured by PASAT, Performance on Cognition Battery Tests,
	Performance on tests of information processing (WAIS-IV and Digit Span) and working memory (SDMT).
Depression/anxiety	Definition: Assessments of depression and/or anxiety.
	Examples: Depression symptoms, Anxiety symptoms, Hamilton Depression Rating Scale, HAM-D, 16-Item Quick
	Inventory of Depressive Symptomatology-Self Report (QIDS-SR16), Depression Scale of the Patient
	Health Questionnaire (PHQ-9), Change in Patient Health Questionnaire-9 for measure of patient
	depression severity.
Employment/occupational performance	Definition: Assessments or indices of employment or performance of occupational tasks.
	Examples: Ability to perform occupational tasks, rate or success in employment, perform work-related tasks,
	Canadian Occupational Performance Measurement (COPM).
Fatigue	Definition: Assessments of physical or cognitive fatigue or exertion level.
	Examples: Physical fatigue, cognitive fatigue, exertion level, perceived exertion, muscle fatigue.
Fertility/sexual function	Definition: Assessments of sexual function, sexual health, or fertility.
	Examples: Sexual health, sexual function, male sexual function, female sexual function, sexual quality of life, sexual
	dysfunction, fertility, sperm count, sperm viability, sperm health, ejaculation, erectile function, best
	method to obtain semen.

(Continued)

TABLE 2 (Continued)

Outcome type	Definition and examples
Independence	Definition : Assessments of the subject's level of independence in daily life.
	Examples: Independence, Spinal Cord Independence Measure (SCIM or SCIM-III), Spinal Cord Independence
	Measure-Self Reported (SCIM-SR), Craig Handicap Assessment and Reporting Technique (CHART),
Medical transform	Functional Independence Measure (FIM), Wheelchair independence, performance of daily tasks.
Medical imaging	Definition : Non-invasive measurements of brain activity or anatomical parameters.
Metabolism	Examples : Functional magnetic resonance imaging (fMRI), BOLD signal, MRI, X-ray, CT scan, DXA scan.
Metabolism	Definition : Assessments of body metabolism at the molecular level. Examples : Metabolic health, metabolism, resting metabolic rate, measurement of metabolites in the blood plasma
	or other body fluids, expression of gene products or metabolites, fasting insulin, fasting glucose,
	hemoglobin, insulin or glucose sensitivity, oxygen uptake, lipid measurements, circulating markers,
	inflammatory markers, blood assays, metabolic panels, energy expenditure.
Motor (lower extremities/locomotor	Definition: Assessments of lower body motor functions such as walking, ambulation, stepping, standing, or any other
function)	motor function of the lower extremities.
	Examples: Ten meter walk test, 6 minute walk test, WICSI-II, FIM gait score, Spinal Cord Injury Functional
	Ambulation Index (SCI-FAI), Berg Balance Scale (BBS), Lower-Extremity Motor Scores (LEMS), walking
	function, stepping function, standing, sit-to-stand.
Motor (not specified)	Definition : Assessments of motor function that are not specified as lower body, upper body, or trunk function.
	Examples : Strength, voluntary movement, task completion, physical function, motor function.
Motor (trunk)	Definition : Assessments of trunk motor function including trunk stability, trunk coordination, and sitting balance.
Motor (upper extremities/hand function)	Definition : Assessments of upper body and arm/hand motor functions.
·	Examples : Graded Redefined Assessment of Strength, Sensibility, and Prehension (GRASSP) strength subscale,
	upper extremity muscle strength, Manual Muscle Testing (MMT), Hand Held Dynamometry (HHD),
	Grasp-Release Test, Activities of Daily Living Test, hand grasp, grip strength, upper motor strength,
	Disabilities of Arm, Shoulder, and Hand (DASH) scores, Michigan Hand Questionnaire (MHQ), Hand
	Function Tests.
Muscle and/or nerve function	Definition: Physiological assessments of muscle, nerves, and reflexes; not including motor functional outcomes.
	Examples: Muscle area, muscle cross-sectional area, motor evoked potentials (MEPs), H-reflex, nerve conduction
	velocity, muscle stretch reflexes, reflex activity, excitability, muscle activation, resting motor threshold
	(RMT), Physiology Measurements, electromyography (EMG), Single pulse transcranial magnetic
	stimulation, nerve action potential latency of nerve conduction studies.
Neurological score	Definition: This is a specific terminology that refers to the scores of a neurological exam or the level/degree of
	neurologic lesion.
	Examples: The ASIA impairment scale (AIS) score, the International Standards for Neurological Classification of
	Spinal Cord Injury (ISNC-SCI) exam.
Pain	Definition: Assessments of pain or pain relief.
	Examples: Pain reduction, Pain severity, Pain interference on quality of life, Mean Pain Intensity, Numeric Rating
	Scale (NRS), Neuropathic pain scale, International Basic Pain Dataset, mechanical allodynia,
	Patient-generated Index (PGI), Pain unpleasantness, Wheelchair User's Shoulder Pain Index (WUSPI),
	musculoskeletal pain.
Pharmacokinetics	Definition: Measurements of drug pharmacokinetics.
	Examples: Tolerability, blood serum and cerebrospinal fluid (CSF) levels of the drug, Pharmacokinetic (PK) profile,
	dosing concentration and drug levels over time, Area Under the Concentration-Time Curve.
Pressure injuries/pressure sores/wound	Definition : Measurements of pressure injuries, sores, or ulcers, or related parameters.
healing	Examples : Incidence of pressure ulcers/injuries/sores, wound healing, skin irritation, pressure on skin, bleeding.
Psychological/Social	Definition : Assessments of psychological and/or social health and well-being, not related to depression/anxiety.
	Examples : Mood, loneliness, Neuropsychological Tests, social integration, caregiver burden, social problem solving,
	self-esteem, life satisfaction, self-efficacy, social connectedness, perceived stress, The Ways of Coping
	Scale- Revised (WOC-R), Community Integration Questionnaire (CIQ), Stage of change Scales
	(SOC), resilience.

TABLE 2 (Continued)

Outcome type	Definition and examples
Pulmonary function/breathing/cough	Definition: Assessments of lung function, breathing, or cough.
	Examples: Pulmonary function, postoperative pulmonary complications, Lung volume, lung capacity, air flow,
	airway pressure, respiratory motor control, inspiratory/expiratory pressure, inspiratory/expiratory
	duration, inspiratory/expiratory function, autonomic control of respiratory function, forced vital
	capacity (FVC), peak inspiratory/expiratory flow, Exhaled Breath Condensate, forced expiratory volume,
	peak cough flow.
Quality of life	Definition: Questionnaires or surveys that allow the patient to self-assess their quality of life (QoL) and/or overall
	satisfaction with life.
	Examples: Quality of Life Index SCI version (QOLI-SCI), quality of life, satisfaction with life, Satisfaction with Life
	Scale (SWLS), Life satisfaction Checklist (LiSat-11), World Health Organization Quality of Life
	(WHQOL), RAND-36 questionnaire to measure health-related quality of life, Quality of Life on the SCI
	QL-23, EuroQoL.
Safety	Definition: This refers to the safety of the intervention being tested. Safety may be assessed by the number or
	frequency of adverse events (hospital visits, complications, infections, toxicity).
Sensory function	Definition: Assessments of sensory function or sensation anywhere in the body, except for pain.
	Examples: Pinprick sensory test (sharp vs. dull with a safety pin), touch sensory test (with a cotton ball), sensory
	discrimination, Sensation of urinary bladder filling, sensation in the legs, Thermal sensation, sensory
	examination, Graded Redefined Assessment of Strength, Sensation and Prehension (GRASSP), Semmes
	Weinstein monofilament sensation test.
Sleep	Definition: Assessments of sleep quality.
	Examples : Sleep quality, sleep apnea, apnea index.
Spasticity	Definition: Assessments of spasticity.
	Examples: Participant reported spasticity, severity of spasticity, Modified Ashworth Scale (MAS), Portable Spasticity
	Assessment Device (PSAD), Modified Penn Spasticity scale, Spinal Cord Injury Spasticity Evaluation
	Tool (SCI-SET).
Survival	Definition: Survival of patients at defined timepoints after treatment.
Thermoregulation	Definition: Measurements of body temperature and ability to regulate body temperature.
	Examples: Core Body Temperature, thermal comfort, skin temperature, sweating, thermal sensitivity.
Usability/feasibility/satisfaction of the	Definition: Measurements of how well the intervention can be used by the patient.
intervention	Examples: Device usability, level of assistance needed to use the intervention, success rate of task performance,
	Standardized Usability Questionnaire, any questionnaire that rates the ease of using the device, task
	completion time, System Usability Scale (SUS).
Wheelchair propulsion/mobility	Definition: Assessments of how well the patient is able to use a wheelchair.
	Examples: Wheelchair transfer, wheelchair mobility, Wheelchair Skills Test (WST), wheelchair propulsion test,
	wheelchair independence and mobility, 6-minute Push Test (6MPT), Wheelchair Outcome Measure
	(WhOM), figure 8 protocol (fatigue intervention).
Other	Definition: Any outcome that does not clearly fit into the above categories.
	Examples: Spinal alignment, spinal cord perfusion pressure, expression of genes or gene products, appraisal of
	disability, nutrition knowledge, skin moisture level.

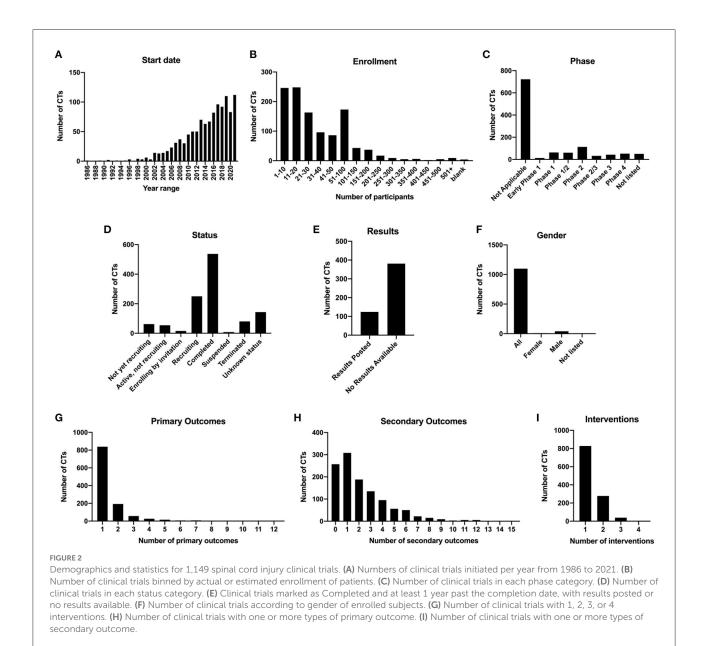
List of 37 classes of outcome measure used to classify spinal cord injury clinical trials. Each outcome type is defined and examples of measurements or scores related to the outcome type are provided.

NCT00004759; minocycline, NCT01813240; methadone, NCT00006448) on neurological outcomes.

There are five phases of clinical trial, defined on ClinicalTrials.gov as "*Early Phase 1 (formerly listed as Phase 0), Phase 1, Phase 2, Phase 3, and Phase 4.*" Some trials were also listed as combined Phase 1/2 or combined Phase 2/3.

According to the ClinicalTrials.gov website, "Not Applicable" describes "*trials without FDA-defined phases, including trials of devices or behavioral interventions,*" and this category should be chosen if the trial does not involve drugs or biological products (clinicaltrials.gov/ct2/about-studies/glossary). We found that 62.8% of trials were classified as "Not applicable," and the second

80



highest category was Phase 2, at 9.83% (Figure 2C). Fifty trials did not have any data listed for the Phase category ("Not listed").

We further analyzed the types of intervention that were represented in each Phase of trial (Supplementary Figure 1). For trials that were classified as "Not applicable," 42.4% involved rehab/training/exercise, 33.1% involved neuromodulation/electrical stimulation, 19.5% involved assistive/wearable technology, and 18.7% involved behavioral interventions. Surprisingly, 38 of these trials did involve drugs, cells, or biomaterials, so it is unclear how phase classification is not applicable to these trials. One strong trend is that the representation of the Drug category increases with advancing phase. For example, drug-related interventions represent 27.0% of Phase 1 trials, 64.6% of Phase 2 trials, 76.7% of Phase 3 trials, and 84.6% of Phase 4 trials (Supplementary Figure 1). Other interventions decrease with advancing phase; for example, cell or tissue transplantation represents 31.7% of Phase 1 trials, 14.2% of Phase 2 trials, but only 2.33% of Phase 3 trials and 0% of Phase 4 trials.

With regard to status, we found that 46.7% of the 1,149 trials were categorized as completed, whereas 23.1% were either recruiting or enrolling by invitation (Figure 2D). 10.1% of the 1,149 trials were not recruiting, and 7.66% were either suspended or terminated. Of the trials that were completed and at least 1 year post-completion date at the time of the search, 75.4% of them (381/505) had no results posted to ClinicalTrials.gov, whereas only 24.6% had results (Figure 2E). Of the 124 completed trials that had results, only 5 of

those trials did not meet the primary endpoints; thus, 95.9% of completed trials with results posted were successful at meeting the primary endpoints. This information is indicated in Supplementary Table 1. When we analyzed gender, we found that the overwhelming majority (95.6%) of 1,149 clinical trials were targeted toward all genders, while 3.57% listed only males and only 0.78% listed only females (Figure 2F). Of the femaleonly trials, 8/9 of these were focused on women's health; for example, NCT02398331 "Sexual Health of Spinal Cord Injured Females" and NCT04872569 "Pilot Testing a Pregnancy Decision Making Tool for Women with Spinal Cord Injury". Many of the male-only trials were focused on men's health, including reproductive and sexual health (10/41; NCT00223873, "The Use of Penile Vibratory Stimulation to Decrease Spasticity Following Spinal Cord Injury"; NCT00421983, "Efficacy and Safety of Tadalafil in Subjects with Erectile Dysfunction Caused by Spinal Cord Injury), catheterization (8/41; NCT02230540, "Intermittent Catheterization in Spinal Cord Injured Men"), or testosterone replacement therapy (7/41; NCT00266864, "Testosterone Replacement Therapy in Chronic Spinal Cord Injury"). A subset of male-only trials did not focus specifically on men's health (NCT02703883, "Body Weight Support in Spinal Cord Injury"; NCT01274975, "Autologous Adipose Derived MSCs Transplantation in Patient With Spinal Cord Injury").

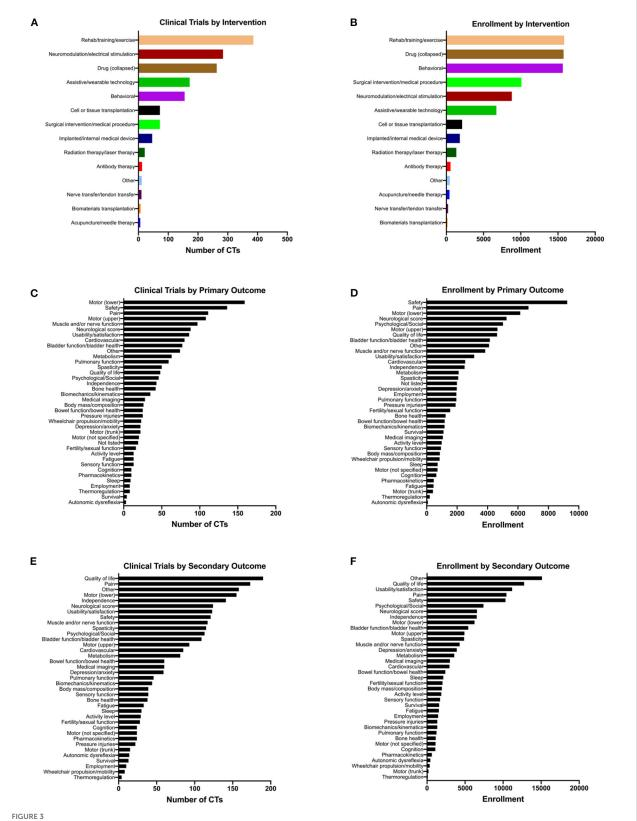
Representation of intervention and outcome types

Types of primary and secondary outcomes were also analyzed. Outcome types are listed in Table 2. We found that the majority of the 1,149 trials (73.0%) examined 1 type of primary outcome, 16.8% examined 2 types of primary outcomes, and 4.96% examined 3; the remaining 5.22% of trials examined 4 or more types of outcomes, with a maximum of 12 types of primary outcomes tested in a single trial (Figure 2G). Inclusion of a single primary outcome in most of these studies is consistent with the goal of addressing a focused research question (Vetter and Mascha, 2017), while inclusion of multiple primary outcomes can inflate the false positive rate (Othus et al., 2022). For secondary outcomes, most trials (26.8%) examined only 1 type, though 22.4% did not examine any secondary outcomes (Figure 2H). 34.5% of trials examined 3 or more types of secondary outcomes, with a maximum of 15 types in a single trial.

We next analyzed the numbers of intervention types and outcome types per trial. Intervention types are listed in Table 1. Of the 1,149 clinical trials, 72.1% listed only one intervention, and 24.2% listed two interventions; <5% of trials listed 3 or 4 interventions (Figure 2I). Of the clinical trials testing more than one intervention, 74.8% of these featured Rehab/training/exercise as one of the interventions. Top combinatorial interventions included Assistive/wearable technology + Rehab/training/exercise (25.5%), and Neuromodulation/electrical stimulation + Rehab/training/exercise (34.6%). Four trials had 4 interventions; for example, NCT02136823, "Impact of Persistent Conductances on Motor Unit Firing in SCI," tested the effects of three different drugs plus a stretching exercise on muscle reflex excitability.

We sought to quantify the number of clinical trials according to the types of intervention used, and the types of outcomes assessed. We first quantified the number of the 1,149 trials that used each of 28 classes of intervention, with Drug subcategories collapsed (Figure 3A). We found that the highest-ranking category was Rehab/training/exercise with 386 clinical trials, followed by Neuromodulation/electrical stimulation (284 trials), Drug (all categories; 263 trials), Assistive/wearable technology (172 trials), and Behavioral (155 trials). We further broke down the Drug category into 15 sub-categories and found that neuromodulatory drugs were the most highly represented (70 trials) (Supplementary Figure 2). In addition to ranking interventions by the number of trials, we also calculated total human subject enrollment in all of the trials utilizing each intervention type (Figure 3B). Using this approach, Rehab/training/exercise and Behavioral ranked highest with 15,824 and 15,650 enrolled, respectively. Drug (all subcategories; 15,753 enrolled) also had among the highest enrollments of any intervention. Some of the lowest categories by enrollment are Biomaterials transplantation (150), Nerve transfer/tendon transfer (237), and Acupuncture/needle therapy (421).

The primary outcomes associated with the greatest number of the 1,149 clinical trials were Motor (lower extremities/locomotor function) with 159 trials, Safety with 136 trials, Pain with 111 trials, and Motor (upper extremities/hand function) with 108 trials (Figure 3C). Among the leastrepresented primary outcomes were Autonomic dysreflexia (3 trials), Thermoregulation (8 trials), and Sleep (9 trials). Upon calculating total enrollment for primary outcomes, we found that the highest enrollments were associated with Safety with 9,236 enrolled, Pain with 6,692 enrolled, Motor (lower extremities/locomotor function) with 6,147 enrolled, and Neurological score with 5,249 enrolled (Figure 3D). Autonomic dysreflexia was still the lowest-ranked outcome by enrollment, with only 77 subjects enrolled in trials that evaluated it as a primary outcome measure. For secondary outcomes, we found that Quality of life was listed for the greatest number of trials (190 trials), followed by Pain with 190 trials, Other with 158 trials, and Motor (lower extremities/locomotor function) with 155 trials (Figure 3E). Upon analyzing actual enrollment associated with secondary outcome measures, we found that there was much greater enrollment represented for secondary outcomes; the highestranked categories were Other with 15,115 enrolled, Quality of life with 12,765 enrolled, Usability/feasibility/satisfaction with



Therapeutic spinal cord injury clinical trials classified according to intervention and outcome types. Note that a given trial may have more than one intervention and multiple outcomes, so the total numbers of clinical trials in (A,C,E) add up to more than 1,149. (A) The total number of clinical trials for each class of intervention. (B) The cumulative enrollment for all clinical trials that use each type of intervention. (C,E) The total number of clinical trials listing each type of (C) primary and (E) secondary outcome. (D,F) The cumulative enrollment for all clinical trials that list each type of (D) primary and (F) secondary outcome.

11,188 enrolled, and Pain with 10,438 enrolled (Figure 3F). This reflects the finding that trials were likely to have a greater number of secondary outcomes listed compared to primary outcomes (Figures 2G,H).

Trends in interventions and outcomes over time

We next sought to understand how interventions and outcomes have changed over time. Because of limited data availability for clinical trials initiated prior to 2007, we elected to focus on analyzing trends in data over the past 15 years, from 2007 to 2021. We first analyzed trends in interventions tested over time. In 2007, drugs/biological compounds were the most represented intervention, with 37.8% of total interventions falling into this category (Figure 4A). However, over time there has been a gradual decrease in the proportion of interventions that are drugs; most recently in 2021, only 8.02% of all interventions were drugs. Figure 4B shows the breakdown of different subcategories of drugs comprising the "Drug" category. In most years, neuromodulatory, herbal/natural, and "Other" subcategories represent the greatest contribution to the Drug category. While most types of interventions have remained relatively stable over time, the Neuromodulation/electrical stimulation and Rehab/training/exercise categories have increased over time (Figure 4A). In 2021, Neuromodulation/electrical stimulation represented 27.8% of all interventions, and Rehab/training/exercise represented 25.3% of all interventions. In 2021 alone, 112 new clinical trials were initiated (Figure 2A); of these, 45 utilize Neuromodulation/electrical stimulation, and 41 utilize Rehab/training/exercise. In the past 5 years (2017-2021), 162 new clinical trials for Neuromodulation/electrical stimulation and 190 new trials for Rehab/training/exercise were initiated.

We did not detect many major shifts in the representation of primary and secondary outcome measures over time (Figures 4C,D). Some general trends emerged; for example, primary outcomes such as lower extremity motor function have stayed relatively steady over time, whereas upper extremity motor function has gradually increased (Figure 4C). Some primary outcome measures, such as autonomic dysreflexia, thermoregulation, and depression/anxiety, have remained consistently underrepresented compared to other outcome measures. For secondary outcome measures, some have remained consistently high over the past 15 years, such as pain, independence, and quality of life (Figure 4D). Overall, the representation of most secondary outcomes has remained relatively stable. Together, these data reveal that representation of primary and secondary outcomes has remained relatively stable over time.

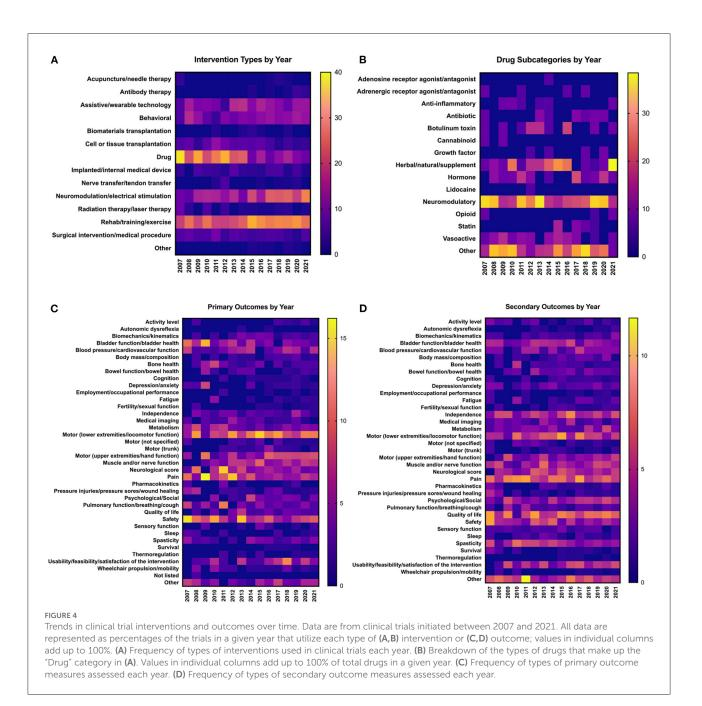
Discussion

Emerging trends in SCI clinical trials

Of all the 1,149 clinical trials we reviewed, we observed that the majority of these enrolled <100 participants (Figure 2B). The number of participants enrolled in a clinical trial is uniquely based on the design of the trial, phase of the trial and therapeutic being tested. Note that higher recruitment will be needed to sufficiently power the study (Bracken et al., 1997; Fawcett et al., 2007). Enrollment of clinical trials specifically for SCI present challenges such as low incidence of injury, variable injury/severity among each participant, highly debatable approaches regarding therapeutic intervention and high cost of enrolled participants (Mulcahey et al., 2020). Several studies have examined these challenges of recruitment and the difficulties of maintaining recruitment in clinical trials and has opened the discussion for adaptive trial designs (Chow and Chang, 2008; Dragalin, 2011; Meurer et al., 2012; Meurer and Barsan, 2014; Bauer et al., 2016; Blight et al., 2019; Hubli et al., 2019; Kwon et al., 2019; Seif et al., 2019; Mulcahey et al., 2020).

Notably, we found that 72% of SCI clinical trials employed only one intervention (Figure 2I). It is a common consensus that to combat the complex nature of SCI, there will be no "magic bullet" single treatment; rather, effective therapies will likely be combinatorial in nature (Bunge, 2001; Ramer et al., 2005; Hawryluk et al., 2008; Olson, 2013; Griffin and Bradke, 2020). Of the 28% of trials using more than one intervention, almost 75% of these employed rehab/training/exercise as one of the interventions. Furthermore, only 5.1% of these combinatorial trials are either Phase 3 or Phase 4 studies. Hence, this data indicates a need to progress toward advancement of combinatorial clinical trials to combine the most promising therapies. Scientists and clinicians now face the challenge of figuring out how to incorporate rigor into study design while testing the greatest number of therapeutics in combination.

According to ClinicalTrials.gov, "Primary and secondary outcomes are required by law to be analyzed and reported if any data was collected for the outcome. The primary and secondary endpoints should be pre-specified". The primary outcome is the outcome measure of greatest importance and usually the one used in the power calculation during clinical trial design. The highest-ranked categories in primary outcome are motor (lower extremities/locomotion), safety, and pain while the lowest ranked are autonomic dysreflexia, thermoregulation, and sleep (Figure 3C). Similarly, the highest ranked categories of primary outcome also have the highest enrolled participant totals, while autonomic dysreflexia also has the lowest number of enrolled participants (Figure 3D). A natural question, therefore, is, "Does this reflect the priorities of the SCI community" (Anderson, 2004)? However, this is a difficult question to answer. It is clear that the expressed needs and priorities change from person to person, and are dependent on a variety of factors such as injury



level, severity, and time after injury (i.e., acute or chronic) (Glass et al., 1991; Anderson, 2004; Simpson et al., 2012; Trezzini and Phillips, 2014; Zanini et al., 2021).

Trends over time

Over the past 15 years, clinical trials have undergone some notable shifts in the representation of intervention and outcome types. It is important to note that clinical trial records may be incomplete prior to September 2007, when registration and submission of clinical trials and study results with ClinicalTrials.gov first became legally mandated through Section 801 of the Food and Drug Administration Amendments Act (FDAAA 801; clinicaltrials.gov/ct2/manage-recs/fdaaa), with the exception of phase 1 drug investigations, small clinical trials to determine feasibility, and certain clinical trials to test prototype devices (prsinfo.clinicaltrials.gov/ ACT_Checklist.pdf). Hence, this could result in artificially low numbers prior to 2008, as there were likely more trials being conducted than were registered to ClinicalTrials.gov. Another consideration is that beginning in 2004, the International Committee of Medical Journal Editors (ICMJE) have required any interventional human trials to be registered at ClinicalTrials.gov as a prerequisite for publication (clinicaltrials.gov/ct2/manage-recs/background).

Beginning in 2007, the most represented intervention category was "Drug," mainly comprised of neuromodulatory drugs; this may explain why most clinical trials in advanced phases are drug-related. As the representation of drug-based interventions has gradually decreased over time, there were concomitant increases in both rehab/training/exercise and neuromodulation/electrical stimulation (Figure 4A). This increase undoubtedly reflects advancements in technology allowing novel engineering of neuromodulation/electrical stimulation and a widely accepted consensus that rehabilitation is fundamental to improved outcomes (Whalley Hammell, 2007; Gomara-Toldra et al., 2014). An example of this is the combination of assistive technology (e.g., exoskeletons) with rehab/training/exercise. In 2014, the FDA approved the first robotic exoskeleton, ReWalk (ReWalk Robotics, Inc.) (Zeilig et al., 2012; Miller et al., 2016; Ahuja et al., 2017b). As noted above, hundreds of new clinical trials testing neuromodulationand rehabilitation-based interventions have been initiated in the past few years alone. If this trend continues, the future of clinical SCI research will be overrepresented with these types of interventions.

Although outcomes-for example, some bladder function/health as a primary outcome-appear to be have decreased representation over time (Figure 4C), this is not due to a net reduction in bladder trials. For example, from 2007 to 2021 there has been an average of 4.2 ± 2.1 clinical trials measuring bladder function/health as a primary outcome per year, with 4 trials in 2007 and 4 trials in 2021 (Supplementary Table 1). In other words, the total numbers of trials measuring bladder function/health are not decreasing over time, but as the number of total clinical trials grow, bladder outcomes are not keeping up. This is also true for trials measuring pain as a primary outcome; representation of pain appears to decrease over time, but studies have actually increased from 4 trials in 2007 to 11 trials in 2021 (Supplementary Table 1). It is important to consider these trends in light of the challenges faced by the SCI community; for example, pain was ranked as the #1 most frequently cited challenged faced by those living with SCI according to a recent NASCIC survey (North American Spinal Cord Injury Consortium, 2019).

Gaps in clinical trial reporting

ClinicalTrials.gov was developed in an effort to make all ongoing trials accessible to clinicians and patients, combat publication bias, and enhance transparent reporting of clinical trials (Dickersin and Rennie, 2003). This website is a valuable data source, allowing users to track and evaluate the progression of clinical trials in a centralized repository with mandated regulations for reporting results (Zarin et al., 2011). This database also allows ease of systematic analyses elucidating trends in clinical trial design and in therapeutic interventions, as others have done previously in different fields (Hirsch et al., 2013; Jaffe et al., 2019; Wortzel et al., 2020). Our analyses clearly demonstrate that there are gaps in reporting including a lack of clarity with regard to categorizing trials as "interventional," reporting the specific characteristics of the SCI itself, or reporting of study results. More broadly, multiple studies have identified areas for potential improvement in reporting and usability for ClinicalTrials.gov (Wu et al., 2016; Chaturvedi et al., 2019; Warner et al., 2021). In 2021, Warner et al. conducted a systematic analysis on a subset of data extracted from spinal cord injury clinical trials; the authors identified key areas of improvement in reporting of these clinical trials (Warner et al., 2021). For instance, only 11.2% of trials correctly identified their study type, provided valid study status and provided sufficient detail about injury characteristics (Warner et al., 2021).

In our analysis, gaps in reporting became apparent during systematic review of clinical trial characteristics. One of the most noteworthy examples is that although almost half of clinical trials were marked as "Completed," 75.4% of completed trials have no results available on ClinicalTrials.gov (Figures 2D,E). This is similar to a previous finding that only 23.5% of 344 SCI trials with "Completed" status had results posted on ClinicalTrials.gov (Warner et al., 2021). However, we found that the absence of posted results did not necessarily mean that results from the study were not available elsewhere. We performed a PubMed search of 50 randomly selected trials that are listed as "Completed" with "No results available," and found that 27 of 50 (54%) of these trials had published results associated with the study outcomes. ClinicalTrials.gov denotes that "when results are not available for a study, the results tab is labeled "No Results Posted." Results of a study may not be posted for the following reasons: the study may not be subject to U.S Federal requirement to submit results, the deadline for results submission has not passed or the submission of results information has been delayed by the submission of a certification or a request to extend the results submission deadline" as per the FDAAA 801 Final Rule (clinicaltrials.gov/ct2/about-site/history). This issue of reporting is not new and has been observed by authors of other metaanalyses based on ClinicalTrials.gov data (Anderson et al., 2015; Warner et al., 2021). It is crucial that the public, scientific and clinical community be able to see results of clinical trials so that informed decisions can be made moving forward and integrated into the decision of participation, funding and approval of future clinical trials. Working with incomplete datasets leaves individuals unequipped to judge the novelty or innovation of future trials and can directly contribute to redundancy of clinical trials. To remedy this, we join others in suggesting that reporting publications and trial results to ClinicalTrials.gov should be required as part of clinical trial reporting standards (publications.parliament.uk/pa/cm201719/ cmselect/cmsctech/1480/148002.htm).

These gaps in reporting underscore a need for better reporting standards and more transparent data sharing. Several studies have demanded that clinical trial results be open access (Kramer et al., 2017) and have recommended that efforts be made to harmonize/standardize data elements so that comparisons between trials can be made (Landis et al., 2012; Steward et al., 2012; Lammertse, 2013; Lemmon et al., 2014; Ahuja et al., 2017b; Gensel and Orr, 2021). Several initiatives have been established to enhance data sharing such as the creation of Open Data Commons-SCI (ODC-SCI) enabling FAIR Sharing practices (Biering-Sorensen et al., 2015; Callahan et al., 2017; Mulcahey et al., 2017; Fouad et al., 2020a), the development of TRACK-SCI (Transforming Research and Clinical Knowledge in SCI) (Tsolinas et al., 2020), the North American Clinical Trials Network SCI Registry (Grossman et al., 2012), the International Spinal Cord Society SCI Data Sets (DeVivo et al., 2006) and the National Spinal Cord Injury Statistical Center Database (DeVivo et al., 2002).

Perspectives from the clinician-scientist

In most cases, the burden of reporting falls on the clinicianscientists at the institution conducting the clinical trial (Tse et al., 2009). Some institutions have supported the creation of administrative positions dedicated to clinical trials reporting to ease the burden of the primary investigator. However, in our experience, the greater challenge lies in the strict formatting of outcomes required by ClinicalTrials.gov. Whereas, an Institutional Review Board can manage a variety of formatting, allowing for investigators to use language directly from a grant application, this is not available in ClinicalTrials.gov. This may directly impact data analysis because results for the funding agency is the priority. Similarly, results for a manuscript may take precedence over the results requested by ClinicalTrials.gov. Another obstacle is that clinicians are often asked to fill out required information in such a way that meets the website's standard but does not necessarily require important information (for example, we observed that several registered clinical trials left fields as "not listed," "unknown status" or "blank," see Figure 2 and Supplementary Table 1). This lack of "policing" has contributed to this incomplete data set where several trials do not have results posted or have left important information as inaccurately listed. It has become apparent that there needs to be a call for standardizing and updating these reporting standards. It could be beneficial to link IRB permitting with

the ClinicalTrials.gov website thereby allowing more accurate reporting of data while also easing the paperwork burden on clinicians. Additionally, having IRB mandate reporting of results with permit renewal to ClinicalTrials.gov could present an avenue to enhance reporting of results.

Perspectives from the SCI community

SCI research and clinical trials have been conducted for several decades, yet there remains no FDA approved, proven effective treatment for any outcomes associated with SCI; available treatment options are limited, and there is continuing debate about the standard level of care. There has been justifiable frustration and apathy expressed by individuals living with SCI in reaction to the promise of treatments being "just around the corner" fueled by media hype, as well as the slow pace of translation after decades of pre-clinical research (Kwon et al., 2010).

Individuals with SCI have made clear their desire to be involved in the research process from start to finish (Morse et al., 2021). In a 2019 study by the North American Spinal Cord Injury Consortium, community members ranked their highest priorities as receiving research information and serving as advisors to research teams (North American Spinal Cord Injury Consortium, 2019). This brings up two important topics of discussion: inclusion of lived experience consultants and accessibility of research to this population. As a direct result of this continuing call for inclusivity in research, some funding agencies such as the Department of Defense SCI Research Program and the Paralyzed Veterans of America Research Foundation have included individuals living with SCI as peer reviewers on their grant review panels and have required new grant submissions to include SCI consumer advocates or lived experience consultants to partner with research laboratories (Anderson, 2021). Additionally, several institutions strongly encourage the development of partnership between researchers and SCI community.

With regard to accessibility of research, many barriers remain present. One major example that this review brings to attention is that although 76.5% of SCI clinical trials do not have results posted to ClinicalTrials.gov, it is often the case that if and when published results are posted, they are still inaccessible to general public due to subscription requirements for journal access. This is a major issue because if results are posted on ClinicalTrials.gov they are primarily in tabular format and lack interpretation that is present in peer-reviewed publications. *It is critically important for SCI community members to be able to access and interpret clinical trial data*. They need to be able to understand what types of clinical trials are ongoing, be able to determine whether there are any they are eligible for, and access/look at results so they can interpret results for themselves. Resources such as scitrials.org and scitrialsfinder.net are working toward this goal. It would be useful, for example, if the national clinical trial registry developed a systematic process for suggesting clinical trials tailored to individuals based on profile suitability rather than consumer demand. To date, "*ClinicalTrials.gov is designed to benefit the general public by expanding access to trial information*" (Zarin et al., 2011), yet we found that this dataset was incomplete and will likely be inaccessible to the general public.

Finally, we have identified some actionable items that, if implemented, could be useful for improving the usefulness of clinical trial data to the SCI community. First, a designation labeling interventional SCI trials as "therapeutic" vs. "not therapeutic" would be helpful; we found that 2.62% of SCI clinical trials labeled as "Interventional" were not actually testing a therapeutic intervention (Figure 1), and it would be useful for SCI community members to easily identify trials of therapeutics. Second, some clarification would be useful regarding future planned trials associated with a given intervention, and expectations for future clinical translation. We found that inconsistent or inaccurate application of FDA phase status, as well as the absence of sequential or graduated trial strategies, suggest that most trials do not appear to be designed to progress toward FDA approval. Additionally, it is unclear how much conceptual or programmatic overlap exists among clinical trials testing very similar interventions (e.g., neuromodulatory interventions for locomotor recovery), so some cross-referencing to indicate relationships between trials that are testing the same device, or trials that are otherwise linked in scope, would be useful. Finally, as a future goal, some integration of ClinicalTrials.gov with major data sharing initiatives would be a useful approach to recognize synergies between studies and improve clinical trial design moving forward into the future.

Conclusion

This systematic review provides a comprehensive view of SCI interventional clinical trials. The number of new SCI clinical trials initiated each year continues to climb. A large proportion of new trials are focusing on interventions such as neuromodulation, electrical stimulation, and rehabilitation. Over time, trials testing drug-based interventions have decreased in representation. These findings should be useful to scientists, clinical researchers, and the SCI community as a resource for understanding the trends in, and evolution of, interventional SCI clinical trials. However, gaps in reporting to ClinicalTrials.gov may present barriers that will limit the usefulness of this data to the public, scientific, and clinical communities. There is a need for improving reporting standards to ClinicalTrials.gov.

Data availability statement

The original contributions presented in the study are included in the article/Supplementary material, further inquiries can be directed to the corresponding author/s.

Author contributions

VD and JD conceived of the study, performed study classification and data analysis, and wrote the manuscript. NR, KK, SM, and MP performed study classification. CB performed data analysis and contributed to manuscript writing. JC, SL, KN, PN, MR, CG, and AS contributed to study design and manuscript writing. All authors contributed to the article and approved the submitted version.

Acknowledgments

We gratefully acknowledge funding from the National Institutes of Health (R01NS116404 to JD); the Craig H. Neilsen Foundation (JD); Mission Connect, a program of TIRR Foundation (JD); the Paralyzed Veterans of America Research Foundation (JD).

Conflict of interest

The authors declare that the research was conducted in the absence of any commercial or financial relationships that could be construed as a potential conflict of interest.

Publisher's note

All claims expressed in this article are solely those of the authors and do not necessarily represent those of their affiliated organizations, or those of the publisher, the editors and the reviewers. Any product that may be evaluated in this article, or claim that may be made by its manufacturer, is not guaranteed or endorsed by the publisher.

Supplementary material

The Supplementary Material for this article can be found online at: https://www.frontiersin.org/articles/10.3389/ fncel.2022.977679/full#supplementary-material

References

Ahuja, C. S., Badhiwala, J. H., and Fehlings, M. G. (2020). "Time is spine": the importance of early intervention for traumatic spinal cord injury. *Spinal Cord* 58, 1037–1039. doi: 10.1038/s41393-020-0477-8

Ahuja, C. S., Martin, A. R., and Fehlings, M. (2016). Recent advances in managing a spinal cord injury secondary to trauma. *F1000Res* 5:F1000 Faculty Rev-1017. doi: 10.12688/f1000research.7586.1

Ahuja, C. S., Nori, S., Tetreault, L., Wilson, J., Kwon, B., Harrop, J., et al. (2017a). Traumatic spinal cord injury-repair and regeneration. *Neurosurgery* 80, S9–S22. doi: 10.1093/neuros/nyw080

Ahuja, C. S., Wilson, J. R., Nori, S., Kotter, M. R. N., Druschel, C., Curt, A., et al. (2017b). Traumatic spinal cord injury. *Nat. Rev. Dis. Primers* 3, 17018. doi: 10.1038/nrdp.2017.18

Alizadeh, A., Dyck, S. M., and Karimi-Abdolrezaee, S. (2019). Traumatic spinal cord injury: an overview of pathophysiology, models and acute injury mechanisms. *Front. Neurol.* 10, 282. doi: 10.3389/fneur.2019.00282

Anderson, K. D. (2004). Targeting recovery: priorities of the spinal cord-injured population. J. Neurotrauma 21, 1371–1383. doi: 10.1089/neu.2004.21.1371

Anderson, K. D. (2021). Equitable partnerships between scientists and persons living with spinal cord injury will strengthen research scope, quality, and outcomes. *Curr. Opin. Neurol.* 34, 783–788. doi: 10.1097/WCO.00000000000989

Anderson, M. L., Chiswell, K., Peterson, E. D., Tasneem, A., Topping, J., and Califf, R. M. (2015). Compliance with results reporting at ClinicalTrials.gov. *N. Engl. J. Med.* 372, 1031–1039. doi: 10.1056/NEJMsa1409364

Bartlett, R. D., Burley, S., Ip, M., Phillips, J. B., and Choi, D. (2020). Cell therapies for spinal cord injury: trends and challenges of current clinical trials. *Neurosurgery* 87, E456–E472. doi: 10.1093/neuros/nyaa149

Basso, D. M. (2004). Behavioral testing after spinal cord injury: congruities, complexities, and controversies. *J. Neurotrauma* 21, 395–404. doi: 10.1089/089771504323004548

Bauer, P., Bretz, F., Dragalin, V., Konig, F., and Wassmer, G. (2016). Twenty-five years of confirmatory adaptive designs: opportunities and pitfalls. *Stat. Med.* 35, 325–347. doi: 10.1002/sim.6472

Biering-Sorensen, F., Alai, S., Anderson, K., Charlifue, S., Chen, Y., DeVivo, M., et al. (2015). Common data elements for spinal cord injury clinical research: a National Institute for Neurological Disorders and Stroke project. *Spinal Cord* 53, 265–277. doi: 10.1038/sc.2014.246

Blight, A. R., Hsieh, J., Curt, A., Fawcett, J. W., Guest, J. D., Kleitman, N., et al. (2019). The challenge of recruitment for neurotherapeutic clinical trials in spinal cord injury. *Spinal Cord* 57, 348–359. doi: 10.1038/s41393-019-0276-2

Bracken, M. B., Shepard, M. J., Holford, T. R., Leo-Summers, L., Aldrich, E. F., Fazl, M., et al. (1997). Administration of methylprednisolone for 24 or 48 hours or tirilazad mesylate for 48 hours in the treatment of acute spinal cord injury. Results of the Third National Acute Spinal Cord Injury Randomized Controlled Trial. National Acute Spinal Cord Injury Study. *JAMA* 277, 1597–1604. doi: 10.1001/jama.1997.03540440031029

Bunge, M. B. (2001). Bridging areas of injury in the spinal cord. *Neuroscientist* 7, 325–339. doi: 10.1177/107385840100700409

Callahan, A., Anderson, K. D., Beattie, M. S., Bixby, J. L., Ferguson, A. R., Fouad, K., et al. (2017). Developing a data sharing community for spinal cord injury research. *Exp. Neurol.* 295, 135–143. doi: 10.1016/j.expneurol.2017.05.012

Chaturvedi, N., Mehrotra, B., Kumari, S., Gupta, S., Subramanya, H. S., and Saberwal, G. (2019). Some data quality issues at ClinicalTrials.gov. *Trials* 20, 378. doi: 10.1186/s13063-019-3408-2

Cheriyan, T., Ryan, D. J., Weinreb, J. H., Cheriyan, J., Paul, J. C., Lafage, V., et al. (2014). Spinal cord injury models: a review. *Spinal Cord* 52, 588–595. doi: 10.1038/sc.2014.91

Chow, S. C., and Chang, M. (2008). Adaptive design methods in clinical trials - a review. Orphanet J. Rare Dis. 3, 11. doi: 10.1186/1750-1172-3-11

Collinger, J. L., Foldes, S., Bruns, T. M., Wodlinger, B., Gaunt, R., and Weber, D. J. (2013). Neuroprosthetic technology for individuals with spinal cord injury. *J. Spinal Cord Med.* 36, 258–272. doi: 10.1179/2045772313Y.0000000128

Courtine, G., and Sofroniew, M. V. (2019). Spinal cord repair: advances in biology and technology. *Nat. Med.* 25, 898–908. doi: 10.1038/s41591-019-0475-6

DeVivo, M., Biering-Sorensen, F., Charlifue, S., Noonan, V., Post, M., Stripling, T., et al. (2006). International spinal cord injury core data set. *Spinal Cord* 44, 535–540. doi: 10.1038/sj.sc.3101958

DeVivo, M. J., Go, B. K., and Jackson, A. B. (2002). Overview of the national spinal cord injury statistical center database. *J. Spinal Cord Med.* 25, 335–338. doi: 10.1080/10790268.2002.11753637

Dickersin, K., and Rennie, D. (2003). Registering clinical trials. JAMA 290, 516–523. doi: 10.1001/jama.290.4.516

Dragalin, V. (2011). An introduction to adaptive designs and adaptation in CNS trials. *Eur. Neuropsychopharmacol.* 21, 153–158. doi: 10.1016/j.euroneuro.2010.09.004

Elizei, S. S., and Kwon, B. K. (2017). Correction: the translational importance of establishing biomarkers of human spinal cord injury. *Neural Regen. Res.* 12, 674. doi: 10.4103/1673-5374.206661

Fawcett, J. W., Curt, A., Steeves, J. D., Coleman, W. P., Tuszynski, M. H., Lammertse, D., et al. (2007). Guidelines for the conduct of clinical trials for spinal cord injury as developed by the ICCP panel: spontaneous recovery after spinal cord injury and statistical power needed for therapeutic clinical trials. *Spinal Cord* 45, 190–205. doi: 10.1038/sj.sc.3102007

Fehlings, M. G., and Vawda, R. (2011). Cellular treatments for spinal cord injury: the time is right for clinical trials. *Neurotherapeutics* 8, 704–720. doi: 10.1007/s13311-011-0076-7

Fouad, K., Bixby, J. L., Callahan, A., Grethe, J. S., Jakeman, L. B., Lemmon, V. P., et al. (2020a). FAIR SCI ahead: the evolution of the open data commons for pre-clinical spinal cord injury research. *J. Neurotrauma* 37, 831–838. doi: 10.1089/neu.2019.6674

Fouad, K., Ng, C., and Basso, D. M. (2020b). Behavioral testing in animal models of spinal cord injury. *Exp. Neurol.* 333, 113410. doi: 10.1016/j.expneurol.2020.113410

Gensel, J. C., Donnelly, D. J., and Popovich, P. G. (2011). Spinal cord injury therapies in humans: an overview of current clinical trials and their potential effects on intrinsic CNS macrophages. *Expert Opin. Ther. Targets* 15, 505–518. doi: 10.1517/14728222.2011.553605

Gensel, J. C., and Orr, M. B. (2021). Reflections on data sharing practices in spinal cord injury research. *Neuroinformatics*. doi: 10.1007/s12021-020-09498-0

Glass, C. A., Krishnan, K. R., and Bingley, J. D. (1991). Spinal injury rehabilitation: do staff and patients agree on what they are talking about? *Paraplegia* 29, 343–349. doi: 10.1038/sc.1991.49

Gomara-Toldra, N., Sliwinski, M., and Dijkers, M. P. (2014). Physical therapy after spinal cord injury: a systematic review of treatments focused on participation. *J. Spinal Cord Med.* 37, 371–379. doi: 10.1179/2045772314Y.0000000194

Griffin, J. M., and Bradke, F. (2020). Therapeutic repair for spinal cord injury: combinatory approaches to address a multifaceted problem. *EMBO Mol. Med.* 12:e11505. doi: 10.15252/emmm.201911505

Grossman, R. G., Toups, E. G., Frankowski, R. F., Burau, K. D., and Howley, S. (2012). North American Clinical Trials Network for the treatment of spinal cord injury: goals and progress. *J. Neurosurg. Spine* 17, 6–10. doi: 10.3171/2012.4.AOSPINE1294

Hachem, L. D., Ahuja, C. S., and Fehlings, M. G. (2017). Assessment and management of acute spinal cord injury: from point of injury to rehabilitation. *J. Spinal Cord Med.* 40, 665–675. doi: 10.1080/10790268.2017.1329076

Hawryluk, G. W., Rowland, J., Kwon, B. K., and Fehlings, M. G. (2008). Protection and repair of the injured spinal cord: a review of completed, ongoing, and planned clinical trials for acute spinal cord injury. *Neurosurg. Focus* 25:E14. doi: 10.3171/FOC.2008.25.11.E14

Hirsch, B. R., Califf, R. M., Cheng, S. K., Tasneem, A., Horton, J., Chiswell, K., et al. (2013). Characteristics of oncology clinical trials: insights from a systematic analysis of ClinicalTrials.gov. *JAMA Intern. Med.* 173, 972–979. doi: 10.1001/jamainternmed.2013.627

Hofer, A. S., and Schwab, M. E. (2019). Enhancing rehabilitation and functional recovery after brain and spinal cord trauma with electrical neuromodulation. *Curr. Opin. Neurol.* 32, 828–835. doi: 10.1097/WCO.000000000000750

Hubli, M., Kramer, J. L. K., Jutzeler, C. R., Rosner, J., Furlan, J. C., Tansey, K. E., et al. (2019). Application of electrophysiological measures in spinal cord injury clinical trials: a narrative review. *Spinal Cord* 57, 909–923. doi: 10.1038/s41393-019-0331-z

Iwanami, A., Yamane, J., Katoh, H., Nakamura, M., Momoshima, S., Ishii, H., et al. (2005). Establishment of graded spinal cord injury model in a nonhuman primate: the common marmoset. *J. Neurosci. Res.* 80, 172–181. doi: 10.1002/jnr.20435

Jaffe, I. S., Chiswell, K., and Tsalik, E. L. (2019). A decade on: systematic review of ClinicalTrials.gov infectious disease trials, 2007-2017. *Open Forum Infect. Dis.* 6:ofz189. doi: 10.1093/ofid/ofz189

Jakeman, L. B., Guan, Z., Wei, P., Ponnappan, R., Dzwonczyk, R., Popovich, P. G., et al. (2000). Traumatic spinal cord injury produced by controlled contusion in mouse. *J. Neurotrauma* 17, 299–319. doi: 10.1089/neu.2000.17.299

James, N. D., McMahon, S. B., Field-Fote, E. C., and Bradbury, E. J. (2018). Neuromodulation in the restoration of function after spinal cord injury. *Lancet Neurol.* 17, 905–917. doi: 10.1016/S1474-4422(18)30287-4

Khazaei, M., Ahuja, C. S., and Fehlings, M. G. (2016). Induced pluripotent stem cells for traumatic spinal cord injury. *Front. Cell Dev. Biol.* 4, 152. doi: 10.3389/fcell.2016.00152

Kramer, J. L. K., Geisler, F., Ramer, L., Plunet, W., and Cragg, J. J. (2017). Open access platforms in spinal cord injury: existing clinical trial data to predict and improve outcomes. *Neurorehabil. Neural Repair* 31, 399–401. doi:10.1177/1545968316688801

Kwon, B. K., Bloom, O., Wanner, I. B., Curt, A., Schwab, J. M., Fawcett, J., et al. (2019). Neurochemical biomarkers in spinal cord injury. *Spinal Cord* 57, 819–831. doi: 10.1038/s41393-019-0319-8

Kwon, B. K., Hillyer, J., and Tetzlaff, W. (2010). Translational research in spinal cord injury: a survey of opinion from the SCI community. *J. Neurotrauma* 27, 21–33. doi: 10.1089/neu.2009.1048

Kwon, B. K., Streijger, F., Hill, C. E., Anderson, A. J., Bacon, M., Beattie, M. S., et al. (2015). Large animal and primate models of spinal cord injury for the testing of novel therapies. *Exp. Neurol.* 269, 154–168. doi: 10.1016/j.expneurol.2015.04.008

Lammertse, D. P. (2013). Clinical trials in spinal cord injury: lessons learned on the path to translation. The 2011 International Spinal Cord Society Sir Ludwig Guttmann Lecture. *Spinal Cord* 51, 2–9. doi: 10.1038/sc.2012.137

Landis, S. C., Amara, S. G., Asadullah, K., Austin, C. P., Blumenstein, R., Bradley, E. W., et al. (2012). A call for transparent reporting to optimize the predictive value of preclinical research. *Nature* 490, 187–191. doi: 10.1038/nature11556

Lemmon, V. P., Ferguson, A. R., Popovich, P. G., Xu, X. M., Snow, D. M., Igarashi, M., et al. (2014). Minimum information about a spinal cord injury experiment: a proposed reporting standard for spinal cord injury experiments. *J. Neurotrauma* 31, 1354–1361. doi: 10.1089/neu.2014.3400

Metz, G. A., Curt, A., van de Meent, H., Klusman, I., Schwab, M. E., and Dietz, V. (2000). Validation of the weight-drop contusion model in rats: a comparative study of human spinal cord injury. *J. Neurotrauma* 17, 1–17. doi: 10.1089/neu.2000.17.1

Meurer, W. J., and Barsan, W. G. (2014). Spinal cord injury neuroprotection and the promise of flexible adaptive clinical trials. *World Neurosurg.* 82, e541–e546. doi: 10.1016/j.wneu.2013.06.017

Meurer, W. J., Lewis, R. J., Tagle, D., Fetters, M. D., Legocki, L., Berry, S., et al. (2012). An overview of the adaptive designs accelerating promising trials into treatments (ADAPT-IT) project. *Ann. Emerg. Med.* 60, 451–457. doi: 10.1016/j.annemergmed.2012.01.020

Miller, L. E., Zimmermann, A. K., and Herbert, W. G. (2016). Clinical effectiveness and safety of powered exoskeleton-assisted walking in patients with spinal cord injury: systematic review with meta-analysis. *Med. Devices* 9, 455–466. doi: 10.2147/MDER.S103102

Morse, L. R., Field-Fote, E. C., Contreras-Vidal, J., Noble-Haeusslein, L. J., Rodreick, M., Shields, R. K., et al. (2021). Meeting proceedings for SCI 2020: launching a decade of disruption in spinal cord injury research. *J. Neurotrauma* 38, 1251–1266. doi: 10.1089/neu.2020.7174

Mulcahey, M. J., Jones, L. A. T., Rockhold, F., Rupp, R., Kramer, J. L. K., Kirshblum, S., et al. (2020). Adaptive trial designs for spinal cord injury clinical trials directed to the central nervous system. *Spinal Cord* 58, 1235–1248. doi: 10.1038/s41393-020-00547-8

Mulcahey, M. J., Vogel, L. C., Sheikh, M., Arango-Lasprilla, J. C., Augutis, M., Garner, E., et al. (2017). Recommendations for the National Institute for Neurologic Disorders and Stroke spinal cord injury common data elements for children and youth with SCI. *Spinal Cord* 55, 331–340. doi: 10.1038/sc.2016.139

National Spinal Cord Injury Statistical Center (2022). *Traumatic Spinal Cord Injury Facts and Figures at a Glance*. Birmingham, AL. Available online at: https://msktc.org/sites/default/files/SCI-Facts-Figs-2022-Eng-508.pdf.

North American Spinal Cord Injury Consortium (2019). Needs of the Community Living With SCI in North America. Niagara Falls, NY.

Nout, Y. S., Rosenzweig, E. S., Brock, J. H., Strand, S. C., Moseanko, R., Hawbecker, S., et al. (2012). Animal models of neurologic disorders: a nonhuman primate model of spinal cord injury. *Neurotherapeutics* 9, 380–392. doi: 10.1007/s13311-012-0114-0

Olson, L. (2013). Combinatory treatments needed for spinal cord injury. *Exp.* Neurol. 248, 309–315. doi: 10.1016/j.expneurol.2013.06.024

Othus, M., Zhang, M. J., and Gale, R. P. (2022). Clinical trials: design, endpoints and interpretation of outcomes. *Bone Marrow Transplant*. 57, 338–342. doi: 10.1038/s41409-021-01542-0

Page, M. J., McKenzie, J. E., Bossuyt, P. M., Boutron, I., Hoffmann, T. C., Mulrow, C. D., et al. (2021). The PRISMA 2020 statement: An updated guideline for reporting systematic reviews. *BMJ*. 372, n71. doi: 10.1136/bmj.n71

Platt, A., David, B. T., and Fessler, A. R. G. (2020). Stem cell clinical trials in spinal cord injury: a brief review of studies in the United States. *Medicines* 7, 27. doi: 10.3390/medicines7050027

Ramer, L. M., Ramer, M. S., and Steeves, J. D. (2005). Setting the stage for functional repair of spinal cord injuries: a cast of thousands. *Spinal Cord* 43, 134–161. doi: 10.1038/sj.sc.3101715

Seif, M., Gandini Wheeler-Kingshott, C. A., Cohen-Adad, J., Flanders, A. E., and Freund, P. (2019). Guidelines for the conduct of clinical trials in spinal cord injury: neuroimaging biomarkers. *Spinal Cord* 57, 717–728. doi: 10.1038/s41393-019-0309-x

Sharif-Alhoseini, M., Khormali, M., Rezaei, M., Safdarian, M., Hajighadery, A., Khalatbari, M. M., et al. (2017). Animal models of spinal cord injury: a systematic review. *Spinal Cord* 55, 714–721. doi: 10.1038/sc.2016.187

Simpson, L. A., Eng, J. J., Hsieh, J. T., Wolfe, D. L., and Spinal Cord Injury Rehabilitation Evidence Scire Research Team (2012). The health and life priorities of individuals with spinal cord injury: a systematic review. *J. Neurotrauma* 29, 1548–1555. doi: 10.1089/neu.2011.2226

Squair, J. W., Gautier, M., Sofroniew, M. V., Courtine, G., and Anderson, M. A. (2021). Engineering spinal cord repair. *Curr. Opin. Biotechnol.* 72, 48–53. doi: 10.1016/j.copbio.2021.10.006

Steward, O., Popovich, P. G., Dietrich, W. D., and Kleitman, N. (2012). Replication and reproducibility in spinal cord injury research. *Exp. Neurol.* 233, 597–605. doi: 10.1016/j.expneurol.2011.06.017

Trezzini, B., and Phillips, B. (2014). Impact of legal regulations and administrative policies on persons with SCI: identifying potential research priorities through expert interviews. *Disabil. Rehabil.* 36, 1883–1891. doi: 10.3109/09638288.2014.881564

Tse, T., Williams, R. J., and Zarin, D. A. (2009). Reporting "basic results" in ClinicalTrials.gov. *Chest* 136, 295–303. doi: 10.1378/chest.08-3022

Tsolinas, R. E., Burke, J. F., DiGiorgio, A. M., Thomas, L. H., Duong-Fernandez, X., Harris, M. H., et al. (2020). Transforming Research and Clinical Knowledge in Spinal Cord Injury, (TRACK-SCI): an overview of initial enrollment and demographics. *Neurosurg. Focus* 48, E6. doi: 10.3171/2020.2.FOCUS191030

Vetter, T. R., and Mascha, E. J. (2017). Defining the primary outcomes and justifying secondary outcomes of a study: usually, the fewer, the better. *Anesth. Analg.* 125, 678–681. doi: 10.1213/ANE.0000000002224

Warner, F. M., Bailey, N. G., Scheuren, P. S., Lutolf, R., McGregor, R., Banga, R., et al. (2021). Clinical trials and tribulations: lessons from spinal cord injury studies registered on ClinicalTrials.gov. *Spinal Cord* 59, 1256–1260. doi: 10.1038/s41393-021-00699-1

Whalley Hammell, K. (2007). Experience of rehabilitation following spinal cord injury: a meta-synthesis of qualitative findings. *Spinal Cord* 45, 260–274. doi: 10.1038/sj.sc.3102034

Wortzel, J. R., Turner, B. E., Weeks, B. T., Fragassi, C., Ramos, V., Truong, T., et al. (2020). Trends in mental health clinical research: characterizing the ClinicalTrials.gov registry from 2007-2018. *PLoS ONE* 15, e0233996. doi: 10.1371/journal.pone.0233996

Wu, D. T., Hanauer, D. A., Mei, Q., Clark, P. M., An, L. C., Proulx, J., et al. (2016). Assessing the readability of ClinicalTrials.gov. J. Am. Med. Inform. Assoc. 23, 269–275. doi: 10.1093/jamia/ocv062

Zanini, C., Amann, J., Brach, M., Gemperli, A., and Rubinelli, S. (2021). The challenges characterizing the lived experience of caregiving. A qualitative study in the field of spinal cord injury. *Spinal Cord* 59, 493–503. doi: 10.1038/s41393-021-00618-4

Zarin, D. A., Tse, T., Williams, R. J., Califf, R. M., and Ide, N. C. (2011). The ClinicalTrials.gov results database-update and key issues. *N. Engl. J. Med.* 364, 852-860. doi: 10.1056/NEJMsa1012065

Zeilig, G., Weingarden, H., Zwecker, M., Dudkiewicz, I., Bloch, A., and Esquenazi, A. (2012). Safety and tolerance of the ReWalk exoskeleton suit for ambulation by people with complete spinal cord injury: a pilot study. *J. Spinal Cord Med.* 35, 96–101. doi: 10.1179/2045772312Y.00000 00003