



Article

Impact of Elemental Sulfur on the Rhizospheric Bacteria of Durum Wheat Crop Cultivated on a Calcareous Soil

Dimitris L. Bouranis ^{1,*}, Anastasia Venieraki ², Styliani N. Chorianopoulou ¹ and Panagiotis Katinakis ^{2,*}

- Plant Physiology and Morphology Laboratory, Crop Science Department, Agricultural University of Athens, Iera Odos 75, 118 55 Athens, Greece; s.chorianopoulou@aua.gr
- General and Agricultural Microbiology Laboratory, Crop Science Department, Agricultural University of Athens, Iera Odos 75, 118 55 Athens, Greece; venieraki@aua.gr
- * Correspondence: bouranis@aua.gr (D.L.B.); katp@aua.gr (P.K.)

Received: 23 August 2019; Accepted: 25 September 2019; Published: 27 September 2019



Abstract: Previous experiments have shown that the application of fertilizer granules containing elemental sulfur (S^0) as an ingredient (FBS 0) in durum wheat crops produced a higher yield than that produced by conventional ones (F), provided that the soils of the experimental fields (F vs. FBS⁰) were of comparable quality and with the Olsen P content of the field's soil above 8 mg kg⁻¹. In this experiment the FBS⁰ treatment took place in soil with Olsen P at 7.8 mg kg⁻¹, compared with the F treatment's soil with Olsen P of 16.8 mg kg⁻¹, aiming at reducing the imbalance in soil quality. To assess and evaluate the effect of FBS⁰ on the dynamics of the rhizospheric bacteria in relation to F, rhizospheric soil at various developmental stages of the crops was collected. The agronomic profile of the rhizospheric cultivable bacteria was characterized and monitored, in connection with the dynamics of phosphorus, iron, organic sulfur, and organic nitrogen, in both the rhizosoil and the aerial part of the plant during development. Both crops were characterized by a comparable dry mass accumulation per plant throughout development, while the yield of the FBS⁰ crop was 3.4% less compared to the F crop's one. The FBS⁰ crop's aerial part showed a transient higher P and Fe concentration, while its organic N and S concentrations followed the pattern of the F crop. The incorporation of S^0 into the conventional fertilizer increased the percentage of arylsulfatase (ARS)-producing bacteria in the total bacterial population, suggesting an enhanced release of sulfate from the soil's organic S pool, which the plant could readily utilize. The proportion of identified ARS-producing bacteria possessing these traits exhibited a maximum value before and after topdressing. Phylogenetic analysis of the 68 isolated ARS-producing bacterial strains revealed that the majority of the isolates belonged to the *Pseudomonas* genus. A large fraction also possessed phosphate solubilization, and/or siderophore production, and/or ureolytic traits, thus improving the crop's P, Fe, S, and N balance. The aforementioned findings imply that the used FBS⁰ substantially improved the quality of the rhizosoil at the available phosphorus limiting level by modulating the abundance of the bacterial communities in the rhizosphere and effectively enhancing the microbially mediated nutrient mobilization towards improved plant nutritional dynamics.

Keywords: elemental sulfur; calcareous soil; arylsulfatase-producing bacteria; P mobilization; Fe mobilization; nutritional fortification

1. Introduction

Plant nutrient acquisition from the soil via the root system is influenced by a wide range of factors. Plant species and genotype, the soil type and chemical-physical characteristics, the soil

Plants 2019, 8, 379 2 of 21

microorganism communities, the fertilization regime, and environmental conditions are all factors of central agronomic importance. In this context, the biological activities of microorganisms can play an important role [1]. Regardless of the plant species, a fraction of the soil microbiome will eventually colonize the soil bordering the root surface (i.e., the rhizosphere), because plant roots release a wide range of compounds involved in attracting microorganisms, which may be beneficial, neutral, or detrimental to plants [2]. Therefore, a zone of intense microbial activity is generated that can affect plant nutrient acquisition processes by influencing nutrient availability in the rhizosphere and/or the plant biochemical mechanisms underlying the nutritional process [3], thus profoundly influencing crop fortification and production [4]. The beneficial bacteria residing in the rhizosphere, referred to as plant growth-promoting rhizobacteria (PGPR), are in general capable of enhancing the growth of plants and/or protecting them from biotic or abiotic stresses [5]. The PGPR that are involved in soil nutrients' mobilization, thus enhancing the availability of the mobilized nutrients to the plant, are usually endowed with traits that stimulate the mobilization of unavailable plant nutrients through various mechanisms, including phosphate solubilization and production of siderophores, among several others.

Phosphate mineralization by microorganisms involves either acidification of the extracellular environment by production of organic acid anions, such as gluconic acid, (acid or alkaline) phosphatase activity, or phytase activity. The use of P-solubilizing microorganisms has received much attention over the last few decades as a means of mobilizing P in different types of soils and fertilization regimes. Given that micronutrient deficiency generally occurs in calcareous soils because of high pH, acidification of the rhizosphere can increase the solubility of micronutrients [1,6–12].

A large fraction of the agricultural soils in the Mediterranean area show an alkaline pH, thus the bioavailable Fe fraction is lower than that required for optimal plant growth. PGPR might increase the bioavailability of insoluble Fe by the production and secretion of siderophores, rendering it available for both bacteria and plants. There is a considerable body of evidence showing that several siderophore-producing microorganisms are able to enhance Fe uptake in monocot and dicot plants species [4,13–16].

The role of bacteria capable of mobilizing S from the soil organic matter, thus providing S available to plants, has attracted little attention so far, despite the fact that most of the S in soils is bound to organic molecules, making up more than 90% of the S present in soils [17–20]. Evidence has been provided that plant S fortification of *Miscanthus giganthus* is correlated with the population density of rhizobacteria that transform organic sulfur into bioavailable forms [21]. Furthermore, it has been demonstrated that S-demanding plants, such as rape, appear to recruit higher numbers of arylsulfatase (ARS)-producing bacteria as compared to barley [22]. Arylsulfatase hydrolyzes sulfate esters to sulfate and is a key enzyme of soil organic S mineralization, so is often utilized as a soil fertility indicator [23–25].

The application of fertilizer granules with incorporated elemental sulfur (FBS⁰) in durum wheat crop produced a higher yield and higher S and Fe contents compared with the application of the conventional (F) ones, provided that the experimental fields (F and FBS⁰) were of comparable quality. The fertilization with FBS⁰ at sowing mobilized iron from the rhizosoil, thus providing more iron to the crop; in addition, it boosted the crop's sulfur content [26]. On the other hand, the level of available phosphorus was found to be correlated with the corresponding relative change in the yields (YFBS⁰/YF), presenting a strong positive relationship, and the content of 8 mg kg⁻¹ was a turning point; lower values resulted in a lower yield compared with the conventional crop [27].

In this experimental approach, the FBS⁰ treatment took place in soil of inferior quality and with an Olsen p value of 7.8 mg kg⁻¹, compared to the F treatment's soil with adequate quality and an Olsen P of 16.8 mg kg⁻¹. The working hypothesis was that the FBS⁰ treatment could possibly alleviate the anticipated yield loss produced by the control treatment at an Olsen P of 7.8 mg kg⁻¹. Moreover, it was hypothesized that the small amount (2% w/w) of S⁰ added in with the fertilizer application at sowing stimulated the recruitment of rhizobacteria that are able to mobilize unavailable P, Fe, and S into bioavailable forms. Thus, the aims of this study were (i) to monitor the effect of elemental

Plants 2019, 8, 379 3 of 21

sulfur as an ingredient of the applied fertilization scheme on phosphorus and iron dynamics in the soil explored by the root system mass, i.e., the rhizosoil (RS), as well as in the aerial part of the plant during development under the specific regimes, i.e., when the FBS 0 treatment takes place in soil with available phosphorus at a turning point level of 8 mg kg $^{-1}$, compared to the level of 16 mg kg $^{-1}$ of the F treatment's soil; and, in parallel, (ii) to monitor the dynamics of rhizospheric bacteria capable of transforming unavailable P, Fe, and S into bioavailable forms, under the circumstances, in order to elaborate on the effect of the small added amount of S 0 on the crop's rhizospheric microbiome, if any, under the two aforementioned levels (marginal vs. adequate) of available phosphorus.

2. Materials and Methods

2.1. Experimental Setup

Durum wheat (*Triticum turgidum* L. *subsp. durum* (Desf.) Husn.), commercial cultivar SIMETO, was sown at Arma (latitude 38.35° N, longitude 23.49° E, 256 m asl) in Viotia county, central Greece, in a production area of 1.8 ha with calcareous soil. This area was chosen due to its heterogeneity in Olsen P content and was divided into two experimental fields of 0.9 ha each. The field with an Olsen p value of 16.8 mg kg $^{-1}$ was subject to conventional F treatment according to the local agricultural practices (F crop), while the other one, with an Olsen p value of 7.8 mg kg $^{-1}$, received the corresponding FBS 0 treatment (FBS 0 crop, Figure 1). Sowing and fertilizer application took place on 24 November 2015 (day 0). The control crop was fertilized with a commercial 16-20-0 fertilizer (nitrogen was provided as ammonium sulfate, phosphorus as triple superphosphate) at a rate of 275 kg ha $^{-1}$. The FBS 0 -treated crop received 280.5 kg ha $^{-1}$ by applying the corresponding FBS 0 16-20-0 commercial fertilizer carrying 2% S 0 (F: 275; S 0 : 5.5). At 100 and 110 days after sowing (DAS), additional fertilization (topdressing) with a commercial 40-0-0 fertilizer (urea plus ammonium sulfate; UAS) took place at the rate of 180 kg ha $^{-1}$, according to the local practice and the same for both treatments. At 122 DAS, herbicide application took place at the rate of 500 mL ha $^{-1}$ (Pasifica Bayer CropScience Ltd, Cambridge, UK).

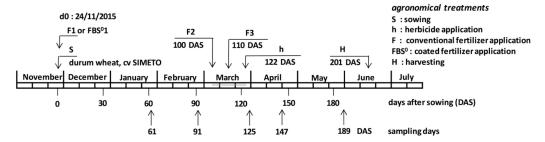


Figure 1. Overview of the experiment. The gray line in March shows the extent of the agronomical treatments. Phenological phases at each sampling day: 61 DAS, tillering; 91 and 125 DAS, stem elongation; 188 DAS, grain filling. Heading was apparent at 133 DAS.

Within each experimental field, the soil quality was tested prior to sowing by analyzing a representative composite sample collected at a depth of 20 cm. Then, an internal perimeter 7 m from the border was established and excluded from sampling and the internal area was divided into five groups. On each sampling day, at least five plants were collected from each group, with their root system and the surrounding soil by means of a shovel. The excess of soil was removed by hand and the soil explored by the root system mass, i.e., the rhizosoil (RS), was collected and analyzed. Afterward, the rhizosphere (Rhs) was collected from the root system by means of a brash. RS was monitored for phosphorus and iron concentration, while Rhs was used for microbiological procedures. In the dry mass (DM) of the aboveground plant part, the fluctuation dynamics of organic nitrogen, organic sulfur, phosphorus, and iron were monitored during the crops' development. Thus, on each sampling day one composite sample of DM, RS, and Rhs per group was constructed and analyzed.

Plants **2019**, 8, 379 4 of 21

2.2. Determinations of Soil Parameters

Determinations of pH, organic matter, CaCO₃, NO₃⁻, Olsen P, exchangeable potassium, Fe-DTPA (DTPA: diethylenetriaminepentaacetic acid), Mn-DTPA, Cu-DTPA, and Zn-DTPA in the RS were performed according to the procedures described by Jones (1999) [28].

2.3. Determinations of Dry Matter, P, Fe, Organic N, and Organic S Concentrations in the Aerial Part of the Plant

Samples of the aerial part of the plants were oven-dried at 80 °C and the dry mass was weighed and recorded. Then, it was ground to pass through a 40-mesh screen using an analytical mill (IKA, model A10, IKA®-Werke GmbH & Co. KG, Staufen, Germany). Prior to Fe and P analysis, samples were digested with hot H_2SO_4 and repeated additions of 30% H_2O_2 until the digestion was complete [28]. In the diluted dry mass (DM) digests, Fe content was determined by atomic absorption spectrophotometry (GBC, Model Avanta spectrophotometer, GBC Scientific Equipment PTY Ltd., Dandenong, Australia), while the P content was determined using the ammonium molybdate and stannous chloride procedure. Organic nitrogen (N_{org}) was determined by micro-Kjeldahl digestion followed by distillation. The sulfate concentration was determined by extracting the oven-dried samples with 2% (v/v) acetic acid aqueous solution and by analyzing by a turbidimetric method [29,30]. Total sulfur content was determined after dry ashing at 600 °C [31]. The ash was dissolved in a 2% (v/v) acetic acid aqueous solution and filtered through Whatman No. 42 paper, and the total sulfate was determined turbidimetrically [29,30]. The content of organic sulfur (S_{org}) was calculated by subtracting the total sulfate content from the total sulfur.

2.4. Microorganism Sampling, Isolation, Culture Conditions, and Arylsulfatase Activity

Immediately after collection, Rhs was placed on ice for further analysis. Rhs (3 g) was suspended in 30 mL of sterile phosphate-buffered saline (PBS), pH 7.2 on an orbital shaker (120 rev min $^{-1}$) for 45 min. Cultivable bacteria were quantified by plating a serial dilution (three replicates, 10^{-4} , 10^{-5} , and 10^{-6}) of soil suspension dilutions on nutrient agar medium, M9 mineral medium, and modified M9 mineral medium. The chromogenic arylsulfatase substrate 5-bromo-4-chloro-3-indolyl sulfate (X-Sulf, Sigma) was incorporated (100 mg L $^{-1}$) into a modified M9 medium, as the sole sulfur source [24]. Plates were incubated at 28 °C for 48–72 h and colony-forming units were counted and expressed as cfu g $^{-1}$ of soil. Microbial colonies possessing ARS activity were detected by their blue color on Petri dishes. Individual X-Sulf-utilizing strains were identified for further study from the highest dilutions showing growth in the modified M9 mineral medium. Single colonies were picked, re-cultured in modified M9 mineral medium, and maintained as glycerol stock (20%) at -80° C for further use.

2.5. Assessment of Plant Growth-Promoting (PGP) Traits

Apart from the arylsulfatase activity of the selected strains, we investigated other possible PGP traits, such as phosphate solubilization, siderophore production, urea solubilization, their swarming motility, and biocontrol activity. The phosphate-solubilizing activity of the isolates was studied on Pikovskaya agar [32]. Phosphate-solubilizing bacterial strains were identified by clear halo zones around their colonies. Sterile medium served as a control. Siderophore production was examined on chrome azurol-S agar medium [33]. CAS plates were spot-inoculated with a liquid culture of bacterial strains and observed for the development of an orange halo against a dark blue background around the colonies after 48 h of incubation at 28 °C. A change in color from blue to orange (hydroxamate-type siderophore) was considered a positive reaction. Urease production ability was tested by inoculating Urea Base Christensen ISO 6579, ISO 19250 (Conda, Madrid, Spain) medium Petri dishes. Phenol red indicator detects the alkalinity generated by the visible color change from orange to pink. Fluorescent pigment production was tested on King medium B and inspected under UV light. Bacterial strain swarming motility was tested by the inoculation of fresh swarm plates (nutrient agar, 0.5%). Plates

Plants **2019**, *8*, 379 5 of 21

were spotted with 1–5 μ L of overnight broth culture of each strain, followed by overnight incubation (\leq 20 h) at 28 °C. Control plates were prepared in parallel with swarming ones with nutrient agar, 1.5% [34]. The bacterial isolates were also evaluated for their antagonistic potential against the soil-borne phytopathogenic fungi *Rhizoctonia solani* and *Fusarium oxysporum* [34]. Briefly, 5 μ L drops of each bacterial culture (10^8 cfu mL $^{-f}$) were streaked equidistantly on the margins of NA plates. A mycelial agar plug of 5 mm diameter from a seven-day-old culture of *R. solani* and *F. oxysporum* grown on a PDA plate was placed in the center of the plate, between the two parallel streaks of the test bacterial isolate. Control plates were also prepared without the mycelial fragment. Two independent experiments were performed with each bacterial isolate. Plates were incubated at 25 °C for 7–10 days. All assays were done in triplicate.

2.6. PCR Amplification 16S rRNA Gene Sequence and Phylogenetic Analysis

Genomic DNA from bacterial cultures of the isolates was extracted using the NucleoSpin® Microbial DNA Kit (Macherey-Nagel GmbH & Co KG, Düren, Germany) according to the manufacturer's instructions. The DNA concentration and purity were assessed by a Nanodrop ND-1000 spectrophotometer (Thermo Fisher Scientific, Waltham, MA, USA). The primer set fD1 (5'-AGAGTTTGATCCTGGCTCAG-3') and rP2 (5'-ACGGCTACCTTGTTACGACTT-3') [35], targeting ribosomal DNA of approximately 1500 bp, was used for PCR amplification of the 16S ribosomal DNA. The polymerase chain reaction (PCR) amplification mixture contained 0.5 U KAPA2G Robust DNA polymerase (Kapa Biosystems Inc., Wilmington, MA, USA); 5 × KAPA2G GC buffer; 50 pmol of each oligonucleotide; and 50 ng of DNA template. A final volume of 50 µL was adjusted with distilled water. PCR reactions were cycled in a BIORAD thermocycler (MJ mini) with a hot start step at 94 °C for 5 min, followed by 35 cycles of 94 $^{\circ}$ C for 1 min, annealing at the appropriate temperature for 1.5 min, and 72 °C for 1 min, with a final extension step at 72 °C for 10 min. The 16S rRNA gene sequence was determined by direct sequencing of the PCR product and was performed by CeMIA SA, Larissa, Greece. Analysis of the sequence was performed with the basic sequence alignment BLAST program (National Center for Biotechnology Information, U.S. National Library of Medicine, Bethesda MD, USA) run against the database provided on the website of the National Center for Biotechnology Information (http://www.ncbi.nlm.nih.gov/BLAST, National Center for Biotechnology Information, U.S. National Library of Medicine, Bethesda MD, USA). Phylogenetic trees based on the nucleotide sequences of the 16S rRNA gene fragments were constructed with the Molecular Evolutionary Genetics Analysis software version 7.0 (Pennsylvania State University, State College, PA, USA) [36] using the neighbor-joining algorithm (1000 bootstrap replication).

2.7. Nucleotide Sequence Accession Numbers

The nucleotide sequence data have been submitted to the European Nucleotide Archive GenBank database under accession numbers LR027392 to LR027460 (16S rRNA sequences), BioProject: PRJEB28499.

2.8. Statistical Analysis

The comparisons between the corresponding FBS⁰ crop and F crop values in each case were performed using one-way ANOVA and Tukey's honest significant difference post hoc test at p < 0.05.

3. Results

3.1. Dry Mass Accumulation per Plant

Despite the fact that the FBS⁰ crop was grown in soil containing 53% less phosphorus (Table 1), the dry mass accumulation per plant was statistically the same as the F crop's one (Figure 2). Moreover, a tendency for higher accumulation (though not statistically significant) was observed at 189 DAS. The FBS⁰ crop had a 3.4% lower yield (4.89 t ha⁻¹) compared to the F crop (5.06 t ha⁻¹).

Crop	Clay	Silt	Sand	Class	pН	EC	CaCO ₃	SOM
	%	%	%			$\mu S \text{ cm}^{-1}$	%	%
F	38	34	28	Silty Clay	7.86	685	31.5	2.55
FBS^0	42	30	28	Clay	8.01	613	24.5	1.79
$\Delta x/x$ (%)					1.9	-10.5	-22.2	-29.8
	Olsen P	NO ₃ -N	Kexc	Fe-DTPA	Mn-DTPA	Cu-DTPA	Zn-DTPA	
	mg kg ⁻¹	mg kg ⁻¹						
F	16.8	28.48	410	7.08	8.97	1.76	1.26	
FBS^0	7.8	24.57	270	5.78	6.25	1.43	0.75	
$\Delta x/x$ (%)	-53.6	-13.7	-34.1	-18.4	-30.3	-18.8	-40.5	

Table 1. Soil quality of the experimental fields at sowing.

F crop: the crop that was subject to conventional fertilization (F) treatment according to the local agricultural practices; **FBS⁰ crop**: the crop that received the corresponding FBS⁰ treatment; **EC**: electric conductivity; **Kexch**: soil exchangeable potassium. **SOM**: soil organic matter; **DTPA**: diethylenetriaminepentaacetic acid.

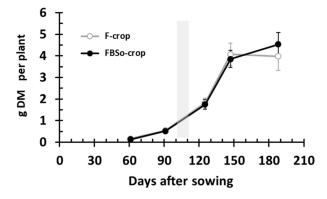


Figure 2. Dry mass accumulation per plant. The gray histogram indicates the topdressing application. Bars indicate standard deviation. An asterisk indicates a statistically significant difference (p < 0.05).

3.2. Developmental Dynamics of Organic Nitrogen versus Organic Sulfur in the Crop's Aerial Part

Dynamics of both N_{org} and S_{org} concentrations followed the same pattern in both crops. Patterns of both nutrients in the FBS⁰ crop had a tendency to be lower, but the difference was not statistically significant through development. As a result, both N_{org} and S_{org} accumulations per plant in the aerial part followed a sigmoid curve, with a tendency to be lower in the FBS⁰ crop, especially after topdressing, although this difference was not statistically significant (Figure 3).

Plants 2019, 8, 379 7 of 21

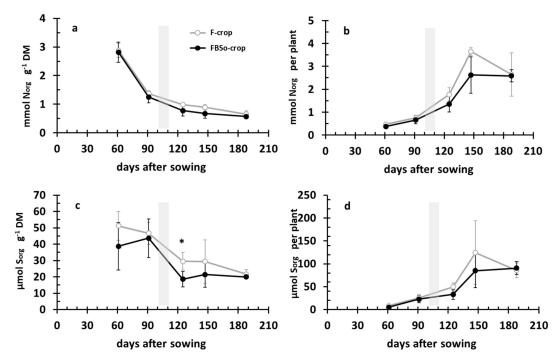


Figure 3. Time course of organic nitrogen (N_{org}; (a)) and organic sulfur (S_{org}; (c)) concentration along with the corresponding accumulations per plant in the crop's aerial part (\mathbf{b} , \mathbf{d}). The gray histogram indicates the application of topdressing. Bars indicate standard deviation. An asterisk indicates a statistically significant difference (p < 0.05).

3.3. Quantification of Cultivable ARS-Producing Bacterial Communities in the Rhizosphere of F- and FBS⁰-Treated Wheat

Rhizospheric soil (Rhs) samples collected from the FBS⁰ and F crops from 61 to 188 DAS were evaluated for total cultured bacterial population. Estimations of CFU per gram of dry Rhs were carried out in full media (nutrient broth agar) and minimal media (M9 mineral medium agar). The average total population of bacterial heterotrophs was similar at 61, 91, and 125 DAS and reached a higher density at 147 DAS in both the FBS⁰ and F crops (Figure 4). However, the heterotrophic bacterial population at 147 DAS was notably higher in FBS⁰ as compared to the F crop (Figure 4), suggesting that S⁰ may have a positive effect on the population density of rhizospheric bacteria. Examination of the ARS-producing bacterial communities (blue colonies in M9 X-sulf medium) in all Rhs samples revealed that the relative abundance of ARS-possessing bacteria was radically higher in FBS⁰- than in F-treated wheat. The densities of ARS-producing bacteria changed during the course of development of both FBS⁰- and F-treated wheat (Figure 5). In the FBS⁰ crop at 61 DAS, the ARS-possessing bacteria community represented 40% of the heterotrophs. At 125 and 147 DAS, almost 50% of the heterotrophs were identified as ARS-possessing bacteria, while at 188 DAS the ARS-possessing bacteria constituted the majority (84%) of the heterotrophs. In the F crop at 61 DAS, the ARS-producing bacteria represented 30% of the heterotrophs; this percentage was reduced to 4% at 188 DAS. Interestingly, at 61 DAS in the FBS⁰ crop, the ARS-possessing bacteria represented about 40% and reached at 188 DAS 85% of the heterotrophs (Figure 5). Taken together, these results suggest that mixing conventional fertilizers with S⁰ induces a noteworthy shift in the population density of ARS-possessing bacteria (i.e., the percentage of ARS-possessing bacteria in the total bacterial population), thus enhancing the levels of bioavailable sulfur supply to the plant.

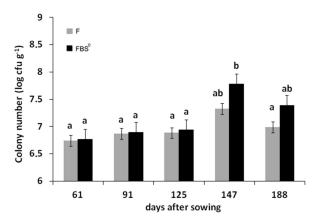


Figure 4. Abundance (cfu per g^{-1} dry mass) of rhizospheric soil aerobic bacteria growing in M9-Xsulf minimal media at 61, 91, 125, 147, and 188 DAS for both (F and FBS⁰) fertilization regimes.

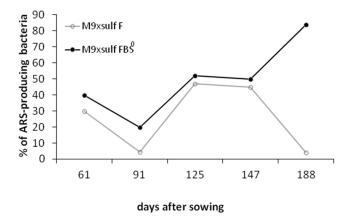


Figure 5. Abundance (percentage of ARS-producing bacteria in the total population of aerobic cultured bacteria growing in M9-Xsulf minimal media) in the F and FBS⁰ crops during development.

3.4. Diversity of ARS-Producing Bacteria

The overall bacterial community was further characterized by sequencing the 16S rRNA gene of the 68 ARS-producing bacterial strains recovered from the examined phenological growth stages of wheat: 27 strains from the F crop and 41 strains from the FBS⁰ crop. The ARS-producing bacterial isolates per sampling day and their characteristics from both the F and FBS⁰ treatment are provided in Table S1. A data analysis revealed that the ARS-producing bacterial community associated with Rhs in both the F and FBS⁰ crops was dominated by bacteria of the *Pseudomonas* genus, by 90% and 77%, respectively (Figure 6). Almost 80% of the identified ARS-producing bacterial isolates that were classified as *Pseudomonas* sp., *Pseudomonas* koreensis, or *P. fluorescens* showed fluorescent pigment production when they were tested on King medium B. The second most dominant group belonged to the *Bacillus* genus, whereas bacteria belonging to the *Cellulomonas*, *Acinetobacter*, *Stenotrophomonas*, and *Xanthomonas* genera were also found among the F- and FBS⁰-treated wheat isolates (Figure 6). When two neighbor-joining trees were created, based on the 16S rRNA sequences from ARS-producing bacterial isolates (one for each treatment) (Figure 7), it was noticed that the identified ARS-producing bacterial isolates were classified among the clades of beneficial *Pseudomonas*, *Bacillus*, and other nonphytopathogenic antagonistic strains deposited in public databases.

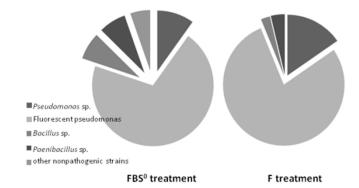


Figure 6. Relative abundance of ARS-producing bacterial isolates' phylotypes at the genus level in the FBS⁰ versus F crop's rhizosoil. The phylogenetic position of the bacterial isolates was based on 16S rRNA sequences.

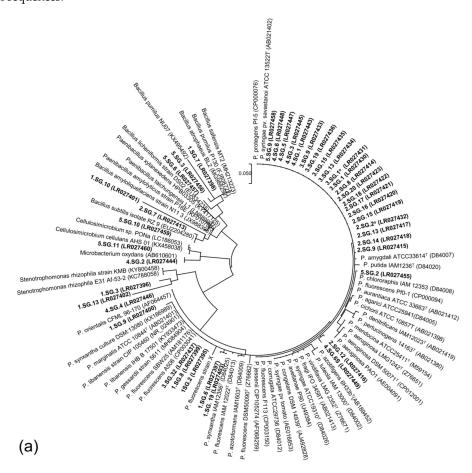


Figure 7. Cont.

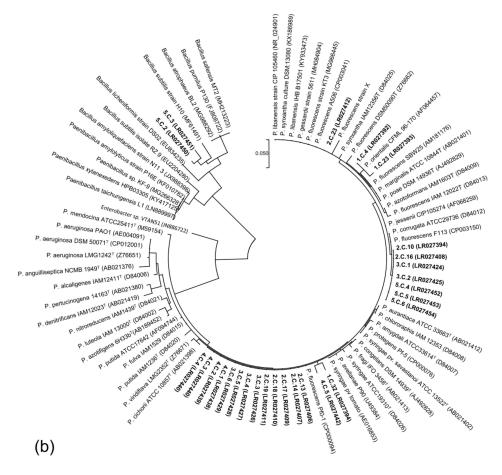


Figure 7. Phylogenetic position of ARS-producing bacterial isolates based on their 16S rRNA sequences. (a) FBS⁰ treatment and (b) F treatment. List of ARS-producing bacterial isolates and their characteristics are presented in Table S1.

3.5. Phosphorus Dynamics in the Rhizosoil and the Aerial Part of the Plant

During development, the Olsen P concentration of rhizosoil fluctuated around 10 mg kg⁻¹ in the FBS⁰ crop and 18 mg kg⁻¹ in the F crop (Figure 8a). It is noticeable that the fluctuation pattern was the same in both treatments. In the aerial part of FBS⁰ plants, the P concentration was 75% higher than in F plants at 125 DAS, i.e., after topdressing. Then, there was a tendency for a lower P concentration; however, it was not statistically significant (Figure 8b). Following this concentration pattern, P accumulation per plant presented the same sigmoid pattern as the F treatment. P concentration in the F crop increased up to 125 DAS and then decreased and stabilized to 60 µmol gDM⁻¹. The same pattern was followed by the FBS⁰ treatment. P accumulation in the FBS⁰ crop tended to be higher at 125 DAS; however, this difference was not statistically significant. Both curves reached a plateau at the same level (Figure 8c).

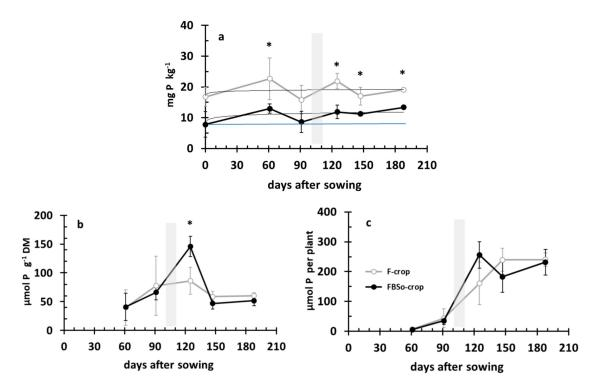


Figure 8. Phosphorus dynamics (**a**) in the rhizosoil (Olsen P concentration) and in the aerial part: (**b**) P concentration; (**c**) P accumulation, during crop development. Bars indicate standard deviation. An asterisk indicates a statistically significant difference (p < 0.05).

3.6. Iron Dynamics in the Rhizosoil and the Aerial Part of the Plant

Crops started with 7.08 mg kg $^{-1}$ of Fe in the F crop's soil and 5.78 mg kg $^{-1}$ of Fe (i.e., 18.4% less) in the FBS 0 crop's one (Table 1). During development, Fe remained almost stable in the F crop's RS, up to 125 DAS, and then decreased to 5 mg kg $^{-1}$. Instead, the Fe concentration in the FBS 0 crop's RS increased up to 10 mg kg $^{-1}$ before topdressing and stabilized at 125 DAS. Then, a significant decrease to the F crop's levels took place (Figure 9a). In the aerial part of the plant, the Fe concentration decreased from 12 μ mol gDM $^{-1}$ to 5 between 61 and 91 DAS, when it more or less stabilized (Figure 9b). FBS 0 treatment presented a differentiated pattern. After topdressing, the Fe concentration increased to the levels of 61 DAS and then decreased and stabilized at 3 mg kg $^{-1}$ (Figure 9b). Fe accumulation followed a sigmoid pattern in the F crop, while the FBS 0 crop presented a differentiated one. More specifically, after topdressing (125 DAS), Fe accumulation tended to be higher and then dropped and tended to remain lower towards the end of the crop cycle (Figure 9c).

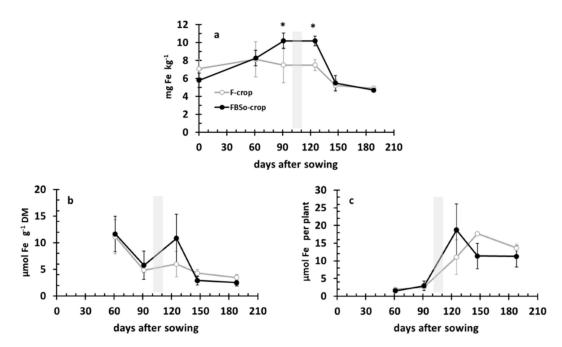


Figure 9. Iron dynamics in the rhizosoil (Fe-DTPA concentration (**a**) and in the aerial part (Fe concentration, (**b**); Fe accumulation (**c**) during crop development. Bars indicate standard deviation. An asterisk indicates a statistically significant difference (p < 0.05).

3.7. Correlations between S_{org} , Fe, P, and N_{org} Crops' Nutritional Dynamics

 N_{org} and S_{org} accumulations per plant in the F crop had a highly linear relationship (R^2 = 0.9906). The FBS⁰ treatment presented a strong linear relationship, too (R^2 = 0.9758), with the same slope (Figure 10a), suggesting that the treatment did not disturb the relationship between N_{org} and S_{org} throughout crop development.

The correlation between N_{org} and P accumulation per plant (Figure 10b) was strongly linear ($R^2 = 0.9037$) in the F crop. This held true in the FBS⁰ crop ($R^2 = 0.8949$), too, with a tendency for a higher slope, suggesting enhanced accumulation of P in relation to N_{org} after topdressing.

Comparing the accumulation of Fe with that of P or S_{org} per plant in the F crop, strong linear relationships were obtained, with $R^2 = 0.95$ and 0.9251, respectively. The treatment disturbed these linear correlations (Figure 10c,d). By eliminating the point representing 125 DAS, the strong linear relationship was restored ($R^2 = 0.9382$ and 0.992, respectively; Figure 10e,f).

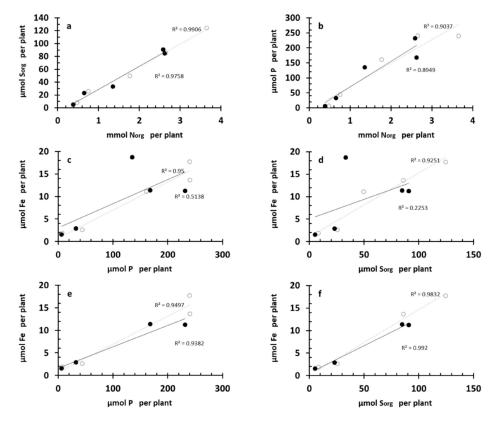


Figure 10. Correlations between the corresponding values of N_{org} and S_{org} (**a**), N_{org} and P (**b**), P and P (**c**,**e**), P and P (**d**,**f**) accumulations per plant. (**e**,**f**) were produced by eliminating the point representing 125 DAS (explanation in the text).

3.8. Phosphate Solubilization, and/or Siderophore-Producing Capacity, and/or Ureolytic Activity of the ARS-Producing Bacterial Isolates

The ARS-producing bacterial isolates collected from both the F and FBS⁰ crops in each developmental stage were further examined to see whether they possess additional PGP traits related to P solubilization, siderophore production, swarming motility, urease production, and antagonistic activity against phytopathogenic fungi (Figure 11). Interestingly, almost all isolates showed a swarming ability, whereas a significant proportion of the isolates collected from both the F and FBS⁰ crops, 50% and 62% respectively, possessed both traits and involved P and Fe mobilization (Figure 11). The incorporation of low levels of S^0 had a noteworthy effect on the relative abundance of ureolytic bacterial isolates; a much larger proportion (66%) of isolates collected from the FBS⁰ treatment exhibited ureolytic activity as compared to the F treatment (50%) (Figure 11). The proportion of ARS-producing bacteria possessing P or Fe mobilization or ureolytic activity changed during the development of both the F and FBS⁰ crops (Figure 12). Interestingly, at 61 DAS, a small fraction (10%) of isolates collected from the FBS⁰ crop possessed P-solubilizing capacity, whereas at 91 DAS this proportion rose to over 90%, while at 61 and 91 DAS the vast majority (90–100%) of isolates were found to produce siderophores (Figure 12a,b). In F-treated wheat plants at 61 DAS, a negligible fraction of ARS-producing bacteria possessed P or Fe mobilization activity, while at 91 DAS over 90% of the isolates possessed both traits. Taken together, these results suggest that at 61 and 188 DAS the growing wheat plants were selectively recruiting ARS-producing bacteria possessing both traits, and thus may enhance the levels of bioavailable phosphate and iron to the crop. At subsequent developmental stages of the plant, the abundance of ARS-producing bacteria possessing one or both traits were gradually decreasing, but not eliminated, suggesting that this group of rhizospheric bacteria may continuously provide bioavailable P and Fe to the crop plants, although at gradually reduced rates.

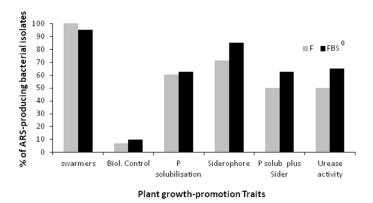


Figure 11. Percentage of 68 ARS-producing bacterial isolates' plant growth-promotion traits. The 68 bacterial isolates from F- and FBS⁰-treated wheat rhizosphere were further tested for plant growth-promoting traits (swarming motility, biological control, phosphate solubilization, siderophore production, urea hydrolysis) in vitro. P solub + Sider represents the percentage of bacterial isolates possessing both siderophore production and phosphate solubilization activity.

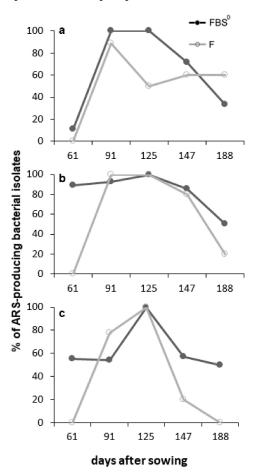


Figure 12. Proportions of 68 ARS-producing bacterial isolates possessing (**a**) P solubilization activity, (**b**) siderophore production, and (**c**) urease production in the total population of F- and FBS⁰-treated wheat at each developmental stage.

The distribution of ureolytic bacteria also changed during the development of both the F and FBS⁰ crops; at 61 DAS, none of the isolates collected from F-treated wheat showed ureolytic activity, whereas a large fraction (60%) of isolates collected from FBS⁰ wheat were positive for ureolytic activity. After topdressing, at 125 DAS, all the isolates collected from both the F and FBS⁰ crops showed

Plants 2019, 8, 379 15 of 21

positive ureolytic activity, but at subsequent developmental stages of the plant this gradually decreased (Figure 12c).

4. Discussion

The aforementioned data supported the working hypothesis: The FBS⁰ crop provided a 3.4% lower yield compared to the F crop; therefore, the FBS⁰ treatment significantly alleviated the potential yield loss due to the low amount of available phosphorus in the soil, clearly showing that the incorporation of 2% elemental sulfur in the conventional fertilizer granules helped the crop to effectively counteract the inferior quality of the rhizosoil. Moreover, the interactions between P, Fe, S_{org}, and N_{org} were sustained, while the rhizospheric microbiome played a remarkable role in sustaining them. The interactions between iron nutrition and sulfur nutrition have received increasing attention in various plant species, with various approaches and at various levels (e.g., [37–41]). Significant interactions between plant Fe acquisition mechanisms and external sulfate supply have been reported [42]. Lower leaf concentrations have been observed in sulfur-deficient plants in relation to sufficient sulfur treatment [43]. The low availability of sulfate could affect the accumulation and release of phytosiderophores in Fe-deficient barley roots, associated with a possible impairment of Fe acquisition in these plants. These results suggest that the requirement of S may be higher when plants are experiencing Fe deficiency, and that plant responses to Fe deficiency are modified by S supply [42].

The nature of the FBS⁰ fertilizer has been studied [27]. Briefly, the FBS⁰ fertilizer used in this experiment contained sulfate as the accompanying anion of ammonium (i.e., directly available S), along with 2% S⁰ (not directly available S). The ingredients of the binder (i.e., a mixture of molasses and glycerol) are both water-soluble and can be used by soil microorganisms, along with S⁰, thus suggesting microbial action around the granules [26,27]. In this paper we show that the aforementioned interactions are highly affected by the rhizospheric microbiome under the circumstances.

4.1. The Addition of Elemental Sulfur to the Fertilization Scheme Promoted a Higher Density of ARS-Producing Bacterial Population in the Rhizosphere

In the present study we demonstrated that the rhizosphere of FBS⁰-treated wheat harbors a higher density of ARS-producing bacterial population, at all stages of plant development, as compared to conventional F-treated wheat. Therefore, we focused on the ARS-producing bacterial population in the rhizosphere and its phosphate and/or iron solubilization capacity, along with ureolytic activity, towards understanding the nutritional dynamics of the rhizosphere and aerial part of the plants with regard to organic sulfur, iron, phosphorus, and organic nitrogen. It has been established that PGPR, associated with the rhizosphere of cultivated plants, influence nutrient bioavailability in soil and nutrient uptake by the plant [44]. The abundance of ARS-producing bacteria appears to be primarily influenced by the incorporation of low levels of S⁰ into conventional fertilizer, as well as the crop's developmental stage. The growth of ARS-producing bacteria is promoted by the presence of S in organic form in the soil and its activity may not be repressed by iNorganic sulfate [25]. Soil amending with plant residues, wheat, fescue, and mustard, exhibiting different C:S ratios, revealed that residues with high S content significantly stimulated the population density of ARS-producing bacteria as compared to those with low S content [45]. Similar findings were also reported in [46], demonstrating that rhizosphere soil arylsulfatase activity was influenced by the fertilization regime; the application of large amounts of manure and mineral fertilizer resulted in higher soil arylsulfatase activity than mineral fertilizers or the unfertilized control. The fact that S application to the soil has a positive effect when coupled with organic fertilization is pivotal for low-input or organic systems. This has been shown for durum wheat in a Mediterranean environment [47], where it has been showed that S application significantly increased grain yield under organic rather than mineral fertilization, and the present study provides a

Furthermore, it has been demonstrated that enhancement of the population density of rhizobacteria that are able to transform organic sulfur into bioavailable forms promoted plant fortification with S of

Lolium perenne cultivated in acid soil [23]. The involvement of ARS-producing bacteria in S mobilization is further corroborated by two independent studies using plants cultivated in calcareous soils: Grecut et al. (2009) [22] demonstrated that S-demanding plants, such as rape, appear to recruit higher numbers of ARS-producing bacteria as compared to barley. Vong et al. (2007) [48] demonstrated that rape took up 2–3 times more S derived from fertilizer than barley, resulting in a significant reduction in soil S bioavailable pools at 63 DAS. Thus, ARS-producing bacteria represent a new class of potential biofertilizers that may have enhanced organic S mobilization and provide a sustained input of sulfate, irrespective of the sulfate added by the fertilizer, during crop development. In calcareous soils, S from added ammonium sulfate fertilizer probably reacts with CaCO₃ to precipitate CaSO₄ [49,50], and since CaSO₄ is slightly soluble in water [50], sulfate derived from fertilizers added to calcareous soils may become partly available for plant uptake, depending on the irrigation and precipitation. Thus, the action of ARS-producing bacteria may be important, in particular in unirrigated field crops, for maintaining a sustained input of bioavailable S to the plant.

4.2. A Large Fraction of the ARS-Producing Bacterial Isolates Possessed Phosphate Solubilization Capacity

The aforementioned data also demonstrated that a large fraction of the ARS-producing bacteria possessed P-mobilizing capacity, which may have enhanced P mobilization, leading to plant growth promotion. Most of the accumulated P applied to the soil remains in nonbioavailable forms, with P mobilization (measured as Olsen p values) ranging from 9 to 49 mg Kg⁻¹ [51], thus making the enhancement of bioavailable P a formidable task. Recent studies have shown that artificial enhancement of soil population density of calcareous soils with P-solubilizing bacteria (PSB) enhances the release of Olsen p values of natural calcareous soils or calcareous soils amended with mineral or organic fertilizers [10]. On the other hand, sewage sludge is an alternative P source to P fertilizer derived from rock phosphate [52]. Our data demonstrated that, regardless of the differences in Olsen p values of the FBS⁰- and F-treated wheat RS, the P concentration in the FBS⁰ crop at 125 DAS was significantly higher as compared to the F crop, suggesting a more efficient uptake of P by the FBS⁰ crop after topdressing. The higher P concentration in the FBS⁰-treated wheat may be a consequence of the high population density of PSB in the FBS⁰ crop's Rhs; the high density of PSB at 91 and 125 DAS enhanced the P mobilization and provided a sustained input of bioavailable phosphate for uptake by the plant. These findings are in close agreement with recent studies wherein it has been demonstrated that the inoculation of wheat grown in different types of alkaline soils (with Olsen p values ranging from 4.8 to 8.7 mg kg¹) with P-solubilizing B. subtilis increased P uptake the more the Olsen p values in the soil decreased [13]. Furthermore, several studies have shown that inoculation with PSB increased growth and P nutrition in strawberries [53], broad beans [54], and Zea mays [55] grown in calcareous soil, rendering the exploitation of PSB a formidable task in improving agricultural productivity.

4.3. A Large Fraction of the ARS-Producing Bacterial Isolates Possessed Siderophore-Producing Capacity

The data from this study also demonstrated that a large fraction of the ARS-producing bacteria possessed Fe-mobilizing capacity, which may have enhanced Fe mobilization, leading to plant growth promotion. The Fe concentration of the FBS⁰ crop's RS increased up to 125 DAS, while the F crop's one gradually decreased. However, the FBS⁰ crop's rhizosphere was more abundantly populated by ARS-producing bacteria possessing siderophore-producing capacity as compared to the F-treated crop. The high population density of siderophore-producing bacteria may counteract the soil calcification, thus generating more bioavailable Fe in the FSB⁰ as compared to the F crop's rhizosphere, which can explain the enhanced concentration of iron in FBS⁰-crop at 125 DAS as compared to the F crop. The FBS⁰ and F crops' RS Fe concentration was related to the population density of siderophore-producing bacteria in the Rhs during the crop's cycle; a drop in the population density of siderophore-producing bacteria at 149 and 191 DAS coincided with a decrease in the RS Fe concentration and a significant drop in the aerial part's Fe concentration, which was reflected in the overall Fe accumulation in wheat. This may point to the idea of artificial enhancement of a crop's RS population density at the

proper time, as the addition of a mixture of selected ARS-producing bacterial isolates possessing siderophore-producing capacity to the RS can affect the final Fe uptake and accumulation. Artificial enhancement of the wheat Rhs population density by inoculation with siderophore-producing bacteria significantly increased the Fe content of wheat and rice [6,56]. Similarly, the inoculation of fertilized wheat with PGPR improved the growth, yield, and nutrient uptake [57]. The inoculation of peanuts cultivated in calcareous soils with bacteria producing siderophores alleviated the antagonistic effect of calcareous soils and increased the bioavailable content of Fe in soil, thus promoting iron nutrition [15].

4.4. A Large Fraction of the ARS-Producing Bacterial Isolates Possessed Ureolytic Activity

Furthermore, our data demonstrated that the abundance of ARS-producing bacterial population possessing ureolytic activity was significantly affected by fertilization treatments; the FBS⁰ fertilization scheme resulted in a higher population density of ureolytic bacteria as compared to the F one. The fate of urea mainly depends on bacterial urease activity, which is also considered an indicator of soil quality [58] d. As urease converts urea to ammonium, which is either taken up by the plant roots or further processed to nitrate by soil microorganisms, the high population of ureolytic bacteria in FBS⁰-treated wheat may positively affect the N nutritional status of plant. The incorporation of the urease inhibitor NBPT along with 2% elemental sulfur as ingredients in the fertilization schemes resulted in even higher yields in similar experiments [27]. This supports the hypothesis that NBPT suppressed the ureolytic activity of the ARS-producing bacterial isolates, allowing for better ammonium utilization.

4.5. Towards a Sustainable Agronomic Biofortification Practice

In addition to S assimilation and its effects on the yield and quality of wheat [59], the effect of S rate on durum wheat grain yield and quality has been studied under Mediterranean conditions [60]. In this experiment, a very small amount of S⁰ (5.5 kg ha⁻¹) was added as an ingredient during fertilization at sowing and the practice had a positive impact on the rhizospheric bacteria of the calcareous soil. Obviously, this is the case with related experiments, too [26,27]. By extension, this fostered the idea that small amounts of S⁰ fine powder could be applied alone in low-input or organic agricultural systems in order to trigger the same result. On the other hand, given that the FBS⁰ crop is biofortified as regards the studied nutrients, these data demonstrate the merit of deploying inocula composed of the isolated strains from this experiment, or mixtures of these strains as a biofortification strategy for wheat, particularly under calcareous soil conditions. The compatibility issue with multi- versus single-strain plant growth promoting microbial inoculants has been discussed [61]. Taking into account the interactions between carbon, nitrogen, phosphorus, sulfur, and iron biogeochemical cycles, as discussed in [62], the application of such rates of S⁰ by itself, or coupled with proper single-or multistrain inocula of ARS-producing bacteria, might effectively sustain these interactions, thus suggesting a sustainable agronomic biofortification approach that merits further investigation.

5. Conclusions

The incorporation of low levels (2% w/w) of S⁰ as ingredient of fertilizer granuls in the fertilization scheme of durum wheat grown on a calcareous soil containing minimal available P increased the population density of the rhizospheric ARS-producing bacteria, a large fraction of which also possessed P- and Fe-mobilizing capacity, along with ureolytic activity. The changes induced in the rhizospheric microbiome promoted plant growth, fortified the crop's P, Fe, organic S, and organic N contents, and increased the grain yield.

Supplementary Materials: The following are available online at http://www.mdpi.com/2223-7747/8/10/379/s1. Table S1, List of ARS-producing bacterial isolates and their characteristics, isolated from F treatment (control) and FBS⁰ treatment.

Author Contributions: D.L.B. and S.N.C. conceived and designed the experiment and carried out the chemical analyses; A.V. carried out the microbiological analyses; D.L.B., A.V., S.N.C, and P.K. elaborated the research questions, analyzed the data, and wrote the article. D.L.B. supervised all field work.

Funding: This research received no external funding.

Acknowledgments: The authors are grateful to the Greek fertilizer company Sulphur Hellas S.A. for providing the fertilizers and consumables for chemical and microbiological analyses; the farmer Pavlos Issaris for applying the FBS⁰ products in his commercial crops; the agronomists Filippa Maniou and Dimitris Petrakos for their help with soil and plant sampling; the agronomist Haris Mavrogiannis for his help with supervising the various agronomic applications by the farmer during the experiment; and the reviewers for their stimulating suggestions. The samples used in this study were collected by the consent of the landowner.

Conflicts of Interest: The authors declare that they have no conflict of interest. Sulphur Hellas S.A. had no role in the design of the study; in the collection, analyses, or interpretation of data; in the writing of the manuscript, nor in the decision to publish the results.

References

- 1. Marschner, P. Marschner's Mineral Nutrition of Higher Plants, 3rd ed.; Academic Press: London, UK, 2011.
- Badri, D.V.; Vivanco, J.M. Regulation and function of root exudates. *Plant. Cell Environ.* 2009, 32, 666–681.
 [CrossRef] [PubMed]
- 3. Ahkamia, A.H.; White, A.R., III; Handakumburaa, P.P.; Janssona, C. Rhizosphere engineering: Enhancing sustainable plant ecosystem productivity. *Rhizosphere* **2017**, *3*, 233–243. [CrossRef]
- 4. Rana, A.; Joshi, M.; Prassara, R.; Shivay, Y.S.; Nain, L. Biofortification of wheat through inoculation of plant growth promoting rhizobacteria and cyanobacteria. *Eur. J. Soil Biol.* **2012**, *50*, 118–126. [CrossRef]
- 5. Vessey, J.K. Plant growth promoting rhizobacteria as biofertilizers. Plant. Soil 2003, 255, 571–586. [CrossRef]
- 6. Adnan, M.; Shah, Z.; Fahad, S.; Arif, M.; Alam, M.; Khan, I.A.; Mian, I.A.; Basir, A.; Ullah, H.; Arshad, M.; et al. Phosphate-solubilizing bacteria nullify the antagonistic effect of soil calcification on bioavailability of phosphorus in alkaline soils. *Sci. Rep.* **2017**, *7*, 16131. [CrossRef] [PubMed]
- 7. Shi, X.K.; Ma, J.J.; Liu, L.J. Effects of phosphate-solubilizing bacteria application on soil phosphorus availability in coal mining subsidence area in Shanxi. *J. Plant. Interact.* **2017**, *12*, 137–142. [CrossRef]
- 8. Oteino, N.; Lally, R.D.; Kiwanuka, S.; Lloyd, A.; Ryan, D.; Germaine, K.J.; Dowling, D. Plant growth promotion induced by phosphate solubilizing endophytic Pseudomonas isolates. *Front. Microbiol.* **2015**, *6*, 745. [CrossRef] [PubMed]
- 9. Zaida, A.; Khan, M.S.; Amil, M. Interactive effect of rhizotrophic microorganisms on yield and nutrient uptake of chickpea (*Cicer arietinum L.*). *Eur. J. Agron.* **2003**, *19*, 15–21. [CrossRef]
- Hameeda, B.; Harini, G.; Rupela, O.P.; Wani, S.P.; Reddy, G. Growth promotion of maize by phosphate-solubilizing bacteria isolated from compost and macrofauna. *Microb. Res.* 2008, 163, 234–242. [CrossRef]
- 11. García-López, A.M.; Recena, R.; Avilés, M.; Delgado, A. Effect of Bacillus subtilis QST713 and Trichoderma asperellum T34 on P uptake by wheat and how it is modulated by soil properties. *J. Soils Sediments* **2018**, 18, 727–773. [CrossRef]
- 12. Kumar, V.; Singh, P.; Jorquera, M.A.; Sangwan, P.; Kumar, P.; Verma, A.K.; Agrawal, S. Isolation of phytase-producing bacteria from Himalayan soils and their effect on growth and phosphorus uptake of Indian mustard (*Brassica juncea*). World J. Microbiol. Biotechnol. 2013, 29, 1361–1369. [CrossRef] [PubMed]
- 13. Rungin, S.; Indananda, C.; Suttiviriya, P.; Kruasuwan, W.; Jaemsaeng, R.; Thamchaipenet, A. Plant growth enhancing effects by a siderophore-producing endophytic streptomycete isolated from a Thai jasmine rice plant (*Oryza sativa* L. cv. KDML105). *Antonie Van Leeuwenhoek* **2012**, *102*, 463–472. [CrossRef] [PubMed]
- 14. Khalid, S.; Asghar, H.N.; Akhtar, M.J.; Aslam, A.; Zahir, Z.A. Biofortification of iron in chickpea by plant growth promoting rhizobacteria. *Pak. J. Bot.* **2015**, *47*, 1191–1194.
- 15. Liu, D.; Yang, Q.; Ge, K.; Hu, X.; Qi, G.; Du, B.; Liu, K.; Ding, Y. Promotion of iron nutrition and growth on peanut by *Paenibacillus illinoisensis* and *Bacillus sp.* strains in calcareous soil. *Braz. J. Microbiol.* **2017**, 48, 656–670. [CrossRef] [PubMed]
- 16. De Santiago, A.; García-López, A.M.; Quintero, J.M.; Avilés, M.; Delgado, A. Effect of Trichoderma asperellum strain T34 and glucose addition on iron nutrition in cucumber grown on calcareous soils. *Soil Biol. Biochem.* **2013**, *5*, 598–605. [CrossRef]
- 17. Vejan, P.; Abdullah, R.; Khadiran, T.; Ismail, S.; Boyce, A.N. Role of plant growth promoting rhizobacteria in agricultural sustainability—A review. *Molecules* **2016**, *21*, 573. [CrossRef]

18. Pii, Y.; Mimmo, T.; Tomasi, N.; Terzano, R.; Cesco, S.; Crecchio, C. Microbial interactions in the rhizosphere: Beneficial influences of plant growth promoting rhizobacteria on nutrient acquisition process. A review. *Biol. Fertil. Soils* **2015**, *51*, 403–415. [CrossRef]

- 19. Kertesz, M.A.; Fellows, E.; Schmalenberger, A. Rhizobacteria and plant sulfur supply. *Adv. Appl. Microbiol.* **2007**, *62*, 235–268.
- 20. Gahan, J.; Schmalenberger, A. The role of bacteria and mycorrhiza in plant sulfur supply. *Front. Plant. Sci.* **2014**. [CrossRef]
- 21. Fox, A.; Kwapinski, W.; Grifffiths, B.S.; Schmalenberger, A. The role of sulphur- and phosphorus mobilizing bacteria in biochar-induced growth promotion of *Lolium perenne*. *FEMS Microbiol*. *Ecol.* **2014**, *90*, 78–91. [CrossRef]
- 22. Crégut, M.; Piutti, S.; Vong, P.-C.; Slezack-Deschaumes, S.; Crovisier, I.; Benizri, E. Density, structure, and diversity of the cultivable arylsulfatase-producing bacterial community in the rhizosphere of field-grown rape and barley. *Soil Biol. Biochem.* **2009**, *41*, 704–710. [CrossRef]
- 23. Crégut, M.; Piutti, S.; Slezack-Deschaumes, S.; Benizri, E. Compartmentalization and regulation of arylsulfatase activities in Streptomyces sp., Microbacterium sp. and Rhodococcus sp. soil isolates in response to iNorganic sulfate limitation. *Microbiol. Res.* 2013, 168, 12–21. [CrossRef] [PubMed]
- 24. Whalen, J.K.; Warman, P.R. Arylsulfatase activity in soil and soil extracts using natural and artificial substrates. *Biol. Fertil. Soils* **1996**, *22*, *373*–*378*. [CrossRef]
- 25. Meldau, D.G.; Meldau, S.; Hoang, L.H.; Underberg, S.; Wunsche, H.; Baldwin, I.T. Dimethyl disulfide produced by the naturally associated bacterium *Bacillus* sp B55 promotes *Nicotia attenuata* growth by enhancing sulfur nutrition. *Plant. Cell* **2013**, 25, 2731–2747. [PubMed]
- 26. Bouranis, D.L.; Chorianopoulou, S.N.; Margetis, M.; Saridis, G.I.; Sigalas, P.P. Effect of Elemental Sulfur as Fertilizer Ingredient on the Mobilization of Iron from the Iron Pools of a Calcareous Soil Cultivated with Durum Wheat and the Crop's Iron and Sulfur Nutrition. *Agriculture* **2018**, *8*, 20. [CrossRef]
- 27. Bouranis, D.L.; Gasparatos, D.; Zechmann, B.; Bouranis, L.D.; Chorianopoulou, S.N. The Effect of Granular Commercial Fertilizers Containing Elemental Sulfur on Wheat Yield under Mediterranean Conditions. *Plants* **2019**, *8*, 2. [CrossRef]
- 28. Jones, J.B., Jr. Soil Analysis Handbook of Reference Methods; CRC Press: Boca Raton, FL, USA, 1999; ISBN 9780849302053.
- 29. Sörbo, B. Sulfate: Turbidimetric and nephelometric methods. In *Methods in Enzymology: Sulfur and Sulfur Amino Acids*; Jakoby, W.B., Griffith, O.W., Eds.; Academic Press, Inc.: New York, NY, USA, 1987.
- 30. Miller, R.O. Extractable chloride, nitrate, orthophosphate, potassium, and sulfate sulfur in plant tissue: 2% acetic acid extraction. In *Handbook of Reference Methods for Plant Analysis*; Kalra, Y.P., Ed.; CRC Press LLC: Boca Raton, FL, USA, 1998; pp. 115–118.
- 31. Chorianopoulou, S.N.; Nikologiannis, S.; Gasparatos, D.; Bouranis, D.L. Relationships between iron, sulfur, nitrogen and phosphorus in lawns grown on a calcareous soil irrigated by slightly saline water. *Fresenius Environ. Bull.* **2017**, *26*, 1240–1246.
- 32. Pikovskaya, R. Mobilization of phosphorus in soil in connection with vital activity of some microbial species. *Mikrobiologiya* **1948**, *17*, 362–370.
- 33. Schwyn, B.; Neilands, J.B. Universal chemical assay for the detection and determination of siderophores. *Anal. Biochem.* **1987**, *160*, 47–56. [CrossRef]
- 34. Venieraki, A.; Tsalgatidou, P.C.; Georgakopoulos, D.G.; Dimou, M.; Katinakis, P. Swarming motility in plant-associated bacteria. *Hellenic Plant. Protect. J.* **2016**, *9*, 16–27. [CrossRef]
- 35. Weisburg, W.S.; Barns, S.M.; Pelletier, D.A.; Lane, D.I. 16S ribosomal DNA amplification for phylogenetic study. *J. Bacteriol.* **1991**, 173, 697–703. [CrossRef] [PubMed]
- 36. Kumar, S.; Stecher, G.; Tamura, K. MEGA7: Molecular Evolutionary Genetics Analysis version 7.0 for bigger datasets. *Mol. Biol. Evolut.* **2016**, 33, 1870–1874. [CrossRef] [PubMed]
- 37. Astolfi, S.; Cesco, S.; Zuchi, S.; Neumann, G.; Roemheld, V. Sulphur starvation reduces phytosiderophores release by Fe-deficient barley plants. *Soil Sci. Plant. Nutr.* **2006**, *52*, 80–85. [CrossRef]
- 38. Astolfi, S.; Zuchi, S.; Cesco, S.; Sanita di Toppi, L.; Pirazzi, D.; Badiani, M.; Varanini, Z.; Pinton, R. Fe deficiency induces sulphate uptake and modulates redistribution of reduced sulphur pool in barley plants. *Funct. Plant. Biol.* **2006**, *33*, 1055–1061. [CrossRef]

39. Chorianopoulou, S.N.; Saridis, Y.I.; Dimou, M.; Katinakis, P.; Bouranis, D.L. Arbuscular mycorrhizal symbiosis alters the expression patterns of three key iron homeostasis genes, ZmNAS1, ZmNAS3, and ZmYS1, in S deprived maize plants. *Front. Plant. Sci.* **2015**, *6*, 257. [CrossRef] [PubMed]

- 40. Saridis, G.I.; Chorianopoulou, S.N.; Katinakis, P.; Bouranis, D.L. Evidence for regulation of the iron uptake pathway by sulfate supply in S-deprived maize plants. In *Sulfur Metabolism in Higher Plants—Fundamental*, Environmental and Agricultural Aspects, Proceedings of the International Plant Sulfur Workshop, Goslar, Germany, 1–4 September 2015; De Kok, L.J., Hawkesford, M.J., Haneklaus, S.H., Schnug, E., Eds.; Springer: Berlin/Heidelberg, Germany, 2017; pp. 175–180.
- 41. Saridis, G.; Chorianopoulou, S.N.; Ventouris, Y.E.; Sigalas, P.P.; Bouranis, D.L. An Exploration of the Roles of Ferric Iron Chelation-Strategy Components in the Leaves and Roots of Maize Plants. *Plants* **2019**, *8*, 133. [CrossRef] [PubMed]
- 42. Astolfi, S.; Zuchi, S.; Neumann, G.; Cesco, S.; Sanita di Toppi, L.; Pinton, R. Response of barley plants to Fe deficiency and Cd contamination as affected by S starvation. *J. Exp. Bot.* **2012**, *63*, 1241–1250. [CrossRef] [PubMed]
- 43. Astolfi, S.; Zuchi, S.; Passera, C.; Cesco, S. Does the sulfur assimilation pathway play a role in the response to Fe deficiency in maize (*Zea mays* L.) plants? *J. Plant. Nutr.* **2003**, *26*, 2111–2121. [CrossRef]
- 44. Calvo, P.; Watts, D.B.; Kloepper, J.W.; Torbert, H.A. Effect of microbial-based inoculants on nutrient concentrations and early root morphology of corn (*Zea mays*). *J. Plant. Nutr. Soil Sci.* **2016**, *180*, 56–70. [CrossRef]
- 45. Piutti, S.; Slezack-Deschaumes, S.; Niknahad-Gharmakher, H.; Vong, P.C.; Recous, S.; Benizri, E. Relationships between the density and activity of microbial communities possessing arylsulfatase activity and soil sulfate dynamics during the decomposition of plant residues in soil. *Eur. J. Soil Biol.* **2015**, *70*, 88–96. [CrossRef]
- Tang, H.; Xiao, X.; Sun, J.; Guo, L.; Wang, K.; Li, E.; Wenguang, T. Soil enzyme activities and soil microbe population as influenced by long-term fertilizer management during the barley growth in Hunan Province, China. Afr. J. Microbiol. Res. 2016, 10, 1720–1727.
- 47. Rossini, F.; Provenzano, M.E.; Sestili, F.; Ruggeri, R. Synergistic effect of sulfur and nitrogen in the organic and mineral fertilization of durum wheat: Grain yield and quality traits in the Mediterranean environment. *Agronomy* **2018**, *8*, 189. [CrossRef]
- 48. Vong, P.-C.; Nguyen, C.; Guckert, A. Fertilizer sulphur uptake and transformations in soil as affected by plant species and soil type. *Eur. J. Agron.* **2007**, 27, 35–43. [CrossRef]
- 49. Hu, Z.Y.; Zhao, F.J.; McGrath, S.P. Sulphur fractionation in calcareous soils and bioavailability to plants. *Plant. Soil* **2005**, 268, 103–109. [CrossRef]
- 50. Chien, S.H.; Gearhart, M.M.; Villagarcia, S. Comparison of ammonium sulfate with other nitrogen and sulfur fertilizers in increasing crop production and minimizing environmental impact: A review. *Soil Sci.* **2011**, 176, 327–335. [CrossRef]
- 51. Recena, R.; Díaz, I.; Delgado, A. Estimation of total plant available phosphorus in representative soils from Mediterranean areas. *Geoderma* **2017**, 297, 10–18. [CrossRef]
- 52. Houben, D.; Michel, E.; Nobile, C.; Lambers, H.; Kandeler, E.; Faucon, M.-P. Response of phosphorus dynamics to sewage sludge application in an agroecosystem in northern France. *Appl. Soil Ecol.* **2019**, 137, 178–186. [CrossRef]
- 53. Ipek, M.; Pirlak, L.; Esitken, A.; Figen, M.; Dönmez, M.; Turan, M.; Sahin, F. Plant growth promoting rhizobacteria (PGPR) increase yield, growth and nutrition of Strawberry under high-calcareous soil conditions. *J. Plant. Nutr.* **2014**, *37*, 990–1001. [CrossRef]
- 54. Iqbal, S.; Khan, M.Y.; Asghar, H.N.; Akhtar, M.J. Combined use of phosphate solubilizing bacteria and poultry manure to enhance the growth and yield of mung bean in calcareous soil. *Soil Environ.* **2014**, *35*, 146.
- 55. Ibarra-Galeana, J.A.; Castro-Martínez, C.; Fierro-Coronado, R.A.; Armenta-Bojórquez, A.D.; Maldonado-Mendoza, I.E. Characterization of phosphate-solubilizing bacteria exhibiting the potential for growth promotion and phosphorus nutrition improvement in maize (*Zea mays* L.) in calcareous soils of Sinaloa, Mexico. *Ann. Microbiol.* **2017**, *67*, 801–807. [CrossRef]
- 56. Sharma, A.; Shankhdhar, D.; Shankhdhar, S.C. Enhancing grain iron content of rice by the application of plant growth promoting rhizobacteria. *Plant. Soil Environ.* **2013**, *59*, 89–94. [CrossRef]

57. Abbasi, M.K.; Sharif, S.; Kazmi, M.; Sultan, T.; Aslam, M. Isolation of plant growth promoting rhizobacteria from wheat rhizosphere and their effect on improving growth, yield and nutrient uptake of plants. *Plant. Biosyst.* **2011**, *145*, 159–168. [CrossRef]

- 58. Tscherko, D.; Kandeler, E.; Bardossy, A. Fuzzy classification of microbial biomass and enzyme activities in grassland soils. *Soil Biol. Biochem.* **2007**, *39*, 1799–1808. [CrossRef]
- 59. Zhao, F.J.; Hawkesford, M.J.; McGrath, S.P. Sulphur assimilation and effects on yield and quality of wheat. *J. Cereal. Sci.* **1999**, *30*, 1–17. [CrossRef]
- 60. Ercoli, L.; Lulli, L.; Arduini, I.; Mariotti, M.; Masoni, A. Durum wheat grain yield and quality as affected by S rate under Mediterranean conditions. *Eur. J. Agron.* **2011**, *35*, 63–70. [CrossRef]
- 61. Thomloudi, E.-E.; Tsalgatidou, P.C.; Douka, D.; Spantidos, T.-N.; Dimou, M.; Venieraki, A.; Katinakis, P. Multistrain versus single-strain plant growth promoting microbial inoculants—The compatibility issue. *Hellenic Plant. Protect. J.* **2019**, *12*, 61–77. [CrossRef]
- 62. Li, Y.; Yu, S.; Strong, J.; Wang, H. Are the biogeochemical cycles of carbon, nitrogen, sulfur, and phosphorus driven by the "FeIII–FeII redox wheel" in dynamic redox environments? *J. Soils Sediments* **2012**, *12*, 683–693. [CrossRef]



© 2019 by the authors. Licensee MDPI, Basel, Switzerland. This article is an open access article distributed under the terms and conditions of the Creative Commons Attribution (CC BY) license (http://creativecommons.org/licenses/by/4.0/).